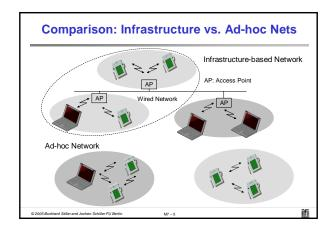
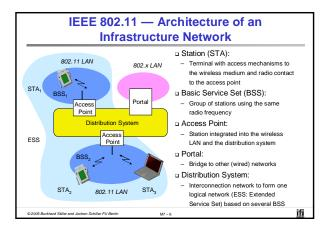
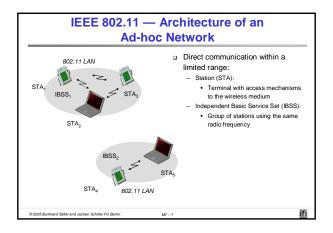
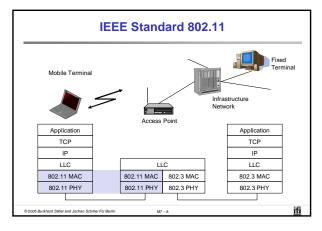



Design Goals for Wireless LANs Comparison: Infrared vs. Radio Transmission Infrared: Radio: Global, seamless operation □ Low power for battery use Uses IR diodes, multiple reflections - Typically using the license free ISM No special permissions or licenses needed to use the LAN diffuse light, e.g., walls or furniture band at 2.4 GHz Advantages: Advantages: Robust transmission technology - Simple, cheap, available in many mobile - Experience from wireless WAN and Simplified spontaneous co-operation at meetings mobile phones can be used devices □ Easy to use for everyone, simple management No licenses needed - coverage of larger areas possible, Protection of investment in wired networks - Simple shielding possible e.g., radio can penetrate walls, furniture Drawbacks: Security: Interference by sunlight, heat sources Drawbacks: No one should be able to read my data - Very limited license free frequency Many things shield/absorb IR light, LoS Privacy: Low bandwidth (115 kbit/s ... 4 Mbit/s) bands No one should be able to collect user profiles - Shielding more difficult, interference Example: Safety, low radiation with other electrical devices IrDA (Infrared Data Association) Transparency concerning applications and higher layer Examples: interface available everywhere at protocols, but also location awareness if necessary WaveLAN, HIPERLAN, Bluetooth 900 nm wave length ifi schiller FLLF

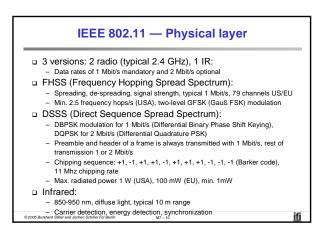








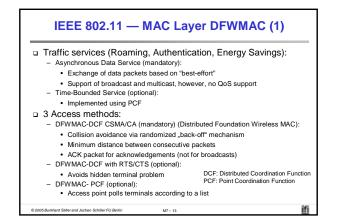











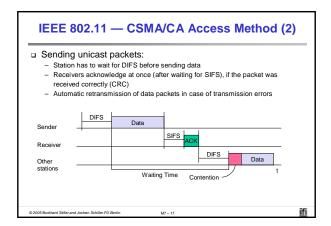

















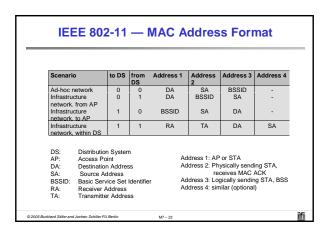


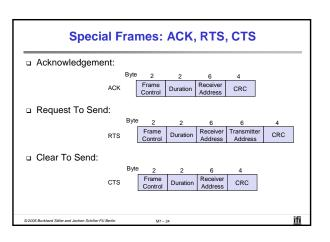














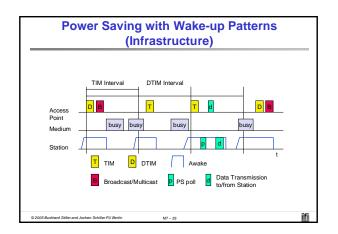


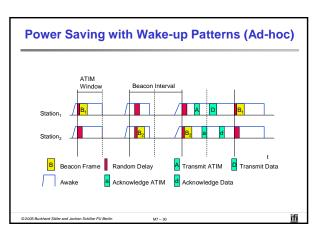








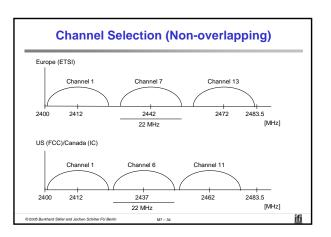


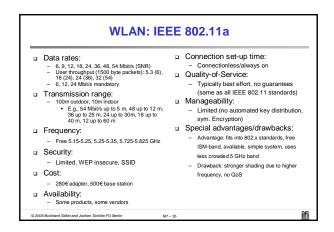








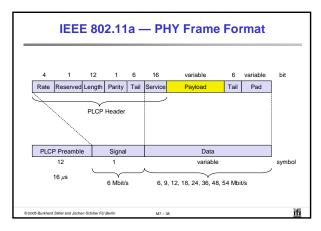











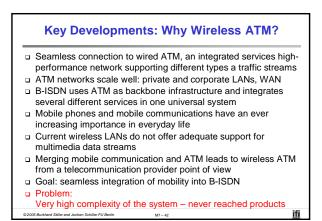








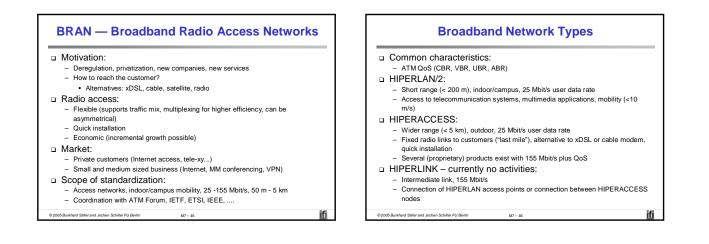


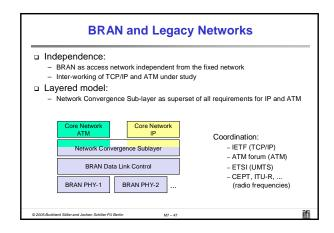


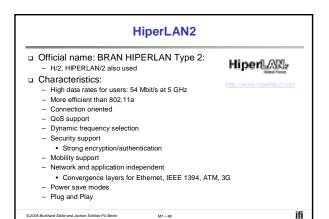


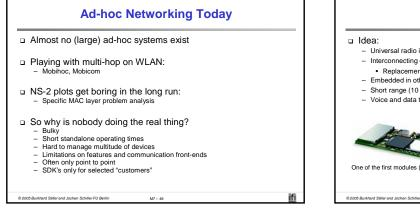


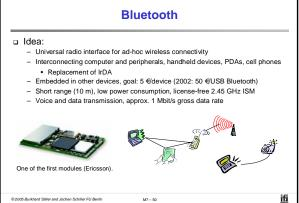













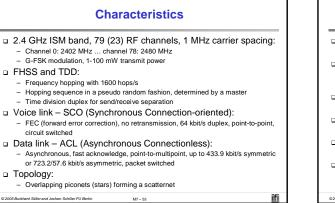


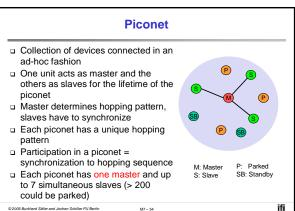
Ericsson and the Real Rune Stone



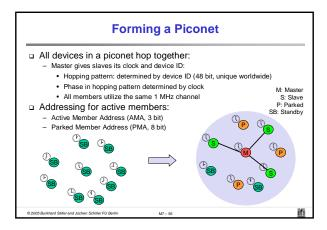
This could be the "original" colors of the stone. Inscription: "auk tani karthi kristna" (and made the Danes Christians)

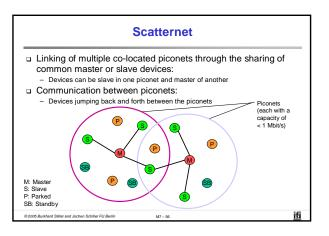
ifi

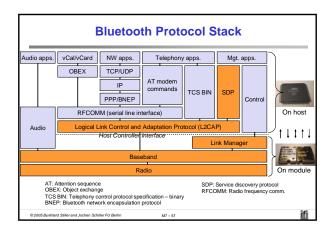


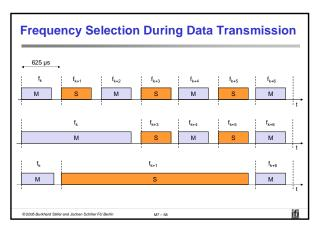


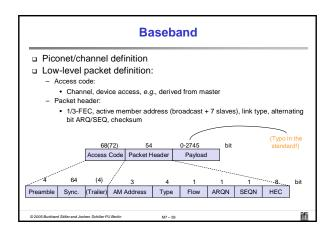
M7 - 52




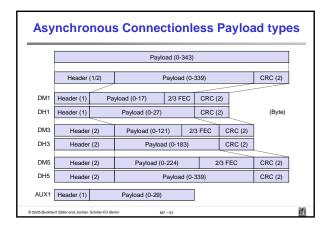




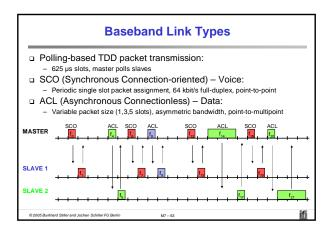


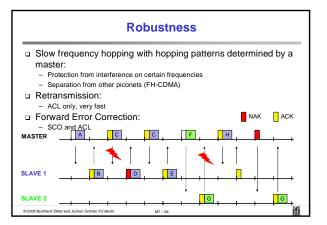


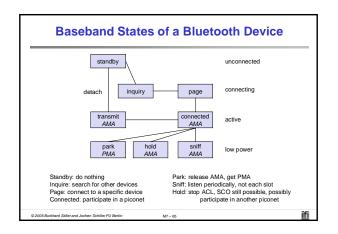






CL	Туре	Payload Header [byte]	User Payload [byte]	FEC	CRC	Symmetric max. Rate [kbit/s]	Asymmetri max. Rate [Forward	
1 slot {	DM1	1	0-17	2/3	yes	108.8	108.8	108.8
	DH1	1	0-27	no	yes	172.8	172.8	172.8
3 slot {	DM3	2	0-121	2/3	yes	258.1	387.2	54.4
	DH3	2	0-183	no	yes	390.4	585.6	86.4
5 slot {	DM5	2	0-224	2/3	yes	286.7	477.8	36.3
	DH5	2	0-339	no	yes	433.9	723.2	57.6
sco {	AUX1	1	0-29	no	no	185.6	185.6	185.6
	HV1	n/a	10	1/3	no	64.0		
	HV2	n/a	20	2/3	no	64.0		
	HV3	n/a	30	no	no	64.0		
	DV	1 D	10+(0-9) D	2/3 D	yes D	64.0+57.6 C		

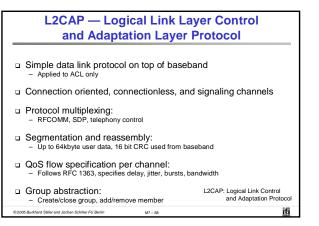


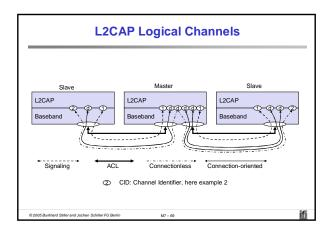


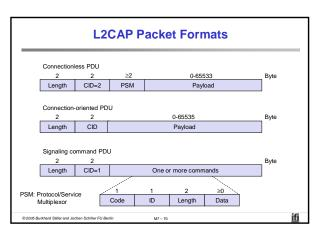


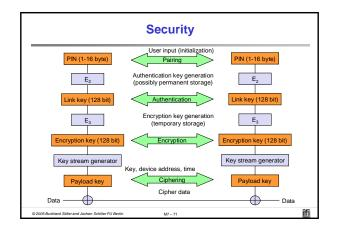








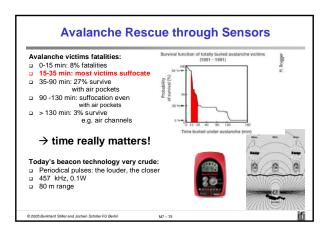


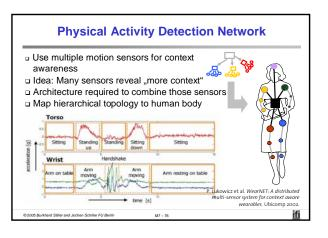


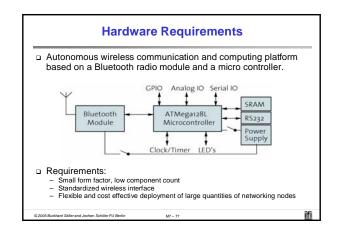


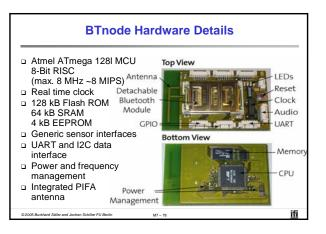











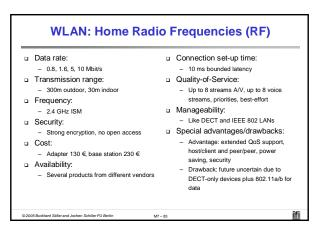


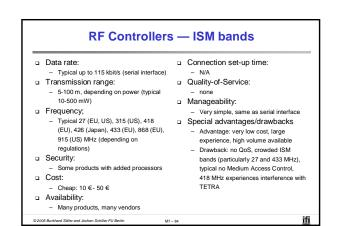












RFID — Radio Frequency Identification (1)

Function:

- Standard: In response to a radio interrogation signal from a reader (base station) the RFID tags transmit their ID
- Enhanced: additionally data can be sent to the tags, different media access schemes (collision avoidance)
- Features:
 - No line-of sight required (compared to, e.g., laser scanners)
 - RFID tags withstand difficult environmental conditions, e.g., sunlight, cold, frost, dirt
 - Products available with read/write memory, smart-card capabilities

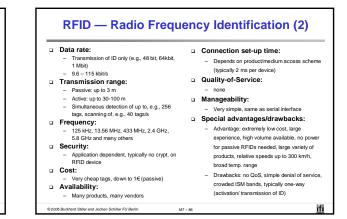
Categories:

– Passive RFID: operating power comes from the reader over the air which is feasible up to distances of 3 m, low price (1€)

M7 - 95

Active RFID: battery powered, distances up to 100 m

© 2005 Burkhard Stiller and Jochen Schiller FU Berlin



RFID – Radio Frequency Identification (3)

Applications:

- Total asset visibility: tracking of goods during manufacturing, localization of pallets, goods etc.
- Loyalty cards: customers use RFID tags for payment at, e.g., gas stations,
- collection of buying patterns - Automated toll collection: RFIDs mounted in windshields allow commuters to drive
- through toll plazas without stopping
 Others: access control, animal identification, tracking of hazardous material, inventory control, warehouse management, ...

Local Positioning Systems:

© 2005 Burkhard Stiller and Jochen Schiller FU Berlin

GPS useless indoors or underground, problematic in cities with high buildings
 RFID tags transmit signals, receivers estimate the tag location by measuring the signal's time of flight

M7 - 97

RFID – Radio Frequency Identification (4)

Security:

- Denial-of-Service attacks are always possible
- Interference of the wireless transmission, shielding of transceivers
 IDs via manufacturing or one time programming
- Key exchange via, e.g., RSA possible, encryption via, e.g., AES


Future Trends:


- RTLS: Real-Time Locating System big efforts to make total asset visibility come true
- Integration of RFID technology into the manufacturing, distribution and logistics chain

M7 - 95

- Creation of "electronic manifests" at item or package level (embedded inexpensive passive RFID tags)
- 3D tracking of children, patients

© 2005 Burkhard Stiller and Jochen Schiller FU Berlin





if

