CHEMISTRY REVISION GUIDE for CIE IGCSE Coordinated Science (2012 Syllabus)

This revision guide is designed to help you study for the chemistry part of the IGCSE Coordinated Science course.

The guide contains everything that the syllabus says you need you need to know, and nothing extra.

The material that is in the supplementary part of the course (which can be ignored by core candidates) is highlighted in dashed boxes:

1^{-}	 	 		-	 	\mathbb{T}_{1}
ιц.,	 	 	_		 	_ 1.

Whilst this guide is intended to help with your revision, it should not be your only revision. It is intended as a starting point but *only a starting point*. You should make sure that you also read your text books and use the internet to supplement your study in conjunction with your syllabus document.

Whilst this guide does contain the entire syllabus, it just has the bare minimum and is not in itself sufficient for those candidates aiming for the highest grades. If that is you, you should make sure you read around a range of sources to get a deeper knowledge and understanding. Some very useful websites to help you further your understanding include:

- •<u>http://www.docbrown.info/</u> whilst not the prettiest site this contains a lot of very useful and nicely explained information.
- •<u>http://www.bbc.co.uk/schools/gcsebitesize/scienc</u> e/ - well presented with many clear diagrams, animations and quizzes. Can occasionally lack depth.
- •<u>http://www.chemguide.co.uk/</u> whilst mostly targeted at A-Levels this site contains very detailed information suitable for those looking to deepen their knowledge and hit the highest grades.

Finally, remember revision is not just reading but should be an active process and could involve:

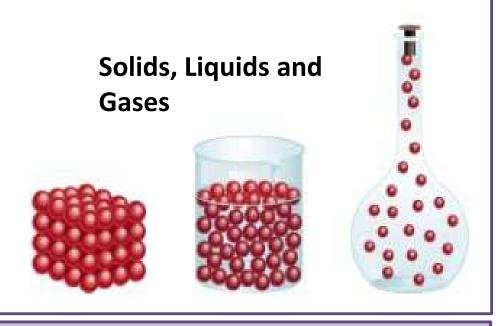
- •Making notes
- •Condensing class notes
- •Drawing Mind-maps
- •Practicing past exam questions
- •Making flashcards

The golden rule is that **what makes you think makes you** learn.

Happy studying, Mr Field.

C1: THE PARTICULATE NATURE OF MATTER

Atom: The smallest particle of matter	An atom:	Some atoms:
Molecule: A small particle made from more than one atom bonded together	Molecules of an element:	Molecules of a compound:
Element: A substance made of only one type of atom	A solid element:	A gaseous element:
Compound: A substance made from two or more different elements bonded together	A solid compound	A gaseous compound:
Mixture: A substance made from two or more elements or compounds mixed but not joined	A mixture of compounds a	nd elements:



SOLIDS LIQUIDS AND GASES

The particles in solids, liquids and gases are held near to each other by **forces of attraction**. The strength of these forces determines a substance's melting and boiling points.

In a solid, the forces of attraction are strongest, holding the particles tightly in position. As the solid is heated, and the particles vibrate faster, these forces are partially overcome allowing the particles to move freely as a liquid – this is called **melting**. As the liquid is heated more, the particles gain so much energy that the forces of attraction break completely allowing particles to 'fly around' as a gas – this is called **boiling**. The reverse of the these processes are **condensing** and **freezing**. Under specific conditions, some solids can turn straight to gases – a process called subliming (the reverse is called **desubliming**).

PROPERTIES

Solids •Have a fixed shape •Can't be compressed •Particles close together in a regular pattern •Particles vibrate around a fixed point

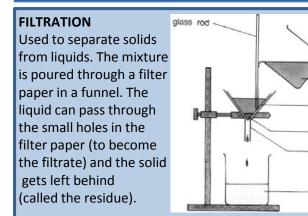
Liquids

•Take the shape of their container •Can't be compressed •Particles close together but disordered •Particles move freely

Gases

Take the shape of their container
Can be compressed
Particles widely spaced in random order
Particles moving very fast.

C2: EXPERIMENTAL TECHNIQUES



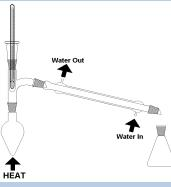
CRYSTALLISATION

Crystallisation is used to separate mixtures of solid dissolved in liquid and relies on the fact that solids are more soluble at higher temperatures. A solution containing a solid is cooled down until crystals form in the solution, these can then be collected by filtration.

The related technique of **recrystallisation** can be used to separate a mixture of two soluble solids by taking advantage of the difference in their solubility. The mixture is dissolved in the smallest possible amount of hot solvent. As the solution cools, the less soluble compound forms crystals that can be collected by filtration whilst the more soluble compound stays dissolved.

DISTILLATION

In distillation a mixture of liquids is separated using the differences in their boiling points. The mixture is heated until the liquid with the lowest boiling point boils, the vapours then condense on the cold surface of the **condenser** and the pure(er) liquid is collected.



PAPER CHROMATOGRAPHY

Paper chromatography is a technique that can be used to separate mixtures of dyes or pigments and is used to test the purity of a mixture or to see what it contains. Firstly a very strong solution of the mixture is prepared which is used to build up a small intense spot on a piece of absorbent paper. This is then placed in a jar of solvent (with a lid). As the solvent soaks up the paper, it dissolves the mixture-spot, causing it to move up the paper with the solvent. However since compounds have different levels of solubility, they move up the paper at different speeds causing the individual components to separate out. The solvent or combination of solvents can be changed to get the

PURITY

mixture

filter paper

residue

funnel

filtrate

It is important for chemists to be able to purify the compounds they make, this is because the impurities could be dangerous or just un-useful. This is especially true for chemists making compounds that are consumed by people such as drugs or food additives since the impurities may be toxic which would be very bad news!

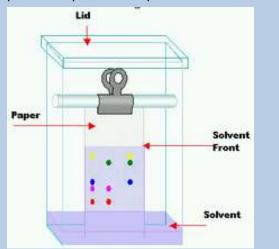
WHICH TECHNIQUE?

You need to be able to select appropriate methods to separate a given mixture. The key to this is look for differences in the properties of the components of the mixture such as their state, solubility, melting/boiling point and so on. Then pick the method that best takes advantage of this difference.

MELTING/BOILING POINTS

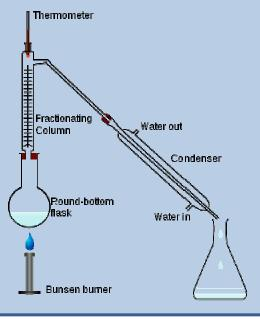
No two substances have the exact same melting and boiling points. We can take advantage of this to test the purity of a compound we have made. If we know what the melting or boiling point of the pure compound should be, we can then measure the melting or boiling point of a sample we have produced and the closer it is to the pure value, the more pure it is likely to be.

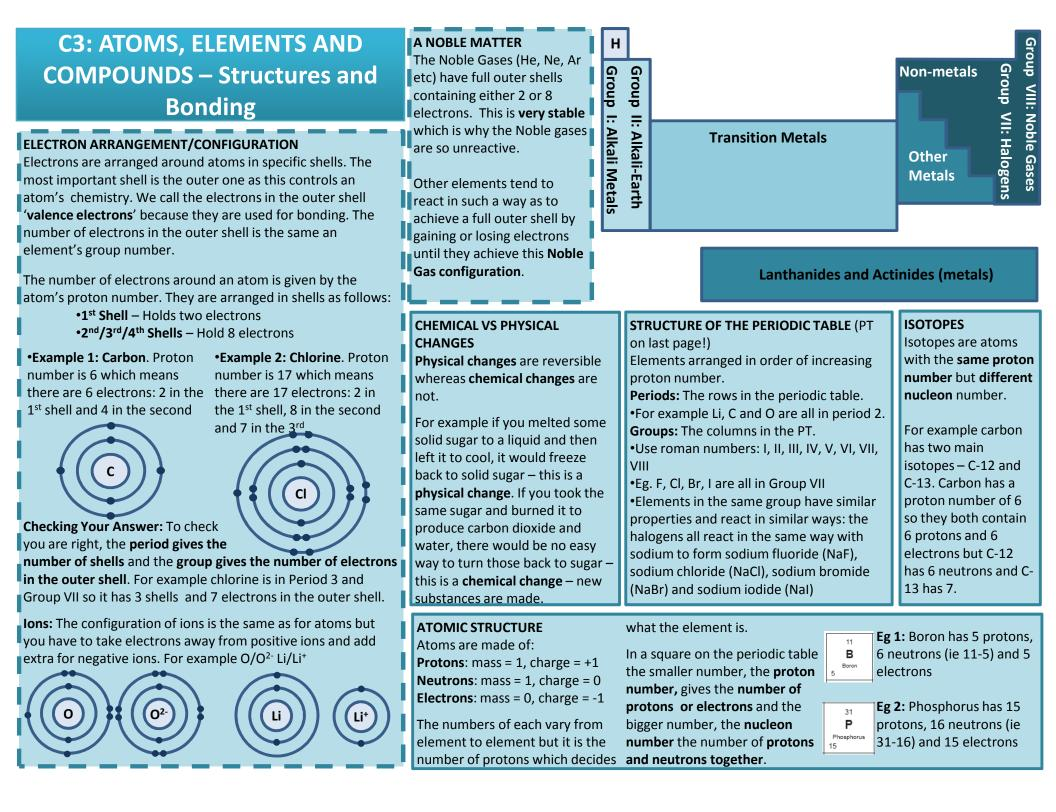
best possible separation of spots.



FRACTIONAL DISTILLATION

When the liquids being distilled have similar boiling points, normal distillation can't separate them completely but simply gives a purer mixture. In this case a fractionating column is used. This provides a large surface area for condensation meaning much purer 'fractions' are produced. The most important use of this is separating crude oil into it's useful components.





C3: ATOMS, ELEMENTS AND COMPOUNDS – Bonding and **Structure**

MOLECULES

A molecule is a small particle made from (usually) a few non-metal atoms bonded together.

The atoms in a molecule are joined by strong covalent bonds. In a solid each molecule is held close to its neighbour by weak intermolecular forces.

0=2=0

When a substance melts, it is these weak intermolecular forces that break **NOT** the strong covalent bonds.

Molecular compounds have low melting points and are volatile (evaporate easily) due to the weak intermolecular forces, and insulate electricity as all electrons are stuck in bonds and so unable to move. H, _H

carbon dioxide, CO₂

0=0 oxygen, O_2

some molecules

water, H₂O

GIANT COVALENT LATTICES

A crystal made of a repeating pattern of atoms joined with covalent bonds that repeats millions of times in all directions.

Diamond is made of carbon atoms arranged so that each C is bonded in a pyramid arrangement to 4 others. This makes it very hard, ideal for use in industrial drills:

Graphite: made of carbon atoms arranged in hexagonal sheets with long weak bonds between the sheets. This means the sheets can easily separate making graphite a good lubricant:



OSILICON (IV) oxide (SiO₂) has a structure with each Si joined to 4 O and each O joined to 2 Si. It is the main ingredient in glass.

IONIC BONDING

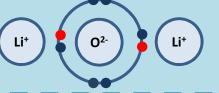
An ionic bond is the attraction between two oppositely charged ions. Cations (positive) are formed when atoms (usually metals) lose electrons. Anions (negative) are formed when atoms (usually nonmetals) gain electrons.

Atoms will lose or gain electrons until they have a complete outer shell: elements in Groups I, II and III will lose 1, 2 and 3 electrons respectively to form 1+, 2+ and 3+ ions. Atoms in Groups V, VI and VII gain 3, 2 and 1 electrons to form 3-, 2- and 1- ions. In an ionic compound the number of positive and negative and charges must cancel out to neutral.

Example: NaF, sodium in Group I forms a 1+ ion and fluorine in group VII forms a 1- ion so one Na⁺ is needed to balance out one F⁻

Na

Example: Li₂O, lithium in Group I forms a 1+ ion but oxygen in Group VI forms a 2- ion so two Li⁺ are needed to balance out one O²⁻



COVALENT BONDING

A covalent bond forms between two atoms and is the attraction of two atoms to a shared pair of electrons. Small groups of covalent bonded atoms can join together to form molecules.

The atoms share enough electrons to complete their outer

Example: H₂O*, hydrogen is has one valence electron and needs one more to complete the 1st shell, oxygen has six valence electrons electrons so two more. Thus each carbon needs two more. Thus one oxygen will react with two hydrogens:

Н

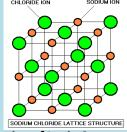
Example: CO₂*, carbon is has four valence electrons so needs four more to complete its outer shell, oxygen needs will react with two oxygens, sharing two electrons with each one. A bond involving two shared pairs is a double bond.

0

*Nb: In these diagrams only draw the outer shell and use different shapes/colours to show where electrons have come from. You should be able to draw at least: H_2O , CH_4 , Cl_2 , HCl, H_2 , N₂, O₂, CO₂, C₂H₄

GIANT IONIC LATTICES

The positive and negative ions in an ionic compound don't form molecules but form crystals made of a repeating pattern of positive and negative ions called a giant ionic lattice. Eg sodium chloride:



Properties of Ionic Compounds When you melt or dissolve an ionic compound it conducts electricity because the ions are free to move towards the positive and negative electrodes. When solid the ions are stuck in position and there are no free electrons so they don't conduct.

C4: STOICHIOMETRY – Formulas and Equations

SYMBOL EQUATIONS

•Show the reactants you start with and the products you make using symbols not words

•Must contain an arrow (\rightarrow) NOT an equals sign (=)

•Must be balanced – same number of atoms on each side. •Balancing is done by placing numbers called coefficients in **front** of the formulas for the compounds/elements. For example, O_2 , means there is one oxygen molecule involved in a reaction but ' $2O_2$ ' would mean there are two.

Example: $CH_{4(a)} + O_{2(a)} \rightarrow CO_{2(a)} + H_2O_{(a)}^*$ This is unbalanced as there are 4 'H' on the left but only 2 'H' on the right. This must be corrected by placing a '2' in front of the ' H_2O' so there are now 2 waters:

 $CH_{4(a)} + O_{2(a)} \rightarrow CO_{2(a)} + 2H_2O_{(a)}$ Now the 'H' balances but there 4 'O' on the right and only 2 on the left. This must be balanced by placing a '2' in front of the ' O_2 ' so that there are 2 oxygen molecules:

 $CH_{4(g)} + 2O_{2(g)} \rightarrow CO_{2(g)} + 2H_2O_{(g)}$ Now there is 1 'C'. 4 'H' and 4 'O' on each side so it balances.

In **ionic equations**, we tend to look only at the ions that actually change. For example, when iron reacts with copper sulphate to form iron sulphate and copper the equation is:

 $Fe_{(s)} + Cu^{2+(}_{aq)} + SO_4^{2-}_{(aq)} \rightarrow Fe^{2+}_{(aq)} + SO_4^{2-}_{(aq)} + Cu_{(s)}$ In this case, the sulphate ion (SO_4^2) remains unchanged (we call it a spectator ion) so it can be left out of the equation to give:

 $Fe_{(s)} + Cu^{2+(aq)} \rightarrow Fe^{2+(aq)} + Cu_{(s)}$

This allows us to see more clearly the actual chemical changes taking place.

Note: You can't change the little numbers (ie the $_2$ in H₂O) as this changes the compound to something completely different.

*The state symbols (s), (l), (g) and (aq) are used to indicate solid, liquid, gas and 'aqueous solution' (dissolved in water).

CHEMICAL FORMULAS

Formulas tell you the atoms that make up a compound

Eg 1. $H_2O - two H$, one O Eg 2. C_2H_6O – two C, six H, one O **Eg 3**. $Mg(OH)_2$ – one Mg, two O, two H* Eg 4. CH₂(CH₃)₂ – three C, 8 H*

*In this case everything in brackets is doubled

WORD EQUATIONS

•These tell you the names of the chemicals involved in reaction

•The left hand side shows you what you start with and is called the reactants

•The right hand side shows you what you make and is called the **products**

•The left and right are connected by an arrow (\rightarrow not '=') which means 'makes' or 'becomes'

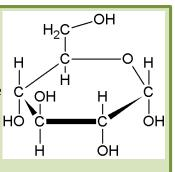
•When you react a metal with oxygen to make a metal oxide, the equation might be:

Iron + oxygen \rightarrow iron oxide

•Many fuels burn in oxygen to produce carbon dioxide and water for example:

Methane + oxygen \rightarrow carbon dioxide + water

You may be asked to write a formula given a diagram of a molecule for example glucose. By counting you can see there are 6 carbons, 12 hydrogens and 6 oxygens so the formula is $C_6H_{12}O_6$



IONIC FORMULAS

You can deduce the formula of an ionic compound if you know the charges on the ions involved. The total positive charge must balance out the total negative charge so you must look for the lowest common multiple (LCM) of the charges.

Eg1. Calcium nitrate is made of Ca²⁺ ions and NO_3^- ions. The LCM of 2 and 1 is 2 which means you need 1 Ca^{2+} ion and 2 NO_3^{-} ions so the formula is $Ca(NO_3)_2$

Eg2. Aluminium oxide is made of Al³⁺ ions and O²⁻ ions. The LCM of 2 and 3 is 6 which means you need 2 Al³⁺ ions and 3 O²⁻ ions so the formula is Al₂O₂.

CHEMICAL MASSES

The relative atomic mass (A,) of an element is the Example 1: Water, H₂O mass of one atom relative to 1/12th the mass of C- The A_r for H and O are 1.01 and 16.00 so: 12. It is just a number that allows us to compare the mass of atoms of different elements. A, can be found on the periodic table as the 'large' number

and for iron is 55.85. Ar has no units since it is only M₂(Mg(OH)₂) a relative number, allowing us to compare things.

 $M_r(H_2O) = 2 \times 1.01 + 1 \times 16.00 = 18.02$

Example 2: Magnesium Hydroxide, Mg(OH)₂ in each square. For example A, for carbon is 12.01 The A, for Mg, O and H are 24.31, 16.00 and 1.01: $= 1 \times 24.31 + 2 \times 16.00 + 2 \times 1.01$ = 58.33

The relative formula mass (Mr) is the combined A, Example 3: Decane, CH₂(CH₂)₀CH₂ of all the elements in the formula for a substance. The A, for C and H are 12.01 and 1.01 M_r also has no units for the same reason as above. M_r (decane) = 10 x 12.01 + 22 x 1.01 = 142.34

C4: STOICHIOMETRY – The Mole Concept

THE MOLE

A mole is 6.02x10²³ of something. It is chosen so that a mole of something has the same mass in grams (molar mass, M_m) as its formula mass. For example the M_r of water is 18.02 so the M_m of water is 18.02g; the M_r of decane is 142.34 so the M_m of decane is 142.34g. Importantly this means that 18.02 g of water and 142.34g decane contains the same number of molecules.

THE MOLES AND MASSES

If you know the mass in grams of substance, you can calculate the number of moles as follows:

Moles = Mass */ Molar mass

Eg 1. How many moles is $27.03 \text{ g of H}_2\text{O}$?

Moles (H₂O) = Mass / Molar mass = 27.03 / (2 x 1.01 + 16.00) = 1.50 mol

Eg 2. What is the mass of 0.05 mol of H_2O . This time the equation must be rearranged to give:

Mass (H₂O) = Moles x molar mass = 0.05 x (2 x 1.01 + 16.00) = 0.901g

*Mass must be given in grams – you may need to convert from kg: x1000

THE MOLES AND GASES

One mole of any gas has a volume of 24.0 dm³ (remember dm³ is the symbol for decimetres cubed, aka litres) at room temperature and pressure. So for a gas:

Moles = Volume / 24.0

Eg 1. How many moles of CO_2 are present in 60 dm³?

Moles (CO₂) = Volume / 24.0 = 60/24.0 = 2.50 mol

Eg 2. What is the volume of 0.20 mol of H_2 gas?. This time the equation must be rearranged to give:

Volume (H₂) = Moles x 24.0 = 0.20 x 24.0 = 4.80 dm³

*The volume must be in dm3 – to convert from cm³ divide by 1000

THE MOLE AND SOLUTIONS

The concentration (strength) of a solution is measured in mol dm⁻³ (moles per decimetre cubed). A 1.0 mol dm⁻³ solution contains 1 mol of substance dissolved in each litre.

Moles = Concentration x Volume*

Eg 1. How many moles of NaOH are present in 2.5 dm³ of a 1.5 mol dm⁻³ solution? Moles (NaOH) = concentration x volume = 1.5 x 2.5 = 3.75 mol

Eg 2. 0.15 mol NaCl is dissolved in 250 cm³ water. What concentration is this? This time you must rearrange the equation to:

Concentration = moles/volume = 0.15/(250/1000)* = 0.60 mol dm⁻³ *The volume must be in dm³ – to convert from cm³ divide by 1000

EQUATIONS AND MOLE RATIOS

Equations can be used to help us calculate the numbers of moles of substances involved in a reaction. We can see this by studying the following reaction:

 $2C_2H_6 + 7O_2 \rightarrow 4CO_2 + 6H_2O_2$

Q1: How many moles of CO₂ are produced by burning 1.0 mol of C₂H₆? We say that C_2H_6 is our '**known**' and CO₂ is our '**unknown**' so:

Moles CO₂ = moles known/knowns in eqn x unknowns in eqn = 1.0 /2 x 4 = 1.0 x 2 = 2.0 mol

Q2: If 0.01 mol of CO_2 is produced, how much H_2O must also be produced? This time CO₂ is our known and H_2O is our unknown so:

Moles H_2O = moles known/knowns in eqn x unknowns in eqn $= 0.01/4 \times 6 = 0.0025 \times 6 = 0.015 \text{ mol}$

*You must make sure your equation is balanced or your mole ratio will be wrong.

CALCULATING REACTING QUANTITIES

Using what we know about calculating moles, we can now answer questions like: If I have 100g X, how much Y is made? The key is to convert the known to moles 1st.

Example: What volume of H₂ gas would be produced by reacting 12.15g magnesium with excess hydrochloric acid? First we need a balanced equation:

 $Mg + 2HCI \rightarrow MgCl_2 + H_2$

Then calculate moles of Mg (our known) we start with:

Moles Mg = mass/molar mass = 12.15/24.30 = 0.50 mol

Next we work out how many moles of H_2 (our unknown) we expect to produce:

Moles H_2 = moles known/knowns in eqn x unknowns in eqn $= 0.50/1 \times 1 = 0.50 \text{ mol}$

Finally we calculate the volume using our equations for a gas: Volume H₂ = moles x 24.0 = 0.50 x 24.0 = 12.0 dm³

LIMITING REACTANTS

This is the reactant that will run out first. of H₂ and 3 mol of O₂. H₂: 3/2 = 1.5, O₂: It is important as this is the one you should then use for your calculations. You calculate it by dividing the number of H_2 for 1.5 times so H_2 is the limiting moles of reactant by the number of times they appear in the equation. For example $2H_2 + O_2 \rightarrow 2H_2O$. How many

moles of H₂O could you make from 3 mol 3/1 = 3. This means there is enough O₂ to do the reaction 3 times but only enough reactant. Thus, moles $H_2O = 1.5 \times (2/2) =$ 1.5 mol.

C5: ELECTRICITY AND CHEMISTRY

	Molten Salt	Salt Solution
Cathode	Metal	Metal, except with reactive metals (K, Na, Li Ca, Mg) in which case H ₂ gas is produced plus a solution of metal hydroxide
Anode	Non-metal	Non Metal, except sulphates in which case O ₂

ELECTROLYSIS OF COPPER SULPHATE

When copper sulphate is electrolysed using carbon electrodes, you produce O_2 gas at the anode and a layer of Cu metal at the cathode. This can be used to **electroplate** items by setting them as the cathode. However, when two copper electrodes are used, what ends up happening is a transfer of copper from the anode to the cathode, this is used to purify copper.

When copper is made it contains lots of impurities. The copper is purified by electrolysis. A large lump of **impure copper is used as the anode**, the electrolyte is copper sulphate solution and the cathode is made of pure copper.

At the anode, instead of anions losing electrons, neutral copper atoms lose electrons to become copper ions.

 $Cu_{(s)} \rightarrow Cu^{2+}_{(aq)} + 2e^{-}$ These then move through the electrolyte to the cathode where they become copper atoms again.

 $Cu^{2+}_{(aq)} + 2e^{-} \rightarrow Cu_{(s)}$ The anode loses mass as copper atoms leave it and the cathode gains mass as copper atoms join it. The impurities sink to the bottom as a pile of sludge.

ELECTROLYSIS

Electrolysis is a process in which electricity is used to break compounds down into their elements. The mixture being electrolysed is called an **electrolyte** and must be liquid (either melted or dissolved) to allow the ions to move.

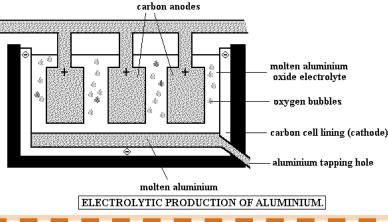
Cations (positive ions – remember they are 'puss-itive') ions move to the cathode (the negative electrode) where they gain electrons, usually forming a metal (or H).

Anions (negative ions) move to the anode (the positive electrode) where they lose electrons, usually forming a non-metal (other than H).

In the electrolysis of **copper chloride** (CuCl₂)

EXTRACTING ALUMINIUM

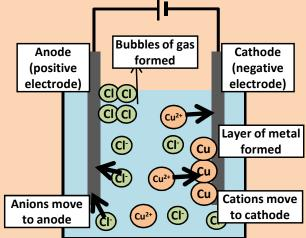
Aluminium can't be extracted by reduction of aluminium oxide (Al_2O_3) using carbon as carbon is less reactive than aluminium. Instead aluminium is produced by electrolysis.



ELECTROLYSIS OF BRINE

When sodium chloride solution (brine) is electrolysed, chlorine gas is produced at the anode and hydrogen gas at the cathode (because sodium is too reactive). A solution of sodium hydroxide is left behind.

(right) positive **copper ions** move to the **cathode** and form **copper metal**. Negative **chloride ions** more to the **anode** and form **chlorine gas**.



Aluminium oxide (the electrolyte) is dissolved in molten 'cryolite' and placed in a large carbon lined vessel which acts as the cathode. A large anode made of carbon is lowered into the electrolyte. The processes that take place are:

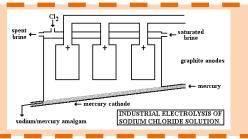
At the cathode:

Aluminium ions gain electrons to make liquid aluminium $AI^{3+} + 3e^- \rightarrow AI_{(1)}$

At the anode:

Oxide ions lose electrons to make oxygen gas $O^{2-} \rightarrow \frac{1}{2} O_{2(g)} + 2e^{-}$

The oxygen reacts with the carbon anode so it has to be replaced regularly



C6: ENERGY CHANGES IN CHEMICAL REACTIONS

EXOTHERMIC REACTIONS

Exothermic reactions get hotter – the temperature increases. The energy given out can be used to keep the reaction going so that once started, they don't stop until they have run out of reactants.

Important examples of exothermic reactions include:

•Combustion of fuels •Acid-base neutralisations •Displacement reactions •Respiration in cells

ENDOTHERMIC REACTIONS

Endothermic reactions reactions get colder – the temperature decreases. Generally endothermic reactions need a constant energy supply to keep them going

Important examples of exothermic reactions include:

- •Dissolving of many (but not all) salts
- •Thermal decompositions
- Photosynthesis
- •Cooking!!!

ENERGY CHANGES

In **exothermic** reactions, chemical energy stored in the reactants gets converted to heat energy. The products have less chemical energy than the reactants and the difference is the amount of heat released.

In **endothermic** reactions, heat energy gets converted to chemical energy. The products have more chemical energy than the reactants and the difference between the two is the energy that had to be supplied to make the reaction go.

QUANTIFYING ENERGY

Using the ideas you learn in physics about specific heat capacity, you may have to calculate the amount of energy released by one mole of a substance.

Example: When 0.250 mol of Metal X reacts fully with 500 cm³ of 2.0 mol dm⁻³ HCl solution, the temperature increases by 15.4°C. How much energy is released when 1.0 mol X reacts with HCl?

First calculate the heat evolved:

Heat evolved = m.c.ΔT = 500 x 4.2 x 15.4 = 32340 J*

Then calculate heat released per mole:

Heat per mole = heat evolved / moles = 32340/0.250 = 129360J = 129.4 kJ

* ΔT is the temperature rise, **m** is the mass of the solution in grams which is assumed to equal its volume in cm³, **c** is the specific heat capacity of water which is 4.2 J K⁻¹g⁻¹

Yes this unit really is this small – in fact you don't even really need the stuff about quantifying energy, I just put it in there as it often proves useful!!

C7: CHEMICAL REACTIONS

RATES OF REACTION

The 'speed' of a reaction is called its rate and is simply the amount of new product formed every second.

For a chemical reaction to happen, the reacting particles need to collide with enough energy. Anything that increases the number of collisions or their energy will increase the rate.

Temperature

Increasing temperature increases the rate of a reaction.

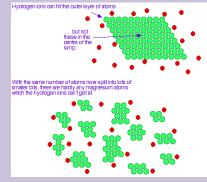
This is because particles are moving faster which means more collisions and higher energy collisions.

Concentration

Increasing the concentration of a solution increases the rate of a reaction.

This is because it means there are more particles available to react which leads to more collisions.

Surface Area/Particle size



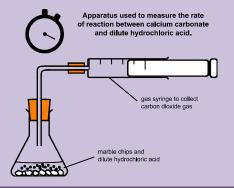
Increasing the total surface area of particles (by using finer powder) increases the rate of a reaction because it means more particles at the surface are exposed to collisions.

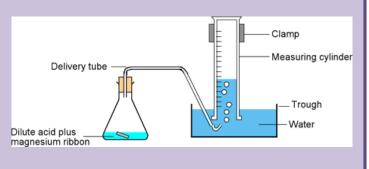
Catalysts

Catalysts are substances that speed up a reaction without getting used up. Whenever a catalyst is present, the rate of reaction increases.

MEASURING REACTION RATES

If a reaction produces gas, you can easily measure the reaction rate by collecting the gas (either in an upturned measuring cylinder full of water or a gas syringe) and recording how much has been collected each second.

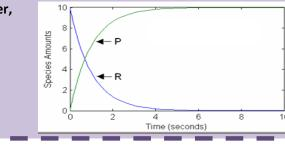




MEASURING REACTION RATES

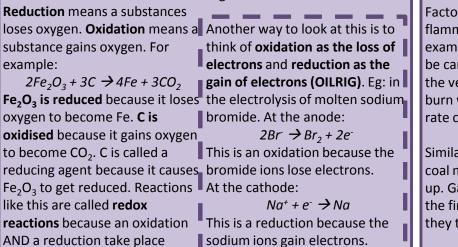
On a graph showing the change in concentration of reactants or products, the gradient of the line tells you the reaction rate:

steeper = faster, flat = stopped



together.

REDOX REACTIONS



INVESTIGATING REACTION RATES

To investigate a factor influencing reaction rate, you must change it whilst keeping the others constant. For example, investigating the effect of concentration, you could carry out the reaction at 5 different concentrations whilst making sure the temperature, particle size and presence/absence of a catalyst remains the same.

DANGEROUS RATES

Factories that produce flammable powders (for example bread flour) have to be careful about sparks since the very fine powder particles burn with a VERY high reaction rate causing explosions.

Similar is true underground in coal mines where gas can build up. Gas can be thought of as the finest possible powder so they too react explosively fast.

C8: ACIDS, BASES AND SALTS – Reactions of Acids

REACTIONS OF ACIDS

You need to memorise these reactions, each one shows the general word equation then a specific example with symbols.

Acids and Metals

 $\begin{array}{r} \mbox{Acid} + \mbox{Metal} \rightarrow \mbox{Salt} + \mbox{Hydrogen} \\ \bullet \mbox{Hydrochloric acid} + \mbox{lithium} \rightarrow \mbox{lithium chloride} + \mbox{hydrogen} \\ \bullet \mbox{2HCl(aq)} + \mbox{2Licl}_{(aq)} + \mbox{H}_{2(g)} \end{array}$

Acids and Base (like alkali but not always soluble)

Acid + Base \rightarrow Salt + Water

•Sulphuric acid + sodium hydroxide \rightarrow sodium sulphate + water • H₂SO₄(aq) + 2NaOH_(aq) \rightarrow Na₂SO_{4(aq)} + 2H₂O_(I)

Acids and Carbonates

Acid + Carbonate \rightarrow Salt + Water + Carbon Dioxide •Nitric acid + calcium carbonate \rightarrow calcium nitrate + water + carbon dioxide

• $2HNO_{3(aq)} + CaCO_{3(s)} \rightarrow Ca(NO_3)_{2(aq)} + H_2O_{(l)} + CO_{2(g)}$

PREPARING SALTS

To prepare any given salt, you first need to work out which acid and alkali to react together (see right). Then react them in appropriate quantities so they exactly neutralise each other. You can either **calculate** the right amounts (see Unit C4) or find it experimentally from a **titration**.

Once you have done this you can use the appropriate techniques to separate the salt from the rest of the solution (See Unit C2).

ALKALI + INDICATOR

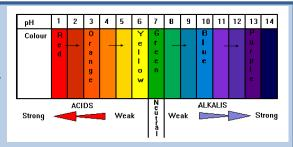
THE pH SCALE

Neutral substances have a pH=7 Acids have a pH of less than 7 Alkalis have a pH greater than 7

Litmus indicator turns red in acids and blue in alkalis.

Universal indicator has many colours

pH can be measured with colour has many colours changing **indicators** or **digital pH** (see chart). **meters**



WHAT IS THE SALT?

To work out which salt is formed during neutralisation reactions you need to know the ions formed by the acid or alkali when it dissolves.

Substance	Cation(s) Formed	Anion(s) Formed	Working
Hydrochloric acid, HCl	1 H ⁺	Cl ⁻ , chloride	easy, yo name o
Nitric acid, HNO ₃	1 H+	NO ₃ ⁻ , nitrate	the alka
Sulphuric acid, H ₂ SO ₄	2H ⁺	SO4 ²⁻ , sulphate	from th
Phosphoric acid, H ₃ PO ₄	3 H ⁺	PO4 ³⁻ , phosphate	For exa
Sodium hydroxide, NaOH	Na ⁺ , sodium	1 OH ⁻	sulphat
Potassium hydroxide, KOH	K ⁺ , potassium	1 OH-	makes p
Magnesium hydroxide, Mg(OH) ₂	Mg ²⁺ , magnesium	2 OH ⁻	Magnes
Ammonium hydroxide, NH₄OH	${\rm NH_4^+}$, ammonium	1 OH ⁻	phosph
			magnes

Working out the name is easy, you just combine the name of the **cation from** the alkali with the anion from the acid.

For example potassium sulphate and sulphuric acid makes potassium sulphate.

Magnesium hydroxide and phosphoric acid makes magnesium phosphate

Working out the formula of the salt is a little more complicated, the key is to make sure the positive and negative charges on the cancel each other out to zero.

- Eg 1. Potassium nitrate
- K⁺ has one plus charge

SO₄²⁻ has two minus charges

You need two K⁺ to balance out one SO_4^{2-} so the formula is K_2SO_4

Eg 2. Magnesium phosphate Mg²⁺ has two plus charges PO_4^{3-} has three minus charges

So you need three Mg^{2+} to balance out two PO_4^{3-} so the formula is $Mg_3(PO_4)_2$

Finally, to write a balanced equation, you need to get the right number of waters, the simplest way is to remember that each 'H⁺' from an acid makes one water.


Eg 1. Potassium hydroxide and sulphuric acid As we have seen it makes K_2SO_4 which requires one H_2SO_4 and two KOH. Two H_2O are made since the one H_2SO_4 produces two H^+ ions

 $H_2SO_4 + 2KOH \rightarrow K_2SO_4 + 2H_2O$

Eg 2. Magnesium phosphate

As we have seen it makes $Mg_3(PO_4)_2$ which requires two H_3PO_4 and three $Mg(OH)_2$. Six H_2O are made since each of the two H_3PO_4 produces three H⁺ ions.

 $2H_3PO_4 + 3Mg(OH)_2 \rightarrow Mg_3(PO_4)_2 + 6H_2O$



C8: ACIDS, BASES AND SALTS – Chemical Testing

TESTING GASES

Hydrogen:

•A test tube of hydrogen produces a 'squeaky pop' with a lighted splint

Oxygen: •A test tube of oxygen can re-light a glowing splint.

Chlorine: •Bleaches the colour from damp litmus paper.

Ammonia: •Turns damp red litmus paper blue.

Carbon dioxide: •Turns limewater cloudy.

OXIDES

The oxides of most metals are **basic** (the opposite of acidic). For example sodium oxide (Na_2O) forms the alkali sodium hydroxide when it reacts with water.

Most oxides of non-metals are acidic. For example, sulphur trioxide (SO_3) forms sulphuric acid when it dissolves in water.

Some oxides can behave like acids or bases and are called **amphoteric**. For example aluminium oxide (Al_2O_3) can react with the alkali NaOH to from sodium aluminium hydroxide $(NaAl(OH)_4)$ or with hydrochloric acid to form aluminium chloride $(AlCl_3)$

ACID ENVIRONMENTS

Acid soils grow poor crops so the acidity is reduced by neutralising it with lime (CaO, calcium oxide)

Acidic gases from factory chimneys (like sulphur dioxide) can dissolve in the water in clouds to form harmful acid rain.

TESTING FOR IONS: Most of these involve forming insoluble precipitates – they go cloudy.

Test for	Ву	Positive result	The reaction
Chloride ions, Cl ⁻	Add acidified silver nitrate		Forms insoluble silver chloride: Cl ⁻ _(aq) + AgNO _{3(aq)} → AgCl _(s) + NO ₃ ⁻ _(aq)
Sulphate ions, SO ₄ ²⁻	Add acidified barium nitrate		Insoluble barium sulphate formed: $SO_4^{2-}(aq) + Ba(NO_3)_{2(aq)} \rightarrow BaSO_{4(s)} + 2NO_3^{-}(aq)$
Carbonate ions, CO ₃ ²⁻	Add acid and bubble the gas formed in limewater	which turns limewater cloudy	The acid reacts with carbonate to make carbon dioxide gas: $CO_3^{2^-}(s) + 2H^+(aq) \rightarrow CO_{2(g)} + H_2O_{(I)}$ The CO_2 reacts with limewater to make insoluble calcium carbonate.
Nitrate ions, NO ₃ -	Boil with sodium hydroxide and aluminium foil. Test the gas with damp red litmus paper.	turns blue	The nitrate gets reduced by aluminium which is a strong reducing agent and forms ammonia. Ammonia is an alkali so can turn the red litmus paper blue.
Copper (II), Cu ²⁺	Add sodium hydroxide followed by ammonia solution	ammonia added	Insoluble copper (II) hydroxide formed: $Cu^{2+}_{(aq)} + 2NaOH_{(aq)} \rightarrow Cu(OH)_{2(s)} + 2Na^{+}_{(aq)}$ When ammonia is added a soluble complex forms so the precipitate dissolves.
Iron (II), Fe ²⁺	Add sodium hydroxide followed by ammonia solution.	insoluble in	Insoluble iron (II) hydroxide formed: $Fe^{2+}_{(aq)} + 2NaOH_{(aq)} \rightarrow Fe(OH)_{2(s)} + 2Na^{+}_{(aq)}$ Ammonia does not react with the iron (II) hydroxide so it does not dissolve.
Iron (III), Fe ³⁺	Add sodium hydroxide followed by ammonia solution.	Brown precipitate insoluble in ammonia	Insoluble iron (III) hydroxide formed: $Fe^{3+}_{(aq)} + 3NaOH_{(aq)} \rightarrow Fe(OH)_{3(s)} + 3Na^{+}_{(aq)}$ Ammonia does not react with the iron (III) hydroxide so it does not dissolve.
Zinc, Zn ²⁺	Add sodium hydroxide followed by ammonia solution or more sodium hydroxide.	ammonia or more sodium hydroxide	Insoluble zinc hydroxide formed: $Zn^{2+}_{(aq)} + 2NaOH_{(aq)} \rightarrow Zn(OH)_{2(s)} + 2Na^{+}_{(aq)}$ Both ammonia and sodium hydroxide react with the zinc hydroxide to form a soluble complex.

C9: THE PERIODIC TABLE The periodic table is arranged in order of increasing proton number – starting at Hydrogen with a proton number of one and working along the rows. Periods: The rows in the periodic table are called periods. Going along a period, the elements change from metals to non-metals. Usually, one or two elements in the period are called metalloids – these have some properties of a metal and some properties of a non-metal. Groups: These are the columns in the periodic table. Elements in the same group share similar properties.	GROUP I (Li, Na, K)The metals of Group I (aka the alkali metals) are soft, silvery grey, reactive metals. Down the group they get: 	GROUP VII (F, CI, Br, I) The elements of Group VII are better known as the halogens . As we go down the group they get: •Less reactive •Higher melting point (Cl ₂ is gas, Br ₂ is liquid, l ₂ is solid) •Darker colour (Cl ₂ is pale green, Br ₂ is reddy-brown, l ₂ is dark brown) They will react with ions of other halogens (halide ions) that are below them in the group. For example: $Cl_2 + 2Br \rightarrow 2Cl + Br_2$ Because Cl is more reactive than Br. However, $Br_2 + Cl \rightarrow no \ reaction$ As Br is less reactive than Cl. GROUP 0/VIII (He, Ne, Ar, Kr) The gases of Group 0 are called the Noble Gases because they are very unreactive. This is because they have full outer shells of electrons which is			
Groups I and II are always metals. Groups VII and O/VIII are always non-metals and elements in groups III, IV, V and VI can be metals, metalloids or non-metals depending on the period. The Periodic Table and Atomic Structure: The periodic table can be used to work out the arrangement of electrons: •Period number = number of shells •Group number = electrons in outer shell	 Their important properties include: High melting/boiling points High densities Form strongly coloured compounds (Often) Act as catalysts – both as elements and when combined in compounds 	 very stable. They exist as single atoms rather than molecules. They are used whenever an inert (unreactive) atmosphere is needed. For example: Light Bulbs – Argon surrounds the coiled filament as even when white hot, it won't react. Helium has a very low density (1/7th that of air) so is used to make airships and blimps float. 			
For example: Chlorine is in Period 3 and Group VII so it has 3					
electron shells and 7 electrons in the outer shell.	 METALS (really belongs in C10 but didn't quite fit) Most of the known elements are metals. All metals: Conduct electricity, conduct heat, are shiny Most metals are also: •Malleable – can be beaten into shape •Strong 	 High melting/boiling point Sonorous – 'ring' when hit Ductile – can be pulled into wires Many metals react with: Acids – to form salt and hydrogen Oxygen – to form (basic) oxides Sulphur – to form sulphides When metals bond to non metals they form ionic bonds.			

C10: METALS

EXTRACTING METALS FROM THEIR ORES

Rocks that contain a significant amount of a metal are called **ores**. The metals are present as compounds – often oxides or sulphides of the metal. For example **lead** can be extracted from an ore called **galena** (PbS, lead sulphide).

Metals that are less reactive than carbon can be extracted by using carbon as a reducing agent (to steal the oxygen/ sulphur). More reactive metals are extracted by electrolysis.

ron is less reactive than carbon so can be reduced by it. This is done in a **blast furnace**. Study the diagram then read the following:

•Step 1: Carbon (coke) reacts with oxygen (from the hot air plast)

 $C_{(s)} + O_{2(q)} \rightarrow CO_2(g)$

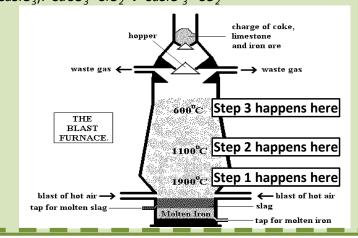
•Step 2: Carbon dioxide reacts with more carbon to make carbon monoxide

 $CO_{2(q)} + C_{(s)} \rightarrow 2CO_{(q)}$

•Step 3: Carbon monoxide reduces the iron oxide (iron ore) to make molten liquid iron.

 $Fe_2O_{3(s)} + CO_{(g)} \rightarrow Fe_{(l)} + CO_{2(g)}$

The **limestone** (CaCO₃) reacts with impurities such as silicon to form an easy-to-collect waste called **slag** (calcium silicate, CaSiO₃): $CaCO_3 + SiO_2 \rightarrow CaSiO_3 + CO_2$



REACTIVITY OF METALS

The reactivity of metals can be seen by the way they react with steam or with acid (see Unit C6 for the reactivity series).

Reaction with water (see Unit C2 for details of this reaction): The most reactive metals (K-Ca) react with cold water, fairly reactive metals (Mg-Fe) will only react with steam whereas the least reactive metals (Sn-Pt) don't react at all.

Reaction with dilute acids (see Unit C9 for details)

The reaction of metals with acids shows a similar patter with the most reactive metals (K-Ca) reacting violently, the fairly reactive metals (Mg-Pb) reacting gradually more slowly and the least reactive metals (Cu-Pt) not reacting at all.

Displacement Reactions

The reactivity of metals relates to how easily they form ions, more reactive metals like K form K⁺ ions much more easily than less reactive metals like Cu can form Cu⁺ ions. A more reactive metal will reduce a less reactive metal:

Eg 1. Reaction with aqueous ions

Zinc + Copper sulphate \rightarrow Zinc sulphate + copper

 $Zn_{(s)} + Cu^{2+}_{(aq)} + SO_4^{2-}_{(aq)} \rightarrow Zn^{2+}_{(aq)} + SO_4^{2-}_{(aq)} + Cu^{2+}_{(aq)}$ This happens because Zn is more reactive than Cu so is able to reduce it.

Eg 2. Reaction with metal oxides


Iron oxide + aluminium \rightarrow aluminium oxide + iron This happens since AI is more reactive than Fe so is able to reduce it.

These are called displacement reactions because the more reactive metal takes the place of the less reactive metal.

ALLOYS

Alloys are '**mixtures of metals**' (although sometimes they can contain a non-metal) that are made by mixing molten metals.

Alloys often have very different properties to the metals they are made from and by varying their metals can be tailored to have specific desirable properties – this is called **metallurgy**. Alloys are often harder than the metals they are made from. In pure metals atoms are neatly lined up meaning they can slip past each easily when hit. In alloys there are atoms of different sizes which don't line up neatly so can't slip past each other so easily making them harder.



REACTIVITY SERIES

MOST REACTIVE

Potassium, K Sodium, Na Calcium, Ca Magnesium, Mg Aluminium, Al **(Carbon, C)** Zinc, Zn Iron, Fe Tin, Sn Lead, Pb **(Hydrogen, H)** Copper, Cu Silver, Ag Gold, Au Platinum, Pt

LEAST REACTIVE

USES OF METALS

REACTIVITY

Metals have many uses including:

Aluminium – and its alloys used for aircraft as they have low density and great strength
Aluminium – used for food containers as the waterproof oxide layer on its surface prevents corrosion which could taint the food.

•Zinc - used to protect steel either by coating it (galvanising) or as sacrificial protection – i.e. on a ship's hull – a lump of zinc prevents rust as it is more reactive so corrodes instead of the steel hull.

C11: AIR AND WATER	There are many ways to produce CO ₂ including:	Examposition of carbonates e.g.: $CaCO_3 \rightarrow CaO + CO_2$ duct of respiration in living cells: $C_6H_{12}O_6 + O_2 \rightarrow CO_2 + H_2O$		
WATER, H2ODrinking WaterWater is the most useful compound known to man. In the home it is used for cooking, cleaning and transporting waste. In industry it is used for cooling hot machinery, cleaning and as a solvent. Water is useful for cleaning as it is able to dissolve many types of 'dirt'.Drinking Water 	 Formed by burning fossil fuels containing sulphur impurities. Dissolves in water in clouds to form sulphurous acid which falls as acid rain Acid rain corrodes buildings and damages ecosystems 	RUSTING Rust (hydrated iron (III) oxide) affects most structures made of iron (or steel) and causes huge damage: <i>Iron + oxygen + water → hydrated</i> <i>iron (III) oxide</i> Rust can be prevented by taking steps making sure either oxygen or water can't reach the iron. The main ways to do this involve covering the metal with: paint (bridges and other structures); oil/grease (moving machine parts) or another metal such as zinc (galvanising).		
pollutants. Chlorination – chlorine is added to the water which destroys bacteria.	 Formed by burning fuels in engines and power stations. Dissolves in cloud water to form nitric acid thus acid rain. Irritates the respiratory system when inhaled. NITROGEN AND AMMONIA to make an economical	FERTILISERS Fertilisers are chemicals applied to plants to improve their growth and increase the amounts of products		
AIR Air is a mixture of gases comprising:	Ammonia (NH_3) is a smelly gas.amount of ammonia. To speedOne way to produce it is to react ammonium (NH_4^+) salts with an alkali (OH^-) eg:it up, the reaction is done at $NH_4Cl + NaOH \rightarrow NH_3 + H_2O$. High pressure (~200 times atmospheric pressure) is used to increase the proportion of NH_3 formed.	such as fruits, nuts, leaves, roots and flowers that they produce for us. They work by supplying plants with the vital elements they need including Nitrogen - in the form or nitrate (NO ₃ ⁻ containing) salts; phosphorous – in the form of phosphate (PO ₄ ³⁻ containing) salts and potassium (K ⁺ containing) salts.		
 21% Oxygen The 'other' is mostly argon with CO₂, water vapour and many trace gases. Although the proportion of carbon dioxide is very small (~0.04%) it is increasing due to and the proportion of the proportio	- which means much of the product turns back to to a liquid and using fractional	CATALYTIC CONVERTERS Fit to a car's exhaust and use a platinum or palladium catalyst to convert harmful gases to safer gases: for example nitrogen oxides are reduced back to nitrogen gas and oxygen gas.		

C12: SULPHUR

SULPHURIC ACID, H₂SO₄

Sulphuric acid is a very important compound used in many industrial processes including:

•Fertiliser production

•Oil refining

•Paper making

•Steel making

It is also the acid found in car batteries.

Sulphuric acid is a strong acid which when diluted in water produces two protons and a sulphate ion:

 $H_2SO_{4(I)} \rightarrow 2H^+_{(aq)} + SO_4^{2-}_{(aq)}$

It exhibits all the reactions typical of an acid as seen by its reactions with metals, alkalis, metal oxides and carbonates. (see Unit C8 for details).

THE CONTACT PROCESS

Sulphuric acid is produced by the Contact Process.

This involves are three chemical reactions. First sulphur is burnt in air to produce sulphur dioxide (SO_2) :

 $S + O_2 \rightarrow SO_2$

Secondly SO₂ is reacted with further oxygen to make sulphur trioxide (SO₃):

 $2SO_2 + O_2 \leftrightarrows SO_3$

This reaction is reversible, so to maximise the amount of SO_3 made, they use a **high temperature** (425°C), **medium-high pressure** (1-2 times atmospheric pressure) and a **catalyst** (**vanadium (V) oxide**, V_2O_5).

Finally, the sulphur trioxide is produced by first dissolving it in sulphuric acid to make oleum (H₂S₂O₇) which then makes more sulphuric acid on the addition of water:

 $SO_3 + H_2SO_4 \rightarrow H_2S_2O_7$

 $H_2S_2O_7 + H_2O \rightarrow 2H_2SO_4$

Note: trying to dissolve SO₃ directly in water produces a very fine mist of sulphuric with limited uses.

This is another tiny unit with very little to learn.

C13: CARBONATES	USES OF CALCIUM CARBONATE Powdered calcium carbonate can be added directly to soils to raise their pH (reduce their acidity). We can also make calcium oxide (CaO, aka 'quicklime') by heating powdered calcium carbonate to about 1000°C, producing carbon dioxide as a by-product:
CALCIUM CARBONATE, CaCO3 Calcium carbonate is a very common mineral and makes up the bulk of many common rocks including: •Chalk •Limestone •Marble Whilst solid limestone is often used in construction, powdered	$CaCO_{3(s)} \rightarrow CaO_{(s)} + CO_{2(g)}$ This is called a thermal decomposition as heat is used to break down or decompose the calcium carbonate. Calcium oxide is one of the key ingredients in cement . Another useful product, calcium hydroxide (Ca(OH) ₂ , 'slaked lime') is made by adding water to calcium oxide: $CaO + H_2O \rightarrow Ca(OH)_2$
limestone has many industrial uses.	 Slaked lime has many uses including: •Raising soil pH quickly (when powdered calcium carbonate might take too long) •Neutralising acidic industrial waste •Sewage treatment – it helps small particles of waste to clump together into easily removed lumps.

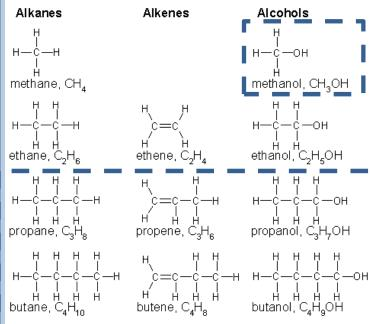
Another mini-unit with very little in it!

C14: ORGANIC CHEMISTRY -Oil

CHEMICAL FAMILIES

Organic chemistry is the chemistry of compounds containing carbon.

You need to know the structure of four organic compounds: **methane**, **ethane**, **ethene** and **ethanol** (check the diagram below). Methane and ethane are both members of the '**alkane**' family – you can tell this because their names end '**-ane**'. Ethene is an **alkene**, as shown by the '**-ene**' ending and ethanol is an alcohol which has the ending '**-ol**'.



Homologous Series:

These are families of compounds that differ only in the length of their carbon chain. For example, looking at the diagram above you can see all alcohols contain an '-OH' group bonded to a carbon, all alkenes contain a 'C=C' double bond and all alkanes contain only single C-C and C-H bonds. The beginning of a name tells you the number of carbons in the chain: 'meth' means 1 C, 'eth' means 2, 'prop' is 3 and 'but' is 4 carbons.

OIL

more energy to break.

our cars

Three important fractions:

Refinery gas: this is bottled and

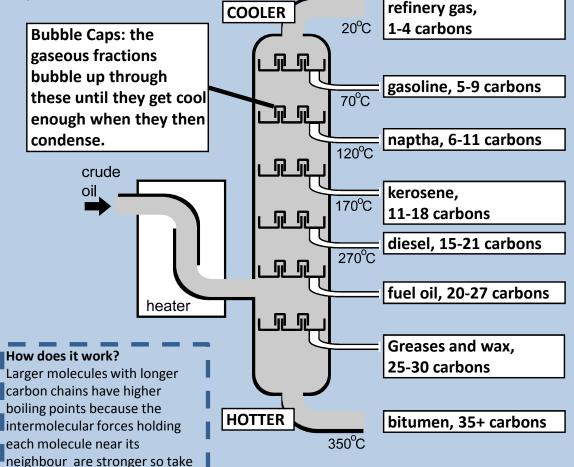
Gasoline: the petrol used to fuel

Diesel oil: used in diesel engines

particularly for large vehicles

used for cooking and heating

Oil is a mixture of hundreds of **hydrocarbons** (compounds containing only H and C). This mixture must be separated into its useful components by **fractional distillation**. Very hot crude oil is pumped into the **fractionating column** where the hydrocarbons separate out by their boiling points, rising through the column until they get cold enough to condense. The compounds that condense at a particular temperature are called a **FRACTION**.



Fossil Fuels:

Coal, oil and natural gas are all fossil fuels formed by the action of heat and pressure over millions of years on the remains of living organisms. All of them release carbon dioxide when burnt which contributes to global warming. Because coal is contains the most carbon, it also produces the most carbon dioxide so is not an environmentally sustainable fuels. Natural gas (made mostly of methane, CH_4) contains much less carbon and so is an environmentally better fuel.

C14: ORGANIC CHEMISTRY – Classes of Compounds HyDROCARBONS Hydrocarbons are compounds made of only hydrogen and carbon atoms. Hydrocarbons – for example methane (CH ₄) – burn very well producing only carbon dioxide (CO ₂) and water (H ₂ O): $CH_4 + 2O_2 \rightarrow CO_2 + 2H_2O$ Alkanes (see structure on previous page) These are the simplest hydrocarbons. They are ' saturated '	ALCOHOLS Alcohols such as ethanol are very important compound with many uses including as solvents and fuels. They can be made from alkenes (see left) by reacting them with steam. Alcohols burn very cleanly producing very little soot and smoke: $C_2H_5OH + 3O_2 \rightarrow 2CO_2 + 3H_2O$	CRACKING Because there is a greater need for hydrocarbons with shorter carbon chains we sometimes need to cut longer chains into shorter ones using the process of cracking . A long alkane is heated , vaporised and passed over a ceramic catalyst produce a shorter <u>alkane</u> and an <u>alkene</u> . Eg. 1: $C_8H_{18} \rightarrow \underline{C_4H_{10}} + \underline{C_4H_8}$ Eg. 2: $C_{10}H_{22} \rightarrow \underline{C_7H_{16}} + \underline{C_3H_6}$ Note: •The with the <u>alkenes</u> for each carbon there are 2 H (C_nH_{2n}); with the <u>alkanes</u> , for each C there are 2 H plus 2 extra (C_nH_{2n+2}). •Any combination of alkene and alkane can be made, including straight and branched chains, so long as the numbers of atoms balance.				
which means they only contain single bonds. They are pretty unreactive but burn well making them good fuels. Alkenes (see structure on previous page) These are hydrocarbons containing a C=C double bond. The double bond makes them quite reactive and they are used as a starting material to make many other organic compounds. Addition reaction of alkenes with bromine: When an orange solution of bromine is added to alkenes in the presence of UV light, the bromine reacts with the double bond on the alkene to make a bromoalkane. The bromine water loses its colour so this makes it a good test for alkenes: $C_2H_4 + Br_2 \rightarrow C_2H_4Br_2$	MACROMOLECULES These are large molecules made is smaller molecules – called monor together. Different monomers les macromolecules. Polythene Poly(ethene) is a synthetic polyme from many ethene molecules join formed by addition polymerisatic individual monomers (in this case together in one long chain.	from lots of mers - joined ad to different Proteins macrom various of they are end of o the next molecul hed together. It is on whereby many	Macromolecules and starch are both examples of natural olecules. In a protein the monomer is different amino acids: a condensation polymers where the 'acid' ne amino acid joins to the 'amino' end of a forming an amide linkage and one of water each time. $ \underbrace{ \begin{array}{c} & & \\ & & &$			
Addition reaction of alkenes with steam: Ethene reacts with steam in the presence of a phosphoric acid catalyst to make ethanol which can be used as a solvent or to make other useful compounds. $C_2H_{4(g)} + H_2O_{(g)} \rightarrow C_2H_5OH_{(g)}$ Addition reaction of alkenes with hydrogen: Alkenes reacts with hydrogen in the presence of a nickel catalyst to make alkanes. $C_2H_{4(g)} + H_2O_{(g)} \rightarrow C_2H_{6(g)}$ Whilst not very useful in itself, this reaction applies to C=C double bonds in much more complex molecules to, and for	$ \begin{array}{c c} & & & & & & & \\ \dots & -C & -C & -C & -C & -C & \dots \\ & & & & & & \\ H & H & H & H & H \\ H & H & H & H & H$	e diagram shows ection of y(ethene) made m three ethene nomers joined. Nb: The group of each time two monomers roduced. In the case of nylon hers – one with two acid th two amine ends (-NH2,	can be broken back down to amino acids g acids or strong alkalis. This process is vdrolysis. ' R ' on an amino acid means any small atoms as is different in each amino acid.			

white). They join with an 'amide' linkage, producing water.

double bonds in much more complex molecules to, and for

example is one of the key steps in producing margarine.

The Periodic Table of the Elements

Group																	
I	П												IV	V	VI	VII	0
		1 H Hydrogen 1													4 He Helium		
7	9											11	12	14	16	19	20
Li	Be											Boron	C Carbon	N Nitrogen	O Oxygen	Fluorine	Neon
3	4											5	6	7	8	9	10
23 Na Sodium	24 Mg _{Magnesium}		27 28 31 32 35.5 A1 Si P S C1 Aluminium Silicon Phosphorus Sulphur Chlorine										40 Ar Argon				
11	12								1			13	14	15	16	17	18
39	40 Ca	45 Sc	48 Ti	51 V	52 Cr	55 Mn	56 Fe	59 Co	59 Ni	64 Cu	65 Zn	70 Ga	73 Ge	75	79 Se	80 Br	84
K Potassium 19	Calcium 20	Scandium 21	Titanium 22	Vanadium 23	Chromium 24	Manganese 25	Iron 26	Cobalt 27	Nickel 28	Copper 29	Zinc 30	Gallium 31	Ge Germanium 32	As Arsenic 33	Selenium 34	Bromine 35	Kr Krypton 36
85	88	89	91	93	96	_	101	103	106	108	112	115	119	122	128	127	131
Rubidium 37	Strontium	Yttrium	Zr Zirconium 40	Niobium	Mo Molybdenum 42	Tc Technetium 43	Ru Ruthenium 44	Rhodium 45	Pd Palladium 46	Ag Silver 47	Cd Cadmium 48	In Indium 49	Sn ^{Tin}	Sb Antimony 51	Te Tellurium 52	lodine 53	Xe Xenon 54
133	137	139	178	181	184	186	190	192	195	197	201	204	207	209			
Cs	Ba	La	Hf	Та	W	Re	Os	Ir	Pt	Au	Hg	Τ1	Pb	Bi	Po	At	Rn
Caesium 55	Barium 56	Lanthanum 57 *	Hafnium 72	Tantalum 73	Tungsten 74	Rhenium 75	Osmium 76	Iridium 77	Platinum 78	Gold 79	Mercury 80	Thallium 81	Lead 82	Bismuth 83	Polonium 84	Astatine 85	Radon 86
Francium 87	226 Ra Radium 88	227 AC Actinium 89 †															
*58-71 La	anthanoid	series		140	141	144	_	150	152	157	159	162	165	167	169	173	175
	Ce t 90-103 Actinoid seriesCe CeriumPr PraseodymiumNd NeodymiumPm PromethiumSm SamariumEu EuropiumGd GadoliniumTb5959606162636465					Terbium	Dysprosium 66	Ho Holmium 67	Erbium 68	Tm ^{Thulium} 69	Ytterbium 70	Lu Lutetium 71					
		relative atom	nic mass	232		238											
Key	~ ~	= atomic syml		Th	Pa	U	Np	Pu	Am	Cm	Bk Berkelium	Cf Californium	Es Einsteinium	Fm	Md Mendelevium	No Nobelium	Lr
b	b =	proton (atom	nic) number	Thorium 90	Protactinium 91	Uranium 92	Neptunium 93	Plutonium 94	Americium 95	Curium 96	97	98	99	Fermium 100	Mendelevium 101	Nobelium 102	Lawrencium 103

The volume of one mole of any gas is 24 dm^3 at room temperature and pressure (r.t.p.).