

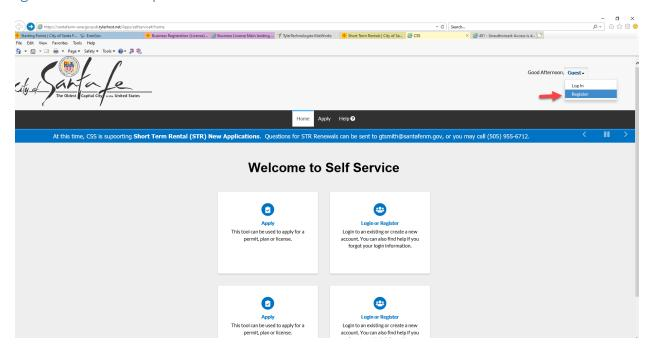
Citizen Self Service (CSS) Create a Profile Process

If you work for a construction or property management company, use your company email address. If you are an Owner of your location, Short Term Rental, business and would like to receive the notifications including next steps or directions to continue the process use your personal or business email address.

If your company will be managing multiple properties or projects you might ask your IT support person for your company to create a distribution email where multiple users have access to the notifications this way your necessary team is aware of the status for Permits, Inspections, Business License, Short Term Rental and Certificate of Compliance.

To access our CSS site please click on link: https://santafenm-energovpub.tylerhost.net/Apps/selfservice#/home

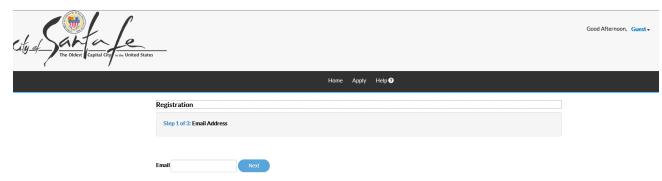
Click Register from the drop down list under Guest.



Begin a 3 step process to register with CSS:

Enter your company email address and press the Next button.



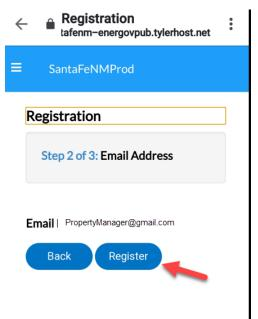


Check your email, you should have received an email to confirm account. Click Confirm on your email, see below pic.

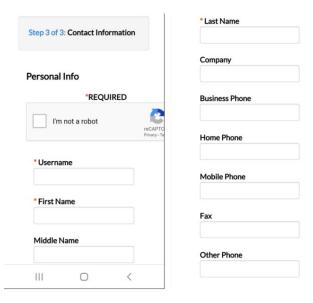


Step 2: Click register.





Step 3: Fill out Contact Information

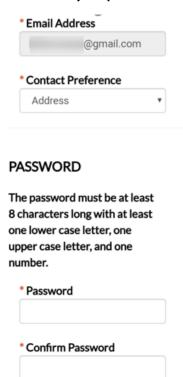


Choose **Contact Preference** of Address if the company that you represent, the property management company should receive notifications from the City of Santa Fe regarding Permits, STR permits and business licenses.

Note for **business license renewals: If you are not listed as a contact on the existing business license you will not see the renewal option. If this happens please contact the business license office at (505)955-6551



Create password for your profile.



**Note for STRs: Enter Address Information: This is the mailing information pertaining to your property management company, not the STR Permit address.

Set address type to **Mailing** this way all notifications will come to your Property Management Company or business license mailing address. Once all information is filled out, click on **Submit** button.

*Notes for business license customers:

- 1. When linking your business to your profile please search for partial names rather than whole names. For example, if the business is called CC's candy company LLC., Your search should look like "candy company" a list will display and you will be able to link the business to your profile.
- 2. Double check the business location to make sure that address is correct.
- 3. If the business would like to receive mail at a different address than the location add mailing address.

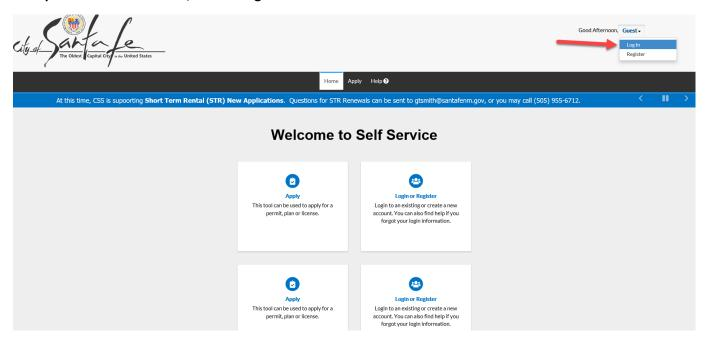




You have now registered with The City of Santa Fe.

Click on Link to start an application: https://santafenm-energovpub.tylerhost.net/Apps/selfservice#/home

From the dropdown list under Guest, choose Log In



LogIn using the credentials that you just created.

Username = FirstName (that was just used to register)





