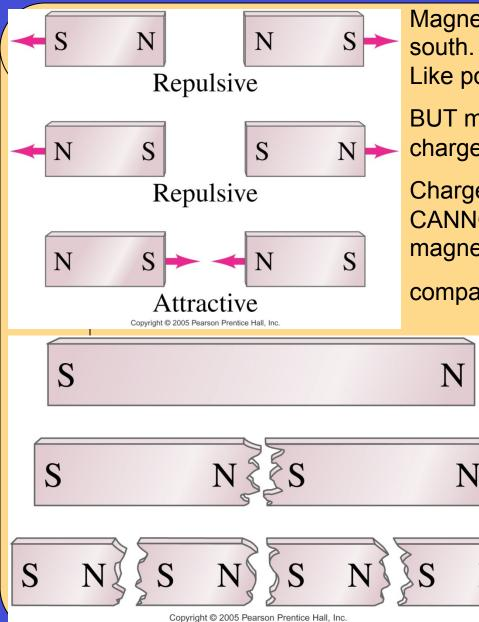
# **Chapter 20: Magnetism**

N



Magnets have two ends – **poles** – called north and south.

Like poles repel; unlike poles attract

BUT magnetic poles ARE DIFFERENT from charges.

Charges can be isolated, but magnetic poles CANNOT. You cut a magnet and get two smaller magnets. Magnetic monopoles DO NOT exist.

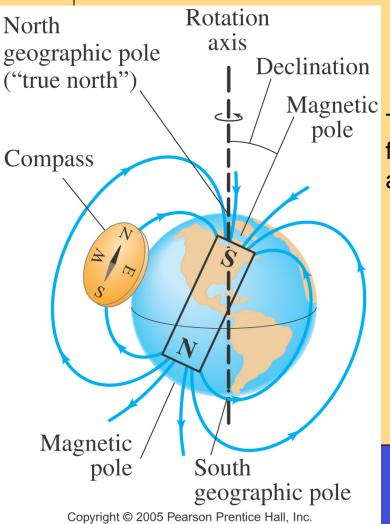
compass needle = bar magnet, points North.

Iron and few other materials show strong magnetic effects. They are called **ferromagnetic** (Fe, Co, Ni)

We can think of a **magnetic field** surrounding a magnet, just like an electric field surrounds an electric charge

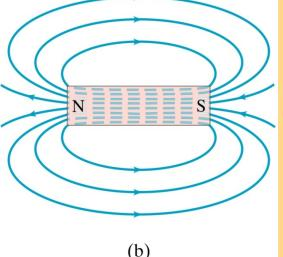
## **Magnetic Fields**

Magnetic fields can be visualized using magnetic field lines, which are always closed loops. Force = interaction between one magnet and magnetic field of the other.



Direction =direction that the north pole of compass points

The Earth' s magnetic field is similar to that of a bar magnet.

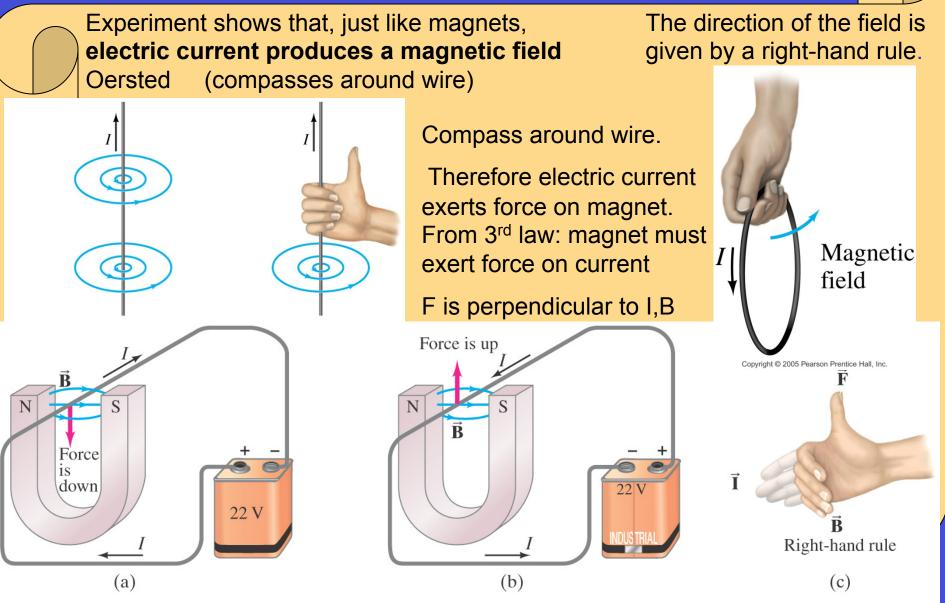


Convright @ 2005 Pearson Prentice Hall In

Note that the Earth's "North Pole" is really a south magnetic pole, as the north ends of the compass is attracted to it.

Earth's poles move in time and even reverse direction

# **Electric Current-Magnetic Fields**



Copyright © 2005 Pearson Prentice Hall, Inc.

## **Force on Electric Current**

The force on the wire depends on the current, the length of the wire, the magnetic field, and its orientation.

 $F = IlB\sin\theta$ 

This equation defines the magnetic field B.

Maximum and minimum force depend on angle

Unit of B: the tesla, T. (SI)

 $1 \text{ T} = 1 \text{ N/A} \cdot \text{m}.$ 

the gauss (G). In CGS

1 G = 10<sup>-4</sup> T.

Ex. 20-1 A wire carrying a 30-A current has length 12 cm between the pole faces of a magnet at an angle of 60°. The magnetic field is approximately uniform at 0.90 T. We ignore the field beyond the pole pieces. What is the magnitude of the force on the wire?

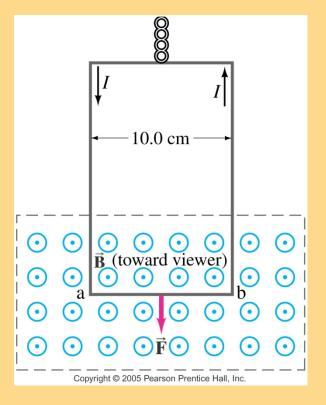
2.8N

Convention for magnetic field pointing out of page and into the page.

#### **Force on Electric Current**

Ex. 20-2 A rectangular loop of wire hangs vertically as in the figure. A magnetic field is directed horizontally, perpendicular to the wire, and points out of the page at all points. The magnetic field is almost uniform. The top portion of the wire loop is free of the field. The loop hangs from a balance which measures a downward force (besides the gravitational force) of 3.48x10<sup>-2</sup> N when the wire carries I=0.245 A. What is the magnitude of the magnetic field B?

1.42 T



#### **Force on Electric Charge**

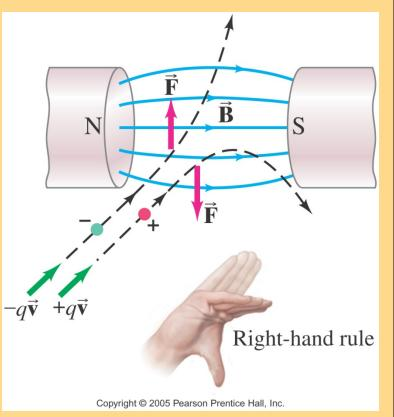
The force on a moving charge is related to the force on a current:

 $F = IlB\sin\theta = (Nq/t)lB\sin\theta = NqvB\sin\theta$ 

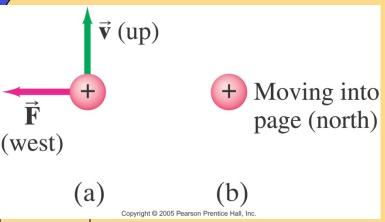
$$F = qvB\sin\theta$$

Once again, the direction is given by a right-hand rule.

NOTE: electron position is opposite to the current.



## **Force on Electric Charge**



X X X × × × X N × × × × × X × X

**B** is into the page

Copyright © 2005 Pearson Prentice Hall, Inc

Path of electron

Ex. 20-4 A proton having a speed of  $5.0 \times 10^6$ m/s in a magnetic field feels a force of  $8.0 \times 10^{-14}$  N toward the west when it moves vertically upward. When moving horizontally in a northerly direction, it feels zero force. Determine the magnitude and direction of the magnetic field in this region (q=+e=1.6x10<sup>-19</sup> C) 0.10 T

If a charged particle is moving perpendicular to a uniform magnetic field, its path will be a circle.  $(a=v^2/r)$ 

Ex. 20-5 an electron travels at  $2.0x10^7$  m/s in a plane perpendicular to a uniform 0.010-T magnetic field. What is the radius of the electron motion? m=  $9.1x10^{-31}$ kg

1.1 cm

# Summary

TABLE 20–1 Summary of Right-hand Rules (= RHR)			
Physical Situation	Example	How to Orient Right Hand	Result
<ol> <li>Magnetic field produced by current (RHR-1)</li> </ol>	<b>I</b> <b>B</b> Fig. 20–8c	Wrap fingers around wire with thumb pointing in direction of current <i>I</i>	Fingers point in direction of <b>B</b>
2. Force on electric current <i>I</i> due to magnetic field (RHR-2)	<b>F</b> <b>F</b> <b>F</b> <b>F</b> <b>F</b> <b>F</b> <b>F</b> <b>F</b> <b>F</b> <b>F</b>	Fingers point straight along current $I$ , then bent along magnetic field $\mathbf{\vec{B}}$	Thumb points in direction of force
3. Force on electric charge +q due to magnetic field (RHR-3)	<b>F</b> Fig. 20–14	Fingers point along particle's velocity $\vec{v}$ , then along $\vec{B}$	Thumb points in direction of force

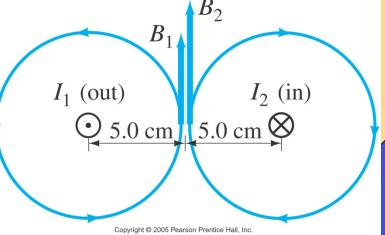
The field is inversely proportional to the distance from the wire:

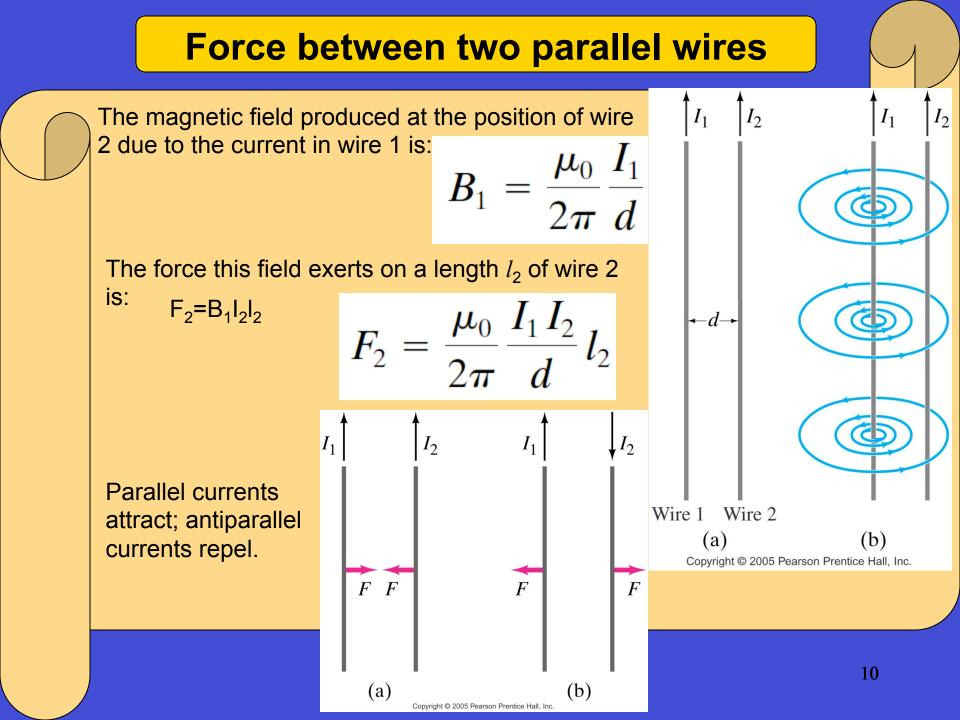
 $\mu_0$ IThe constant  $\mu_0$  is called the permeability of free<br/>space, and has the value: $2\pi$ r $2\pi$ rEx. 20-7 An electric wire in the wall of a building carries a dc<br/>current of 25 A vertically upward. What is the magnetic field due<br/>to this current at a point P 10 cm due north of the wire

B=5.0x10^(-5) T

10 cm  $\rightarrow$  Ex. 20-8 Two parallel straight wires 10.0 cm apart carry currents in opposite directions. Current I1=5.0 A is out of the page and I2=7..0A is into the page. Determine the magnitude and direction of the magnetic field halfway between the two wires.

Copyright © 2005 Pearson Prentice Hall, Inc.





## **Force between parallel two wires**

Ex. 20-10 The two wires of a 2.0-m –long appliance cord are 3.0 mm apart and carry a current of 8.0 A dc. Calculate the force one wire exerts on the other

F=8.5x10^(-3) N

11

Ex. 20-11 A horizontal wire carries a current  $I_1$ =80A dc. A second parallel wire 20 cm below it must carry how much current  $I_2$  so that it does not fall due to gravity? The lower wire has mass of 0.12 g per meter of length

