2020 Annual Climate Summary



Main Message:



2020 average temperature was 1.0° above normal



2020 rainfall was 5.32" below normal



2020 snowfall was 1.4" above normal



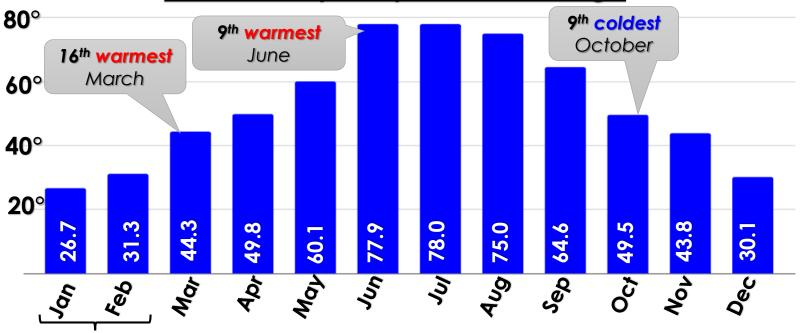
NATIONAL WEATHER SERVICE WEATHER FORECAST OFFICE • OMAHA/VALLEY, NE 1/10/2021 10:55 AM



2020 Annual Climate Summary Lincoln Temperatures

2020 Temperature Average: 52.6° (1.0° above normal)

2020 Monthly Temperature Average



19th warmest winter (Dec. 19, Jan. 20, Feb. 20)

	Temperatures				
	Ave.	Depart.	Max	Min	
Jan	26.7	2.1	51	-3	
Feb	31.3	2.3	68	-2	
Mar	44.3	4.2	75	18	
Apr	49.8	-1.8	87	16	
May	60.1	-2.2	91	33	
Jun	77.9	5.3	96	53	
Jul	78.0	0.4	96	60	
Aug	75.0	-0.3	95	49	
Sept	64.6	-1.4	97	40	
Oct	49.5	-3.7	88	16	
Nov	43.8	4.9	83	14	
Dec	30.1	3.3	66	-5	
Year	52.6	1.0	97	-5	



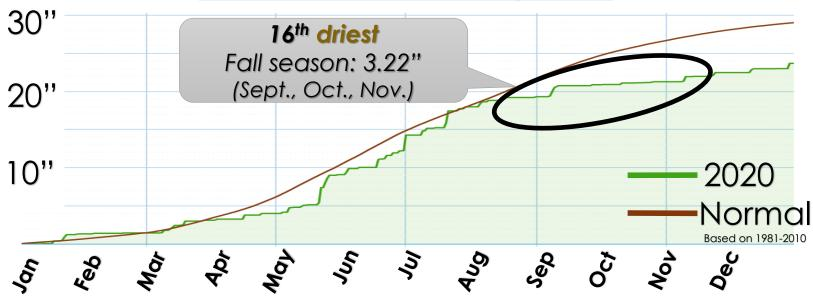
NATIONAL WEATHER SERVICE WEATHER FORECAST OFFICE • OMAHA/VALLEY, NE 1/10/2021 10:55 AM

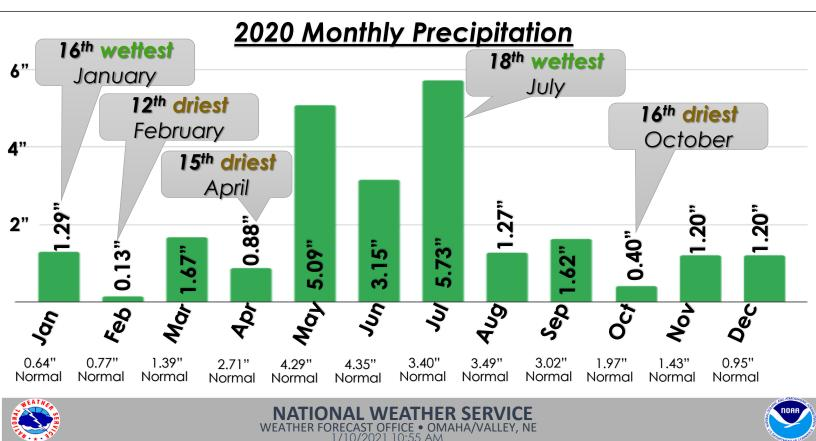


2020 Annual Climate Summary Lincoln Precipitation

2020 Total: 23.63" (5.32" below normal)

2020 Accumulated Precipitation





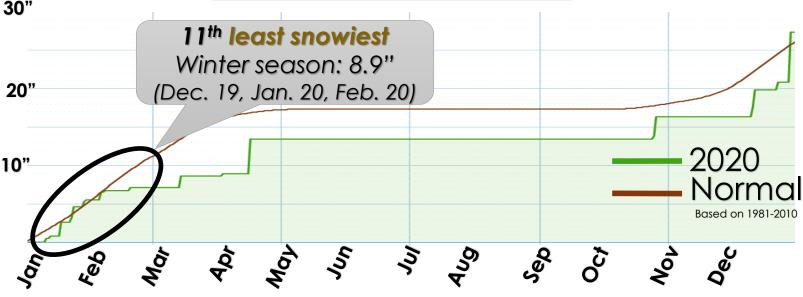
2020 Annual Climate Summary



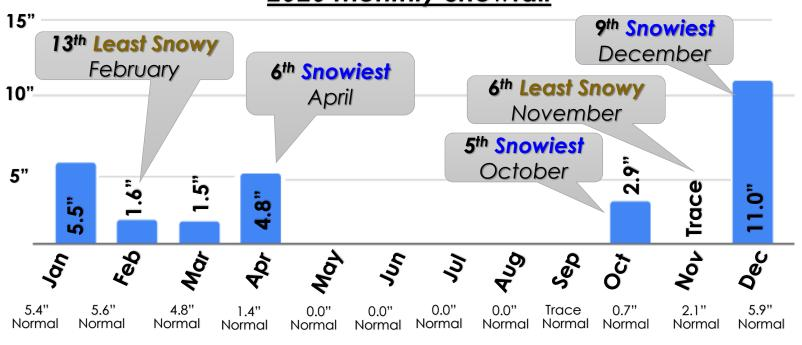
-Snowfall

2020 Total: 27.3" (1.4" above normal)

2020 Accumulated Snowfall



2020 Monthly Snowfall



NATIONAL WEATHER SERVICE WEATHER FORECAST OFFICE • OMAHA/VALLEY, NE





2020 Annual Climate Summary Lincoln Records

	NCCOIG5					
	Date	Туре	Reading	Previous Record		
	April 7 th	Record High	87 °	87° in 1991		
	April 10 th	Record Low	17 °	19° in 1989		
	April 14 th	Record Low	16 °	16° in 1950		
	April 15 th	Record Low	16 °	19° in 2014		
*	April 16 th	Record Snowfall	4.5"	0.4" in 1973		
*	October 25 th	Record Snowfall	0.4"	Trace in 2002		
	November 3 rd	Record High	83 °	79° in 2008		
	November 7 th	Record High	78 °	78° in 1931		
	December 8 th	Record High	64 °	61° in 2015		
	December 9 th	Record High	66 °	66° in 1957 & 1939		
*	December 29 th	Record Snowfall	6.5"	1.6" in 1979		





