# Clinical overview

# Clinical practice recommendations for bipolar disorder

Malhi GS, Adams D, Lampe L, Paton M, O'Connor N, Newton LA, Walter G, Taylor A, Porter R, Mulder RT, Berk M. Clinical practice recommendations for bipolar disorder.

**Objective:** To provide clinically relevant evidence-based recommendations for the management of bipolar disorder in adults that are informative, easy to assimilate and facilitate clinical decision-making. **Method:** A comprehensive literature review of over 500 articles was undertaken using electronic database search engines (e.g. MEDLINE, PsychINFO and Cochrane reviews). In addition articles, book chapters and other literature known to the authors were reviewed. The findings were then formulated into a set of recommendations that were developed by a multidisciplinary team of clinicians who routinely deal with mood disorders. These preliminary recommendations underwent extensive consultative review by a broader advisory panel that included experts in the field, clinical staff and patient representatives.

**Results:** The clinical practice recommendations for bipolar disorder (bipolar CPR) summarise evidence-based treatments and provide a synopsis of recommendations relating to each phase of the illness. They are designed for clinical use and have therefore been presented succinctly in an innovative and engaging manner that is clear and informative.

Conclusion: These up-to-date recommendations provide an evidence-based framework that incorporates clinical wisdom and consideration of individual factors in the management of bipolar disorder. Further, the novel style and practical approach should promote their uptake and implementation.

G. S. Malhi<sup>1,2,3</sup>, D. Adams<sup>1,2</sup>, L. Lampe<sup>1,2,3</sup>, M. Paton<sup>2</sup>, N. O'Connor<sup>3,4</sup>, L. A. Newton<sup>2</sup>, G. Walter<sup>3,5</sup>, A. Taylor<sup>2</sup>, R. Porter<sup>6</sup>, R. T. Mulder<sup>6</sup>, M. Berk<sup>7,8,9</sup>

<sup>1</sup>CADE Clinic, Department of Psychiatry, Royal North Shore Hospital, St Leonards, NSW, Australia, <sup>2</sup>Northern Sydney Central Coast Mental Health Drug and Alcohol, Northern Sydney Cental Coast Area Health Service, Sydney, NSW, Australia, <sup>3</sup>Discipline of Psychological Medicine, University of Sydney, Sydney, NSW, Australia, <sup>4</sup>Sydney South West Area Health Service, Sydney, NSW, Australia, 5Child and Adolescent Mental Health Services, NSCCAHS, Sydney, NSW, Australia. <sup>6</sup>Department of Psychological Medicine, University of Otago, Christchurch, New Zealand, <sup>7</sup>Melbourne University, Barwon Health and the Geelong Clinic, Geelong, Victoria, Australia, 80rygen Research Centre, University of Melbourne, Melbourne, Victoria, Australia and <sup>9</sup>Mental Health Research Institute, Melbourne, Victoria, Australia

Key words: bipolar disorder; treatment recommendations; clinical practice guidelines; evidence-based review

Professor Gin S Malhi, CADE Clinic, Level 5, Building 36, Royal North Shore Hospital, St Leonards, Sydney, NSW 2065, Australia. E-mail: gmalhi@med.usvd.edu.au

#### **Clinical recommendations**

- The management of bipolar disorder should be based on an integration of evidence-based data and clinical experience.
- Once a diagnosis of bipolar disorder is suspected it is important to *ACT* promptly. Action involves careful 'assessment' so as to provide individual 'care' and effective 'treatment'.
- The management of bipolar disorder should be based upon a robust therapeutic relationship.
- Psychological strategies are effective and should be regarded alongside pharmacological treatments as integral to the management of bipolar disorder.

# **Additional comments**

- The clinical practice recommendations (CPR) for bipolar disorders should be used in conjunction with other recognised sources to guide the management of bipolar disorder.
- Practice recommendations or treatment guidelines cannot fully capture the myriad of variables unique to each individual and thus need to be used flexibly alongside consideration of the person, their sociocultural context and availability of resources.
- The bipolar CPR focus on the management of bipolar disorder in adults. Special populations, comorbidities and novel treatments have not been reviewed in detail.

#### Introduction

Bipolar disorder, formerly known as manic-depressive illness, is a common, chronic, episodic mood disorder that is one of the leading causes of disability worldwide (1). In addition to lengthy periods of illness, it is associated with marked inter-episode dysfunction and consequently, individuals spend a significant proportion of their lives unwell (2). Further, the illness confers a high risk of self-harm and suicide (3) and yet, in practice, the diagnosis is often delayed, resulting in widespread suboptimal management of the disorder. High rates of comorbidity with anxiety disorders and a propensity towards substance misuse further limit detection and effective treatment.

Fortunately, in recent years, there has been a marked increase in the number of studies examining bipolar disorder. Researchers worldwide have attempted to better define the illness and understand its nature, and develop more effective treatments and management strategies.

# Facts and figures

The aetiology and pathogenesis of bipolar disorder is not known, however, a number of likely factors including psychological, social and biological determinants have been identified. Environmental factors and lifestyle issues are thought to impact on the severity and trajectory of the illness (4, 5). In particular, stressful life events and substance misuse may adversely affect treatment response and time to recovery (6, 7). Further, bipolar disorder has been shown to be a strongly heritable illness (8, 9) that results in higher rates of mood disorder in first-degree relatives (10).

The statistics pertaining to bipolar disorder vary somewhat according to its diagnosis and definition; however, some key facts and figures are summarised in Box 1. Estimates of bipolar disorder differ considerably across epidemiological studies of community samples with recent research suggesting, that together, bipolar I and bipolar II affect nearly 4% of adults (11). However, even this figure, which is twice that of other studies (see Box 1), is considered by some to be conservative because it does not include individuals within the bipolar spectrum (12).

An early age of onset of bipolar disorder appears to be associated with greater severity and poorer outcome (13, 14). However, in practice, there is a significant delay in the assignment of a correct diagnosis and institution of appropriate treatment (15)

In part, this occurs because bipolar disorder most often begins with a depressive episode that naturally

leads to a diagnosis of depression (16, 17), and usually, several depressive episodes precede the first episode of mania or hypomania (18, 19). Further, mania and especially hypomania are routinely under-reported and in practice fail to prompt clinical consultation (20, 21). In fact, symptoms of hypomania are often not regarded as problematic and can be difficult to identify if they occur amongst depressive symptoms as in mixed hypomania (22).

Recent research has identified subtle neuropsychological deficits even in the euthymic phase of bipolar disorder (23–25), and it is likely that these impact upon social and executive functioning. Clinically, bipolar disorder is marked by significant interpersonal and occupational difficulties (17, 26, 27) that perhaps stem from cognitive impairment and result in functional disability.

#### Box 1. Facts and figures of bipolar disorder

Epidemiological statistics

- Lifetime prevalence of bipolar I is 1%; mean reported age of first mood episode is 18.2 years (28).
- Lifetime prevalence of bipolar II is 1.1%; mean reported age of first mood episode is 20.3 years (28).
- Bipolar I affects both genders equally; bipolar II is more common in women (29, 30).

#### Illness characteristics

- Age at which first symptoms of bipolar disorder emerge peaks 15– 19 years.
- First mood episode is most likely to be depression; this is also the predominant phase of the illness (2, 20).
- Bipolar disorder confers a significant risk of suicide (15 times more likely than in general population); 7–15% of bipolar individuals commit suicide (30); suicide is most likely to occur during mixed or depressive enisides (31)

## Treatment responsiveness

- A significant number of individuals with bipolar disorder achieve high levels of functioning; however, many remain chronically ill despite robust management.
- Rapid cycling and psychotic features are associated with greater treatment resistance.
- Medication, especially lithium may significantly reduce the risk of suicide (32).

#### Phases and phenomenology

Bipolar disorder is a recurrent episodic illness that comprises periods of depression, mania, hypomania and mixed states. The signs and symptoms of bipolar depression are generally similar, but not identical, to those of unipolar depression. For instance, in comparison with unipolar depression, atypical features, particularly hypersomnia,

Table 1. Common signs and symptoms associated with mania and bipolar depression

Signs/symptoms*	Mania	Bipolar depression
Appearance	Unusual, garish or strange attire	Diminished attention to physical appearance, grooming or personal hygiene
Behaviour	Increased sociability	Reduced interest or pleasure in most activities
	Sustained goal-directed activity (although often ineffective)	Less likely to initiate activities
	Increased impulsivity and risk-taking behaviours and increased sexual drive	Reduced appetite/weight loss
Cognition	Distractible or heightened focus on irrelevant details	Diminished concentration
	Difficulties with planning and reasoning	Problems with short-term memory
	Diminished capacity to make decisions	Difficulty in decision-making
Energy	Marked increase in energy	Diminished energy, lethargy
Mood	Abnormal and sustained elation/euphoria or irritability	Depressed mood, sadness or flatness, feelings of worthlessness, diurnal variation in mood
Psychomotor changes	Restlessness, agitation	Retardation (slowed speech, thoughts, movements)
Sleep	Reduced need for sleep	Impaired sleep: insomnia, early morning awakening or hypersomnia with daytime napping
Speech	Loud, accelerated, pressured	Slowed, decreased volume
·	Talkative and difficult to interrupt	Reduced variation in tone
		Reduced content
Thought content	Inflated self-esteem	Diminished self-esteem.
Ü	Grandiose ideation (may be delusional)	Ideas of hopelessness and helplessness
		Recurrent thoughts of death or suicidal ideation (with plans or attempts)
		Excessive or inappropriate guilt, self-blame (may become delusional)
Thought form	Flight of ideas, racing thoughts	Impoverished, slowed thinking
-	Circumstantiality / tangentiality	Negative ruminations

Source: adapted from Malhi and Berk (34).

melancholia, psychotic symptoms and psychomotor changes are more likely to feature in bipolar depression (19, 21). In contrast, the signs and symptoms of mania are quite markedly different and often completely reversed (Table 1).

Admixtures of symptoms of varying severity and duration produce a variety of symptom profiles that constitute differing mood episodes. The latter, along with course specifiers, are described in Table 2. Clinically, mania, hypomania and mixed states characterise bipolar disorder and differentiate it from unipolar depression. Bipolar disorder is further categorised into subtypes that include bipolar I and bipolar II (see Table 3). However, the thresholds for defining mood episodes, and hence these subtypes, remain under discussion (35).

Consequently, in addition to a categorical approach, some researchers have proposed a dimensional perspective in which bipolar illness is viewed as a spectrum of disorders (bipolar spectrum disorder) (12, 36). However, to date, the majority of findings stem from research conducted in bipolar I disorder and therefore these recommendations deal predominantly with the subtypes defined in DSM-IV-TR (33) (see Table 3). The management of bipolar I disorder is considered according to its phases of illness; however, the recommendations also comment upon complex presentations such as rapid cycling, mixed states and partial or no treatment response.

Table 2. DSM-IV-TR phenomenology of bipolar episodes

Bipolar disorder episodes		
Manic episode	A distinct period of abnormally and persistently elevated, expansive or irritable mood, lasting at least 1 week duration (or any duration if hospitalised) that causes significant functional impairment	
Major depressive episode	Includes at least five of the depressive symptom criteria (see Table 2 in Malhi et al. (37)) over a 2-week period causing impairment in functioning	
Mixed episode	Criteria for both a manic and major depressive episode (except for duration) are satisfied nearly every day during a period of 1 week or more	
Hypomanic episode	A distinct period of persistently elevated, expansive or irritable mood, lasting throughout at least 4 days. There are no psychotic features and the episode does not cause marked impairment in social or occupational functioning, or necessitate hospitalisation	
Rapid cycling	The occurrence of four or more mood episodes during a period of 12 months. Episodes can occur in any combination and order, but are demarcated by partial or full remission for at least 2 months or by a switch to an episode of opposite polarity	

Source: for detailed diagnostic criteria consult DSM-IV-TR (33).

Specific terminology has been used in the bipolar clinical practice recommendations (CPR) to categorise the pharmacological agents available for the treatment of bipolar disorder. The terms have been chosen on the basis of the intended *therapeutic action* rather than the traditional *class* of the medication (see Fig. 1). For example, *antimanic* 

<sup>\*</sup>Refer to DSM-IV-TR (33) for detailed descriptions and additional criteria and specifiers.

Table 3. DSM-IV-TR classification of bipolar subtypes

DSM-IV-TR classification of bipolar disorder				
Bipolar I disorder	One or more episode of mania with or without major depressive episodes			
Bipolar II disorder	One or more episode of hypomania as well as at least one major depressive episode with no psychotic features			
Cyclothymic disorder	Low grade cycling of mood with the presence or history of hypomanic episodes and periods of depression that do not meet criteria for major depressive episodes			
Bipolar disorder NOS	Bipolar symptoms that do not meet the criteria for previous subtypes			

Source: for detailed diagnostic criteria consult DSM-IV-TR (33). NOS, not otherwise specified

agents are medications efficacious in the treatment of mania or hypomania and maintenance agents are those administered in the euthymic phase of bipolar disorder with proven prophylactic efficacy, namely, the maintenance of well-being. A third term, bipolar depression agent, has been coined to describe medications with efficacy in the treatment of bipolar depression. It is not to be confused or used interchangeably with antidepressants. Some medications may belong to more than one category, depending on their indication or use but the term mood stabiliser has deliberately been omitted from the recommendations to reduce confusion. For instance, many agents are effective maintenance treatments but are not as effective acutely, and the converse also applies. The use of specific terms also allows recognition of the increasing role of agents such as the atypical antipsychotic medications. which along with many other medications, do not qualify fully as mood stabilisers on the grounds they are untested long-term (38, 39). The application of these terms as they are applied to each phase of bipolar illness is illustrated in Fig. 1.

The terms response, remission, recovery and relapse are defined in the accompanying depression CPR [see Fig. 1 of Malhi et al. (37)]. The defini-

tions of these terms have been adapted for use in bipolar disorder and are detailed in a recent set of bipolar guidelines (40).

Aims of the recommendations

The clinical practice recommentations for bipolar disorders have been devised to assist the management of bipolar disorder. The recommendations aim to reflect both evidence-based practice and real-world experience. To achieve widespread uptake and implementation, a deliberate effort has been made to make the recommendations appealing and easy to assimilate.

#### Material and methods

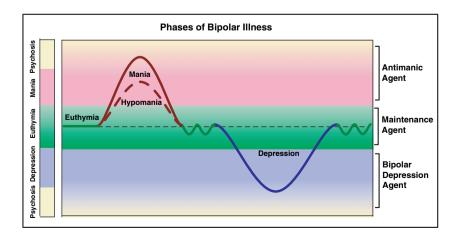
The bipolar CPR have been developed by a team of clinicians and researchers that routinely treat bipolar disorder in a variety of clinical settings [for a detailed description of the methods see Malhi and Adams (41)]. The primary aim of the bipolar CPR was to provide a practical overview of managing bipolar disorder in adults, from clinical assessment through to treatment. The treatment sections are divided into acute mania, acute bipolar depression, complex presentations, maintenance and the management of partial or non-response.

The strength of the recommendations contained within the bipolar CPR reflects the National Health and Medical Research Council Levels of Evidence criteria as listed in Table 4 [see Malhi and Adams for further discussion (41)].

#### Results

The management of bipolar disorder: 'ACT'

Bipolar disorder is a complex illness that requires sophisticated management and this is best achieved



*Fig. 1.* The phases of bipolar illness with corresponding treatment terminology.

Table 4. Definition of levels of evidence criteria used in bipolar recommendations

Level	NHMRC level of evidence (42)	
1	Systematic review of all relevant randomised controlled trials	
II	One or more properly designed randomised controlled trial	
III	Well-designed prospective trial (non-randomised controlled trial); comparative studies with concurrent controls and allocation not randomised; case-controlled or interrupted time series with a control group	
IV	Case series, either post-test or pretest/post-test	
V	Expert opinion	

NHMRC, National Health and Medical Research Council.

using a multidisciplinary approach. Successful long-term management usually involves family members, mental health specialists and a primary care physician.

Clinically, once a diagnosis of bipolar disorder is suspected the first imperative is to 'act' (see Figure 2). Action involves careful 'assessment' so as to provide individualised 'care' and effective 'treatment'.

#### Assessment

In all cases, the management of bipolar disorder should begin with a detailed clinical 'assessment' (see Box 2) performed by a mental health professional. The aim of assessment is to formulate a diagnosis and institute any necessary measures. A brief medical evaluation that includes a number of baseline investigations should also be conducted to screen for medical illnesses (see Table 5).

Table 5. Recommended baseline investigations for bipolar disorder

Recommended baseline investigations for bipolar disorder

#### Obtain

Personal and family medical history
(screen for metabolic and cardiac disease)

#### Examine

Extrapyramidal side-effects: clinical assessment of

abnormal involuntary movements

Cataracts: ocular examination (quetiapine only)

Metabolic syndrome:

Waist circumference

Body mass index

Blood pressure

Fasting lipid profile (triglycerides, HDL, LDL)

Fasting blood sugar

Screen/Test

Full blood count Blood chemistry

Electrolytes

Serum creatinine (including 24 h creatinine clearance)

Thyroid stimulating hormone - liver function tests

#### **Urinalysis**

#### Hyperprolactinaemia

Prolactin levels (if indicated)

#### Substance use

Urine toxicology (if indicated)

Polycystic ovarian syndrome

Reproductive endocrine abnormalities (if prescribing valproate to females of child-bearing potential)

Pregnancy test (if indicated, especially if prescribing valproate or carbamazepine)

Test for infectious diseases (if indicated)

#### Perform

ECG (if prescribing lithium and age > 40 years)

EEG (if indicated)

If indicated, MRI (preferred)/CT

Source: from references (48-51).

HDL, high-density lipoproteins; LDL, low-density lipoproteins; ECG, electrocardiogram; EEG, electroencephalograph; MRI, magnetic resonance imaging; CT, computerised tomography.

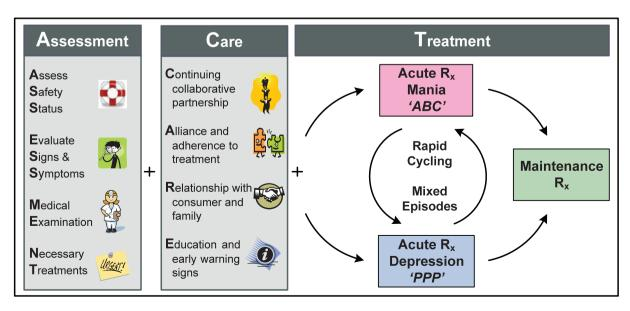


Fig. 2. Overview of the management of bipolar disorder: 'ACT': R<sub>x</sub>, treatment; 'ABC': A, acute mania; B, behavioural disturbance; C, cognitive disturbance/psychosis; 'PPP', psychological interventions, pharmacotherapy and physical treatments.

#### Box 2. Assessment

#### **Assess Safety and Status**



# **Evaluate Signs and Symptoms**



# **Medical Examination**



#### **Necessary Treatments**



Ensure a comprehensive risk assessment is completed and ongoing throughout treatment. It is important to ensure the safety of the individual and those around them and to consider their status (e.g. in-patient/out-patient. voluntary/involuntary).

- In acute mania, there is increased risk of aggression, excessive spending and disinhibited behaviour. Judgement and insight are often impaired.
- Suicide risk is thought to increase immediately after admission to, and immediately following discharge from,
- Consider risk to others, including risk to children or other family members.
- Where risk is identified a management plan should be developed and reviewed regularly throughout treatment. Clinical evaluation of the signs and symptoms of the illness remains the definitive means for achieving diagnosis.
  - Diagnostic formulation should specify episode type and duration of illness.
  - Rating scales serve as a valuable clinical tool that informs assessment, assists monitoring and quantifies treatment response. Consider:
    - Bipolar Inventory of Symptoms Scale (BISS) (44)
  - Structured Clinical Interview for Mood Spectrum (SCI-MOODS) (45).
  - Young Mania Rating Scale (YMRS) (46) for mania
  - Bipolar Depression Rating Scale (BDRS) (47) for bipolar depression
  - · Where possible, obtain corroborative history and track time course of illness.
  - Assess medical (see below) and psychiatric comorbidities.
  - Consideration should be given to social, occupational and cognitive functioning.
  - Seek further specialised assessment if diagnosis remains unclear.

A medical examination at the time of psychiatric assessment is important to identify comorbidities and differential diagnoses.

- See Table 5 for recommended baseline investigations.
- Some medications used for bipolar disorder can have significant adverse effects and require ongoing medical

Behavioural disturbance may warrant immediate administration of necessary treatments to ensure safety.

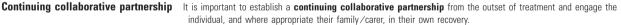
- Treatment may be necessary before a comprehensive psychiatric assessment can be undertaken.
- Involuntary admission may be required during an acute phase of illness.
- If treated in the community, consult with family/carer to assist in taking steps to minimise risks and document these measures in a risk plan.

Care

In the management of bipolar disorder, 'care' should begin immediately and remain ongoing throughout treatment (see Box 3). The components of 'care' are essential for the long-term management

of bipolar disorder and it is therefore important to quickly establish a trusting collaborative partnership that facilitates close monitoring of symptoms and encourages treatment adherence. A robust therapeutic alliance can also be used to provide psychoeducation and emotional support.

#### Box 3. Care





- A sound therapeutic alliance and collaborative approach will set the foundations for optimal treatment outcome.
- In the majority of cases, bipolar disorder is a recurrent illness that will require long-term ongoing care.
- Address any issues of grief and /or adjustment that may arise when coming to terms with the need for ongoing long-term treatment.
- Ensure communication is maintained with all key parties involved in providing care (including in particular the GP and family).



Alliance and adherence to treatment Establishing a therapeutic alliance encourages engagement and adherence to treatment. The greatest risk of relapse is treatment non-compliance.

- To ensure treatment adherence, it is important to maintain a therapeutic relationship and monitor satisfaction with
- Continuity of care contributes to close monitoring of early warning signs.
- Consider the psychosocial context and the factors contributing to the illness (e.g. stressful life events, unemployment and interpersonal relationship issues).
- Identify adaptive factors such as personal strengths, support network, coping styles and willingness to engage in treatment.
- Develop a collaborative relapse prevention plan.

#### Roles and responsibilities of relatives



#### Education and early warning signs



Family involvement is associated with improved outcomes (level II) and therefore **relatives** play a pivotal **role** and can undertake important **responsibilities**.

- Where possible, include family/carers in collaborative management plan.
- Working with families can include providing emotional support, coping strategies, psychoeducation (e.g. coping strategies), obtaining feedback on treatment progress, monitoring changes in mental state and direct involvement in psychological interventions.

Information and **education** about the illness, available treatment options and possible consequences of treatment should be routinely provided.

- Interventions that identify early warning signs should be provided routinely and can help reduce risk of relapse and improve functioning (level I) (52).
- · Encourage structured routines and sleep. Lower stimulation during manic episodes.
- Encourage the use of a mood diary and life-event charting to monitor mood patterns and effectiveness of interventions.

GP, general practitioner/primary care physician.

#### Treatment

The general aim of treatment is to reduce the morbidity associated with bipolar disorder and limit the disability it confers. This entails the prompt and effective treatment of acute episodes and the prevention of relapse and/or recurrence, so as to achieve optimal mental well-being and functioning. Treatment options for bipolar disorder range from psychological interventions and pharmacotherapy, to physical measures that may require specialist expertise.

The treatment of bipolar disorder is logically divided into the management of acute episodes and the inter-episode administration of maintenance treatment. The two phases of treatment differ in terms of their respective therapeutic goals and approaches to management but in practice distinguishing these phases of treatment can be difficult. However, for the purposes of clarity, acute and

maintenance treatments have been dealt with separately in these recommendations.

Acute treatment is further divided into the treatment of mania and bipolar depression and the management of these mood episodes is described in detail in Boxes 4 and 5 respectively (along with Figs 3–6). Recommendations specific to the complex presentations of rapid cycling and mixed episodes are described separately in Box 6 and Figure 7.

However, it is important to note that it is maintenance treatment that determines success in the lifelong management of bipolar disorder (see Box 7 and Figure 8). The primary aim of maintenance treatment is to prevent the recurrence of mood episodes whilst maintaining optimal functioning and treating inter-episode subsyndromal symptoms. It is therefore important to closely monitor clinical symptoms and side-effects and the potential general health consequences of long-term treatment (see Box 7 and Table 7).

#### Box 4. Acute treatment: bipolar mania

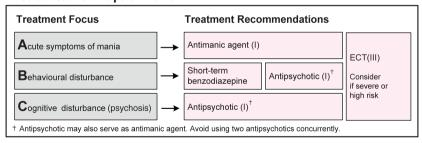


Fig. 3. Treatment recommendations for acute bipolar mania: 'ABC'.

# 'A': Acute symptoms of mania

Taper and cease any antidepressants or agents with mood-elevating properties (e.g. stimulants) and institute general measures where possible: reduce stimulation, lower activity level, delay individual from making important decisions and maintain a structured routine.

Rv

- Commence treatment with an antimanic agent (level I). In selection, consider antimanic efficacy and tolerability (see Fig. 4), and also factor the likelihood of continuing acute treatment into maintenance phase.
  - Monotherapy. Antimanic agents with evidence for the treatment of acute mania include lithium, valproate, olanzapine, aripiprazole, quetiapine, risperidone, ziprasidone, paliperidone, haloperidol and, to a lesser extent, carbamazepine (53–59).
  - Combination: Recent studies have shown superior efficacy of lithium or valproate combined with short-term administration of an atypical antipsychotic compared with monotherapy with either lithium or valproate alone (54, 60, 61).
- If symptoms and/or behavioural disturbance are severe or protracted, consider electroconvulsive therapy (ECT) (level III) (62).

#### Malhi et al.

#### Notes

- Haloperidol is efficacious but longer-term use carries an increased risk of extrapyramidal side-effects (e.g. tardive dyskinesia). As it lacks maintenance efficacy, and acute treatments are often continued, it is not recommended unless other options have failed.
- Gabapentin (63, 64), lamotrigine (64), topiramate (65), phenytoin (66) and oxcarbamazepine (67) are not recommended for the treatment of acute mania.
- The speed of action for valproate can be accelerated using dose-loading (68).

#### 'B': Behavioural disturbance

 $R_x$ 

- Short-term use of a benzodiazepine (e.g. lorazepam) or an antipsychotic may be required to manage acute behavioural disturbance (note that the use of two antipsychotics concurrently is not recommended).
- Oral administration is preferable; however, if intramuscular administration is necessary, an injectable atypical or a combination of an injectable typical antipsychotic and benzodiazepine are recommended (48).

#### Notes

- Intramuscular (IM) aripiprazole (9.75 mg and 15 mg) is superior to placebo and comparable with IM lorazepam (2 mg) (69).
- In a double-blind RCT, IM olanzapine 10 mg was superior to placebo and showed a trend toward greater improvement than IM lorazepam 2 mg (70).

#### 'C': Cognitive disturbance (ie psychosis)

Psychosis occurs in approximately 60% of episodes of acute mania.

 $R_x$ 

- · Antipsychotics may be used as an adjunctive treatment for acute psychotic symptoms if not already being administered as an antimanic agent.
- Atypical antipsychotics are preferred to typical antipsychotics because of better tolerability (54, 60).






Fig. 4. The clinical utility of antimanic agents according to efficacy and tolerability.

ECT = electro conclusive therapy, Rx = treatment, RCT = randomised controlled trial.

#### Box 5. Acute treatment: bipolar depression

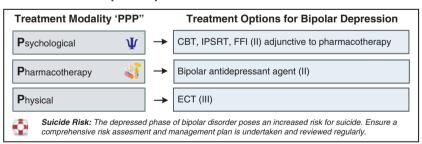


Fig. 5. Treatment options for acute bipolar depression: "PPP", psychological interventions, pharmacotherapy and physical treatments; IPSRT, interpersonal and social rhythm therapy; FFT, family focused therapy; CBT, cognitive behavioural therapy; ECT, electroconvulsive therapy.

# Psychological interventions (adjunctive) **W**

There are no definitive studies of psychotherapies as monotherapy in bipolar disorder and therefore psychological interventions should be administered in conjunction with pharmacotherapy. Further, the evidence for psychological treatments in bipolar depression is limited as compared with maintenance.

 $R_X$ 

Intensive psychosocial interventions such as interpersonal and social rhythm therapy (IPSRT), family focused therapy (FFT) and in particular cognitive behavioural therapy (CBT), have shown superior clinical outcomes as compared with brief psychoeducation in the treatment of bipolar depression (71–73) (Level II). See Table 6 for a list of evidence-based psychological interventions used in bipolar disorder.

#### Notes

• Psychological treatments are not recommended during the acute phase if the individual has severe psychomotor impairment or psychotic features.

# Pharmacotherapy



Where practical, screen for and cease any agents that may exacerbate depression (e.g. typical antipsychotics such as chlorpromazine, antihypertensive agents and corticosteroids).

#### $R_{X}$

- Initiate and/or optimise a bipolar depression agent (level II) (see Fig. 6).
- First-line monotherapy treatment options include: quetiapine (74-76), lamotrigine (64, 77), olanzapine (78), lithium (79, 80) and valproate (81, 82).
- Second-line options for bipolar depression include adjunctive /combination therapies: adjunctive risperidone (83), lithium augmentation of antidepressants (84, 85), olanzapine and fluoxetine combination (78), valproate and lithium (48), or lamotrigine as add-on to lithium (86).
- If concurrent psychotic symptoms are present: augment with atypical antipsychotic (level II). However, avoid combining two antipsychotic medications.

#### Conventional antidepressants

- Research that has examined the efficacy of tricyclic antidepressants (TCAs), selective serotonin reuptake inhibitors (SSRIs) and serotonin and noradrenaline reuptake
  inhibitors (SNRIs) in the treatment of bipolar depression suggests that the benefits of antidepressants remain unclear (87–90).
- If a conventional antidepressant is to be used to treat bipolar depression, it should be administered in combination with an antimanic/maintenance agent so as to diminish the likelihood of switching and then gradually tapered after 2–3 months of sustained recovery.
- · Antidepressants should not be prescribed in rapid-cycling bipolar disorder.

#### Note:

• TCAs (7–11%) and venlafaxine (13–15%) are associated with a relatively higher risk of inducing a switch to mania than SSRIs (0–4%) (87, 91–96); other agents can also precipitate switching (e.g. psychostimulants).

#### **Physical treatments**

• ECT is an effective treatment (level III) (97, 98) and should be considered if: risk to self or others is high, psychotic features present or there has been a previous response to ECT.

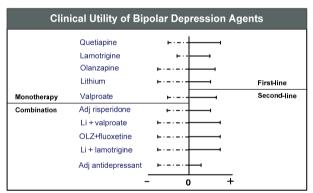




Fig. 6. The clinical utility of agents used for bipolar depression according to efficacy and tolerability ratings OLZ, olanzapine; Li, lithium; Adj, adjunctive.

IPSRT = Interpersonal and Social Rhythm Therapy, FFT = Family-Focused Therapy, CBT = Cognitive Behavioural Therapy, ECT = electroconvulsive therapy, Rx = treatment, TCA = tricyclic antidepressant, SSRI = selective serotonin reuptake inhibitor, SNRI = serotonin and noradrenaline reuptake inhibitor.

# Box 6. Complex bipolar presentations

#### Rapid cycling

Rapid cycling is associated with poorer long-term response to treatment, higher rates of morbidity and increased suicide risk (99-101).

• Screen for and, where possible, exclude factors that may precipitate or exacerbate rapid cycling: antidepressants, substance misuse, medications and medical illness such as hypothyroidism (101).

#### R<sub>v</sub> options

The evidence-base for rapid-cycling is limited and treatments appear to be less effective in countering depressive symptoms than manic symptoms (101, 102).

Pharmacological monotherapy. Consider valproate (level II), lithium (level II), olanzapine (level II), lamotrigine (level II) (primarily for bipolar II patients) (99, 100, 103–108), quetiapine (level III) (109).

- · Combination therapies:
- Consider adjunctive psychological interventions (level V) as outlined in 'maintenance' section.
- Pharmacological combinations: There is limited evidence to support combination treatment, but clinical needs may warrant a trial of combinations, e.g. lithium + valproate (level III) (110), lithium + carbamazepine (level III) (111), adjunctive lamotrigine (level V) (104).
- Physical treatments: ECT (level III) (112, 113).

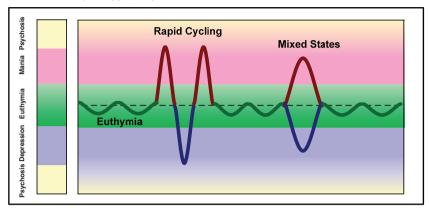


Fig. 7. Schematic representation of rapid cycling and mixed states in bipolar disorder.

#### Mixed states

Mixed states are notoriously difficult to diagnose and distinguish from both mania and agitated depression (22). Few treatment studies have specifically examined mixed states, with most including patients with mixed states in studies of acute mania and acute bipolar depression. Therefore, treatment recommendations for mixed states also overlap with those for acute episodes.

• Initially, taper and cease substances with a mood-elevating effect or those that may induce inter-episode switching (e.g. antidepressants, stimulants).

#### R<sub>x</sub> options

- Consider olanzapine (level II), quetiapine, or valproate as monotherapy, or olanzapine and fluoxetine in combination (114) or valproate in combination with olanzapine (level II) (115-118).
- Adjunctive treatments: There is an overall paucity of evidence for mixed states. Lamotrigine adjunctive to an antimanic agent may be a useful option for mixed states to treat depressive symptoms (116, 119). However, treatment effect is likely to be delayed as this requires slow titration, especially in conjunction with valproate.
- If symptoms and/or behavioural disturbance is severe or protracted, consider ECT (level III) (120).

#### Notes

- · Lithium may have reduced efficacy for treating mixed states (115, 119).
- Antidepressants are not recommended as they can worsen or induce rapid cycling.

ECT = electroconclusive therapy, Rx = treatment.

#### Box 7. Maintenance treatment

#### General principles

Once a diagnosis of bipolar disorder has been established ongoing treatment is likely to be necessary. Indications include: prior mood episode in past 5 years or two previous mood episodes over any time period, severe acute episode with suicide risk or psychotic features; ongoing functional disability (level V).

It is important to re-evaluate the treatment plan and ensure consideration of comorbid conditions, psychosocial stressors and other factors that may increase risk of relapse. Maintenance treatment should provide a collaborative approach to continued care and in this regard the principles outlined in 'CARE' (see Box 3) are of paramount importance.

Pharmacological and psychological treatment strategies should be used to achieve the following:

- . Minimise: subsyndromal depressive symptoms because disability is closely related to the depressive component of the illness (20).
- · Modify: address psychosocial stressors; develop problem-solving skills, develop social support/networks (especially with chronic depressive symptoms); and encourage a healthy lifestyle (good sleep hygiene, exercise, regular routine).
- · Manage: comorbidities, particularly substance misuse.
- . Monitor: safety/risk; early warnings signs; physical health, long-term treatment confers risks of metabolic syndrome.
- . Maintain: stable mental state, review and monitor clinical response to medications, adherence and side-effects.
- Maximise: engagement, social and occupational functioning, psychoeducation family/carer support.

#### Psychological interventions adjunctive to medication $\Psi$



 Psychosocial interventions adjunctive to medications appear to have greatest benefit in reducing risk of relapse and can improve functioning (71, 121, 122). Therapeutic effect can be optimised by targeting euthymic patients in maintenance phase of illness, however, likely to be less effective in those with a high number of prior mood episodes (> 12 episodes) (122, 123).

• Strong evidence exists for interventions focused on the recognition of early warning signs (level I) (52). Evidence for specific therapies includes CBT (level II) (72, 124–126), FFT (level II) (127–129), IPSRT (level II) (130) and group psychoeducation (level II) (126, 131). See Table 6 for a brief description of these interventions.

# Pharmacotherapy 2



Initially, it is important to withdraw any adjunctive agents that have been used to manage behavioural or cognitive disturbance associated with an acute mood episode. In practice, maintenance agents are often used in combination; however, there is a paucity of evidence for this strategy and, where possible, monotherapy is preferable.

R<sub>x</sub>

- Medications that have been shown to be effective maintenance agents include (see also Fig. 8):
- lithium (level I) (132), particularly at preventing manic episodes (133, 134);
- lamotrigine (level II), particularly for preventing depressive episodes (102, 135);
- valproate (level II) (110, 136, 137):
- atypical antipsychotics: clanzapine (level II) (136, 138-140), aripiprazole (level II) (141, 142) and quetiapine adjunctive to lithium or valproate (level II) (143, 144).
- Other atypical antipsychotics have a limited evidence base, restricted to small trials or retrospective data: ziprasidone (level III) (145), risperidone (level III) (146, 147), adjunctive depot risperidone (level III) (148) and adjunctive clozapine (level III) (149).

#### Notes

- Maintenance agents are likely to be required ongoing and should be selected following consideration of efficacy and tolerability profiles (see Fig. 8 and Table 7), along with individual patient factors including preference, past response and safety factors. In this regard, lithium needs to be monitored regularly to maintain therapeutic blood levels (0.4–1.0 mmol/l).
- Carbamazepine has a mixed evidence base as a maintenance treatment (150).
- The efficacy of conventional antidepressants (e.g. TCAs, SSRIs and SNRIs) in the maintenance of bipolar disorder is not established (151). However, if depressive episodes are recurrent, antidepressant treatment in combination with a bipolar maintenance agent may be considered only after weighing up the benefits of prevention vs. the risk of precipitating mania/rapid cycling.

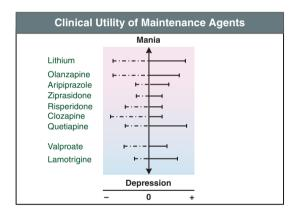




Fig. 8. The clinical utility of bipolar maintenance agents rated according to efficacy of preventing mania and/or depression and tolerability.

Key: CBT = Cognitive Behavioural Therapy, FFT = Family-Focused Therapy, IPSRT = Interpersonal and Social Rhythm Therapy, Rx = treatment, TCA = tricyclic antidepressant, SSRI = selective serotonin reuptake inhibitor, SNRI = serotonin and noradrenaline reuptake inhibitor.

# Treatment response

Both in the acute treatment of mood episodes and during maintenance treatment, it is important to monitor treatment response. This is particularly important in bipolar disorder as insight is often compromised during acute episodes and individuals may not appreciate their treatment needs. Further, monitoring of signs and symptoms is essential during maintenance treatment to ensure full recovery is achieved and maintained, and that

early indications of relapse/recurrence are promptly detected.

Treatment response is judged clinically and should involve consideration of the time in treatment, the response to medication, the severity of the illness and ongoing risk. If acute symptoms worsen, or if after a suitable period (e.g. 7 days for mania, 4–6 weeks for depression) there is no significant improvement, then it is reasonable to consider alternative treatment options (see Box 8 and Figure 9).

#### Box 8. Partial or no treatment response

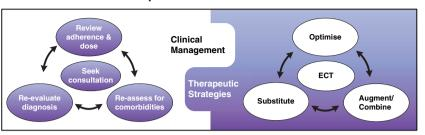


Fig. 9. Clinical management and therapeutic strategies in partial or no treatment response. ECT, electroconvulsive therapy,

#### **Clinical management**

Structured rating scales (see 'Assessment'), along with clinical assessment, assist in gauging treatment response and quantifying change in clinical profile.

- Review adherence and dosage: Reassess adherence and satisfaction with treatment plan. If taking an antidepressant, ensure a therapeutic dose is prescribed and that
  adequate blood levels of medications are attained.
- Re-evaluate diagnosis: Reassess for psychosocial stressors maintaining symptoms, consider alternative causes (e.g. organic causes).
- Re-assess for comorbidities: especially anxiety, drug and alcohol, or personality disorders. Assess for medical comorbidities.
- Seek consultation: Consultation should be considered when prescribing novel treatments, in complex cases, or where there has been partial or no response to multiple treatment trials. Consider specialist consultation or referral to a specialist clinic.

# Therapeutic strategies

Mania: non-response.

- Optimise antimanic agent: check levels, adjust dose, and/or
- Augment and/or combine with another antimanic agent. Clinically, where there is an inadequate treatment response to monotherapy trials, combination therapy is
  often used. Data on comparable efficacy of different combinations are limited. Combinations trialled include:
- lithium + valproate (level II) (152, 153)
- lithium and carbamazepine (level II) (111, 154)
- lithium or valproate + olanzapine (level II) (140)
- adjunctive clozapine or risperidone (level III) (148, 149, 155)
- Substitute antimanic agent (see Fig. 4), and/or
- ECT (level III): consider if high severity or posing significant risk.

Bipolar depression: non-response.

- Optimise dose (check levels and/or adjust dose) of existing agent used for treating bipolar depression and/or
- Substitute to alternative bipolar depression agent, and/or
- Augment and/or combine
- See Fig. 7 for second-line combination options.
- Consider adjunctive psychological therapy targeting depressive symptoms (e.g. CBT, IPSRT, FFT) (121).
- Consider use of conventional antidepressants (87) (see Box 5), and/or
- ECT (Level III): Consider if high severity/treatment resistance, or posing significant risk.

Note: If using antidepressants, monitor closely for switch to mania.

Maintenance: treatment non-adherence. This is a common problem in bipolar disorder, particularly during maintenance (refer to principles of 'CARE'). In cases of ongoing persistent disengagement from treatment, after failure of appropriate psychosocial interventions and legally appropriate involuntary treatment, consider depot treatment: injectable atypical antipsychotics (level III) (e.g. risperidone) (156, 157) or first generation antipsychotics (level III) (158). However, the latter is not recommended where there is a predominantly depressive course.

Key: ECT = electroconvulsive therapy, CBT = Cognitive Behavioural Therapy, IPSRT = Interpersonal and Social Rhythm Therapy, FFT = Family-Focused Therapy.

#### **Discussion**

The management of bipolar disorder is complicated and reflects the innate complexity of the illness. The bipolar CPR provide suggestions for management based on an amalgamation of evidence and experience. Alongside pharmacological and psychological treatment recommendations,

importance has been attached to contextual considerations such as individual preferences and social factors. By design, the bipolar CPR focus on the treatment of adults; however, the illness often emerges prior to adulthood and can also manifest in older age groups. The management of bipolar disorder in these particular populations and other special circumstances is beyond the

Table 6. Glossary of psychosocial interventions with level I or II evidence as adjunctive treatment in bipolar depression or maintenance

Therapy	Evidence*	Basic principles
EWS interventions	Level I (52)	EWS interventions apply a mixture of cognitive behavioural strategies and psychoeducation strategies to help patients identify and manage early symptoms of a relapse
CBT	Level II (72, 121, 124–126)	CBT employs a combination of cognitive and behavioural techniques to target maladaptive thinking, deficits and factors predisposing to and perpetuating depressed mood
IPSRT	Level II (121, 130)	IPSRT focuses on the links between mood symptoms and quality of social relationships and social roles, the importance of maintaining regularity in daily routines, and the identification and management of potential precipitants of rhythm disruption
FFT	Level II (121, 127)	FFT includes a combination of psychoeducation and skills-based training including communication enhancement training and problem-solving skills provided to the patient and family
Group psychoeducation	Level II (126, 131)	Psychoeducation interventions aim to provide information and emotional support, help patients adjust to living with a chronic illness, and enhance adherence to treatment

EWS, early warning signs; CBT, cognitive behavioural therapy; IPSRT, interpersonal and social rhythm therapy; FFT, family focused therapy.

Table 7. Side-effects for medications routinely used in bipolar disorder

	Side-effects		
Medication	Common (incidence ≥1%)	Uncommon or rare (incidence <1%)†	
Lithium	GIT: nausea, vomiting, epigastric discomfort, dry mouth, metallic taste, diarrhoea, weight gain  CNS: fatigue, headache, difficulty concentrating, vertigo, fine tremor Skin: dry skin, exacerbation of psoriasis or acne, rash Metabolic: hypermagnesaemia, hypercalcaemia, hypothyroidism Other. benign ECG changes, leucocytosis Lithium toxicity: signs include loss of balance, increasing diarrhoea, vomiting, anorexia, weakness, ataxia, blurred vision, tinni coarse tremor, muscle twitching, irritability and agitation. Drowsiness, psychosis, disorientation, seizures, coma and renal fa		
Valproate	occur GIT: nausea, vomiting, abdominal cramp, anorexia, diarrhoea, indigestion (especially with non-enteric coated preparations), increased appetite and weight gain CNS: sedation, tremor Skin: transient hair loss Other: thrombocytopaenia, elevated liver transaminases, asymptomatic elevations of ammonia	Severe hepatic dysfunction, pancreatitis, extrapyramidal syndrome, hyperammonaemic encephalopathy	
Carbamazepine	GIT: dry mouth, vomiting, diarrhoea, anorexia, constipation, abdominal pain  CNS: dizziness, headache, ataxia, drowsiness, blurred vision, diplopia  Skin: rash	Agranulocytosis, aplastic anaemia, severe skin reactions (including Stevens-Johnson syndrome), SIADH, arrhythmias, orofacial dyskinesias, hepatitis	
Lamotrigine	GIT: dry mouth, nausea, vomiting CNS: diplopia, dizziness, ataxia, blurred vision, headache, irritability, somnolence, tremor, asthenia, insomnia Skin: maculopapular rash, Stevens-Johnson syndrome (0.3-2.0% in children)* Other: arthralgia	Hepatic failure, blood dyscrasias, lupus-like reaction. Severe skin reactions including Stevens-Johnson syndrome and Lyell syndrome	
Atypical antipsychotics	Metabolic: weight gain, dyslipidaemia, hyperglycaemia, hyperprolactinaemia Extrapyramidal symptoms: tremor, akathisia, rigidity, slowing, dystonia Anticholinergic reactions: constipation, dry mouth, blurred vision, urinary retention Other: sedation, increased appetite, sexual dysfunction, Gl upset, peripheral oedema, nausea, cerebrovascular events, especially in the elderly (stroke, TIA), orthostatic hypotension, tachycardia	Jaundice, neuroleptic malignant syndrome, seizures, tardive dyskinesia, ECG changes (increased QT interval), SIADH, temperature irregularity, blood dyscrasias, arrhythmias, cardiac arrest, seizures, hepatic fibrosis, lupus Clozapine: agranulocytosis (1%), myocarditis, cardiomyopathy, seizures	

Source: MIMS (180), Australian Medicines Handbook (181).

<sup>\*</sup>Evidence for psychological treatments is greatest in maintenance phase compared with bipolar depression.

GIT, gastrointestinal tract; CNS, central nervous system; TIA, transient ischaemic attack; SIADH, syndrome of inappropriate antidiuretic hormone secretion.

<sup>\*</sup>Risk is greatest with high initial doses or when combined with valproate.

<sup>†</sup>In addition, many medications have the potential to cause a hypersensitivity syndrome (fever, severe skin reactions, lymphadenopathy, hepatitis, haematological abnormalities, facial oedema).

#### Malhi et al.

scope of this paper; however, along with an overview of the side-effects of medications, these are briefly mentioned.

Special populations and comorbidities

The current bipolar CPR focus on the management of bipolar disorder in adults. A review of the evidence-base for other populations was beyond the scope of this paper and for treatment advice publications that provide specific guidance in managing bipolar disorder in young people (51, 159), the elderly (160) and during the perinatal period (161–163) should be consulted.

In practice, bipolar disorder rarely manifests without significant comorbidities and often necessitates polypharmacy. However, detailed recommendations as regards such presentations are not yet possible, principally because instructive research findings are lacking and a meaningful understanding of the disorder is yet to be achieved. When managing bipolar disorder with comorbidities, the current recommendations should be considered only in conjunction with existing reviews of concurrent psychiatric comorbidities (164, 165), substance misuse (166) or medical problems (167, 168).

# Medication side-effects and novel treatments

A summary of the potential side-effects of the medications routinely used in bipolar disorder is provided in Table 7. This list is not exhaustive and before initiating treatment specific product information and recognised sources of pharmaceutical data should be consulted.

Novel treatments that are commonly used for the management of bipolar disorder have not been discussed, either because of a lack of sufficient data and clinical usage or a lack of widespread availability of the treatment. Such treatments include novel pharmacological agents [*N*-acetyl-cysteine (169), omega-3 fatty acids (170), tamoxifen (171, 172), asenapine, antiglucocorticoids (173), celecoxib (174), modafinal (175) and pramipexole (176)] and innovative physical treatments such as TMS (177–179).

To conclude, bipolar disorder is a difficult illness to manage because of its intrinsic complexity and variability. In essence, the bipolar CPR are derived from both evidence and clinical experience and have been developed to provide basic practical guidance for the management of bipolar disorder. They cannot take into account the myriad of clinical variables that are invariably present, and are thus not prescriptive, and need to be used

flexibly. Recommendations, like guidelines, are practical clinical tools, derived from an incomplete and evolving database. They need to be interpreted taking into account the person's clinical circumstances, sociocultural context, comorbidities and local health resources. Therefore, they do not represent a reference standard of care in medicolegal proceedings. They nevertheless provide a useful framework and should be used in conjunction with recognised sources of information and the application of clinical wisdom.

## **Acknowledgements**

This paper was part of a larger project, Mood Matters, which represented a collaboration between the Northern Sydney Central Coast Mental Health Drug & Alcohol (NSCCMHDA), NSW Health Clinical Redesign Program and the CADE Clinic, University of Sydney. The authors would like to sincerely acknowledge contributions by Dr Nick Kowalenko, Dr Glenys Dore, Dr Kevin Vaughan, Rosa Portus, Dr Peter Short and Vicki Campbell. The authors also wish to acknowledge all staff and consumers of NSCCMHDA who actively participated in this project and particularly the members of the multidisciplinary advisory panel who participated in the development process of these practice recommendations. Professor Gin Malhi acknowledges the NHMRC Program Grant (510135) for essential financial support.

This publication has been made possible through infrastructure support from NSCCMHDA and The University of Sydney CADE Clinic and an unrestricted educational grant from Servier.

The icons used in this article have been sourced from Clip Art, Microsoft Office Online (http://office.microsoft.com/en-au/clipart/default.aspx) and used in accordance with the Microsoft Service Agreement (http://office.microsoft.com/en-au/tou.aspx). The media elements are intended to enhance the existing content and are not considered to be the primary value of the recommendations.

#### **Declaration of interest**

In the past 3 years, Professor Gin Malhi has served on a number of international and national pharmaceutical advisory boards, received funding for research and has been in receipt of honoraria for talks at sponsored meetings worldwide involving the following companies: AstraZeneca, Eli Lilly, Jansen-Cilag, Organon, Pfizer and Wyeth. Professor Garry Walter has received educational grants from Eli Lilly, Janssen-Cilag and Pfizer, a research grant from AstraZeneca, and travel assistance and an honorarium for a talk from Eli Lilly. Dr Lisa Lampe has received honoraria for lectures, workshops, advisory boards and educational material in the past 5 years from the following companies: Wyeth, Lundbeck, Pfizer, Sanofi, Janssen Cilag and AstraZeneca. She has received travel assistance from Wyeth and sits on the Pristiq Advisory Board (Wyeth). In the last 5 years, Professor Richard Porter has received honoraria for speaking engagements from Janssen-Cilag and Sanofi-Aventis. During the past 3 years, Professor Roger Mulder received honoraria for speaking and travel assistance from Douglas Pharmaceuticals, Janssen-Cilag and AstraZeneca. Professor Michael Berk has received funding for research from Stanley Medical Research Foundation,

MBF, NHMRC, Beyond Blue, Geelong Medical Research Foundation, Bristol Myers Squibb, Eli Lilly, Glaxo SmithKline, Organon, Novartis, Mayne Pharma, Servier, AstraZeneca, has received honoraria for speaking engagements from AstraZeneca, Bristol Myers Squibb, Eli Lilly, Glaxo SmithKline, Janssen Cilag, Lundbeck, Organon, Pfizer, Sanofi Synthelabo, Solvay, Wyeth, and served as a consultant to AstraZeneca, Bristol Myers Squibb, Eli Lilly, Glaxo SmithKline, Janssen Cilag, Lundbeck, Pfizer. Danielle Adams, Andrea Taylor, Dr Nick O'Connor, Dr Michael Paton and Dr Liz Newton have no competing interests.

# References

- MURRAY CJ, LOPEZ AD. Global burden of disease and injury series. Volume I: The global burden of disease: a comprehensive assessment of mortality and disability from diseases, injuries and risk factors in 1990 and project to 2020. Boston: Harvard University Press, 1996.
- Judd LL, Akiskal HS, Schettler PJ et al. The long-term natural history of the weekly symptomatic status of bipolar I disorder. Arch Gen Psychiatry 2002;59:530– 537
- LEVERICH GS, ALTSHULER LL, FRYE MA et al. Factors associated with suicide attempts in 648 patients with bipolar disorder in the Stanley Foundation Bipolar Network. J Clin Psychiatry 2003;64:506–515.
- Frank E, Thase ME. Natural history and preventative treatment of recurrent mood disorders. Annu Rev Med 1999:50:453–468.
- LEVERICH GS, McElroy SL, Suppes T et al. Early physical and sexual abuse associated with an adverse course of bipolar illness. Biol Psychiatry 2002;51:288–297.
- STRAKOWSKI SM, DELBELLO MP. The co-occurrence of bipolar and substance use disorders. Clin Psychol Rev 2000;20:191–206.
- Leibenluft E, Suppes T. Treating bipolar illness: focus on treatment algorithms and management of the sleep-wake cycle. Am J Psychiatry 1999;156:1976–1981.
- 8. Tohen M, Bromet E, Murphy JM, Tsuang MT. Psychiatric epidemiology. Harv Rev Psychiatry 2000;8:111–125.
- MALHI GS, MOORE J, McGUFFIN P. The genetics of major depressive disorder. Curr Psychiatry Rep 2000;2:165–169.
- SMOLLER JW, FINN CT. Family, twin, and adoption studies of bipolar disorder. Am J Med Genet C Semin Med Genet 2003;123C:48-58.
- Kessler RC, Berglund P, Demler O, Jin R, Merikangas KR, Walters EE. Lifetime prevalence and age-of-onset distributions of DSM-IV disorders in the National Comorbidity Survey Replication. Arch Gen Psychiatry 2005;62: 593–602.
- AKISKAL HS, AKISKAL KK, LANCRENON S et al. Validating the bipolar spectrum in the French National EPIDEP Study: overview of the phenomenology and relative prevalence of its clinical prototypes. J Affect Disord 2006;96:197– 205
- 13. Post RM, Kowatch RA. The health care crisis of child-hood-onset bipolar illness: some recommendations for its amelioration. J Clin Psychiatry 2006;67:115–125.
- LIN PI, McInnis MG, Potash JB et al. Clinical correlates and familial aggregation of age at onset in bipolar disorder. Am J Psychiatry 2006;163:240–246.
- Schaffer A, Cairney J, Cheung AH, Veldhuizen S, Levitt AJ. Use of treatment services and pharmacotherapy for bipolar disorder in a general population-based mental health survey. J Clin Psychiatry 2006;67:386–393.

- Kessler RC, Akiskal HS, Ames M et al. Prevalence and effects of mood disorders on work performance in a nationally representative sample of U.S. workers. Am J Psychiatry 2006;163:1561–1568.
- Kupka RW, Altshuler LL, Nolen WA et al. Three times more days depressed than manic or hypomanic in both bipolar I and bipolar II disorder. Bipolar Disord 2007;9:531–535.
- Suppes T, Leverich GS, Keck PE et al. The Stanley Foundation Bipolar Treatment Outcome Network. II. Demographics and illness characteristics of the first 261 patients. J Affect Disord 2001;67:45–59.
- 19. Malhi GS, Mitchell PB, Salim S. Bipolar depression: management options. CNS Drugs 2003;17:9–25.
- MITCHELL PB, Malhi GS. Bipolar depression: phenomenological overview and clinical characteristics. Bipolar Disord 2004;6:530–539.
- MITCHELL PB, WILHELM K, PARKER G, AUSTIN MP, RUTGERS P, MALHI GS. The clinical features of bipolar depression: a comparison with matched major depressive disorder patients. J Clin Psychiatry 2001;62:212–216; quiz 7.
- 22. Berk M, Dodd S, Malhi GS. 'Bipolar missed states': the diagnosis and clinical salience of bipolar mixed states. Aust NZ J Psychiatry 2005;39:215–221.
- Malhi GS, Ivanovski B, Szekeres V, Olley A. Bipolar disorder: it's all in your mind? The neuropsychological profile of a biological disorder. Can J Psychiatry 2004;49:813–819.
- Malhi GS, Ivanovski B, Hadzi-Pavlovic D, Mitchell PB, Vieta E, Sachdev P. Neuropsychological deficits and functional impairment in bipolar depression, hypomania and euthymia. Bipolar Disord 2007;9:114–125.
- Martinez-Aran A, Vieta E, Torrent C et al. Functional outcome in bipolar disorder: the role of clinical and cognitive factors. Bipolar Disord 2007;9:103–113.
- Judd LL, Akiskal HS, Schettler PJ et al. Psychosocial disability in the course of bipolar I and II disorders: a prospective, comparative, longitudinal study. Arch Gen Psychiatry 2005;62:1322–1330.
- 27. FRYE MA, YATHAM LN, CALABRESE JR et al. Incidence and time course of subsyndromal symptoms in patients with bipolar I disorder: an evaluation of 2 placebo-controlled maintenance trials. J Clin Psychiatry 2006;67:1721–1728.
- 28. Merikangas KR, Akiskal HS, Angst J et al. Lifetime and 12-month prevalence of bipolar spectrum disorder in the National Comorbidity Survey replication. Arch Gen Psychiatry 2007;64:543–552.
- 29. Leibenluft E. Women with bipolar illness: clinical and research issues. Am J Psychiatry 1996;**153**:163–173.
- Goodwin Fk, Jamison K. Manic-depressive illness: bipolar disorders and recurrent depresaion, 2nd edn. New York: Oxford University Press, 2007.
- 31. Baldessarini RJ, Tondo L, Hennen J. Effects of lithium treatment and its discontinuation on suicidal behavior in bipolar manic-depressive disorders. J Clin Psychiatry 1999;60(suppl. 2):77–84; discussion 111–6.
- CIPRIANI A, PRETTY H, HAWTON K, GEDDES JR. Lithium in the prevention of suicidal behavior and all-cause mortality in patients with mood disorders: a systematic review of randomized trials. Am J Psychiatry 2005;162:1805–1819.
- AMERICAN PSYCHIATRIC ASSOCIATION. Diagnostic and statistical manual for mental disorders, 4th edn, text revision (DSM-IV-TR). Washington, DC: American Psychiatric Association, 2000.
- 34. Malhi GS, Berk M. Bipolar disorder. Aust Doct 2008;25:25–32.

- BALDESSARINI RJ. A plea for integrity of the bipolar disorder concept. Bipolar Disord 2000;2:3–7.
- GHAEMI SN, BALDESSARINI RJ. The manic-depressive spectrum and mood stabilization: Kraepelin's ghost. Psychother Psychosom 2007;76:65.
- 37. Malhi GS, Adams D, Porter R et al. Clinical practice recommendations for depression. Acta Psychiatr Scand 2009;119(Suppl. 439):8–26.
- 38. Malhi GS, Goodwin GM. The 'rise and fall' of mood stabilizers. Aust N Z J Psychiatry 2007;41:779–783.
- Malhi GS, Berk M, Bourin M et al. Atypical mood stabilizers: a 'typical' role for atypical antipsychotics. Acta Psychiatr Scand 2005;111(s426):29–38.
- GOODWIN GM, ANDERSON I, ARANGO C et al. ECNP consensus meeting. Bipolar depression. Nice, March 2007. Eur Neuropsychopharmacol 2008;18:535–549.
- Malhi GS, Adams D. Are guidelines in need of CPR? The development of clinical practice recommendations (CPR) for mood disorders. Acta Psychiatr Scand 2009;119(Suppl. 439):5–7.
- National Health and Medical Research Council. A guide to the development, implementation and evaluation of clinical practice guidelines. Canberra: Commonwealth of Australia, 1998.
- HOYER EH, OLESEN AV, MORTENSEN PB. Suicide risk in patients hospitalised because of an affective disorder: a follow-up study, 1973–1993. J Affect Disord 2004;78:209– 217.
- Bowden CL, Singh V, Thompson P et al. Development of the bipolar inventory of symptoms scale. Acta Psychiatr Scand 2007;116:189–194.
- Dell'Osso L, Armani A, Rucci P et al. Measuring mood spectrum: comparison of interview (SCI-MOODS) and self-report (MOODS-SR) instruments. Compr Psychiatry 2002;43:69–73.
- Young RC, Biggs JT, Ziegler VE, Meyer DA. A rating scale for mania: reliability, validity and sensitivity. Br J Psychiatry 1978:133:429–435.
- 47. Berk M, Malhi GS, Cahill C et al. The Bipolar Depression Rating Scale (BDRS): its development, validation and utility. Bipolar Disord 2007;9:571–579.
- 48. YATHAM LN, KENNEDY SH, O'DONOVAN C et al. Canadian Network for Mood and Anxiety Treatments (CANMAT) guidelines for the management of patients with bipolar disorder: consensus and controversies. Bipolar Disord 2005;7(suppl. 3):5–69.
- 49. AMERICAN DIABETES ASSOCIATION, AMERICAN PSYCHIATRIC ASSOCIATION, AMERICAN ASSOCIATION OF CLINICAL ENDOCRI-NOLOGISTS, NORTH AMERICAN ASSOCIATION FOR THE STUDY OF OBESITY. Consensus development conference on antipsychotic drugs and obesity and diabetes. Diabetes Care 2004;27:596–601.
- AMERICAN PSYCHIATRIC ASSOCIATION. Practice guideline for the treatment of patients with bipolar disorder (revision). Am J Psychiatry 2002;159(suppl. 4):1–50.
- 51. NATIONAL INSTITUTE FOR HEALTH AND CLINICAL EXCELLENCE. Bipolar disorder: the management of bipolar disorder in adults, children and adolescents, in primary and secondary care: clinical guideline 38. London: NHS, 2006.
- MORRISS RK, FAIZAL MA, JONES AP, WILLIAMSON PR, BOLTON C, McCarthy JP. Interventions for helping people recognise early signs of recurrence in bipolar disorder. Cochrane Database Syst Rev 2007;1:CD004854.
- Rendell JM, Gijsman HJ, Bauer MS, Goodwin GM, Geddes JR. Risperidone alone or in combination for acute mania. Cochrane Database Syst Rev 2006;1:CD004043.

- Perlis RH, Welge JA, Vornik LA, Hirschfeld RM, Keck PE Jr. Atypical antipsychotics in the treatment of mania: a meta-analysis of randomized, placebo-controlled trials. J Clin Psychiatry 2006;67:509–516.
- CIPRIANI A, RENDELL JM, GEDDES JR. Haloperidol alone or in combination for acute mania. Cochrane Database Syst Rev 2006;3:CD004362.
- BALDESSARINI RJ, TONDO L. Does lithium treatment still work? Evidence of stable responses over three decades. Arch Gen Psychiatry 2000;57:187–190.
- Macritchie K, Geddes J, Scott J, Haslam D, de Lima M, Goodwin G. Valproate for acute mood episodes in bipolar disorder. Cochrane Database Syst Rev 2003;1:CD004052.
- 58. Weisler RH, Kalali AH, Ketter TA, Group SPDS. A multicenter, randomized, double-blind, placebo-controlled trial of extended-release carbamazepine capsules as monotherapy for bipolar disorder patients with manic or mixed episodes. J Clin Psychiatry 2004; 65:478–484.
- 59. Bowden C, Gogus A, Grunze H, Haggstrom L, Rybakowski J, Vieta E. A 12-week, open, randomized trial comparing sodium valproate to lithium in patients with bipolar I disorder suffering from a manic episode. Int Clin Psychopharmacol 2008;23:254–262.
- SCHERK H, PAJONK FG, LEUCHT S. Second-generation antipsychotic agents in the treatment of acute mania: a systematic review and meta-analysis of randomized controlled trials. Arch Gen Psychiatry 2007;64:442–455.
- TOHEN M, CHENGAPPA KN, SUPPES T et al. Efficacy of olanzapine in combination with valproate or lithium in the treatment of mania in patients partially nonresponsive to valproate or lithium monotherapy. Arch Gen Psychiatry 2002;59:62–69.
- Mukherjee S, Sackeim HA, Schnur DB. Electroconvulsive therapy of acute manic episodes: a review of 50 years' experience. Am J Psychiatry 1994;151:169–176.
- 63. PANDE AC, CROCKATT JG, JANNEY CA, WERTH JL, TSAROUCHA G. Gabapentin in bipolar disorder: a placebo-controlled trial of adjunctive therapy. Gabapentin Bipolar Disorder Study Group. Bipolar Disord 2000;2(3 Pt 2):249–255.
- 64. FRYE MA, KETTER T, KIMBRELL T et al. A placebo-controlled study of lamotrigine and gabapentin monotherapy in refractory mood disorders. J Clin Psychopharmacol 2000;20:607–614.
- VASUDEV A, MACRITCHIE K, GEDDES J, WATON S, YOUNG AH. Topiramate for acute affective episodes in bipolar disorder. Cochrane Database Syst Rev 2006;1:CD003384.
- MISHORY A, YAROSLAVSKY Y, BERSUDSKY Y, BELMAKER RH. Phenytoin as an antimanic anticonvulsant: a controlled study. Am J Psychiatry 2000;157:463–465.
- 67. Wagner KD, Kowatch RA, Emslie GJ et al. A doubleblind, randomized, placebo-controlled trial of oxcarbazepine in the treatment of bipolar disorder in children and adolescents. Am J Psychiatry 2006;163:1179–1186.
- HIRSCHFELD RM, ALLEN MH, McEvoy JP, Keck PE JR, Russell JM. Safety and tolerability of oral loading divalproex sodium in acutely manic bipolar patients. J Clin Psychiatry 1999;60:815–818.
- 69. ZIMBROFF D, OREN DA, MARCUS R et al. Management of acute agitation in patients with bipolar disorder: efficacy and safety of intramuscular aripiprazole. J Clin Psychopharmacol 2007;27:171–176.
- 70. MEEHAN K, ZHANG F, DAVID S et al. A double-blind, randomized comparison of the efficacy and safety of intramuscular injections of olanzapine, lorazepam, or placebo in treating acutely agitated patients diagnosed

- with bipolar mania. J Clin Psychopharmacol 2001;21: 389–397
- MIKLOWITZ DJ, OTTO MW, FRANK E et al. Intensive psychosocial intervention enhances functioning in patients with bipolar depression: results from a 9-month randomized controlled trial. Am J Psychiatry 2007;164:1340–1347.
- Scott J, Garland A, Moorhead S. A pilot study of cognitive therapy in bipolar disorders. Psychol Med 2001;31: 459–467
- ZARETSKY AE, SEGAL ZV, GEMAR M. Cognitive therapy for bipolar depression: a pilot study. Can J Psychiatry 1999;44:491–494.
- CALABRESE JR, KECK PE JR., MACFADDEN W et al. A randomized, double-blind, placebo-controlled trial of quetiapine in the treatment of bipolar I or II depression. Am J Psychiatry 2005;162:1351–1360.
- THASE ME, MACFADDEN W, WEISLER RH et al. Efficacy of quetiapine monotherapy in bipolar I and II depression: a double-blind, placebo-controlled study (the BOLDER II study). J Clin Psychopharmacol 2006;26:600–609.
- 76. Weisler RH, Calabrese JR, Thase ME et al. Efficacy of quetiapine monotherapy for the treatment of depressive episodes in bipolar I disorder: a post hoc analysis of combined results from 2 double-blind, randomized, placebo-controlled studies. J Clin Psychiatry 2008;69: 769–782.
- CALABRESE J, BOWDEN C, SACHS G, ASCHER JA, MONAGHAN E, RUDD DG. A double-blind placebo-controlled study of lamotrigine monotherapy in outpatients with bipolar I depression. Lamictal 602 Study Group. J Clin Psychiatry 1999:60:79–88.
- TOHEN M, VIETA E, CALABRESE J. Efficacy of olanzapine and olanzapine/fluoxetine combination in the treatment of bipolar I depression. Arch Gen Psychiatry 2003;60:1079– 1088.
- CARNEY SM, GOODWIN GM. Lithium a continuing story in the treatment of bipolar disorder. Acta Psychiatr Scand 2005;111:7–12.
- Bhagwagar Z, Goodwin GM. The role of lithium in the treatment of bipolar depression. Clin Neurosci Res 2002:2:222-227.
- Ghaemi SN, Gilmer WS, Goldberg JF et al. Divalproex in the treatment of acute bipolar depression: a preliminary double-blind, randomized, placebo-controlled pilot study. J Clin Psychiatry 2007;68:1840–1844.
- Davis LL, Bartolucci A, Petty F. Divalproex in the treatment of bipolar depression: a placebo-controlled study. J Affect Disord 2005;85:259–266.
- 83. Shelton RC, Stahl SM. Risperidone and paroxetine given singly and in combination for bipolar depression. J Clin Psychiatry 2004;65:1715–1719.
- 84. EBERT D, JASPERT A, MURATA H, KASCHKA WP. Initial lithium augmentation improves the antidepressant effects of standard TCA treatment in non-resistant depressed patients. Psychopharmacology 1995;118:223–225.
- Heit F, Nemeroff CB. Lithium augmentations of antidepressants in treatment-refractory depression. J Clin Psychiatry 1998;59:28–33.
- Van der Loos M, Nolen W. Lamotrigine as add-on to lithium in bipolar depression. Fifth European Stanley Conference on Bipolar Disorder. Barcelona, 2006.
- 87. GIJSMAN HJ, GEDDES JR, RENDELL JM, NOLEN WA, GOODWIN GM. Antidepressants for bipolar depression: a systematic review of randomized, controlled trials. Am J Psychiatry 2004;161:1537–1547.

- 88. Sachs GS, Nierenberg AA, Calabrese JR et al. Effectiveness of adjunctive antidepressant treatment for bipolar depression. N Engl J Med 2007;356:1711–1722.
- 89. Ghaemi N. Why antidepressants are not antidepressants: STEP-BD, STAR\*D, and the return of neurotic depression. Bipolar Disord 2008;10:957–968.
- Malhi G,S. Seeking definition. Bipolar Disord 2008;10:853–855.
- Post RM, Altshuler LL, Leverich GS et al. Mood switch in bipolar depression: comparison of adjunctive venlafaxine, bupropion and sertraline. Br J Psychiatry 2006;189:124–131.
- Nemeroff CB, Evans DL, Guyulai L et al. Double-blind, placebo controlled comparison of imipramine and paroxetine in the treatment of bipolar depression. Am J Psychiatry 2001;158:906–912.
- PEET M. Induction of mania with selective serotonin re-uptake inhibitors and tricyclic antidepressants. Br J Psychiatry 1994;164:549–550.
- SACHS GS, LAFER B, STOLL AL et al. A double-blind trial of bupropion versus desipramine for bipolar depression. J Clin Psychiatry 1994;55:391–393.
- 95. VIETA E, MARTINEZ-ARAN A, GOIKOLEA JM et al. A randomized trial comparing paroxetine and venlafaxine in the treatment of bipolar depressed patients taking mood stabilizers. J Clin Psychiatry 2002;63:508–512.
- 96. LEVERICH GS, ALTSHULER LL, FRYE MA et al. Risk of switch in mood polarity to hypomania or mania in patients with bipolar depression during acute and continuation trials of venlafaxine, sertraline, and bupropion as adjuncts to mood stabilizers. Am J Psychiatry 2006;163:232–239.
- 97. ZORNBERG GLM, POPE HGJM. Treatment of depression in bipolar disorder: new directions for research. J Clin Psychopharmacol 1993;13:397–408.
- HALLAM K, SMITH D, BERK M. Differences between subjective and objective assessments of the utility of Electroconvulsive therapy in patients with bipolar and unipolar depression. J Affect Disord 2009;112:212–218.
- Tondo L, Hennen J, Baldessarini RJ. Rapid-cycling bipolar disorder: effects of long-term treatments. Acta Psychiatr Scand 2003;108:4–14.
- 100. VIETA E, CALABRESE J, HENNEN J, et al. Comparison of rapid-cycling and non-rapid-cycling bipolar I manic patients during treatment with olanzapine: an analysis of pooled data. J Clin Psychiatry 2004;65:1420–1428.
- 101. SCHNECK CD. Treatment of rapid-cycling bipolar disorder. J Clin Psychiatry 2006;67(suppl. 11):22–27.
- 102. CALABRESE JR, BOWDEN CL, SACHS G et al. A placebo-controlled 18-month trial of lamotrigine and lithium maintenance treatment in recently depressed patients with bipolar I disorder. J Clin Psychiatry 2003;64:1013–1024.
- 103. Sanger TM, Tohen M, Vieta E et al. Olanzapine in the acute treatment of bipolar I disorder with a history of rapid cycling. J Affect Disord 2003;73:155–161.
- 104. CALABRESE JR, RAPPORT DJ, YOUNGSTROM EA, JACKSON K, BILALI S, FINDLING RL. New data on the use of lithium, divalproate, and lamotrigine in rapid cycling bipolar disorder. Eur Psychiatry 2005;20:92–95.
- 105. McElroy SL, Keck PE, Jr., Pope HG Jr, Hudson JI. Valproate in the treatment of rapid-cycling bipolar disorder. J Clin Psychopharmacol 1988;8:275–279.
- 106. Calabrese JR, Rapport DJ, Kimmel SE, Reece B, Woyshville MJ. Rapid cycling bipolar disorder and its treatment with valproate. Can J Psychiatry 1993;38(3 suppl. 2):S57–S61.

- CALABRESE JR, DELUCCHI GA. Spectrum of efficacy of valproate in 55 patients with rapid-cycling bipolar disorder. Am J Psychiatry 1990;147:431–434.
- 108. Calabrese JR, Suppes T, Bowden CL et al. A double-blind, placebo-controlled, prophylaxis study of lamotrigine in rapid-cycling bipolar disorder. Lamictal 614 Study Group. J Clin Psychiatry 2000;61:841–850.
- 109. Goldberg JF, Kelley ME, Rosenquist KJ, Hsu DJ, Filkowski MM, Nassir Ghaemi S. Effectiveness of quetiapine in rapid cycling bipolar disorder: a preliminary study. J Affect Disord 2008;105:305–310.
- CALABRESE J, SHELTON M, RAPPORT D. A 20-month, doubleblind, maintenance trial of lithium vs. divalproex in rapid-cycling bipolar disorder. Am J Psychiatry 2005; 162:2152–2161.
- 111. Denicoff KD, Smith-Jackson EE, Disney ER, Ali SO, Leverich GS, Post RM. Comparative prophylactic efficacy of lithium, carbamazepine, and the combination in bipolar disorder. J Clin Psychiatry 1997;58:470– 478
- 112. CALABRESE JR, SHELTON MD, RAPPORT DJ, KUJAWA M, KIMMEL SE, CABAN S. Current research on rapid cycling bipolar disorder and its treatment. J Affect Disord 2001;67:241–255
- 113. Papadimitriou GN, Dikeos DG, Soldatos CR, Calabrese JR. Non-pharmacological treatments in the management of rapid cycling bipolar disorder. J Affect Disord 2007;98: 1–10.
- 114. Benazzi F, Berk M, Frye M, Wang W, Barraco A, Tohen M. Olanzapine/fluoxetine combination for the treatment of mixed depression in Bipolar I Disorder. J Clin Psychiatry (in press).
- 115. Freeman TW, Clothier JL, Pazzaglia P, Lesem MD, Swann AC. A double-blind comparison of valproate and lithium in the treatment of acute mania. Am J Psychiatry 1992;149:108–111.
- 116. KRUGER S, YOUNG TL, BRAUNIG P. Pharmacotherapy of bipolar mixed states. Bipolar Disord 2005;7:205–215.
- BAKER RW, TOHEN M, FAWCETT J et al. Acute dysphoric mania: treatment response to olanzapine versus placebo. J Clin Psychopharmacol 2003;23:132–137.
- 118. Young AH, Carlsson A, Olausson B, Paulsson B, Brecher M. A double-blind, placebo-controlled study with acute and continuation phase of quetiapine and lithium in adults with bipolar depression (Embolden I) (Abstract). Bipolar Disord 2008;10(suppl. 1):59.
- 119. SWANN AC, BOWDEN CL, MORRIS D et al. Depression during mania. Treatment response to lithium or divalproex. Arch Gen Psychiatry 1997;54:37–42.
- VALENTI M, BENABARRE A, GARCIA-AMADOR M, MOLINA O, BERNARDO M, VIETA E. Electroconvulsive therapy in the treatment of mixed states in bipolar disorder. Eur Psychiatry 2008;23:53–56.
- 121. MIKLOWITZ DJ, OTTO MW, FRANK E et al. Psychosocial treatments for bipolar depression: a 1-year randomized trial from the Systematic Treatment Enhancement Program. Arch Gen Psychiatry 2007;64:419–426.
- 122. Scott J, Colom F, Vieta E. A meta-analysis of relapse rates with adjunctive psychological therapies compared to usual psychiatric treatment for bipolar disorders. Int J Neuropsychopharmacol 2007;10:123–129.
- 123. Scott JANMDF, PAYKEL EMDFFF, MORRISS RMDF et al. Cognitive—behavioural therapy for severe and recurrent bipolar disorders: randomised controlled trial. Br J Psychiatry 2006;188:313–320.
- 124. Lam DH, Watkins ER, Haywood P et al. A randomized controlled study of cognitive therapy for relapse preven-

- tion for bipolar affective disorder: outcome of the first year. Arch Gen Psychiatry 2003;60:145–152.
- LAM DH, BRIGHT J, JONES S et al. Cognitive therapy for bipolar illness: a pilot study of relapse prevention. Cognit Ther Res 2000;24:503–520.
- 126. BEYNON S, SOARES-WEISER K, WOOLACOTT N, DUFFY S, GEDDES JR. Psychosocial interventions for the prevention of relapse in bipolar disorder: systematic review of controlled trials. Br J Psychiatry 2008;192:5–11.
- MIKLOWITZ DJ, SIMONEAU TL, GEORGE EL et al. Family-focused treatment of bipolar disorder: 1-year effects of a psychoeducational program in conjunction with pharmacotherapy. Biol Psychiatry 2000;48:582–592.
- 128. Miklowitz DJ, George EL, Richards JA, Simoneau TL, Suddath RL. A randomized study of family-focused psychoeducation and pharmacotherapy in the outpatient management of bipolar disorder. Arch Gen Psychiatry 2003;60:904–912.
- 129. REA MM, TOMPSON MC, MIKLOWITZ DJ, GOLDSTEIN MJ, HWANG S, MINTZ J. Family-focused treatment versus individual treatment for bipolar disorder: results of a randomized clinical trial. J Consult Clin Psychol 2003;71:482–492.
- Frank E, Kupfer DJ, Thase ME et al. Two-year outcomes for interpersonal and social rhythm therapy in individuals with bipolar I disorder. Arch Gen Psychiatry 2005;62:996–1004.
- 131. COLOM F, VIETA E, MARTINEZ-ARAN A et al. A randomized trial on the efficacy of group psychoeducation in the prophylaxis of recurrences in bipolar patients whose disease is in remission. Arch Gen Psychiatry 2003;60:402– 407.
- Burgess S, Geddes J, Hawton K, Townsend E, Jamison K, Goodwin G. Lithium for maintenance treatment of mood disorders. Cochrane Database Syst Rev 2001;3: CD003013.
- 133. Geddes JR, Burgess S, Hawton K, Jamison K, Goodwin GM. Long-term lithium therapy for bipolar disorder: systematic review and meta-analysis of randomized controlled trials. Am J Psychiatry 2004;161:217–222.
- 134. SMITH LA, CORNELIUS V, WARNOCK A, BELL A, YOUNG AH. Effectiveness of mood stabilizers and antipsychotics in the maintenance phase of bipolar disorder: a systematic review of randomized controlled trials. Bipolar Disord 2007;9:394–412.
- 135. BOWDEN CL, CALABRESE JR, SACHS G et al. A placebo-controlled 18-month trial of lamotrigine and lithium maintenance treatment in recently manic or hypomanic patients with bipolar I disorder. Arch Gen Psychiatry 2003;60:392–400.
- 136. Tohen MF, Ketter T, Zarate CA et al. Olanzapine versus divalproex sodium for the treatment of acute mania and maintenance of remission: a 47-week study. Am J Psychiatry 2003;160:1263–1271.
- 137. Macritchie KA, Geddes JR, Scott J, Haslam DR, Goodwin GM. Valproic acid, valproate and divalproex in the maintenance treatment of bipolar disorder. Cochrane Database Syst Rev 2001;3:CD003196.
- 138. Tohen M, Calabrese JR, Sachs GS et al. Randomized, placebo-controlled trial of olanzapine as maintenance therapy in patients with bipolar I disorder responding to acute treatment with olanzapine. Am J Psychiatry 2006;163:247–256.
- 139. Tohen M, Greil W, Calabrese JR et al. Olanzapine versus lithium in the maintenance treatment of bipolar disorder: a 12-month, randomized, double-blind, controlled clinical trial. Am J Psychiatry 2005;162:1281–1290.

- 140. Tohen M, Chengappa KN, Suppes T et al. Relapse prevention in bipolar I disorder: 18-month comparison of olanzapine plus mood stabiliser v. mood stabiliser alone. Br J Psychiatry 2004;184:337–345.
- 141. Keck PE Jr, Calabrese JR, McQuade RD et al. A randomized, double-blind, placebo-controlled 26-week trial of aripiprazole in recently manic patients with bipolar I disorder. J Clin Psychiatry 2006;67:626–637.
- 142. Keck PE Jr, Calabrese JR, McIntyre RS et al. Aripiprazole monotherapy for maintenance therapy in bipolar I disorder: a 100-week, double-blind study versus placebo. J Clin Psychiatry 2007;68:1480–1491.
- 143. Suppes T, Liu S, Brecher M, Paulsson B, Lazarus A. Maintenance treatment in bipolar I disorder with quetiapine concomitant with lithium or divalproex: a placebo-controlled, randomized multicenter trial: Abstracts from the 3rd Biennial Conference of the International Society for Bipolar Disorders 2008. Bipolar Disord 2008;10(suppl. 1):40.
- 144. Brecher M, Anderssen H, Paulsson B. Quetiapine in the maintenance treatment of bipolar I disorder: combined data from two long-term phase III studies: Abstracts from the 3rd Biennial Conference of the International Society for Bipolar Disorders 2008. Bipolar Disord 2008;10(suppl. 1):40.
- 145. Patel NC, Keck PE Jr. Ziprasidone: efficacy and safety in patients with bipolar disorder. Expert Rev Neurother 2006;6:1129–1138.
- 146. VIETA E, GOIKOLEA JM, CORBELLA B et al. Risperidone safety and efficacy in the treatment of bipolar and schizoaffective disorders: results from a 6-month, multicenter, open study. J Clin Psychiatry 2001;62:818–825.
- 147. Yatham LN, Binder C, Riccardelli R et al. Risperidone in acute and continuation treatment of mania. Int Clin Psychopharmacol 2003;18:227–235.
- 148. Malempati RN, Bond DJ, Yatham LN. Depot risperidone in the outpatient management of bipolar disorder: a 2-year study of 10 patients. Int Clin Psychopharmacol 2008;23:88–94.
- 149. Chang JS, Ha KS, Young Lee K, Sik Kim Y, Min Ahn Y. The effects of long-term clozapine add-on therapy on the rehospitalization rate and the mood polarity patterns in bipolar disorders. J Clin Psychiatry 2006;67:461–467.
- 150. Hartong EG, Moleman P, Hoogduin CA, Broekman TG, Nolen WA, LitCar G. Prophylactic efficacy of lithium versus carbamazepine in treatment-naive bipolar patients. J Clin Psychiatry 2003;64:144–151.
- 151. GHAEMI SN, WINGO AP, FILKOWSKI MA, BALDESSARINI RJ. Long-term antidepressant treatment in bipolar disorder: meta-analyses of benefits and risks. Acta Psychiatr Scand 2008;118:347–356.
- 152. Denicoff KD, Smith-Jackson EE, Bryan AL, Ali SO, Post RM. Valproate prophylaxis in a prospective clinical trial of refractory bipolar disorder. Am J Psychiatry 1997;**154**:1456–1458.
- 153. SOLOMON DA, RYAN CE, KEITNER GI et al. A pilot study of lithium carbonate plus divalproex sodium for the continuation and maintenance treatment of patients with bipolar I disorder. J Clin Psychiatry 1997;58:95–99.
- 154. Baethge C, Baldessarini RJ, Mathiske-Schmidt K et al. Long-term combination therapy versus monotherapy with lithium and carbamazepine in 46 bipolar I patients. J Clin Psychiatry 2005;66:174–182.
- 155. Suppes T, Webb A, Paul B, Carmody T, Kraemer H, Rush AJ. Clinical outcome in a randomized 1-year trial of

- clozapine versus treatment as usual for patients with treatment-resistant illness and a history of mania. Am J Psychiatry 1999;**156**:1164–1169.
- 156. Yatham LN, Fallu A, Binder CE. A 6-month randomized open-label comparison of continuation of oral atypical antipsychotic therapy or switch to long acting injectable risperidone in patients with bipolar disorder. Acta Psychiatr Scand Suppl 2007;434:50–56.
- 157. Medori R, Braunig P, Sacchetti E. Bipolar disorder: 6-months efficacy of risperidone injectable. World J Biol Psychiatry 2005;6:192–193.
- 158. Bond DJ, Pratoomsri W, Yatham LN. Depot antipsychotic medications in bipolar disorder: a review of the literature. Acta Psychiatr Scand Suppl 2007;116(s434):3–16.
- McClellan J, Kowatch R, Findling RL, Work Group on Quality Issues. Practice parameter for the assessment and treatment of children and adolescents with bipolar disorder. J Am Acad Child Adolesc Psychiatry 2007;46:107– 125.
- Aziz R, Lorberg B, Tampi RR. Treatments for late-life bipolar disorder. Am J Geriatr Pharmacother 2006;4:347– 364
- 161. NATIONAL INSTITUTE FOR HEALTH AND CLINICAL EXCELLENCE. Antenatal and postnatal mental health: clinical guideline 45. London: NHS, 2007.
- 162. ACOG COMMITTEE ON PRACTICE BULLETINS OBSTETRICS. ACOG Practice Bulletin: Clinical management guidelines for obstetrician—gynecologists number 92, April 2008 (replaces practice bulletin number 87, November 2007). Use of psychiatric medications during pregnancy and lactation. Obstet Gynecol 2008;111:1001—1020.
- 163. Therapeutic Goods Administration. Prescribing medicines in pregnancy: medicines classified since 1999 publication. 2007 (cited 30 May 2008). Available at: http://www.tga.gov.au/docs/html/medpreg.htm
- 164. SINGH JB, ZARATE CA. Pharmacological treatment of psychiatric comorbidity in bipolar disorder: a review of controlled trials. Bipolar Disord 2006;8:696–709.
- 165. McIntyre RS, Soczynska JK, Bottas A, Bordbar K, Konarski JZ, Kennedy SH. Anxiety disorders and bipolar disorder: a review. Bipolar Disord 2006;8:665–676.
- 166. Tiet QQ, Mausbach B. Treatments for patients with dual diagnosis: a review. Alcohol Clin Exp Res 2007;31:513–536
- Krishnan K. Psychiatric and medical comorbidities of bipolar disorder. Psychosom Med 2005;67:1–8.
- 168. Evans DL, Charney DS, Lewis L et al. Mood disorders in the medically ill: scientific review and recommendations. Biol Psychiatry 2005;**58**:175–189.
- 169. Berk M, Copolov DL, Dean O et al. *N*-Acetyl cysteine for depressive symptoms in bipolar disorder a double-blind randomized placebo-controlled trial. Biol Psychiatry 2008;**64**:468–475.
- 170. Montgomery P, Richardson AJ. Omega-3 fatty acids for bipolar disorder. Cochrane Database Syst Rev. 2008;2:CD005169.
- 171. Palmer JT, Payne JL. Stabilization of hypomania following initiation of tamoxifen. Am J Psychiatry 2008;**165**: 650–651.
- 172. Mathew SJ, Manji HK, Charney DS. Novel drugs and therapeutic targets for severe mood disorders. Neuropsychopharmacology 2008;33:2080–2092.
- Gallagher P, Malik N, Newham J, Young AH, Ferrier IN, Mackin P. Antiglucocorticoid treatments for mood disorders. Cochrane Database Syst Rev 2008;1:CD005168.
- 174. Nery FG, Monkul ES, Hatch JP et al. Celecoxib as an adjunct in the treatment of depressive or mixed

# Malhi et al.

- episodes of bipolar disorder: a double-blind, randomized, placebo-controlled study. Hum Psychopharmacol 2008:**23**:87–94.
- 175. Frye MA, Grunze H, Suppes T et al. A placebo-controlled evaluation of adjunctive modafinil in the treatment of bipolar depression. Am J Psychiatry 2007;**164**:1242–1249.
- 176. GOLDBERG JF, BURDICK KE, ENDICK CJ. Preliminary randomized, double-blind, placebo-controlled trial of pramipexole added to mood stabilizers for treatment-resistant bipolar depression. Am J Psychiatry 2004;161:564–566.
- 177. XIA G, GAJWANI P, MUZINA DJ et al. Treatment-emergent mania in unipolar and bipolar depression: focus on repetitive transcranial magnetic stimulation. Int J Neuropsychopharmacol 2008;11:119–130.
- 178. Malhi G, Sachdev P. Novel physical treatments for the management of neuropsychiatric disorders. J Psychosom Res 2002;**53**:709–719.
- 179. Malhi G, Loo C, Cahill C, Lagopoulos J, Mitchell P, Sachdev P. "Getting physical": the management of neuropsychiatric disorders using novel physical treatments. Neuropsychiatr Dis Treat 2006;2:165–179.
- 180. MIMS Online [Database on the Internet]. MIMS Australia. 2009 (cited 28 January 2009). Available at: http://mims.hcn.net.au.ezproxy2.library.usyd.edu.au/ifmx-nsapi/mims-data/?MIval = 2MIMS ssearch.
- Australian Medicines Handbook [electronic book] July 2008 (cited 28 January 2009). Available at: http://proxy7.use.hcn.com.au/.

Copyright of Acta Psychiatrica Scandinavica is the property of Blackwell Publishing Limited and its content may not be copied or emailed to multiple sites or posted to a listserv without the copyright holder's express written permission. However, users may print, download, or email articles for individual use.

Copyright of Acta Psychiatrica Scandinavica. Supplementum is the property of Wiley-Blackwell and its content may not be copied or emailed to multiple sites or posted to a listserv without the copyright holder's express written permission. However, users may print, download, or email articles for individual use.