



## **Cost Estimating: What does a** mature organisation look like?

**Project Controls Expo, London** 

**16 November 2016** 





#### **Dale Shermon**

QinetiQ Fellow / Head of **Profession – Cost** 

#### **Dale Shermon**




- QinetiQ Fellow and Head of Profession Cost Engineering
- Estimating since 1984, parametric estimating since 1987
- Life member of ICEAA and ICEAA Certified Cost Estimator / Analyst with Parametrics (CCEA-P)
- Author of "Systems Cost Engineering" book
- Fellow of ACostE and member of council
- Chairman of SCAF
- Published articles
- Member of APM
- ISPA "Frank Freiman" Award
- Thought leader



**QinetiQ Proprietary** 

UNCLASSIFIED





#### **Contents**



- Introductions
- Cost Engineering Health Check
- Data gathering, normalisation and application
- Tool development and usage
- People's skills, professionalism and knowledge
- Process existence and utilisation
- Culture, leadership and management
- Summary



#### **QinetiQ Businesses**





**Air and Space** 



Maritime, land and weapons



**North America** 



Cyber, Information & training



**OptaSense**®



**International** 



#### **QinetiQ, International Business, Advisory Services**





Requirements





**WLC Modelling** Options Analysis



COEIA



Through Life Support





& Acceptance





Wargaming



Management





**Market Surveys** 

**Risk Management** 

FACET (Family of Advanced Cost Estimating Tools )



(Risk Maturity Model)

- 70%+ Professional Accreditation
  - ACostE, SCAF, APM, Prince2, MSP, **ICFAA**
- **Based across 5 UK Sites** 
  - Deployed internationally

Joint Utility Model



(Economic Value Chains)



**Industry Standard Toolsets** 

**UNCLASSIFIED** 

- Average experience of 10 years
- Over 40% PhD / MSc qualified Project Controls QinetiQ Proprietary





# **Cost Engineering Health Check**



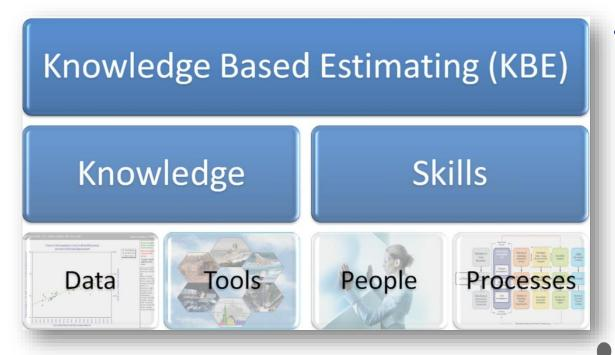
#### What is it?



- A standardised competency assessment framework
- Based on QinetiQ Knowledge Based Estimating Philosophy
- Provides an objective evidence based audit against both best practice and industry standard.

QinetiQ Proprietary

UNCLASSIFIED



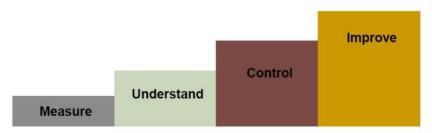
- **Identifies strengths and** weaknesses in costing capability, including 'intangible' enablers
  - Stakeholder engagement
  - **Cultural integration**



#### Why do it?

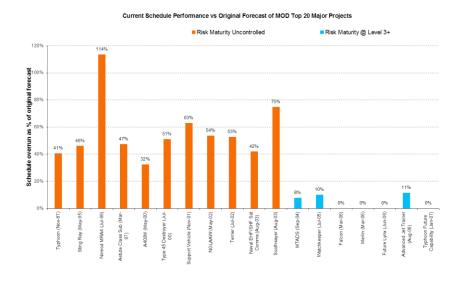
**QinetiQ** 

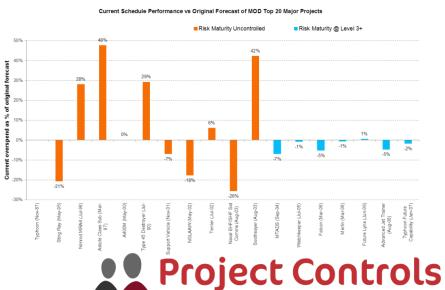
- How good is your estimating capability?
  - Benchmark against best practice
- How do you compare with your peers?
  - Benchmark against industry standards
- How can you improve?
  - Focus resources towards areas identified as weak



If you can't <u>measure</u> it, you can't <u>understand</u> it. If you can't <u>understand</u> it, you can't <u>control</u> it. If you can't <u>control</u> it, you can't <u>improve</u> it.

-James Harrington
The Improvement Process







#### How is it typically done?

# **QinetiQ**

#### Enablers include ...

- Cost Analysis and Management Plans
- Cost data and assumptions lists/ databases
- Cost Models
- **Analysis Toolsets**
- Staff certification
- Stakeholder Maps
- Cost Review Records
- **CRA Reports**

#### Enablers include ...

- E-voting kit
- Workshop materials
- **CEHC SQEP facilitators**
- Organisational Workshop attendees

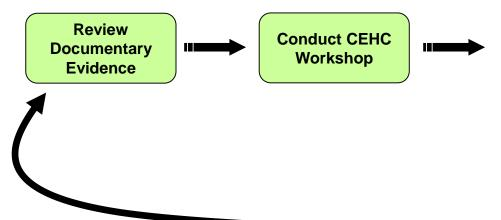
#### Enablers include ...

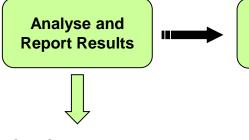
OK

- Workshop Q&A set
- Documentary evidence
- **CEHC** analysis SQEP
- **Industry CEHC Benchmarks**

#### Enablers include ...

- Cost Engineering Improvement Action Plan
- SQEP stakeholder personnel





**Implement Improvement** Plan

**CEHC Benchmark** (Level 1 to 5)

Periodic re-assessment against current benchmark

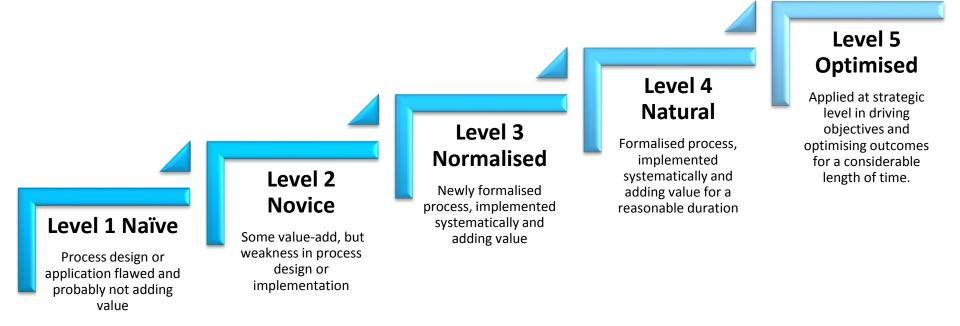
**QinetiQ Proprietary** 

**UNCLASSIFIED** 



#### How is it measured? - Maturity Levels

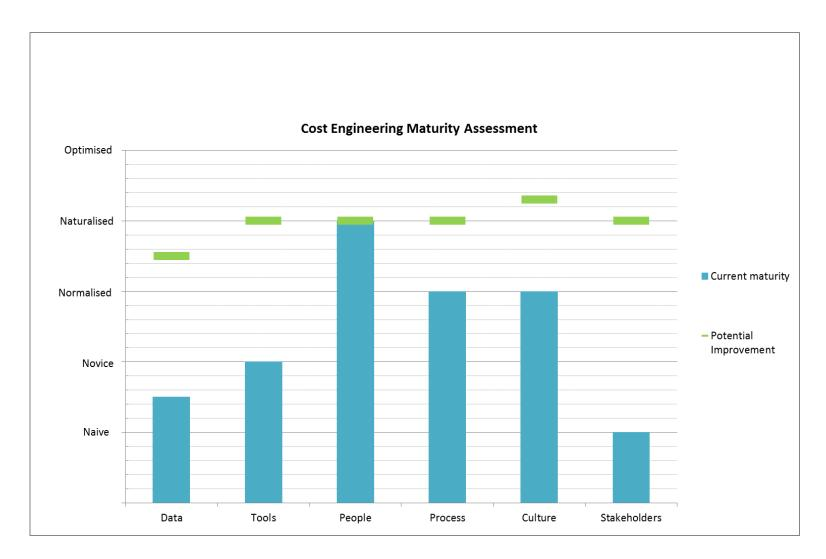






#### **Example Output**





"An organisation is only as strong as its weakest element"

QinetiQ Proprietary

**UNCLASSIFIED** 



**QinetiQ Proprietary** 

UNCLASSIFIED

#### **Organisational Maturity Assessment Cost Engineering Improvement Action Plan**

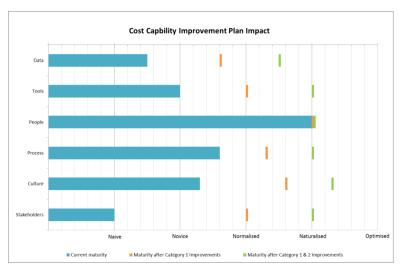


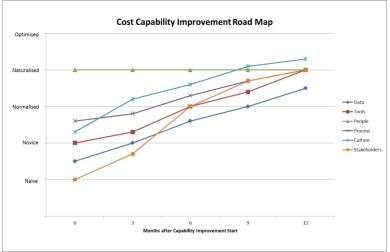
Category 1 Recommendations - these will act to support a Cost Engineering Capability that's enables the development and generation of credible estimates

ID	Recommendation	Difficulty to Implement	Impact on Capability
R1.2	Provide staff access and training to commercial parametric models	Medium	High
R1.2	The organisation should mandate a consistent approach for including of cost and schedule risk within their cost estimates	Easy	High
R4.3	The organisation should develop a data dictionary for use in archiving historic costs and technical information	Easy	High
R3.1	The organisation should recommend an authoritative source for escalation rates (or develop their own authoritative source).	Easy	High
R1.4	The organisation should create an independent cost model verification and validation cell for the review of all costs being provided to management	Medium	High

Category 2 Recommendations - these will act to support a Cost Engineering Capability that enables the development and generation of credible estimates, has the confidence of management and wider stakeholders and is posed to avail of best in class engineering approaches and new evolving principles.

ID	Recommendation	Difficulty to Implement	Impact on Capability
R3.2	Expose key customer to cost approach and methodologies	Medium	Medium
R1.6	Encourage staff to participate in professional costing organisations conferences and international conferences	Medium	Medium
R2.3	Ensure interfaces between the organisational cost analysis process and other analysis process are clear and sufficient for the transfer of information	Easy	High
R1.1	Stakeholders should be engaged to understand to fully understand the types of decisions that they are using cost information to inform, and costing outputs should be aligned to these.	Easy	High



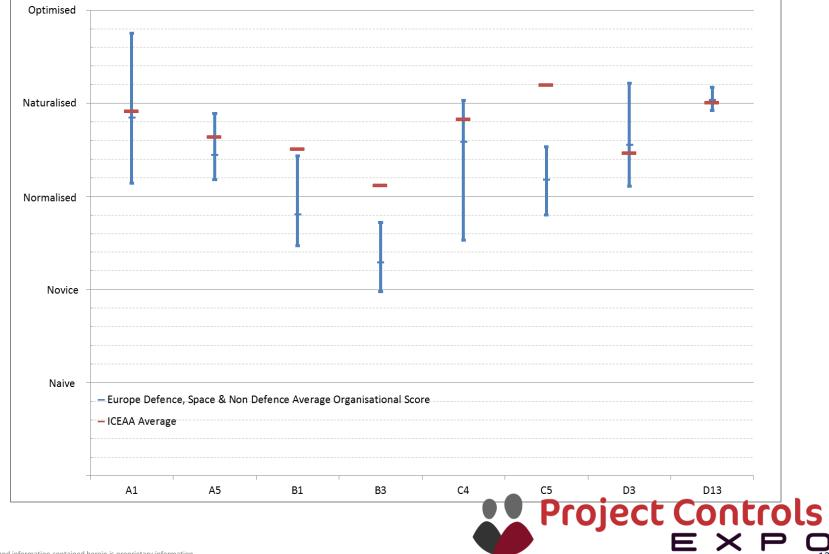




#### **Summary – USA compared to UK**

## **QinetiQ**

#### **Average Organisational Maturity Assessments**







## Data gathering, normalisation and application



#### Data rich







#### Data poor!





**Project Lifecycle** 



#### **Data normalisation**



**Quantity effects Fixed** and variable Recurring versus non-recurring mperial to metric Number of users Schedule durations



#### **QinetiQ P3+ Observatory**





QinetiQ P3+ Observatory

- More than 2,300 papers and presentations on P3M topics including risk, schedule, project control, cost forecasting, project management, benefits and so forth.
- Full literature search capability
- Knowledge Manager ensuring quality of content
  - Structured searching or key word searching
- Web access




Paper



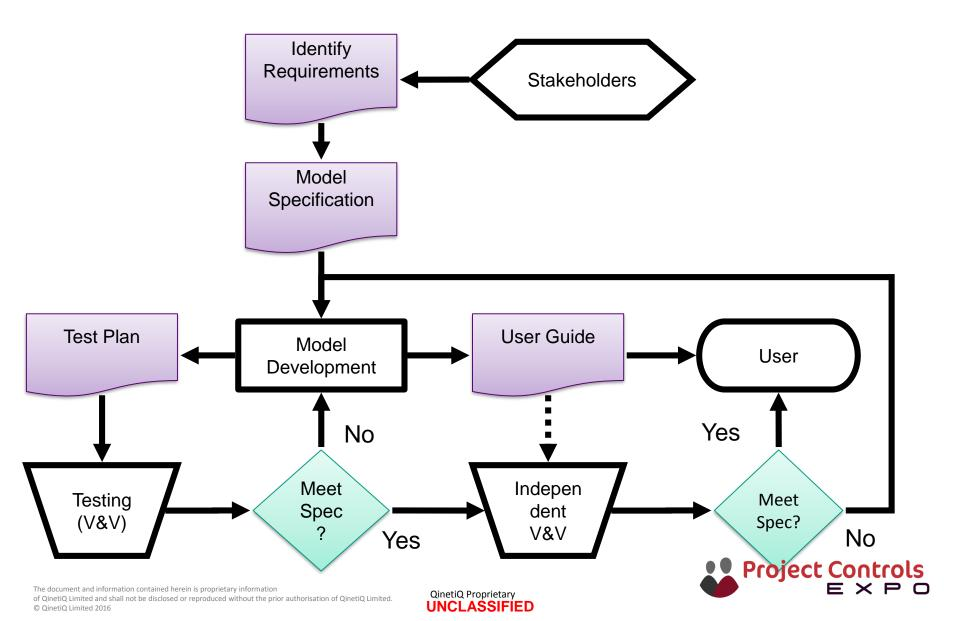


# Tool development and usage



#### Not sexy, but essential

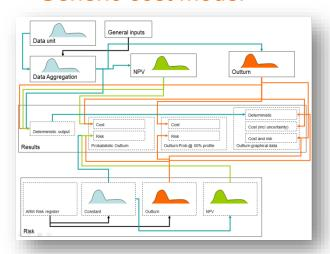




#### **Cost Modelling**



Generic cost model



Generic Cost Model – The generic cost model uses individual components to build options. It then calculates deterministic cost estimates for Whole Life Cost (WLC) covering all phases of the project lifecycle and the capability costs. This tool also aids the identification of cost drivers, performs cost trade-offs and captures procurement costs. With the addition of quantified risk register data the model is able to produce costs in Constant cost, Discounted cost and Then year cost.

#### FACET

 Family of Advanced Cost Estimating Tools (FACET) — a primarily Defence-based parametric cost model. It rapidly enables economic decision makers to estimate the through life costs of procuring equipment, ensuring correct decisions are made very early on in the project life cycle. FACET is uniquely positioned to provide these estimates through its ability to use performance characteristics to calculate future costs.











# People's skills, professionalism and knowledge



#### Knowledgeable





Relevant communication

Junior staff

Mechanical engineering Electronics engineering Structural engineering Software engineering Systems engineering Thermal engineering Cost Engineering Commercia Finance

Breadth of understanding

QinetiQ Proprietary

**UNCLASSIFIED** 

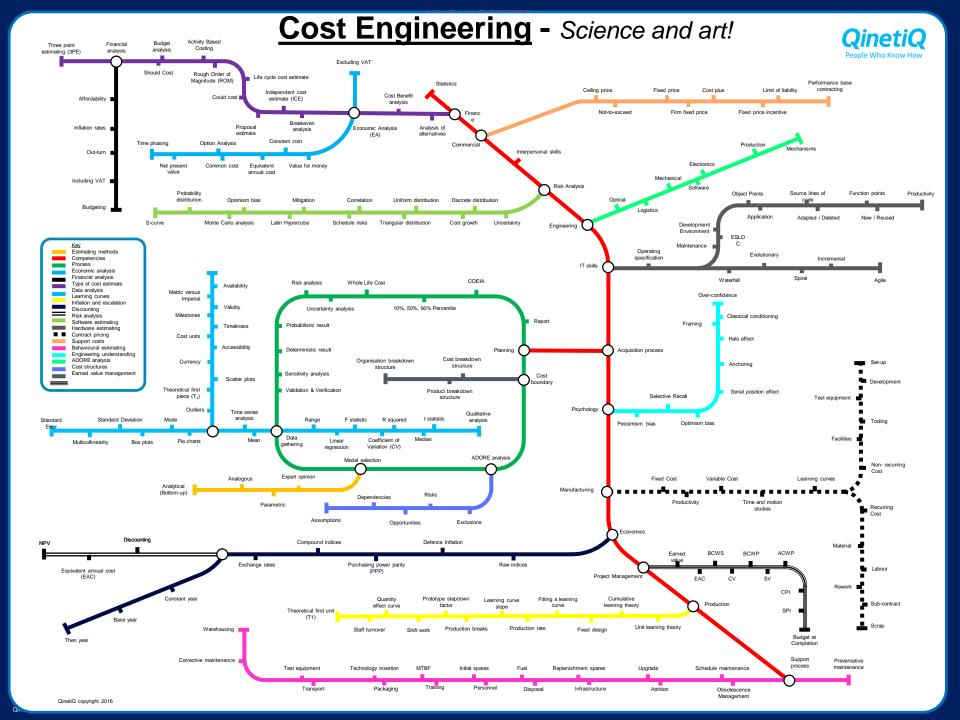


#### Jack of all trades - Master of none!













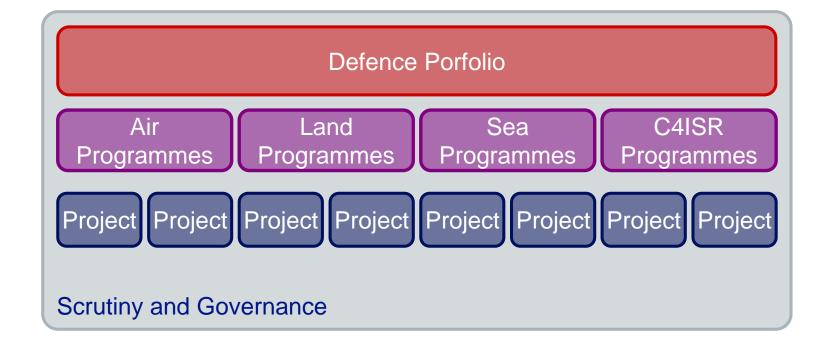
# Process existence and utilisation





#### **Analysis process**

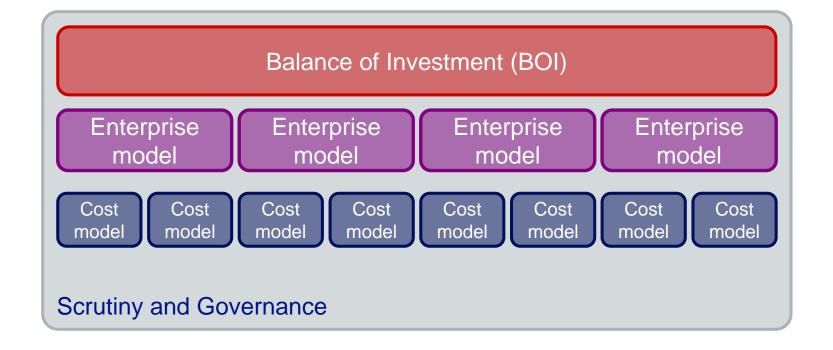






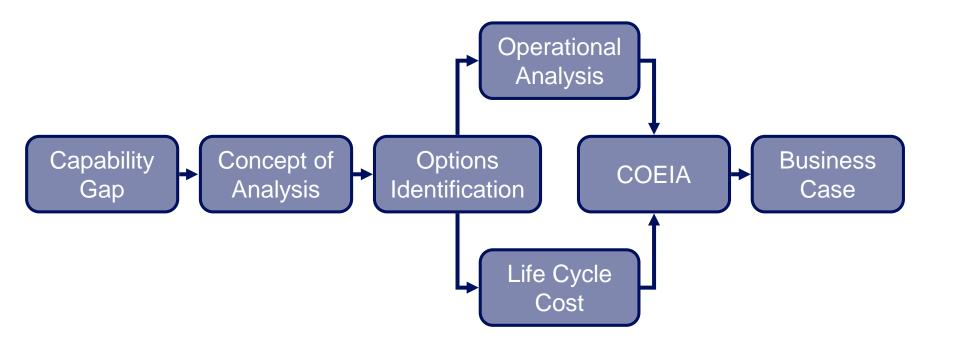
#### **Analysis process**





#### **Decision making process**

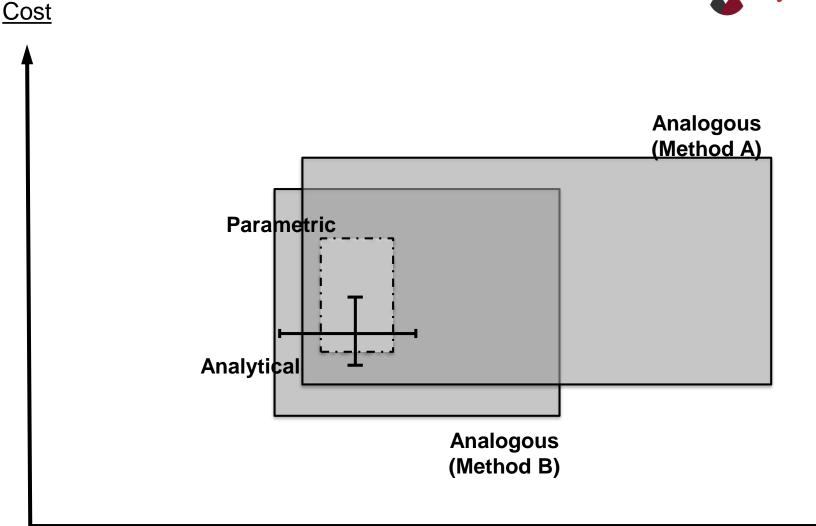




#### An analysis - not an opinion!

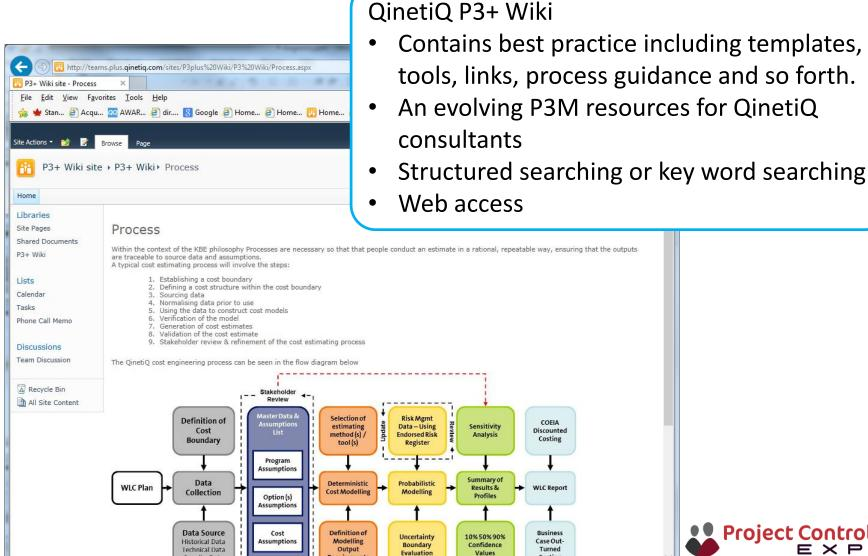






#### **QinetiQ P3+ Wiki**







Costing

**100%** 

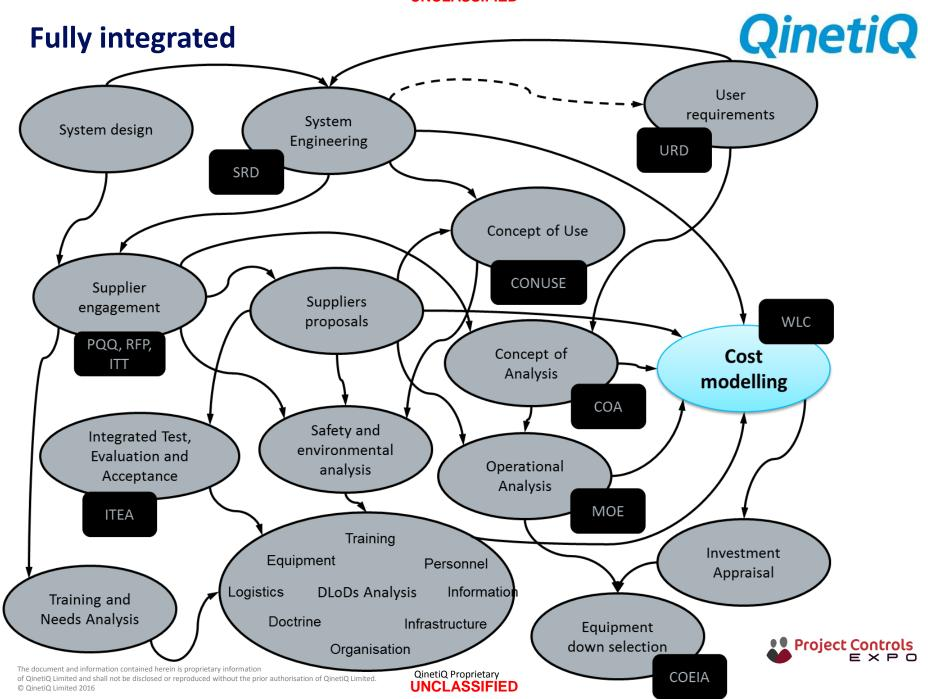




# Culture, leadership and management

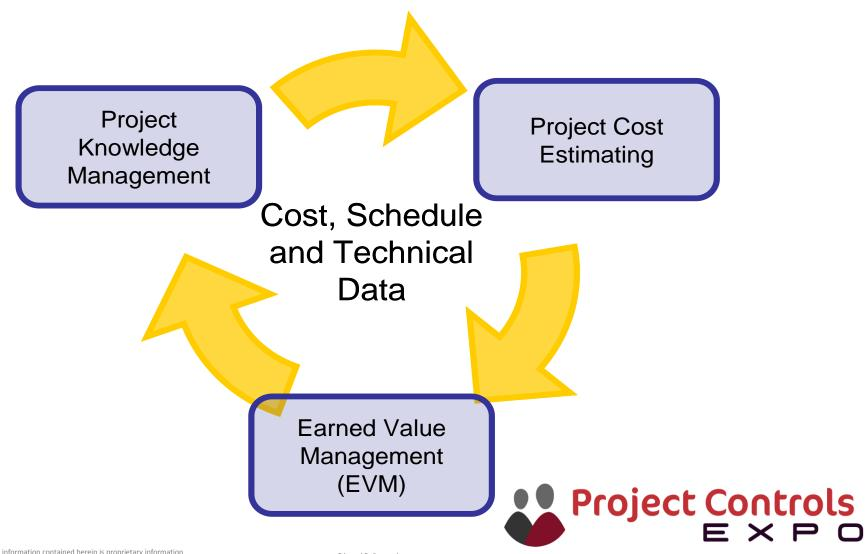






#### Managing learning and calibrating









## **Summary**

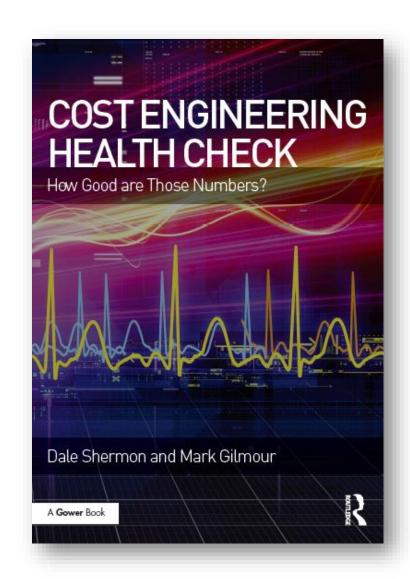


#### How mature is your cost organisation?



- How good is your estimating capability?
  - Benchmark against best practice
- How do you compare with your peers?
  - Benchmark against industry standards
- How can you improve?
  - Focus resources towards areas identified as weak
- Many thanks for your time
  - Any questions?









### **QinetiQ**

#### **QinetiQ**

Building 240
The Close
Bristol Business Park
Coldharbour Lane
Bristol BS16 1FJ
United Kingdom

Tel +44 (0)117 953 8455 Mobile +44 (0)7785 522 847 dshermon@QinetiQ.com www.QinetiQ.com

#### **Dale Shermon**

QinetiQ Fellow / Head of Profession – Cost

