# The RF Series Rubber Flapper Check Valve

Sizes 2" to 48" • Available in #150 and #300 ratings

Ductile Iron Body





### **Rubber Flapper Check Valve**



## Rubber Flapper Check Valve

rispin-Multiplex Manufacturing Co. is proud to announce the introduction of its RF Series Rubber Flapper CheckValve.

It is the perfect combination of simplicity, function and design. Developed as a versatile and cost-effective solution to flow reversal, the RF is based on a low-maintenance concept. Its standard ductile iron body and steel-reinforced Buna-N rubber flapper are produced under the same rigid quality requirements that have

made Crispin synonymous with quality for over 105 years.

The 45 degree seat angle also provides a smaller stroke than conventional swing check valves, reducing slamming.

- In the static position, the "flex" and tension of the flapper provide a firm, tight seal.
- During flow, the flapper flexes out of the media, while not traveling nearly as far as a standard swing check disc.

 On flow stoppage, the flapper flexes back to the body seat, and gives a soft, yet strong and quick seal.

All of this is accomplished in a virtually maintenance-free atmosphere. The steel disc inside the rubber flapper is "over-engineered" for strength, and may never need to be replaced. In addition, the smooth body interior of the valve does not give solids the opportunity to collect anywhere on the inside of the body.

### **Crispin Rubber Flapper Check Valve Function**

### **Design**

The "RF" concept is simple: full pipe flow, low head loss, maintenance-free construction. With a standard ASTM A536, grade 65-45-12 Ductile Iron Body, the "RF" valve already meets tomorrow's material requirements. The Buna-N-Flapper, with "O-Ring" face, is nylon and steel reinforced, providing superior long-term operability and Drip Tight Seating, even with abrasive media. The flow area is equal to or greater than the nominal pipe diameter, making the "RF" ideal for sewage or any other solids-containing application.

### **Function**

Operating on the same principles as most in-line check valves, the "RF" is primarily used for Basic Flow Reversal situations. Because the seat area is angled 45Þ, the valve can be mounted horizontally or vertically.

### **Materials**

The "RF" comes standard with a 65-45-12 Ductile Iron Body, primer coatings and Buna-N/Steel Flapper. A variety of materials and coatings are available to suit most municipal and industrial applications. The flapper is available in most common

Rubber materials, including Buna-N, Viton and EPDM.

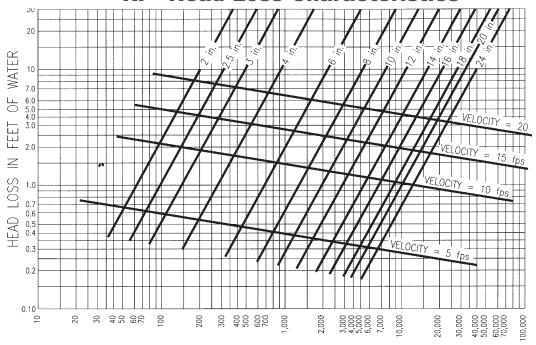
### **Options**

- Backflow Device—used for draining or pump priming, this option is a safe and effective way to manually activate the valve.
- Visual Indicator or Limit Switch available.
- **Rubber Lining**—is available for abrasive and particularly harsh applications.
- **Special Coatings**—a variety are available. Please contact the factory.

# Rubber Flapper Check Valve

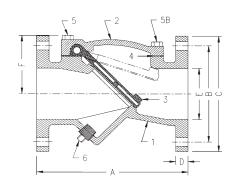


### "RF" Head Loss Characteristics



LOWE OF WATED INFOALLONIC DED MAINHEE





### **RF Series Materials Description**

|      |             |                  | -                     |
|------|-------------|------------------|-----------------------|
| ITEM | DESCRIPTION | MATERIAL         | ASTM                  |
| 1    | Body        | Ductile Iron     | A536 GR. 65–45–12     |
| 2    | Cover       | Ductile Iron     | A536 GR. 65–45–12     |
| 3    | Disc        | Buna-N-Rubber,   | D2000                 |
|      |             | Steel & Nylon    |                       |
| 4    | Gasket      | Armstrong N-8092 | N/A                   |
| 5    | Bolt        | Steel            | SAE GR. 5 ALLOY STEEL |
| 5B   | Bolt        | Steel            | SAE GR. 5 ALLOY STEEL |
| 6    | Plug        | Cast Steel       | A105                  |

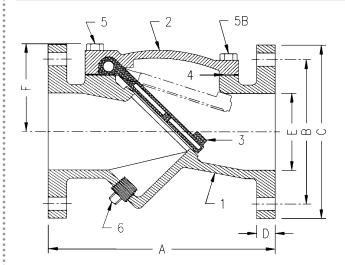
### **Submittal Sheet for Crispin RF Series**



### 2"-24" Rubber Flapper Check Valve

Manufactured in compliance with ANSI/AWWA C508

Date: 2016



### Rubber Flapper Parts List

| ITEM | DESCRIPTION | MATERIAL         | ASTM                  |
|------|-------------|------------------|-----------------------|
| 1    | BODY        | DUCTILE IRON     | A536 GR. 65-45-12     |
| 2    | COVER       | DUCTILE IRON     | A536 GR. 65-45-12     |
| 3    | DISC        | BUNA-N RUBBER,   |                       |
|      |             | STEEL & NYLON    | D2000, A240           |
| 4    | GASKET      | ARMSTRONG N-8092 | N/A                   |
| 5    | BOLT        | STEEL            | SAE GR. 5 ALLOY STEEL |
| 5B   | BOLT        | STEEL            | SAE GR. 5 ALLOY STEEL |
| 6    | PLUG        | CAST STEEL       | A05                   |
|      |             |                  |                       |

### **Specifications**

The Rubber Flapper Check Valve(s) shall be installed for use in basic flow reversal situations, and may be mounted either horizontally or vertically.

| The valve(s) sha | all be <sub>.</sub> |       |       |         | ANS   | il Cla | lSS |
|------------------|---------------------|-------|-------|---------|-------|--------|-----|
| (150, 300) with  | a stan              | ıdard | AS    | ΓM A5   | 36 65 | 5-45-  | 12  |
| ductile iron boo | dy and              | a s   | teel- | reinfor | ced   | Buna   | i-N |
| Rubber Flapper   | with                | "0-R  | ling' | ' face, | and   | prin   | ner |
| coating inside   | and                 | out.  | lt    | shall   | ope   | rate   | at  |
|                  | PSIG.               | with  | a m   | aximu   | m 25  | 0 PS   | IG. |

The valve(s) shall be Crispin Model \_\_\_\_\_\_ Rubber Flapper Valve(s) as manufactured by Crispin-Multiplex Manufacturing Co., Berwick, PA.

**Option**: A Visual Indicator or Limit Switch can be provided on the exterior for positive confirmation of flapper open/ closed positioning.

**Option**: A Rubber Lining is available for abrasive and particularly harsh applications.

**Option**: A variety of special coatings are available. Please contact the factory for more information.

**Option**: If needed, the rubber flapper can be made from (Viton, EPDM) instead of Buna-N.

\*For Class 300 Specifications, please call the factory.

### Class 150 Specifications\*

| MODEL | Α    | В     | С    | D    | Е   | F     | # OF  | WT.  |
|-------|------|-------|------|------|-----|-------|-------|------|
| #     |      |       |      |      |     |       | BOLTS | lbs. |
| RF21  | 8    | 4.75  | 6    | 0.63 | 2   | 3.38  | 4     | 24   |
| RF251 | 8.5  | 5.5   | 7    | 0.69 | 2.5 | 3.38  | 4     | 26   |
| RF31  | 9.5  | 6     | 7.5  | 0.75 | 3   | 3.88  | 4     | 37   |
| RF41  | 11.5 | 7.5   | 9    | 0.94 | 4   | 4.63  | 8     | 67   |
| RF61  | 15   | 9.5   | 11   | 1    | 6   | 5.88  | 8     | 120  |
| RF81  | 19.5 | 11.75 | 13.5 | 1.13 | 8   | 7.63  | 8     | 219  |
| RF101 | 24.5 | 14.25 | 16   | 1.19 | 10  | 9.88  | 12    | 360  |
| RF121 | 27.5 | 17    | 19   | 1.25 | 12  | 11.38 | 12    | 503  |
| RF141 | 31   | 18.75 | 21   | 1.38 | 14  | 13.38 | 12    | 680  |
| RF161 | 32   | 21.25 | 23.5 | 1.44 | 16  | 15.38 | 16    | 975  |
| RF181 | 36   | 22.75 | 25   | 1.57 | 18  | 17.13 | 16    | 1325 |
| RF201 | 40   | 25    | 27.5 | 1.69 | 20  | 19.13 | 20    | 1650 |
| RF241 | 48   | 29.5  | 32   | 1.88 | 24  | 22.75 | 20    | 2125 |

### **Submittal Sheet for Crispin RF Series**

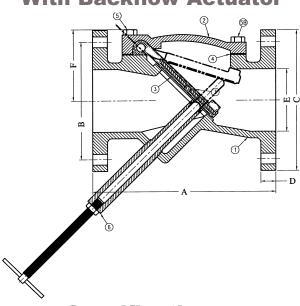
### 24" Rubber Flapper Check Valve

Manufactured in compliance with ANSI/AWWA C508



Date: 2016

### With Backflow Actuator



### **Specifications**

The Rubber Flapper Check Valve(s) shall be installed for use in basic flow reversal situations, and may be mounted either horizontally or vertically.

The valve(s) shall be " ANSI Class (150, 300) with a standard ASTM A536 65-45-12 ductile iron body and a steel-reinforced Buna-N Rubber Flapper with "O-Ring" face, and primer coating inside and out. It shall operate at PSIG. with a maximum 250 PSIG. A backflow device will also be used for draining or pump priming.

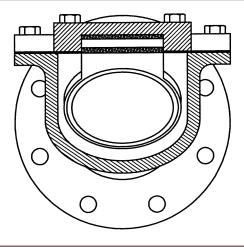
The valve(s) shall be Crispin Model ber Flapper Valve(s) as manufactured by Multiplex Manufacturing Co., Berwick, PA.

**Option**: A Visual Indicator or Limit Switch can be provided on the exterior for positive confirmation of flapper open/closed positioning.

Option: A Rubber Lining is available for abrasive and particularly harsh applications.

**Option**: A variety of special coatings are available. Please contact the factory for more information.

**Option**: If needed, the rubber flapper can be made with (Viton, EPDM) instead of Buna-N.



### RF/Backflow Parts List

| ITEM | DESCRIPTION | MATERIAL                        | ASTM                  |
|------|-------------|---------------------------------|-----------------------|
| 1    | BODY        | DUCTILE IRON                    | A536 GR. 65-45-12     |
| 2    | COVER       | DUCTILE IRON                    | A536 GR. 65-45-12     |
| 3    | DISC        | BUNA-N RUBBER,<br>STEEL & NYLON | D2000, A240           |
| 4    | GASKET      | ARMSTRONG N-8092                | N/A                   |
| 5    | BOLT        | STEEL                           | SAE GR. 5 ALLOY STEEL |
| 5B   | BOLT        | STEEL                           | SAE GR. 5 ALLOY STEEL |
| *6   | BACKFLOW    | STAINLESS STEEL/<br>ACTUATOR    | A582, B505<br>BRASS   |

<sup>\*</sup> Backflow actuator is optional

### Class 150 Specifications\*

| MODEL | Α    | В     | С    | D    | Е   | F     | # OF  | WT.  |
|-------|------|-------|------|------|-----|-------|-------|------|
| #     |      |       |      |      |     |       | BOLTS | lbs. |
| RF21  | 8    | 4.75  | 6    | 0.63 | 2   | 3.38  | 4     | n/a  |
| RF251 | 8.5  | 5.5   | 7    | 0.69 | 2.5 | 3.38  | 4     | n/a  |
| RF31  | 9.5  | 6     | 7.5  | 0.75 | 3   | 3.88  | 4     | 39   |
| RF41  | 11.5 | 7.5   | 9    | 0.94 | 4   | 4.63  | 8     | 71   |
| RF61  | 15   | 9.5   | 11   | 1    | 6   | 5.88  | 8     | 126  |
| RF81  | 19.5 | 11.75 | 13.5 | 1.13 | 8   | 7.63  | 8     | 230  |
| RF101 | 24.5 | 14.25 | 16   | 1.19 | 10  | 9.88  | 12    | 378  |
| RF121 | 27.5 | 17    | 19   | 1.25 | 12  | 11.38 | 12    | 528  |
| RF141 | 31   | 18.75 | 21   | 1.38 | 14  | 13.38 | 12    | 714  |
| RF161 | 32   | 21.25 | 23.5 | 1.44 | 16  | 15.38 | 16    | 1024 |
| RF181 | 36   | 22.75 | 25   | 1.57 | 18  | 17.13 | 16    | 1392 |
| RF201 | 40   | 25    | 27.5 | 1.69 | 20  | 19.13 | 20    | 1733 |
| RF241 | 48   | 29.5  | 32   | 1.88 | 24  | 22.75 | 20    | 2232 |

<sup>†</sup>For Class 300 Specifications, please call the factory.



# SUBMITTAL S

### **Adjustable Spring Return**

### Adjustable Spring Return for RF

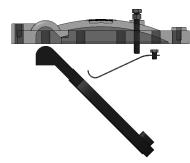
or those situations when the closing speed of the standard "RF" is not quite fast enough, the new "ASR" Adjustable Spring Return attachment is the perfect solution. Extremely cost effective and simple in design, the "ASR" attachment substantially increases the closing speed of the standard "RF" check valve, thus reducing water hammer. Available in both non-adjustable and adjustable configurations, the "ASR" is covered under the comprehensive "RF" warranty.

The "ASR" is a simple flat spring made of stainless steel that is placed inside the "RF" body. The "ASR" is in constant contact with the back of the "RF" disc, creating an accelerated closing speed. During the entire valve stroke, the "ASR" spring remains neatly tucked behind the disc and out of the way of the flow.

The adjustable configuration employs the same simple flat spring, but also includes an Externally Adjustable Tension Screw for setting spring preload. The "ASR" can give you true adjustability without having to remove the top cover and place additional springs against the disc.



The Adjustable Spring
Return's simple and costeffective spring is made of
stainless steel. It is
placed directly inside the
body of the Rubber
Flapper Valve.



Neatly tucked behind the disc, it accelerates closing speed, reduces water hammer and never interferes with flow.



Available with or without optional externally adjustable tension screws that set spring preload.

### **RF-ASR Parts List**

| RUBBER FLAPPER CHECK VALVE PARTS |             |                      |  |  |  |  |
|----------------------------------|-------------|----------------------|--|--|--|--|
| ITEM                             | DESCRIPTION | MATERIAL             |  |  |  |  |
| 1                                | BODY        | A536 GR. 65-45-12    |  |  |  |  |
|                                  |             | DUCTILE IRON         |  |  |  |  |
| 2                                | COVER       | A536 GR. 65-45-12    |  |  |  |  |
|                                  |             | DUCTILE IRON         |  |  |  |  |
| 3                                | FLAPPER     | BUNA-N STEEL & NYLON |  |  |  |  |
| 4                                | GASKET      | ARMSTRONG N-8092     |  |  |  |  |
| 5                                | HEX BOLT    | SAE GRADE 5          |  |  |  |  |
|                                  |             | ALLOY STEAL          |  |  |  |  |
| 5A                               | HEX BOLT    | SAE GRADE 5          |  |  |  |  |
|                                  |             | ALLOY STEAL          |  |  |  |  |
| 6                                | PIPE PLUG   | CAST STEEL           |  |  |  |  |

### SPRING ASSIST PARTS LIST

| ITEM | DESCRIPTION | MATERIAL                |
|------|-------------|-------------------------|
| 1S   | SPRING      | A313 GR.302             |
|      |             | STAINLESS STEEL         |
| 2S   | BOLT        | A193 STAINLESS STEEL    |
| 3S   | STOP        | A193 STAINLESS STEEL    |
| 4S   | STOP NUT    | D2000 RUBBER & A193 S/S |

Ordering the ASR is as simple as using it.
Just add "-ASR" to the end of the RF
model number. All dimensions remain the
same as those listed in the RF brochure.

