

# MGA Parts Catalogue

11th edition

Clarke Spares & Restorations
PO Box 1501
Doylestown, PA 18901
(215) 348-0595
Shop (215) 822-6411
FAX (215) 348-4160
clarkespares@att.net / www.clarkespares.com

### ABOUT CLARKE SPARES & RESTORATIONS

The concept for Clarke Spares began when I initiated my first frame-up MGA restoration in 1976. While dismantling the '59 roadster, it became evident that there would be difficulties locating replacements for a number of parts and materials which, after 17 years of wear, were in need of renewal. Research began and, eventually, the production and marketing of many of these hard-to-find parts became a reality.

Presently, Clarke Spares offers over 400 reproduction spares with more being added continually. With the exception of supplies of used parts and a few new-old-stock parts which materialize from time to time, all parts are either specially built for or manufactured by Clarke Spares & Restorations. Chances are you will find many items in this catalogue which you never knew were on your "A" when it rolled out of Abingdon-on-Thames years ago.

Your comments and suggestions on this and future catalogues are welcome and appreciated. Thank you for your interest in my spares and restorations.

© 2010 Clarke Spares & Restorations 11th Edition Catalogue First Electronic Printing, October 2010 First Printing, December 2010

Todd a. Clarke

# **CONTENTS**

Particulars	3
Particulars MGA Specification	4
Mechanical Sundries: cooling, suspension, engine	5–6
Fuel and Exhaust System Sundries	7–8
Brake and Wheel Sundries	9–10
Electrical and Instrument Control Sundries	
Inner Body Panels/Metal Stampings	13–14
Packings, Gaskets, and Seals: felt, rubber, cork, pvc, fibreboard components	15–16
Chassis Frame and Sundries	17–18
Interior, Top, Doors, Windows	
Metal Loop Clips	22
Special Fittings and Sundries: information, seat belt hardware, tool sundries,	
ID plate stamping service, speaker mounting, misc. grommets	23–24
Grommets	
Fasteners	
About the Catalogue	35
MGA Trivia	36

Particulars Clarke Spares & Restorations specializes in hard-to-find parts and information to service the complete MGA. If you do not see what you are looking for or you have specific questions or suggestions, please feel free to write or call. I endeavor to be as close to the original in the manufacture of reproduction spares. Steel pieces are supplied unprimed/unpainted unless otherwise specified. Be sure to include a phone/e-mail number along with your mailing address for post.

**Ordering** Mail Orders: Please use Clarke Spares order form whenever possible. Order by phone, fax, email, post... Phone Orders: (A phone machine may be in service when you call. Please leave your order & message; we will get back to you. Be sure to leave a phone number and please repeat it especially if you are calling from a cell phone.)

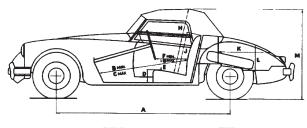
**Payment** Forward payment information by post, phone, fax or e-mail. Phone (voice mail) and Fax are secure. E-Mail: Many customers forward information in increments via three messages as a security measure. Be sure to include the exp. date of your VISA/MC. VISA/MC numbers are kept in paper file (not electronic) for a period of time and then eliminated. U.S. Customers—VISA/MC accepted or pay by check/money order made out to Clarke Spares & Restorations. Foreign Customers—VISA/MC accepted or pay via bank check in U.S. dollars. Mail all checks/M.O.s to P.O. Box 1501 Doylestown, Pa. 18901. No PayPal or C.O.D.s at this time.

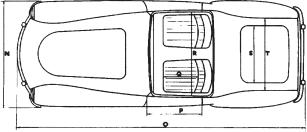
**Shipping** See separate sheet for shipping rates. U.S. orders will be shipped in the most cost effective way. Be sure to note proper addresses for Post/UPS/FedX. Foreign Customers: parts will be shipped via US mail. If you want your order shipped by UPS/FedX please supply your customer number for collect shipping.

**Backorders** Please check appropriate box on order form. If an item is placed on B.O. it will be shipped to you immediately once fresh stock is available. You may cancel a backorder at any time and receive a full refund.

**Returns** If you are not satisfied with the quality of a part, please return it within 30 days of receipt for a full refund. Altered or damaged goods will not be accepted. If goods are damaged during shipping, contact the shipper immediately.

**Prices** See separate sheet. Parts not priced are not yet available, or are currently out of stock. Be sure you have an up-to-date price sheet.





A	B	C	D
94 in.	44 in.	48 in.	7 in.
239 cm	112 cm	122 cm	18 cm
E	F	G	H
6 in.	13 in.	16 in.	37 in.
15 cm	33 cm	41 cm	94 cm
J	K	L	M
21 in.	30 in.	14 in.	50 in.
53 cm	76 cm	41 cm	127 cm
N	O	P	Q
57 I/4 in.	156 in.	29 in.	18 1/2 in.
145 cm	396 cm	74 cm	47 cm
R	S	T	Weight
45 in.	30 in.	39 in.	17 3/4 cwt
114 cm	76 cm	99 cm	902 kg.

 Track (front):
 Disc wheels Wire wheels ... 47 1/2 in. (1•206 m.)

 Wire wheels ... 47 7/8 in. (1•216 m.)

 Track (rear):
 Disc wheels ... 48 3/4 in. (1•238 m.)

 Wire wheels ... 48 3/4 in. (1.238 m.)

 Ground clearance ... 6 in. (15 cm.)

The MGA has proved to be one of the most restorable British sports cars of the period. The body—frame separation provides the MGA enthusiast with a relatively easy restoration project. Parts—new and used are readily available. With the exception of just a few pcs. every part on the car has been reproduced. Over 100,000 MGAs were manufactured from 1955–1962. Eighty thousand units were shipped to North America. The number of MGAs that still exist remains a mystery...

# **SPECIFICATION**

ENGINE: Four cylinders; bore 73.025 mm (2.875 in.), stroke 89 mm. (3.5 in.), capacity 1489 c.c (90.88 cu. in.); o.h.v push rod operated; three-bearing counterbalanced crankshaft; compression ratio 8.3 to 1; 72 b.h.p. at 5,500 r.p.m.; cooling by water pump and fan with thermostatic control; forced-feed engine lubrication by eccentric rotor pump; external renewable element full-flow oil filter; oil capacity 7 pints (4 liters); filler on valve cover; aluminum alloy pistons with one scraper and three compression rings; 14 mm. sparking plugs; pressed-steel sump.

FUEL SYSTEM: Twin S.U. semi-downdraught carburetors with individual air cleaners; rear-mounted S.U. electric high-duty fuel pump; tank capacity 10 galls. (45 liters); fuel gauge on fascia.

ELECTRICAL EQUIPMENT: Ignition by 12-volt oil-filled coil and fully automatic distributor with vacuum and centrifugal advance control; suppressor equipment; belt-driven dynamo; compensated voltage control; single-pole positive earth wiring system; dash-controlled starter switch; twin-blade self-parking windshield wipers; twin stop-tail lamps with flashing direction indicators and rear reflector equipment; double dipping headlamps with prefocused bulbs and block lenses; foot-operated dipping switch; separate sidelamps; twin Lucas batteries mounted in balanced positions behind seats.

CHASSIS: Exceptionally sturdy box-section frame, specially braced for torsional rigidity; rear end of chassis swept over rear axle.

TRANSMISSION: Hydraulically operated single dry plate Borg and Beck clutch; 8 in. (20 cm.) diameter; four speeds and reverse; synchromesh on second, third and fourth. Overall gear ratios: first 15.652, second 9.520, third 5.908, top 4.3, reverse 20.468. Central remote-control gear change. Tubular propeller shaft with needle-bearing universal joints.

REAR AXLE: Three-quarter-floating rear axle with hypoid final reduction fears; ratio 4.3 to 1.

SUSPENSION: semi-elliptic rear springs controlled by hydraulic dampers. Independent front suspension by coil springs and wishbone-type links controlled by hydraulic dampers.

STEERING: Direct rack-and-pinion steering with largediameter spring-spoke clear-view steering wheel; left- or right-hand steering according to market.

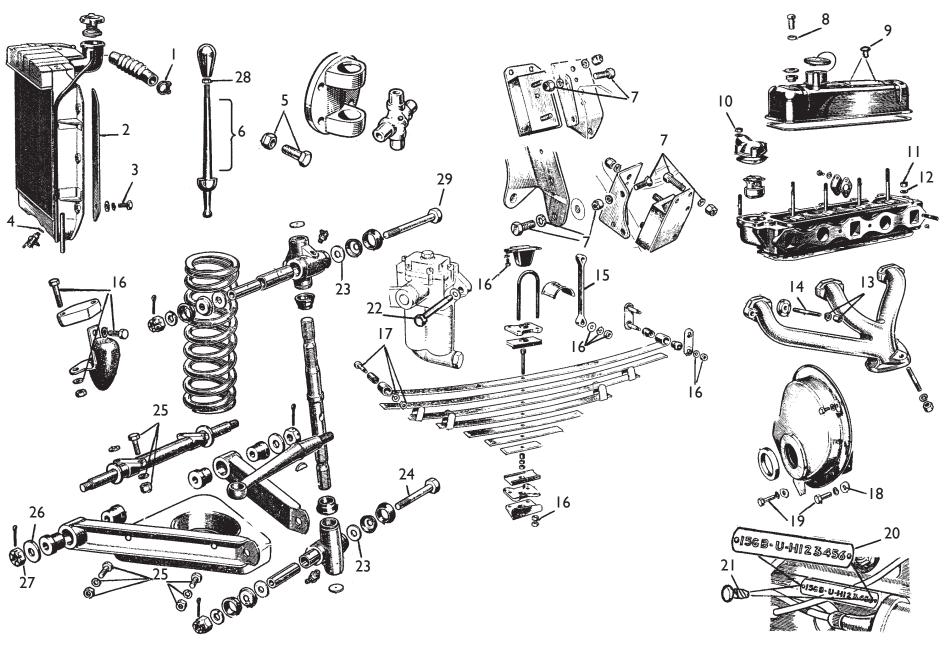
BRAKES: Lockheed hydraulic fully compensated on all four wheels; 10 in. (25.4 cm.) diameter brake-drums; central hand-brake lever with press-button ratchet control.

TYRES AND WHEELS: Dunlop 5.60—15 tyres on 4.00Jx15 well-base disc-type wheels with four-stud fixing.

INSTRUMENTS: Large speedometer with dead-beat reading and headlamp high-beam warning lamp; large revolution indicator with ignition warning light; oil pressure gauge; water temperature gauge; fuel indicator gauge; ignition switch; rheostat panel light switch; mixture control; map-reading light; direction indicator switch and warning light; lighting switch.

BODY DETAILS: Open two-seater streamlined body with enclosed luggage boot; adjustable bucket-type seats, leather upholstery with leather-cloth on non-wearing parts; door pockets; safety glass windshield; folding waterproof hood with large rear transparent panel; two detachable side-screens with combined stowage and hood cover; drivingmirror centrally situated; spare wheel, tools, jack and starting handle housed in rear boot; quick-release petrol filler cap; remote-control locks for bonnet and luggage boot lid; one-piece bonnet hinged at rear, giving easy access to engine unit.

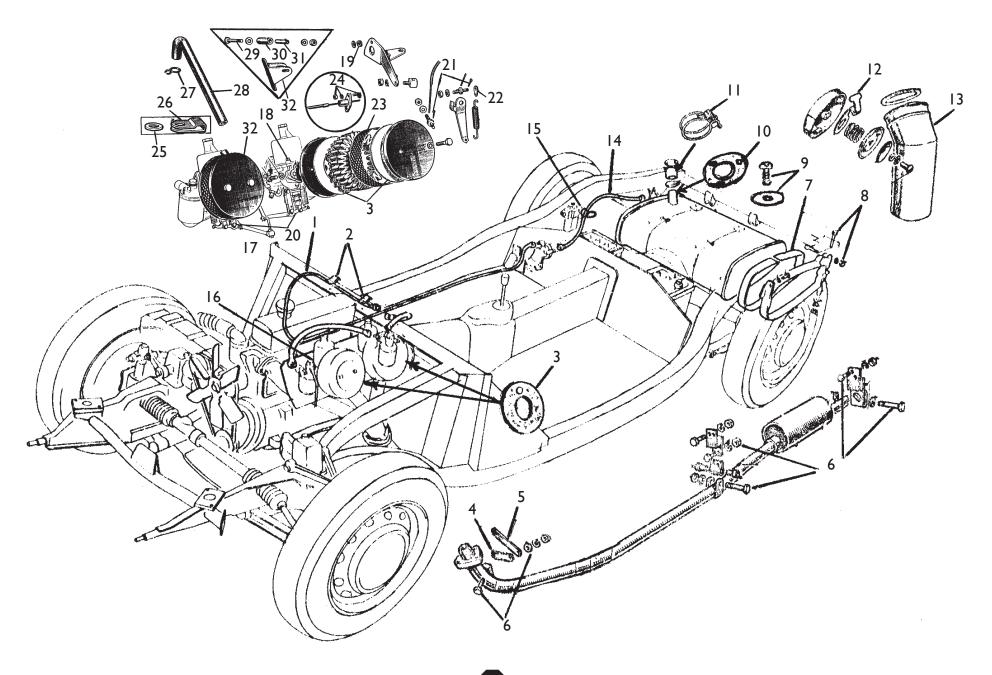
# MECHANICAL SUNDRIES COOLING, SUSPENSION, ENGINE



# MECHANICAL SUNDRIES—COOLING, SUSPENSION, ENGINE

2 PI   PACKINGSHM—radator to body—supplied in pairs	_III.#	Part #	Description	Qty. per veh.	
FASTENER KIT—radiator to body—18 pc. list	I	F34b	WIRE STYLE HOSE CLAMP —radiator hoses	6	
P30	2	PI	PACKING/SHIM—radiator to body—supplied in pairs	ļ	
FILS	3	F100	FASTENER KIT—radiator to body—18 pc. kit	ļ	
RS-6   RECHROMED GEAR SHIFT LEVER—exchange—see rebuilding service listing	4	P30	FIBRE SEAL/WASHER—drain tap to radiator	ļ	
7         F98         FASTENER—engine mounting—44 pc. kit         1           8         F55         SPACER—valve cover inbots**         2           9         F91         RNET—valve cover information plates         4           10         F103         FASTENER KIT—nuts & washers, therm cover to studs.9 pc. kit         1           11         F54         HEX NUT—Incredeed, long style—cylinder head to block         11           13         F67b         HARDENDE WASHERE, cylinder head         11           13         F67b         HEX NUT—hardened, long style—manifold to head         6           14         F52         STUD KIT—includes 6 studs plus 6 F67b nuts and washers         1           15         P31         REBOUND STRAP—cyber on reinforced webbing         2           16         F111         FASTENER KIT—services leaf springs, rebound straps and susp. bumpers (F96 bolts not included)—60 pc. kit         1           17         F96         BOLT;WASHER & NUT—front of rear leaf spring         2           18         M61         OBLONG WASHER KIT—mism chain cover to engine 9 pc. kit         1           19         F121         FASTENER KIT—hex hd bolts and lock washers—18 pcs.         1           20         RS-12         ENGINE NUMBER PLATE—servines rear erbuilding service listing         1	5	F115	FASTENER KIT—propeller shaft—12 pc. kit	1/2	
8         F55         SPACER—valve cover "botts"         2           9         F91         RIVET—valve cover information plates         4           10         F103         FASTENER KIT—nuts & washers, therm cover to studs.9 pc. kit         1           11         F54         HEX NUT—hardened, long style—cylinder head to block         11           12         F107         HARDENED WASHER—cylinder head         11           13         F67b         HEX NUT—hardened, long style—manifold to head         6           14         F52         STUD KIT—includes 6 studs plus 6 F67b nuts and washers         1           15         P31         REBOUND STRAP—rubber on reinforced webbing         2           16         F111         FASTENER KIT—services leaf springs, rebound straps and susp. bumpers (F96 bolts not included)—60 pc. kit         1           17         F96         BOLT,WASHER & NUT—front of rear leaf spring         2           18         M61         OBLONG WASHER KIT—embry chain cover to engine.9 pc. kit         1           19         F121         FASTENER KIT—hex hd. bolts and lock washers—18 pcs.         1           20         RS-12         ENGINE NUMBER PLATE—stamped to order—see rebuilding service listing         1           21         F76         RIVET—engine plate to block—supplied in pairs	6	RS-6	RECHROMED GEAR SHIFT LEVER—exchange—see rebuilding service listing	ļ	
9   F91   RIVET—valve cover information plates   4   10   F103   FASTENER KIT—nuts & washers, therm cover to studs, 9 pc, kit   1   1   1   1   1   1   1   1   1	7	F98	FASTENER—engine mounting—44 pc. kit	I	
FIO3   FASTENER KIT—nuts & washers, therm cover to studs, 9 pc, kit   1   F54   HEX NUT—hardened, long style—cylinder head to block   11   1   1   1   1   1   1   1   1	8	F55	SPACER—valve cover "bolts"	2	
11   F54	9	F91	RIVET—valve cover information plates	4	
12	10	F103	FASTENER KIT—nuts & washers, therm cover to studs.9 pc. kit	I	
13         F67b         HEX NUT—hardened, long style—manifold to head         6           14         F52         STUD KIT—includes 6 studs plus 6 F67b nurs and washers         1           15         P31         REBOUND STRAP—rubber on reinforced webbing         2           16         F1111         FASTENER KIT—services leaf springs, rebound straps and susp. bumpers (F96 bolts not included)—60 pc. kit         1           17         F96         BOLT,WASHER & NUT—front of rear leaf spring         2           18         M61         OBLONG WASHER KIT—timing chain cover to engine.9 pc. kit         1           19         F121         FASTENER KIT—thex hd. bolts and lock washers—18 pcs.         1           20         RS-12         ENGINE NUMBER PLATE—stamped to order—see rebuilding service listing         1           21         F76         RIVET—engine plate to block—supplied in pairs         1           21         F76         RIVET—engine plate to block—supplied in pairs         1           22         F110         FASTENER KIT—for mounting rear dampers to chassis.20 pc. kit         1           23         F87         THRUST WASHER—hardened         8           24         F88         HEX BOLT—lower susp. link         2           25         F86         FASTENER KIT—services susp. wishbone assemblies—66 pc.		F54	HEX NUT—hardened, long style—cylinder head to block	11	
14       F52       STUD KIT—includes 6 studs plus 6 F67b nuts and washers       1         15       P31       REBOUND STRAP—rubber on reinforced webbing       2         16       F111       FASTENER KIT—services leaf springs, rebound straps and susp. bumpers (F96 bolts not included)—60 pc. kit       1         17       F96       BOLT,WASHER & NUT—front of rear leaf spring       2         18       M61       OBLONG WASHER KIT—timing chain cover to engine.9 pc. kit       1         19       F121       FASTENER KIT—hex hd. bolts and lock washers—18 pcs.       1         20       RS-12       ENGINE NUMBER PLATE—stamped to order—see rebuilding service listing       1         21       F76       RIVET—engine plate to block—supplied in pairs       1         22       F110       FASTENER KIT—for mounting rear dampers to chassis 20 pc. kit       1         23       F87       THRUST WASHER—hardened       8         24       F88       HEX BOLT—lower susp. link       2         25       F86       FASTENER KIT—services susp. wishbone assemblies—66 pc. kit includes F86a, F86b       1         26       F86a       WASHER—also applicable to MG—TD/TF/B       4         26       F86a       SLOTTED HEX NUT—pivot arms       4         29       F89       HEX BOLT-upper s	12	F107	HARDENED WASHER—cylinder head	11	
15   P31   REBOUND STRAP—rubber on reinforced webbing   2   16   F111   FASTENER KIT—services leaf springs, rebound straps and susp. bumpers (F96 bolts not included)—60 pc. kit   1   1   1   1   1   1   1   1   1	13	F67b	HEX NUT—hardened, long style—manifold to head	6	
Fill   FASTENER KIT—services leaf springs, rebound straps and susp, bumpers (F96 bolts not included)—60 pc. kit   1   1   1   1   1   1   1   1   1	14	F52	STUD KIT—includes 6 studs plus 6 F67b nuts and washers	I	
17       F96       BOLT,WASHER & NUT—front of rear leaf spring       2         18       M61       OBLONG WASHER KIT—timing chain cover to engine.9 pc. kit       1         19       F121       FASTENER KIT—hex hd. bolts and lock washers—18 pcs.       1         20       RS-12       ENGINE NUMBER PLATE—stamped to order—see rebuilding service listing       1         21       F76       RIVET—engine plate to block—supplied in pairs       1         22       F110       FASTENER KIT—for mounting rear dampers to chassis.20 pc. kit       1         23       F87       THRUST WASHER—hardened       8         24       F88       HEX BOLT—lower susp. link       2         25       F86       FASTENER KIT—services susp. wishbone assemblies—66 pc. kit includes F86a, F86b       1         26       F86a       WASHER—also applicable to MG—TD/TF/B       4         27       F86b       SLOTTED HEX NUT—pivot arms       4         28       F67a       CHROMED NUT—shift lever       1         29       F89       HEX BOLT-upper susp. link       2         4       I       I         29       F89       HEX BOLT-upper susp. link       2         4       I       I         29       F89       HEX	15	P31	REBOUND STRAP—rubber on reinforced webbing	2	
17   F96   BOLT,WASHER & NUT—front of rear leaf spring   2     18   M61   OBLONG WASHER KIT—timing chain cover to engine.9 pc. kit   1     19   F121   FASTENER KIT—hex hd. bolts and lock washers—18 pcs.   1     20   RS-12   ENGINE NUMBER PLATE—stamped to order—see rebuilding service listing   1     21   F76   RIVET—engine plate to block—supplied in pairs   1     22   F110   FASTENER KIT—for mounting rear dampers to chassis.20 pc. kit   1     23   F87   THRUST WASHER—hardened   8   8     24   F88   HEX BOLT—lower susp. link   2   2     25   F86   FASTENER KIT—services susp. wishbone assemblies—66 pc. kit includes F86a, F86b   1     26   F86a   WASHER—also applicable to MG—TD/TF/B   4     27   F86b   SLOTTED HEX NUT—pivot arms   4   1     F119   SLOTTED HEX NUT—birt dends   2   2     28   F67a   CHROMED NUT—shift lever   1   1     29   F89   HEX BOLT-upper susp. link   2   2     F113   FASTENER KIT—water pump to block—8 pc. kit   1     F5014   LARGE O.D. INTERNAL STAR TOOTH LOCK WASHER—for sump to eng. block   13     M37-48   CLIP—VENT PIPETO ENG. SIDE	16	FIII	FASTENER KIT—services leaf springs, rebound straps and susp. bumpers (F96 bolts not included)—60 pc. kit	I	
19       F121       FASTENER KIT—hex hd. bolts and lock washers—18 pcs.       1         20       RS-12       ENGINE NUMBER PLATE—stamped to order—see rebuilding service listing       1         21       F76       RIVET—engine plate to block—supplied in pairs       1         22       F110       FASTENER KIT—for mounting rear dampers to chassis.20 pc. kit       1         23       F87       THRUST WASHER—hardened       8         24       F88       HEX BOLT—lower susp. link       2         25       F86       FASTENER KIT—services susp. wishbone assemblies—66 pc. kit includes F86a, F86b       1         26       F86a       WASHER—also applicable to MG—TD/TF/B       4         27       F86b       SLOTTED HEX NUT—pivot arms       4         F119       SLOTTED HEX NUT—tie rod ends       2         28       F67a       CHROMED NUT—shift lever       1         29       F89       HEX BOLT-upper susp. link       2         F113       FASTENER KIT—water pump to block—8 pc. kit       1         F5014       LARGE O.D. INTERNAL STAR TOOTH LOCK WASHER—for sump to eng. block       13         M37-48       CLIP—VENT PIPETO ENG. SIDE       1	17	F96	BOLT, WASHER & NUT—front of rear leaf spring	2	
20       RS-I2       ENGINE NUMBER PLATE—stamped to order—see rebuilding service listing       I         21       F76       RIVET—engine plate to block—supplied in pairs       I         22       F110       FASTENER KIT—for mounting rear dampers to chassis.20 pc. kit       I         23       F87       THRUST WASHER—hardened       8         24       F88       HEX BOLT—lower susp. link       2         25       F86       FASTENER KIT—services susp. wishbone assemblies—66 pc. kit includes F86a, F86b       I         26       F86a       WASHER—also applicable to MG_TD/TF/B       4         27       F86b       SLOTTED HEX NUT—pivot arms       4         4       F119       SLOTTED HEX NUT—tie rod ends       2         28       F67a       CHROMED NUT—shift lever       I         29       F89       HEX BOLT-upper susp. link       2         F113       FASTENER KIT—water pump to block—8 pc. kit       I         F5014       LARGE O.D. INTERNAL STAR TOOTH LOCK WASHER— for sump to eng. block       I3         M37-48       CLIP—VENT PIPETO ENG. SIDE       I	18	M61	OBLONG WASHER KIT—timing chain cover to engine.9 pc. kit	I	
21       F76       RIVET—engine plate to block—supplied in pairs       1         22       F110       FASTENER KIT—for mounting rear dampers to chassis.20 pc. kit       1         23       F87       THRUST WASHER—hardened       8         24       F88       HEX BOLT—lower susp. link       2         25       F86       FASTENER KIT—services susp. wishbone assemblies—66 pc. kit includes F86a, F86b       1         26       F86a       WASHER—also applicable to MG-TD/TF/B       4         27       F86b       SLOTTED HEX NUT—pivot arms       4         F119       SLOTTED HEX NUT—tie rod ends       2         28       F67a       CHROMED NUT—shift lever       1         29       F89       HEX BOLT-upper susp. link       2         F113       FASTENER KIT—water pump to block—8 pc. kit       1         F5014       LARGE O.D. INTERNAL STAR TOOTH LOCK WASHER—for sump to eng. block       13         M37-48       CLIP—VENT PIPETO ENG. SIDE       1	19	FI2I	FASTENER KIT—hex hd. bolts and lock washers—18 pcs.	I	
22       F110       FASTENER KIT—for mounting rear dampers to chassis.20 pc. kit       1         23       F87       THRUST WASHER—hardened       8         24       F88       HEX BOLT—lower susp. link       2         25       F86       FASTENER KIT—services susp. wishbone assemblies—66 pc. kit includes F86a, F86b       1         26       F86a       WASHER—also applicable to MG—TD/TF/B       4         27       F86b       SLOTTED HEX NUT—pivot arms       4         F119       SLOTTED HEX NUT—tie rod ends       2         28       F67a       CHROMED NUT—shift lever       1         29       F89       HEX BOLT-upper susp. link       2         F113       FASTENER KIT—water pump to block—8 pc. kit       1         F5014       LARGE O.D. INTERNAL STAR TOOTH LOCK WASHER— for sump to eng. block       13         M37-48       CLIP—VENT PIPETO ENG. SIDE       1	20	RS-12	ENGINE NUMBER PLATE—stamped to order—see rebuilding service listing	I	
23       F87       THRUST WASHER—hardened       8         24       F88       HEX BOLT—lower susp. link       2         25       F86       FASTENER KIT—services susp. wishbone assemblies—66 pc. kit includes F86a, F86b       1         26       F86a       WASHER—also applicable to MG-TD/TF/B       4         27       F86b       SLOTTED HEX NUT—pivot arms       4         F119       SLOTTED HEX NUT—tie rod ends       2         28       F67a       CHROMED NUT—shift lever       1         29       F89       HEX BOLT-upper susp. link       2         F113       FASTENER KIT—water pump to block—8 pc. kit       1         F5014       LARGE O.D. INTERNAL STAR TOOTH LOCK WASHER—for sump to eng. block       13         M37-48       CLIP—VENT PIPETO ENG. SIDE       1	21	F76	RIVET—engine plate to block—supplied in pairs	I	
24         F88         HEX BOLT—lower susp, link         2         [           25         F86         FASTENER KIT—services susp, wishbone assemblies—66 pc, kit includes F86a, F86b         1         [           26         F86a         WASHER—also applicable to MG—TD/TF/B         4         [           27         F86b         SLOTTED HEX NUT—pivot arms         4         [           F119         SLOTTED HEX NUT—tie rod ends         2         [           28         F67a         CHROMED NUT—shift lever         1         [           29         F89         HEX BOLT-upper susp, link         2         [           F113         FASTENER KIT—water pump to block—8 pc, kit         1         [           F5014         LARGE O.D. INTERNAL STAR TOOTH LOCK WASHER— for sump to eng. block         13         [           M37-48         CLIP—VENT PIPETO ENG. SIDE         1         [	22	FIIO	FASTENER KIT—for mounting rear dampers to chassis.20 pc. kit	I	
25F86FASTENER KIT—services susp. wishbone assemblies—66 pc. kit includes F86a, F86bI26F86aWASHER—also applicable to MG-TD/TF/B427F86bSLOTTED HEX NUT—pivot arms4F119SLOTTED HEX NUT—tie rod ends228F67aCHROMED NUT—shift lever129F89HEX BOLT-upper susp. link2F113FASTENER KIT—water pump to block—8 pc. kit1FS014LARGE O.D. INTERNAL STAR TOOTH LOCK WASHER— for sump to eng. block13M37-48CLIP—VENT PIPE TO ENG. SIDE1	23	F87	THRUST WASHER—hardened	8	
26       F86a       WASHER—also applicable to MG-TD/TF/B       4         27       F86b       SLOTTED HEX NUT—pivot arms       4         F119       SLOTTED HEX NUT—tie rod ends       2         28       F67a       CHROMED NUT—shift lever       1         29       F89       HEX BOLT-upper susp. link       2         F113       FASTENER KIT—water pump to block—8 pc. kit       1         FS014       LARGE O.D. INTERNAL STAR TOOTH LOCK WASHER—for sump to eng. block       13         M37-48       CLIP—VENT PIPETO ENG. SIDE       1	24	F88	HEX BOLT—lower susp. link	2	
27         F86b         SLOTTED HEX NUT—pivot arms         4         [           F119         SLOTTED HEX NUT—tie rod ends         2         [           28         F67a         CHROMED NUT—shift lever         1         [           29         F89         HEX BOLT-upper susp. link         2         [           F113         FASTENER KIT—water pump to block—8 pc. kit         1         [           FS014         LARGE O.D. INTERNAL STAR TOOTH LOCK WASHER—for sump to eng. block         13         [           M37-48         CLIP—VENT PIPETO ENG. SIDE         1         [	25	F86	FASTENER KIT—services susp. wishbone assemblies—66 pc. kit includes F86a, F86b	I	
F119         SLOTTED HEX NUT—tie rod ends         2         [           28         F67a         CHROMED NUT—shift lever         1         [           29         F89         HEX BOLT-upper susp. link         2         [           F113         FASTENER KIT—water pump to block—8 pc. kit         1         [           FS014         LARGE O.D. INTERNAL STAR TOOTH LOCK WASHER— for sump to eng. block         13         [           M37-48         CLIP—VENT PIPETO ENG. SIDE         1         [	26	F86a	WASHER—also applicable to MG-TD/TF/B	4	
28         F67a         CHROMED NUT—shift lever         I         [           29         F89         HEX BOLT-upper susp. link         2         [           F113         FASTENER KIT—water pump to block—8 pc. kit         I         [           FS014         LARGE O.D. INTERNAL STAR TOOTH LOCK WASHER— for sump to eng. block         I3         [           M37-48         CLIP—VENT PIPETO ENG. SIDE         I         [	27	F86b	SLOTTED HEX NUT—pivot arms	4	
29         F89         HEX BOLT-upper susp. link         2         [           F113         FASTENER KIT—water pump to block—8 pc. kit         I         [           FS014         LARGE O.D. INTERNAL STAR TOOTH LOCK WASHER—for sump to eng. block         I3         [           M37-48         CLIP—VENT PIPETO ENG. SIDE         I         [		FII9	SLOTTED HEX NUT—tie rod ends	2	
FII3 FASTENER KIT—water pump to block—8 pc. kit  FS014 LARGE O.D. INTERNAL STAR TOOTH LOCK WASHER— for sump to eng. block  M37-48 CLIP—VENT PIPE TO ENG. SIDE  I [	28	F67a	CHROMED NUT—shift lever	I	
F113 FASTENER KIT—water pump to block—8 pc. kit  F5014 LARGE O.D. INTERNAL STAR TOOTH LOCK WASHER— for sump to eng. block  M37-48 CLIP—VENT PIPE TO ENG. SIDE  I [	29	F89	HEX BOLT-upper susp. link	2	
M37-48 CLIP—VENT PIPETO ENG. SIDE		FII3	FASTENER KIT—water pump to block—8 pc. kit	I	
M37-48 CLIP—VENT PIPETO ENG. SIDE		FS014	LARGE O.D. INTERNAL STAR TOOTH LOCK WASHER— for sump to eng. block	13	
		M37-48		I	
		FS005	HEX SCREW—sump to eng. block available in steel and stainless steel	13	

# **FUEL & EXHAUST SYSTEM SUNDRIES**

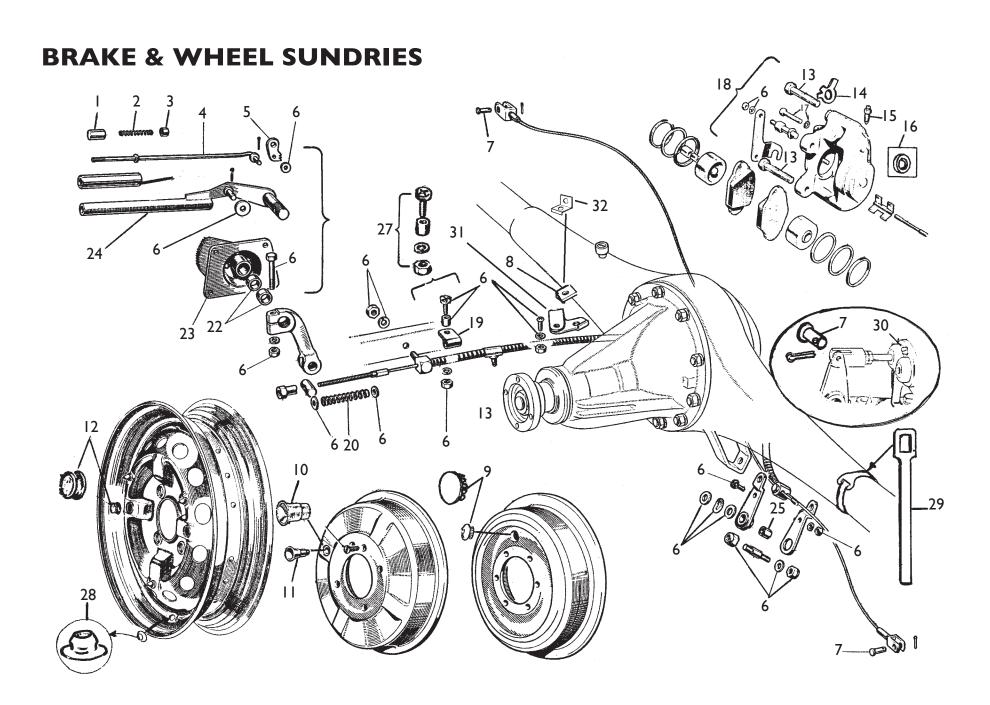


# **FUEL & EXHAUST SYSTEM SUNDRIES**

III.#	Part #	Description	Qty. per veh.	
I	M52	FUEL PIPEI—carb. to pump, for standard push-rod (also available for twin-cam—ask)	1	
2	M37-14	CLIP2—fuel pipe to bulkhead	2	
3	PI5	FELT SEALS—carb. air cleaners—4 pc. kit	I	
4	M22	STRAP, SHORT—exhaust pipe to eng. plate	I	
5	M21	STRAP, LONG—ditto	I	
6	F99	FASTENER KIT—to service exhaust mounting hangers—33 pc.	1	
7	P24	PACKING RUBBER—straps to tank	1	
8	F95	FASTENER KIT—24 pc. kit for mounting petrol tank & hanging straps to chassis	1	
9	F5f	FASTENER KIT—9 pc. kit for securing petrol filler neck gasket retainer to boot floor	1	
10	P9	SEAL, RUBBER—petrol pipe to boot floor	1	
11	F34c	WIRE STYLE CLAMP—hose to pipes—2 pc. set	1	
12	M24	"LIFT" LEVER—for petrol cap	1	
13	RSI	PIPE REPLATING SERVICE—send us your original pipe extension unit along with cap unit		
		and we will rebuild it—see rebuilding service listing		
14	M51	FUEL PIPEI—pump to tank	1	
15	M37-02	CLIP2—fuel pipe to damper bolt	1	
16	F104	FASTENER KIT—all nuts and washers for mounting carbs. and cable bracket to intake manifold—13 pc. kit	1	
17	M23	HEAT SHIELD—carb plated with pads riveted in position	1	
18	F78	FASTENER KIT—dashpot covers to body—12 pc. kit	1	
19	F83a	DOUBLE COIL SPRING WASHER—3/16" size—acts as spring tensioner for misc carb.		
		and bonnet/boot lid release assys.	9	
	F83b	DOUBLE COIL SPRING WASHER—choke cam—side of forward carb.	1	
	F83	DOUBLE COIL WASHER KIT—10 pcs.	1	
20	F85	PUSH-ON NUTS—for misc. carb. fittings (F85a—large, F85b—small)	A/R	
21	F29	BRASS COTTER PIN KIT—carb. fittings—10 pcs.	1	
22	M79	TOGGLE BRACKET—throttle return spring	1	
23	RS20	SCREEN REPLATING SERVICE—satin silver finish—services two screens. See rebuilding service listing		
24	F5n	FASTENER KIT—accelerator guide plate to firewall panel 6 pc kit (included in F93 kit)	<u> </u>	
25	F123	WASHER DISTANCE Pc—clip to engine	<u> </u>	
26	M37-03	BRASS CLIP—two overflow pipes to engine	<u> </u>	
27	M53	SPRING CLIP—hose to valve cover and air cleaner	2	
28	P28	RUBBER HOSE—breather	I	
29	FI24	SCREW—with washers and nut—accelerator pedal stops—top and bottom	2	
30	P29	RUBBER "STOP"—accelerator pedal stops top and bottom	2	
31	F125	DISTANCE TUBE—accelerator pedal stops	2	
32	M155	PEDAL STOP-BRACKET	1	

I fuel pipes are produced from fully annealed stainless steel with brass fittings silver soldered in position. The finish of the stainless steel resembles original steel pipes.

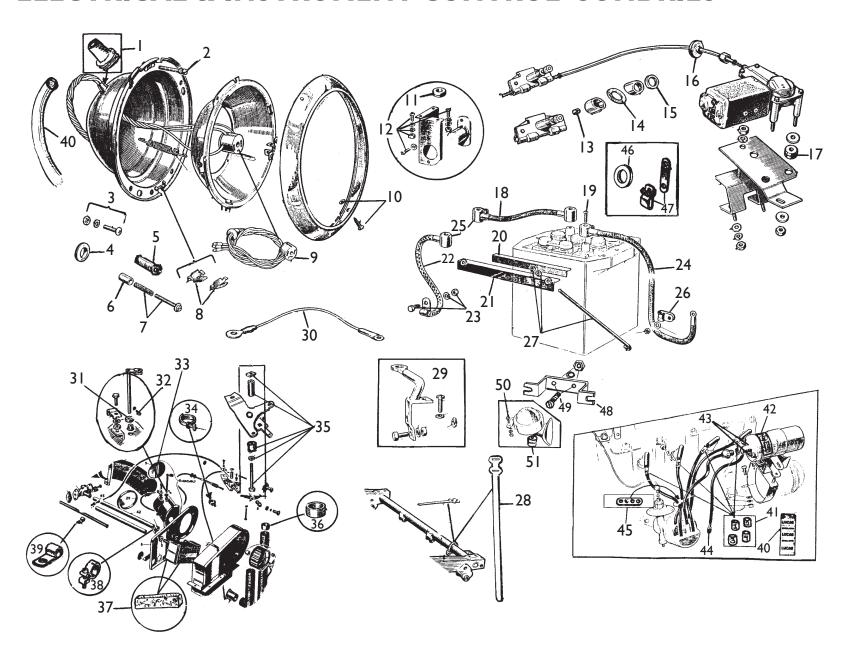
<sup>2</sup> see M37 Clip listing for complete line of metal clips. These clips are included in M37 kit



# **BRAKE & WHEEL SUNDRIES**

MI02-03   KNOB—chromed brass	_III.#	Part #	Description	Qty. per veh.	
MI02-07   BUSH—spring plate rod guide		M102-03	KNOB—chromed brass	I	
MID2-04   PAWL ROD	2	M102-02	SPRING—inside handle	I	
MID2-08	3	M102-07	BUSH—spring plate rod guide	<u> </u>	
MI02-05   SUNDRY KIT—special kit includes MI02-01, MI02-02, F56a, plus all hardware required to service/attach handbrake handle and cable—42 pc. kit incl. diagram	4	M102-04	PAWL ROD	<u> </u>	
Service/attach handbrake handle and cable—42 pc. kit incl. diagram	5	M102–08	PAWL	<u> </u>	
7   F94   CLEVIS PIN—with bearing washer and cotter pin	6	M102-05	SUNDRY KIT—special kit includes M102-01, M102-02, F56a, plus all hardware required to		
8 MI23 BRACKET—for mounting brake pipe junction pcs.(welds to housing) 9 MI04–01 METAL PLUG—1/2" wire wheel brake drum adjustment hole A/R 10 P61–02 DUST SEAL FERRULE—3/4" pressed/solid wheel, positions in drum between drum and wheel A/R 11 P61–01 DUST SEAL FERRULE—1/2" ditto A/R 12 P57 RUBBER PLUG—pressed/solid wheel, brake adjustment hole 10/5 13 F117 HEX BOLT—1600 callpers 4 □ 14 MI26 LOCK TAB—for F117 bolts 4 □ 15 BLEEDER—all models BLEEDER BLEED			service/attach handbrake handle and cable—42 pc. kit incl. diagram	I	
9         MI04-01         METAL PLUG—1/2" wire wheel brake drum adjustment hole         A/R           9         MI04-02         METAL PLUG—3/4"—ditto         A/R           10         P61-02         DUST SEAL FERRULE—3/4" pressed/solid wheel, positions in drum between drum and wheel         A/R           11         P61-01         DUST SEAL FERRULE—1/2" ditto         A/R           12         P57         RUBBER PLUG—pressed/solid wheel, brake adjustment hole         10/5           13         F117         HEX BOLT—1600 callpers         4           14         M126         LOCK TAB—6r F117 bolts         4           15         BLEEDER—all models         4/6           16         M122         SPACER SET—for 1600 disc brake dust shields—8 pcs.         4           17         F118         HEX BOLT SET—includes all bolts required to hold caliper halves together plus washers and nuts needed to secure calipers to front end. Does not include M126 lock tabs—20 pc. kit         1           19         M37-19         CLIP—cable to RH battery rack—see M37 clip listing pg. 23         1           20         M102-01         SPRING—cable tension         1           21         RS-3         HANDBRAK & REBUILDING SERVICE—see rebuilding service listing         1           22         M102-09         BUSHING SET—arachet housing	7	F94	CLEVIS PIN—with bearing washer and cotter pin	4	
MI04-02   METAL PLUG—3/4" —ditto	8	MI23	BRACKET—for mounting brake pipe junction pcs.(welds to housing)	<u> </u>	
P6I-02   DUST SEAL FERRULE—3/4" pressed/solid wheel, positions in drum between drum and wheel   A/R       P6I-01   DUST SEAL FERRULE—1/2" ditro   A/R	9	M104-01	METAL PLUG—1/2" wire wheel brake drum adjustment hole	A/R	
11    P6 -01   DUST SEAL FERRULE—I/2" dittot	9	M104-02	METAL PLUG—3/4" —ditto	A/R	
12 P57 RUBBER PLUG—pressed/solid wheel, brake adjustment hole   10/5   13 F117   HEX BOLT—1600 calipers   4	10	P61-02	DUST SEAL FERRULE—3/4" pressed/solid wheel, positions in drum between drum and wheel	A/R	
13 F117		P61-01	DUST SEAL FERRULE—1/2" ditto	A/R	
14   M126	12	P57	RUBBER PLUG—pressed/solid wheel, brake adjustment hole	10/5	
BLEEDER—all models 4/6	13	FII7	HEX BOLT—1600 calipers	4	
1	14	M126	LOCK TAB—for F117 bolts	4	
FITR   HEX BOLT SET—includes all bolts required to hold caliper halves together plus washers and nuts needed to secure calipers to front end. Does not include M126 lock tabs—20 pc. kit   1   1   1   1   1   1   1   1   1	15		BLEEDER—all models	4/6	
secure calipers to front end. Does not include M126 lock tabs—20 pc. kit    1	16	M122	SPACER SET—for 1600 disc brake dust shields—8 pcs.	1	
1	17	FII8	HEX BOLT SET—includes all bolts required to hold caliper halves together plus washers and nuts needed to		
M102-01 SPRING—cable tension  I SPRING—cable tension  I RS-3 HANDBRAKE REBUILDING SERVICE—see rebuilding service listing  I M102-09 BUSHING SET—ratchet housing  I RATCHET HOUSING ASSEMBLY  I HANDLE—rechromed, exchange—see RS3  I M102-10 BUSHING—swivel bracket  I M102-06 PLASTIC GRIP—black, pressed onto handle  I F56a SCREW, SPACER, WASHER, & NUT ASSEMBLY—attaches brake pipe and cable clips to RH battery rack  I M39 STRAP—brake pipe to rear housing, also applicable to MG-T series cars and MGB  I M156 BRACKET/CLIP—cable to rear housing tab			secure calipers to front end. Does not include M126 lock tabs—20 pc. kit	1	
RS-3   HANDBRAKE REBUILDING SERVICE—see rebuilding service listing	19	M37-19	CLIP—cable to RH battery rack—see M37 clip listing pg. 23	1	
M102-09 BUSHING SET—ratchet housing  RATCHET HOUSING ASSEMBLY  HANDLE—rechromed, exchange—see RS3  BUSHING—swivel bracket  M102-10 BUSHING—swivel bracket  M102-06 PLASTIC GRIP—black, pressed onto handle  SCREW, SPACER, WASHER, & NUT ASSEMBLY—attaches brake pipe and cable clips to RH battery rack  P53 PLASTIC FERRULE—tube stems to wheel—nest in 5/8" hole  M39 STRAP—brake pipe to rear housing, also applicable to MG—T series cars and MGB  M156 BRACKET/CLIP—cable to rear housing tab	20	M102-01	SPRING—cable tension	1	
RATCHET HOUSING ASSEMBLY  HANDLE—rechromed, exchange—see RS3  I U  SHING—swivel bracket  BUSHING—swivel bracket  I U  RECHARDLE—rechromed, exchange—see RS3  I U  SHING—swivel bracket  I U  RECHARDLE—rechromed, exchange—see RS3  SUSHING—swivel bracket  I U  RECHARDLE—black, pressed onto handle  RECHARDLE—black, pressed onto handle  SUSHING—swivel bracket  RECHARDLE—black, pressed onto handle  RECHAR	21	RS-3	HANDBRAKE REBUILDING SERVICE—see rebuilding service listing	1	
24     HANDLE—rechromed, exchange—see RS3     I       25     M102–10     BUSHING—swivel bracket     I       26     M102–06     PLASTIC GRIP—black, pressed onto handle     I       27     F56a     SCREW, SPACER, WASHER, & NUT ASSEMBLY—attaches brake pipe and cable clips to RH battery rack     I       28     P53     PLASTIC FERRULE—tube stems to wheel—nest in 5/8" hole     A/R       29     M39     STRAP—brake pipe to rear housing, also applicable to MG–T series cars and MGB     I       30     F24     FASTENER KIT—master cyl. cover plates to body—14 pc. kit     I       31     M156     BRACKET/CLIP—cable to rear housing tab     I	22	M102-09	BUSHING SET—ratchet housing	1	
25       M102–10       BUSHING—swivel bracket       I         26       M102–06       PLASTIC GRIP—black, pressed onto handle       I         27       F56a       SCREW, SPACER, WASHER, & NUT ASSEMBLY—attaches brake pipe and cable clips to RH battery rack       I         28       P53       PLASTIC FERRULE—tube stems to wheel—nest in 5/8" hole       A/R         29       M39       STRAP—brake pipe to rear housing, also applicable to MG–T series cars and MGB       I         30       F24       FASTENER KIT—master cyl. cover plates to body—14 pc. kit       I         31       M156       BRACKET/CLIP—cable to rear housing tab       I	23		RATCHET HOUSING ASSEMBLY	1	
26M102–06PLASTIC GRIP—black, pressed onto handleI27F56aSCREW, SPACER, WASHER, & NUT ASSEMBLY—attaches brake pipe and cable clips to RH battery rackI28P53PLASTIC FERRULE—tube stems to wheel—nest in 5/8" holeA/R29M39STRAP—brake pipe to rear housing, also applicable to MG—T series cars and MGBI30F24FASTENER KIT—master cyl. cover plates to body—14 pc. kitI31M156BRACKET/CLIP—cable to rear housing tabI	24		HANDLE—rechromed, exchange—see RS3	1	
27F56aSCREW, SPACER, WASHER, & NUT ASSEMBLY—attaches brake pipe and cable clips to RH battery rackI28P53PLASTIC FERRULE—tube stems to wheel—nest in 5/8" holeA/R29M39STRAP—brake pipe to rear housing, also applicable to MG-T series cars and MGBI30F24FASTENER KIT—master cyl. cover plates to body—14 pc. kitI31M156BRACKET/CLIP—cable to rear housing tabI	25	M102-10	BUSHING—swivel bracket	1	
28       P53       PLASTIC FERRULE—tube stems to wheel—nest in 5/8" hole       A/R         29       M39       STRAP—brake pipe to rear housing, also applicable to MG-T series cars and MGB       I         30       F24       FASTENER KIT—master cyl. cover plates to body—14 pc. kit       I         31       M156       BRACKET/CLIP—cable to rear housing tab       I	26	M102-06	PLASTIC GRIP—black, pressed onto handle	1	
29 M39 STRAP—brake pipe to rear housing, also applicable to MG-T series cars and MGB  30 F24 FASTENER KIT—master cyl. cover plates to body—14 pc. kit  31 M156 BRACKET/CLIP—cable to rear housing tab	27	F56a	SCREW, SPACER, WASHER, & NUT ASSEMBLY—attaches brake pipe and cable clips to RH battery rack	1	
30 F24 FASTENER KIT—master cyl. cover plates to body—14 pc. kit  31 M156 BRACKET/CLIP—cable to rear housing tab	28	P53	PLASTIC FERRULE—tube stems to wheel—nest in 5/8" hole	A/R	
30 F24 FASTENER KIT—master cyl. cover plates to body—14 pc. kit  31 M156 BRACKET/CLIP—cable to rear housing tab	29	M39	STRAP—brake pipe to rear housing, also applicable to MG-T series cars and MGB	1	
31 M156 BRACKET/CLIP—cable to rear housing tab	30	F24		<u> </u>	
· ·	31	M156		I	
	32	M157	•	I	

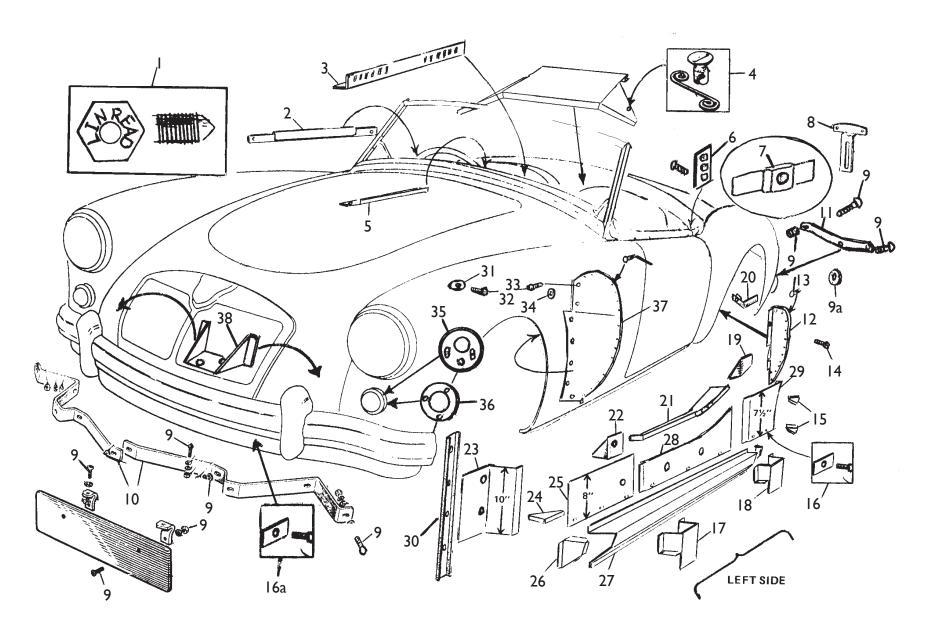
# **ELECTRICAL & INSTRUMENT CONTROL SUNDRIES**



# **ELECTRICAL & INSTRUMENT CONTROL SUNDRIES**

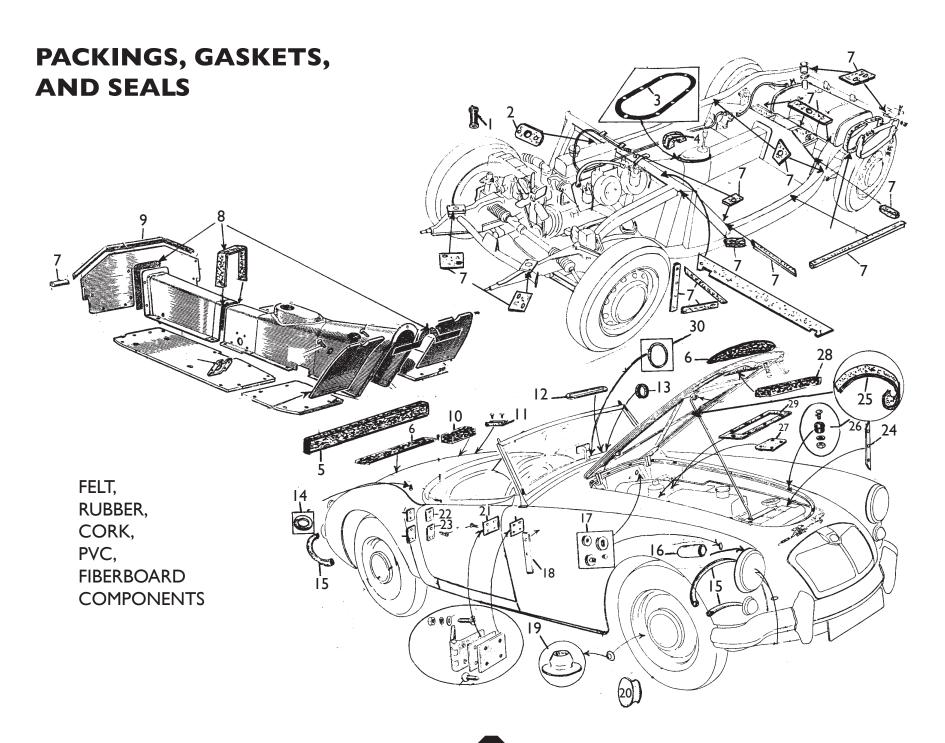
III.#	Part #	Description	Qty. per veh.	
- 1	G21	GROMMET/SLEEVE—lamp wiring to bucket—Included in G2 kit	2	
2	F40	TRIMMER SCREW—"1600" lamp bucket with two screws	4	
3	F5b	FASTENER KIT—headlamp buckets to fenders—24 pcs—services two buckets	I	
4	G5	GROMMET—radiator bulkhead area—included in G2 kit	3	
5	F39c	SWAGE NUT—for 1500 lamp bucket trimmer screws—can also be used on later buckets	6	
6	P58	CAP—seal for swedge nut/trimmer screw	6/4	
7	F39	TRIMMER SCREW & SPRING—early headlamp adjustment—I2 pc. kit services one vehicle	1	
8	F42a	BRACKET—for rim fastening	2	
9	E4	SOCKET & WIRING ASSEMBLY—sealed beam	2	
10	F42	CHROMED SCREW AND RUBBER RETAINER—4 pc. kit	Ī	
11	GI2	GROMMET—high beam switch wiring to shelf—included in G1 kit	i	
12	0.2	FASTENERS—to service switch and bracket—included in F93 kit	i	
13	P72	RUBBER SEAL—wiper wheel box spindles—for 1/4" shafts	2	
14	PIO	RUBBER SEAL SET—for wheel box covers—2pc. set		
15	RS4	CHROMED NUT—rechroming serviceoriginal brass nuts only—exchange. See rebuilding listing	2	
16	GI5		<u>Z</u>	
17	G3	GROMMET—wiper drive cable pipe—included in G1 kit		
		GROMMET/BUFFER—wiper motor mounting—3 pc. kit		
18	E7b	CABLE—between batteries	<u> </u>	
19	F49	SCREW—terminal to battery—4 pc. kit	<u> </u>	
20	P22	PAD—clamp to battery—2 pc. set		
21	MI5	CLAMP/BRACKET—battery hold- down	2	
22	E7c	CABLE—ground	<u> </u>	
23		FASTENERS—for E7c—5/16" hex bolt, lock washer and nut. See fastener listing	I	
24	E7a	CABLE—starter switch to battery	l	
25	E7	LUCAS STYLE TERMINAL/END—for battery cables—2 pos. & 2 neg.	4	
26	M37–11	CLIP—E7a cable to floorboard rail screw—underside		
27	MI6	"J" BOLT SET—with nuts—services two batteries		
28	M62	METAL STRAP—wiring harness to frame (9" long)—also used for horn harness when dual horns are fitted	2/4	
29	M46	DRIVING LAMP BRACKET—with fasteners—chromed brass LH/RH	2	
30	E2	CABLE—ground fuel pump to chassis	2	
31	G23	GROMMET—flap pivot shaft—later heater boxes	2	
32	F108	SCREW—flap pivot shaft	2	
33	P67	RUBBER SEAL—heater box flap—inside 4" tube	I	
34	P42	RUBBER CLIP—fastens misc. cables—4 pc. kit	I	
35	F105	SCREW, SPACER & WASHER KIT—heater control switch and panel to fascia—10 pc. kit		
36	P60	RUBBER ADAPTER—defroster hose to vent—2 pc. kit		
37	P62	FELT KIT—service heater core to box	i	
38	F34a	CLAMP SET—band style—6 pc. set		
39	M37–04	CLIP—heater pipe to intake manifold	2	
40	E9	LUCAS LABEL—for wiring harness—wraps around harness near control box		
41	EII	ID SLEEVE SET—for spark plug cables, BMC 4 cyl—4 pc. kit		
71	EI2	DITTO—BMC 6 cyl—6 pc. kit		
42	E8	LUCAS LABEL—for coil		
43	F116	BRASS HEX NUT—10–32 thread—5/16" face on hex—on distributor and coil	3	
44	E3	CABLE—coil to distributer		
45	EI0			
46	P59	SEPARATOR—for spark plug cables		
		LEATHER SEAL—pipe to gauge, oil pressure	<u> </u>	
47	MII	BRACKET & CLIP ASSY—holds water temp. sensor pipe to side of engine head/bottom water valve bolt—com.(c)49148	<u>!</u>	
48	M75	BRACKET—horn button	<u> </u>	
49	F126	FASTENER KIT—screws with washers and nuts, horn button to bracket. 6 pc. kit—included in F93 kit	<u> </u>	
50	F106	FASTENER KIT—services front extension and horn mounting—66 pc. kit	I	
51	G22 F112	GROMMET—horn cover to body—included in G2 kit FASTENER KIT—generator mounting—17 pc. kit		

# **INNER BODY PANELS & OTHER METAL STAMPINGS**



# **INNER BODY PANELS PANELS & OTHER METAL STAMPINGS**

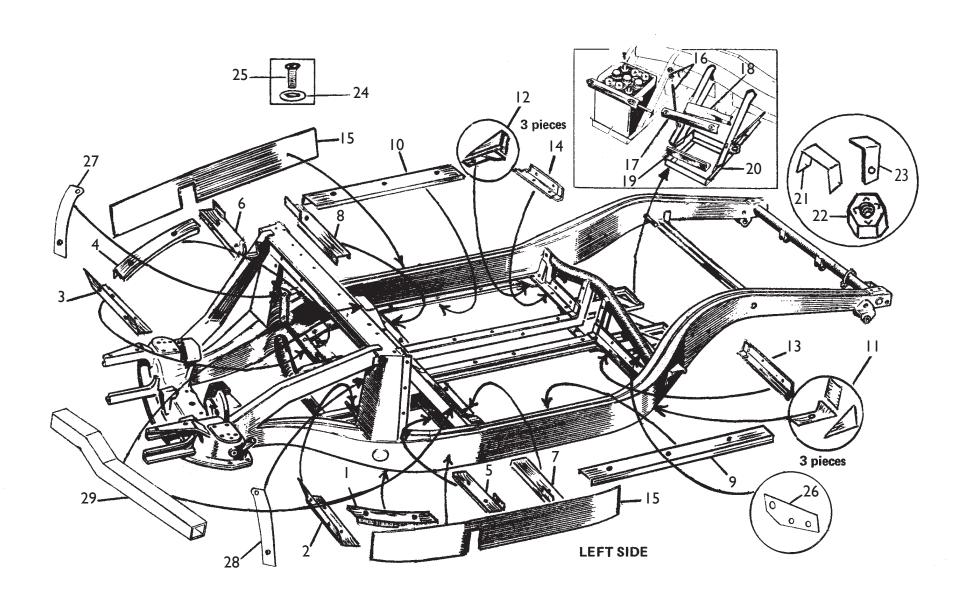
ll.#	Part # F72	Description  HEX HEAD BODY BOLTS—w/cone point—various lengths (see fastener listing F69b for more information)	Qty. per veh. A/R	
2	MI4	STIFFENER—interior door panel, Roadster	2	
3	M48	SLIDE RAIL—seat to floor	4	
	*		<del>1</del>	
-		DZUS FASTENER KIT—4 pcs. battery cover to body	I	
5	MI8	STIFFENER—facia panel to body—2 LH & 2 RH	4	
6	M20	NUT PLATE—repair panel with fasteners—conv. top frame to body sides	2	
	M35	NUT RETAINER—with square nut—10-32 size	40	
	M35a	DITTO—1/4-28 size	24	
7	M35b	DITTO—5/16-24 size	A/R	
	MI2	"T" BRACKET—license lamp		
9	F35	BUMPER FASTENERS—kits and misc. pcs. (see fastener listing page for more information) F35 kit —100 pcs.		
9a	PI3	RUBBER AND FIBRE WASHER KIT—rear license bracket		
10	*	BRACE—front bumper	2	
11	*	BRACE—rear bumper	2	
12	*	SPLASH PANEL—forward of rear wheel—LH & RH	2	
13	F21	SPLIT RIVET KIT—rubber seals to splash plates		
14	FI9	FASTENER KIT—for M13 splash panels—20 pcs.	l l	
15	*	BRACE SET—for rear pillar (striker post)—4 pc. kit services both sides of the car	I	
16	F6a	FASTENER KIT—bottom of fenders to body—38 pcs.	I	
6a	F6b	DITTO—front apron to fenders and body—42 pcs.		
17	*	REPAIR PLATE—front pillar	2	
18	*	DITTO—rear pillar	2	
19	M57	MOUNT—body to frame, rear—LH/RH	2	
20	M55	NUT BRACE—rear fender to splash plate, welds to fender	2	
21	M3	SILL SEALING PLATE—LH/RH	2	
22	M5	MOUNT—body to frame, front	2	
23	M44	REPAIR PLATE—front corner of inner body—LH/RH	2	
24	M36	BRACE STIFFENER—LH/RH—included with M4	2	
25	M4	REPAIR PLATE—front of inner body—cage nuts and fasteners for attachment of front fender bottoms are included as are M36 braces—LH/RH	2	
26	*	END CAP SET—for M8 inner rockers—4pcs., not included with M8s, services 1 pr. of M8s		
	*		2	
27		INNER "ROCKER" PANEL—LH/RH		
28	M2	INNER SILL PANEL—backing for inner and outer "rockers"—LH/RH	<u> </u>	
29	MI	REPAIR PLATE—rear of inner body, cage nuts and fasteners included for attachment of rear fender bottoms—LH/RH	2	
30	M45	CHANNEL STIFFENER—welds to body sides	2	
31	M54	FENDER WASHER—oblong shape	42	
32	F72	HEX HEAD BODY BOLTS—with cone point, see fastener listings for more information		
33	F70	HEX HEAD BOLT—with locking washer fastener kit. See F62 for flat washers, services one pair of splash plates—24 pcs.		
34	F62	FLAT WASHER—1/4"x3/4" O.D—typical 1/4" body washer	A/R	
35	M128	DISHED PLATE—for "1600" front lamp base attachment welds to inside of front fender	2	
36	M69	TAPPING RING—for "1500" front lamp base attachment welds to inside of front fender	2	
37	*	SPLASH PANEL—front fender—LH/RH	2	
38	M125	MOUNT—LH/RH—body to front extension	2	
	F109	FASTENER KIT—rear bumper mounting braces to chassis—14 pc. kit		
	FII4	FASTENER KIT—toeboard support/firewall panel and plates to chassis—39 pc. kit		
	F106	FASTENER KIT—chassis extension to chassis and horn brackets—66 pc. kit		
		Discounts apply to "package" purchases of metal panels. State your needs and price will be quoted.		



# PACKINGS, GASKETS, & SEALS

P50   RJBBER BUFFERN, LEEVE—speedo. cable to firewall plate/toeboard screw	III.#	Part#	Description	Qty. per veh.	
3   P25   SEAL—gearbox tower cover to tunnel	I	P50	RUBBER BUFFER/SLEEVE—speedo. cable to firewall plate/toeboard screw	I	
P56   RUBBER BUFFER—tunnel to frame   2	2	PI2	BLANKING RUBBER & SEAL—steering shaft	2	
S PSS FELT SEAL—back, inside boot floor to body	3	P25	SEAL—gearbox tower cover to tunnel	I	
6 Pl7/II8 FELT PAD SET—bonner and boot lid wood battens to aluminum—2 pc. kit  7 P26 PACKING KIT—body to frame—26 pc. kit  8 P27 FELT KIT—coeboards and drive tunnel—approx. I5' of black felt stripping, installation diagram included  9 P46 RUBBER SEAL—battery cover to wood  10 P20 FELT PADS—Spare tire to boot floor—2 pc. kit  11 P38 FELT CHANNEL—with screws—boot lid release rod  12 P16 FELT SEALS—defroser adapters to body, underside.2 pc. kik  1	4	P56	RUBBER BUFFER—tunnel to frame	2	
PACKING KIT—body to frame—26 pc. kit	5	P55	FELT SEAL—back, inside boot floor to body	I	
P27   FELT KIT—toeboards and drive tunnel—approx. I5' of black felt stripping, installation diagram included	6	P17/18	FELT PAD SET—bonnet and boot lid wood battens to aluminum—2 pc. kit	I	
P46   RUBBER SEAL—battery cover to wood	7	P26	PACKING KIT—body to frame—26 pc. kit	I	
P20	8	P27	FELT KIT—toeboards and drive tunnel—approx. 15' of black felt stripping, installation diagram included	I	
1	9	P46	RUBBER SEAL—battery cover to wood		
P16   FELT SEALS—defroster adapters to body, underside.2 pc.kit	10	P20	FELT PADS—spare tire to boot floor—2 pc. kit		
13   P49   RUBBER WASHER/SEAL—map lamp to fascia	11	P38	FELT CHANNEL—with screws—boot lid release rod		
PS2   FIBRE WASHER—chromed studs to body—protects paint—sold in lots of 10 (not original)   A/R	12	PI6	FELT SEALS—defroster adapters to body, underside.2 pc. kit		
PVCTUBING—kit includes enough tubing to service front and rear lamp wiring—black, non-shrink type	13	P49	RUBBER WASHER/SEAL—map lamp to fascia		
16   P58   CAP—for headlamp adjusting screw "nut"   6/4	14	P52	FIBRE WASHER—chromed studs to body—protects paint—sold in lots of 10 (not original)	A/R	
17   G   GROMMET KIT—heater box shelf area—33 pc. kit, location diagram included   1	15	P39	PVC TUBING—kit includes enough tubing to service front and rear lamp wiring—black, non-shrink type		
GROMMET KIT—wiring harness other than heater box shelf area   9 pc. kit (3 rad. bulkhead, 1 horn, 2 headlamp bucket, 2 rear fender, I license lamp harness)   1	16	P58	CAP—for headlamp adjusting screw "nut"	6/4	
GROMMET KIT—wiring harness other than heater box shelf area   9 pc. kit (3 rad. bulkhead, 1 horn, 2 headlamp bucket, 2 rear fender, I license lamp harness)   1	17	GI	GROMMET KIT—heater box shelf area—33 pc. kit, location diagram included	I	
17   G3   GROMMET KIT—wiper motor mount—3 pc. kit	17	G2	GROMMET KIT—wiring harness other than heater box shelf area		
17   G4   GROMMET KIT—heater box—5 pc. kit   1			9 pc. kit (3 rad. bulkhead, 1 horn, 2 headlamp bucket, 2 rear fender, 1 license lamp harness)	I	
17   G5   GROMMET—roadster door pocket   2	17	G3	GROMMET KIT—wiper motor mount—3 pc. kit	I	
17   G6   COMPLETE GROMMET KIT—includes G1 through G5–52 pcs.   1	17	G4	GROMMET KIT—heater box—5 pc. kit		
18   P7   PACKING/SHIM—front fender to body—2 pc. kit   1   19   P53   FERRULE—tire tube stem to rim—5 pc. kit   1   10   20   P57   PLUG—for pressed/solid wheels brake adj. holes   10/5   21   P4   PAD/SHIM—door hinge—approx. 1/8" thick   A/R   22   P5   PAD/SHIM—coupé striker—approx. 1/8" thick   A/R   23   P6   PAD/SHIM—coupé striker—approx. 1/8" thick   A/R   24   P1   PACKING—radiator to body—2 pc. kit   1   25   P71   FELT PACKING MATERIAL—for MGA body components, positions between inner stiffeners and "skin".   1/4" thick X 1 1/4" wide. Black spongy material will crush as original. Typical door uses 4 1/2"—sold by the foot   A/R   26   P36   BUFFER—bonnet to body—40 pc. kit includes fasteners   1   27   P11   BLANKING RUBBER—heater box shelf, pushrod cars   1   28   P19   FELT SEAL—bonnet to radiator—glues to bonnet directly over radiator   1   29   P8   RUBBER SEAL—heater box to shelf   1   20   20   P48   RUBBER RING SET—for gauges, rim to gauge and gauge to instrument panel (fascia)—16 pc. kit services 4 gauges   1   20   20   20   20   20   20   20	17	G5	GROMMET—roadster door pocket	2	
FERRULE—tire tube stem to rim—5 pc. kit  PFS7 PLUG—for pressed/solid wheels brake adj. holes  PFS7 PLUG—for pressed/solid wheels brake adj. holes  PFS8 PAD/SHIM—door hinge—approx. 1/8" thick  A/R  PAD/SHIM—roadster striker—approx. 1/8" thick  A/R  PAD/SHIM—coupé striker	17	G6	COMPLETE GROMMET KIT—includes G1 through G5–52 pcs.	I	
P57   PLUG—for pressed/solid wheels brake adj. holes   10/5   1	18	P7	PACKING/SHIM—front fender to body—2 pc. kit	I	
21 P4 PAD/SHIM—door hinge—approx. I/8" thick A/R   22 P5 PAD/SHIM—roadster striker—approx. I/8" thick A/R   23 P6 PAD/SHIM—coupé striker—approx. I/8" thick A/R   24 P1 PACKING—radiator to body—2 pc. kit 1   25 P71 FELT PACKING MATERIAL—for MGA body components, positions between inner stiffeners and "skin".   1/4" thick X1 I/4" wide. Black spongy material will crush as original. Typical door uses 4 I/2"—sold by the foot A/R   26 P36 BUFFER—bonnet to body—40 pc. kit includes fasteners I   27 P11 BLANKING RUBBER—heater box shelf, pushrod cars I   28 P19 FELT SEAL—bonnet to radiator—glues to bonnet directly over radiator I   29 P8 RUBBER SEAL—heater box to shelf I   30 P48 RUBBER RING SET—for gauges, rim to gauge and gauge to instrument panel (fascia)—16 pc. kit services 4 gauges I	19	P53	FERRULE—tire tube stem to rim—5 pc. kit	I	
P5 PAD/SHIM—roadster striker—approx. I/8" thick A/R 23 P6 PAD/SHIM—coupé striker—approx. I/8" thick A/R 24 P1 PACKING—radiator to body—2 pc. kit	20	P57	PLUG—for pressed/solid wheels brake adj. holes	10/5	
23P6PAD/SHIM—coupé striker—approx. I/8" thickA/R24P1PACKING—radiator to body—2 pc. kitI25P71FELT PACKING MATERIAL—for MGA body components, positions between inner stiffeners and "skin"	21	P4	PAD/SHIM—door hinge—approx. 1/8" thick	A/R	
24 P1 PACKING—radiator to body—2 pc. kit   25 P71 FELT PACKING MATERIAL—for MGA body components, positions between inner stiffeners and "skin".   1/4" thick X1 1/4" wide. Black spongy material will crush as original. Typical door uses 4 1/2'—sold by the foot A/R   26 P36 BUFFER—bonnet to body—40 pc. kit includes fasteners I   27 P11 BLANKING RUBBER—heater box shelf, pushrod cars I   28 P19 FELT SEAL—bonnet to radiator—glues to bonnet directly over radiator I   29 P8 RUBBER SEAL—heater box to shelf I   30 P48 RUBBER RING SET—for gauges, rim to gauge and gauge to instrument panel (fascia)—16 pc. kit services 4 gauges I	22	P5	PAD/SHIM—roadster striker—approx. 1/8" thick	A/R	
P71 FELT PACKING MATERIAL—for MGA body components, positions between inner stiffeners and "skin".  1/4" thick X1 1/4" wide. Black spongy material will crush as original. Typical door uses 4 1/2'—sold by the foot  A/R  26 P36 BUFFER—bonnet to body—40 pc. kit includes fasteners  1 □  27 P11 BLANKING RUBBER—heater box shelf, pushrod cars  1 □  28 P19 FELT SEAL—bonnet to radiator—glues to bonnet directly over radiator  29 P8 RUBBER SEAL—heater box to shelf  1 □  30 P48 RUBBER RING SET—for gauges, rim to gauge and gauge to instrument panel (fascia)—16 pc. kit services 4 gauges	23	P6	PAD/SHIM—coupé striker—approx. 1/8" thick	A/R	
I/4" thick X I I/4" wide. Black spongy material will crush as original. Typical door uses 4 I/2"—sold by the foot   A/R   26   P36   BUFFER—bonnet to body—40 pc. kit includes fasteners   I   27   P11   BLANKING RUBBER—heater box shelf, pushrod cars   I   28   P19   FELT SEAL—bonnet to radiator—glues to bonnet directly over radiator   I   29   P8   RUBBER SEAL—heater box to shelf   I   30   P48   RUBBER RING SET—for gauges, rim to gauge and gauge to instrument panel (fascia)—16 pc. kit services 4 gauges   I   30   P48   RUBBER RING SET—for gauges, rim to gauge and gauge to instrument panel (fascia)—16 pc. kit services 4 gauges   I   30   P48   RUBBER RING SET—for gauges, rim to gauge and gauge to instrument panel (fascia)—16 pc. kit services 4 gauges   I   30   P48   P	24	PI	PACKING—radiator to body—2 pc. kit	I	
26       P36       BUFFER—bonnet to body—40 pc. kit includes fasteners       I         27       P11       BLANKING RUBBER—heater box shelf, pushrod cars       I         28       P19       FELT SEAL—bonnet to radiator—glues to bonnet directly over radiator       I         29       P8       RUBBER SEAL—heater box to shelf       I         30       P48       RUBBER RING SET—for gauges, rim to gauge and gauge to instrument panel (fascia)—16 pc. kit services 4 gauges       I	25	P71	FELT PACKING MATERIAL—for MGA body components, positions between inner stiffeners and "skin".		
27       P11       BLANKING RUBBER—heater box shelf, pushrod cars       I         28       P19       FELT SEAL—bonnet to radiator—glues to bonnet directly over radiator       I         29       P8       RUBBER SEAL—heater box to shelf       I         30       P48       RUBBER RING SET—for gauges, rim to gauge and gauge to instrument panel (fascia)—16 pc. kit services 4 gauges       I			1/4" thick X1 1/4" wide. Black spongy material will crush as original. Typical door uses 4 1/2'—sold by the foot	A/R	
P19 FELT SEAL—bonnet to radiator—glues to bonnet directly over radiator  29 P8 RUBBER SEAL—heater box to shelf  30 P48 RUBBER RING SET—for gauges, rim to gauge and gauge to instrument panel (fascia)—16 pc. kit services 4 gauges  I □	26	P36	BUFFER—bonnet to body—40 pc. kit includes fasteners		
29 P8 RUBBER SEAL—heater box to shelf  30 P48 RUBBER RING SET—for gauges, rim to gauge and gauge to instrument panel (fascia)—16 pc. kit services 4 gauges  I □	27	PH	BLANKING RUBBER—heater box shelf, pushrod cars	1	
30 P48 RUBBER RING SET—for gauges, rim to gauge and gauge to instrument panel (fascia)—16 pc. kit services 4 gauges	28	PI9	FELT SEAL—bonnet to radiator—glues to bonnet directly over radiator	1	
	29	P8	RUBBER SEAL—heater box to shelf	1	
P82 RUBBER SEAL—boot lid to body. Proper fit and durometer insures an easy shut and open	30	P48	RUBBER RING SET—for gauges, rim to gauge and gauge to instrument panel (fascia)—16 pc. kit services 4 gauges	I	
		P82	RUBBER SEAL—boot lid to body. Proper fit and durometer insures an easy shut and open	I	

# **CHASSIS FRAME & SUNDRIES**



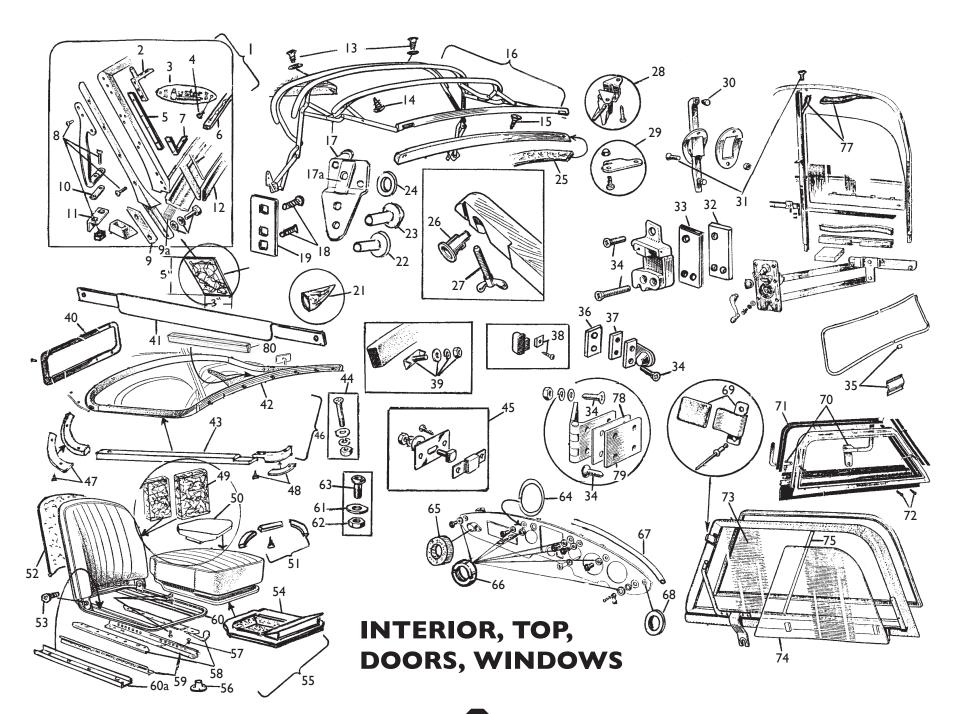
# **CHASSIS FRAME & SUNDRIES**

_III.#	Part #	Description	Qty. per veh.	
I	CFI	CHANNEL—left of front floorboard. LH	l	
2	CF2	CHANNEL—front of front floorboard. LH		
3	CF3	DITTO—RH	l	
4	CF4*	CHANNEL—right of front floorboard. RH	l	
5	CF5	CHANNEL—rear of front floorboard. LH	l	
6	CF6	DITTO—RH	l	
7	CFII	CHANNEL—front of main floorboard. LH	l	
8	CF12	DITTO—RH	l	
9	CF13	CHANNEL—left of main floorboard. LH	l	
10	CF14*	CHANNEL—right of main floorboard. RH	l	
	CF15	CHANNEL & REPAIR SECTIONS—rear corner, main floorboard. LH	l	
12	CF16*	DITTO—RH	l	
13	CF17	CHANNEL—rear of main floorboard. LH	l	
14	CF18	DITTO—RH	l	
15	CF19/20	REPAIR PLATE—weld over relative area inside and outside of frame	4	
16	MI6	"J" BOLT SET WITH NUTS—services two racks	l	
17	MI5	BRACE—to hold down battery	2	
18	P22	PAD—for M15 brace—2pc. kit	l	
19	P21	"L" PAD—battery to rack—4 pc. kit	l	
20	MI7	RACK—for batteries—LH & RH	2	
21	M27	CLIP—hydraulic pipes to frame	10	
22	M26	CLIP—wiring harness to frame	6	
23	FI0	WELD NUT—for floorboard channels (all channels includes weld nuts)	66/67	
24	FI6	COUNTERSINKING WASHER—for floorboards	66/67	
25	FI5	SCREW FOR FLOORBOARDS—I" & I 1/4" lengths		
	F15/16	SCREW & WASHER KIT—floorboards to frame. 134 pc. kit		
26	M124	BRACKET—for attaching intermediate exhaust bracket and ground strap		
27	CF7	CHANNEL—right upright toeboard RH		
28	CF8	CHANNEL—left upright toeboard LH	l	
29	CF21	BOX CROSSMEMBER—between front and rear floorboards, 24" long		
		2 pcs. will span chassis—LH or RH	2	
	CFI00	Kit includes 16 pcs—CF1 through CF18 plus one each CF19/20 (Note: CF7 & CF8 not included)	1	

\*M26 & M27 clips are welded to these channels

FIO weld nuts are attached to all CF channels

Where applicable, please specify LH or RH when ordering



# INTERIOR, TOP, DOORS, WINDOWS

III#	Part #	Description	Qty. per veh.	
2	M64	PEG BRACKET WITH POST—chromed (LH/RH)	2	
3	M71	AUSTER PLATE	I	
4	F77	RIVET—Auster plate to frame	2	
5	M28	TAPPING BAR	2	
6	P37	WOOD BUFFER—inside center, bottom frame channel	I	
7	M29	CORNER TAPPING BAR	2	
8	FI2	FASTENER KIT—all pcs. required to hold frame together and fasten it to body. 74 pc. kit	I	
9	P2	PAD SET—stanchions to body—2 pc. kit	I	
9a	PI4	RUBBER SEAL SET—6" long draught seals—2 pc. set	I	
10	P3	PAD SET—grab handle to body	I	
11	M103	BRACKET—reinforcement/cage nut holder—grab handles—rivets to body	2	
12	P23	GLAZING RUBBER—glass to frame	I	
13	F3	FASTENER KIT—top to rear bow—4 pc. kit	I	
14	F2-01	SCREW—bows to frame side	12	
	F2-02	DITTO—oversize for stripped holes, same head size	A/R	
15	FI	FASTENER KIT—wood bow to frame—10 pc. kit		
17	M127	BRACKET—convertible top frame and hardtop attachment complete with spacer and rivet/washer (LH/RH)	2	
17a	M127-01	BRACE—welds to M127 bracket—these are known to break off	2	
18	F9	FASTENER KIT—top frame sides to body—8 pcs.		
19	M20	NUT PLATE—REPAIR—with cage nuts and screws—top frame sides to body	2	
20	P47	DRAUGHT SEALS—cover windscreen bolt access holes behind "kick" panels—make your own from interior vinyl material (LH/RH)	2	
21	P35	COVERS—for ends of rear top stiffener/bracket—made from top material/vinyl	2	
22	F122-03	RIVET—solid steel flat head—9/16" length, top frame	2	
23	F122-01	RIVET—solid steel truss head—9/16" length, top frame	20	
23	F122-02	DITTO—15/16" length, top frame	4	
24	F122-05	BRASS BEARING WASHER—between moving parts where rivets are positioned	24	
25	P66	RUBBER SEAL/PAD—header bow, under cover—not original but will help provide additional water and draught seal		
26	M30	COPPER SOCKET—top bow ends—supplied in pairs	·	
27	RS-9	WING BOLT—rechroming service—see rebuilding service listing	2	
28	M72a	TOGGLE LATCH BRACKET—as original, chromed, 1600—can be retrofitted to early cars		
29	M72b	STRIKE—top of windscreen frame, chromed, 1600—can be retrofitted to early cars	·	
30	P32	RUBBER PAD—coupé door handle	2	
31	F92	FASTENER KIT—coupé door—65 pc. kit for one door	2	
32	M33	TAPPING PLATE—coupé door striker	2	
33	P6	PACKING/SHIM—coupé striker—approx. I/8" thick	A/R	
34	FI5	SCREW—available in 1" & 1 1/4" lengths	A/R	
34	F84	FASTENER KIT—services strikers and hinges—coupé and roadster—88 pcs.		
35	M38	TRIM JOINER—coupé glass, chromed brass—4 pc. set	·	
36	M32	TAPPING PLATE—roadster striker	2	
37	P5	PACKING/SHIM—roadster striker	A/R	
38	M34	TAPPING PLATE & SCREW—door buffer	2/4	
39	F32	FASTENER UNIT—front cockpit rail to body	6	
40	P33	FIBREBOARD STIFFENER—spare tire cover	ı	
	. 33	Tibritable Titra Spare die Corei		

# INTERIOR, TOP, DOORS, WINDOWS CONT.

III#	Part #	Description	Qty. per veh.	
41	MI4	STIFFENER—roadster interior door panel	2	
42	W3	FRONT COCKPIT RAIL—with metal ends and F32 fasteners—does not include rubber	1	
43	WI	WOOD RAIL—top of door—Use with aluminum front (LH/RH)	2	
44	F31a	FASTENER KIT—rear corner alum. cockpit rail—10 pc. kit services one rail	2	
45	F31b	FASTENER UNIT—8 pc. unit is used on rear rail and door rail	9	
	F3 I	FASTENER KIT—22 pc. kit services one door rail—includes F31b units, plus	2	
	F81	MASTER FASTENER KIT—services all cockpit rails—includes 2 F31a, 2 F31, 5 F31b, and 6 F32	I	
47	P69-01	PACKING STRIP KIT—rear corner alum. rail repair—includes attachment screws—services 2 rails	I	
48	P69-02	DITTO—forward door rail alum. sections	I	
49	P63	CUSHION MATERIAL—for seat backs—rubberized horse hair—4 pc. kit services two seats	I	
50	P65	CUSHIONS—seat bottoms (LH/RH)	2	
51	W6/7	WOOD TACKING BLOCK SET—bottom of back frame	2	
52	P40	FIBREBOARD STIFFENER—seat back—supplied in pairs	2	
53	F50-02	FASTENER KIT—seat backs to bottom frames—6 pc kit—services two seats	I	
54	W5	WOOD & PERF. STEEL BOTTOM ASSEMBLY (LH/RH)	2	
56	F22	"T" NUT—for seat rails and accel. pedal stop	10	
57	F50-03	FASTENER KIT—rails to floorboards, services two seats. 16 pcs.		
57	F50-03c	DITTO—as F50–03 except screws are coarse threaded to fit "T" nuts found in many replacement floorboards	Ī	
58	RS-18	UPPER RAIL REPLATING SERVICE—see rebuilding service listing	<u>.</u>	
59	M48	SLIDE RAIL—seat frames to floor	4	
60	M73	BOTTOM SEAT FRAME—complete (LH/RH)	2	
60a	M77	"U" CHANNEL—for repair of frames—with instructions	4	
61	M40	WASHER —DOUBLE "D" SHAPE—supplied in pairs	İ	
62	F57	NUT—side curtain socket	2	
63	RS-10	SOCKET RECHROMING SERVICE—see rebuilding service listing	<del>_</del>	
64	P41	FIBRE WASHER—ignition switch to panel	I	
65	P49	RUBBER WASHER—map lamp to fascia	·	
66	RS-5	SWITCH NUT RECHROMING SERVICE—see rebuilding service isting		
67	P70	RUBBER PIPING—correct O.D., cover with vinyl—attaches to top of fascia panel	I	
68	M68	CHROMED WASHER—turn signal jewel to fascia	i	
69	SC8	CLASP BRACKET WITH SLEEVE—side curtain frame, prevents blow-out—includes fasteners	2	
70	RS19	BRACKET REPLATING SERVICE—aluminum frames—see rebuilding service listing		
	SCI	FELT KIT—glass runners, factory alum. side curtains—services two	1	
72	SC2	FASTENER KIT—factory alum. side curtains, services two—44 pcs.	i	
73	SC3	GLASS—front stationary—fabric covered side curtains	2	
74	SC4	GLASS—with knobs, rear, sliding—fabric covered side curtains—(LH/RH)	2	
75	SC5	BRACE—welds to side curtain frame—holds SC4 glass	2	
76	F50	FASTENER KIT—upper rails to seat frame—48 pc. kit—services two frames		
	P51	FELT KIT—coupé door, glass runners and latch bar, services two doors		
78	P4	PACKING/SHIM—door hinge—approx. 1/8" thick	A/R	
	M31	TAPPING PLATE—hinge to pillar	4	
80	W2	WOOD STIFFENER/ANGLE GUIDE- glues to back of door panel	2	
		te listings for complete listing of side curtain parts		
	P75A/B	DOOR SEAL SETS— orig. style for one vehicle complete and fully assembled for roadsters and coupes.		
	F/3A/D	Avail. in six colors—light red, black, dark red, gray, tan, and medium blue.	1	
	P82		l I	
	P82	RUBBER SEAL—boot lid to body. Proper fit and durometer insures an easy shut and open	l	

# **METAL LOOP CLIPS**—MGA APPLICATIONS NOTED

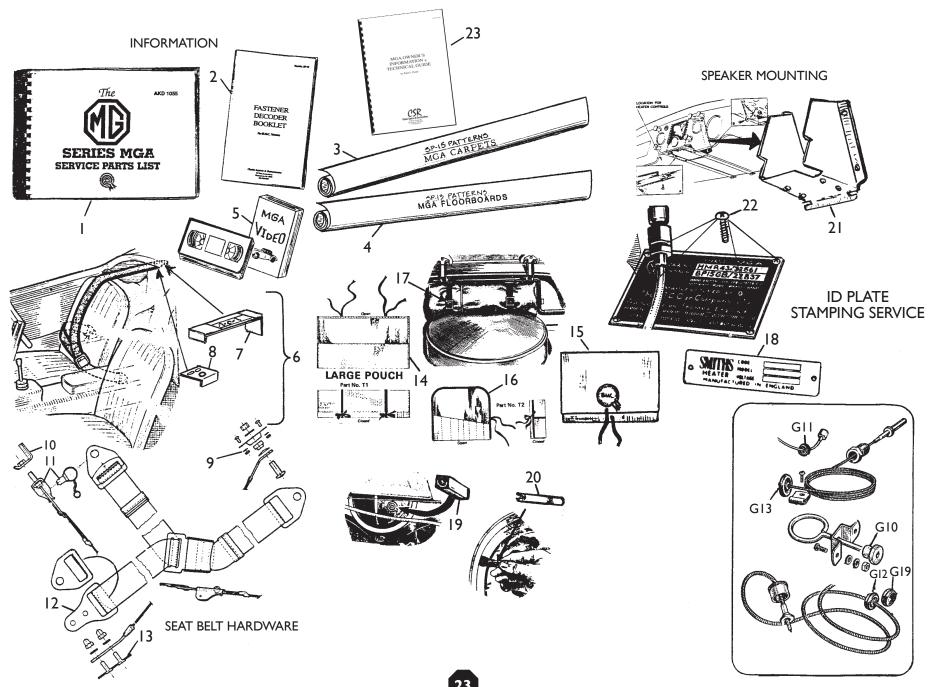
Part #	Description	Qty. per veh.	
M37-01	Loop size=3/16" Screw hole size=7/32"—Clip to fasten wires to heater switch control lever assembly	1	
M37-02	Loop size=5/16" Screw hole size=15/32"—Clip to fasten fuel pipe to rear shock mount bolt	1	
M37-03	Loop size=3/16"x2 Screw hole size=11/32"—Clip(double pipe style) to hold overflow pipes—carb. to side of engine		
	produced from brass as original	<u> </u>	
M37-04	Loop size=1/2" Screw hole size=13/32"—Clip to fasten heater (water) pipe to top of intake manifold	2	
M37-05	Loop size=1/8" Screw hole size=13/32"—Clip to fasten vacuum pipe to rear of head	1	
M37-06	Loop size=1/2" Screw hole size=9/32"—Clip to house rubber buffer (CSR part no. P50) and fasten speedometer cable	1	
M37-07	Loop size=3/16" Screw hole size=7/32"—Brake pipe to RH battery rack, therm. pipe to body	4	
<b>*</b> M37-08	Loop size=1/4" Screw hole size=9/32"—Clutch pipe attachment—alternate to early style half clip	2	
M37-09	Loop size=1/4" Screw hole size=11/32"—Clutch pipe attachment—forward of master cylinder	1	
M37-10	Loop size=3/8" Screw hole size=7/32"—Wiring harness forward,upper area of bonnet latch bulkhead	3	
M37-11	Loop size=1/2" Screw hole size=9/32"—Neg. battery cable to extra long floorboard screw—rear of RH main floorboard	1	
M37-12	Loop size=1/4" Screw hole size=7/32"—Wiring harness to clips—RH, rear chassis, wheel arch area	2	
M37-13	Loop size=1/2" Screw hole size=11/32"—Wiring harness to wing bolts—inside engine bay area—RH side.		
	Headlamp/ parking lamp cables to wing bolts—bottom, front of wings	4	
<b>*</b> M37-14	Loop size=5/16" Screw hole size=11/32"—Fuel pipe to heater box shelf/bulkhead area, later style. Alternate to early style half clip	2	
M37-15	Loop size=3/16" Screw hole size=11/32"—Choke cable and brake pipe to master cylinder area,		
	brake pipe to rear ("pumpkin"), license lamp wiring to license mounting bracket	4	
M37-16	Loop size=5//8" Screw hole size=11/32"—Main harness to heater box shelf/bulkhead—RH side	1	
M37-17	Loop size=5/8" Screw hole size=7/32"—Main harness to "firewall" inside engine bay	2	
M37-18	Loop size=1/8" Screw hole size=7/32"—Oil gauge pipe to heater box shelf and firewall	2	
M37-19	Loop size=5/16" Screw hole size=7/32"—Dipper switch wiring, emergency brake cable to RH battery rack	2	
M37-20	Loop size=3/16" Screw hole size=9/32"—Brake pipe to toeboard plate	I	
M37-21	Loop size=3/8"x2 Screw hole size=7/32"—Battery cable and harness to RH underside of chassis	6	

<sup>\*</sup>Also available in "Half" Style—see separate listing

# **ADDITIONAL CLIPS**

Part. No.	Loop size	Hole size	Part. No .	Loop size	Hole size	
M37-22	1/2"	7/32"	M37-28	7/16"	13/32"	
M37-23	Ι"	11/32"	M37-29	1/4"	11/32"	
M37-24	5/8"	9/32"	M37-30	9/16"	11/32"	
M37-25	1/4"	13/32"	M37-31	5/8"	13/32"	
M37-26	3/8"	11/32"	Can assessed listing for	م نصطان خام المصطاحة منامحة		
M37-27	7/8"	9/32"		r individual and kit prices. Hication Clips, Clamps & Special Fitt	tings for British Cars.	

# **SPECIAL FITTINGS & SUNDRIES**



# **SPECIAL FITTINGS & SUNDRIES**

III.#	Part#	Description	Qty. per veh.	
I	SP-11	FACTORY PARTS MANUAL—I 500 reprint in spiral binder		
I	SP-16	FACTORY PARTS MANUAL—1600 ditto		
2	SP-12	FACTORY FASTENER DECODER BOOKLET—a reprint of a factory pamphlet which decodes BMC fastener part nos.		
3	SP-15	CARPET BLUEPRINTS—full size, detailed patterns includes shapes of all carpet sections for roadster and coupé plus underfelt pieces		
4	SP-13	FLOORBOARD BLUEPRINTS—fullsize, detailed patterns of all 7 pcs. for 1500 and 1600 cars		
5	SP-17	MGA VIDEO—collection of MGA related 16mm films produced and directed by Todd Clarke;		
		entertainment and educational value—approx. 2 hrs.		
6	M70	SEAT BELT MOUNTING BRACKETS & HARDWARE—supplied individually and in kits, belts not included. Kits service two seats		
		and include installation instructions. These pcs. are applicable to many BMC produced vehicles.		
6	M70a	MOUNTING KIT, ROADSTER—3 point belts	1	
6	M70b	MOUNTING KIT,COUPÉ—ditto	1	
6	M70c	MOUNTING KIT, MK II—ditto	1	
7	M70-08	TONNEAU BRACKET & HARDWARE—roadster	2	
8	M70-09	MK II TONNEAU ADAPTER BRACKET—double hole to single point mounting	2	
9	M70-02	CIRCULAR BRACKET—with fasteners—tunnel, all MGAs	2	
10	M70-10	"U" BRACKET—attaches to frame sides—all MGAs (LH/RH)	2	
	M70-01	QUICK RELEASE BRACKET—attach to M70–10 bracket	2	
12	M70-04	ELONGATED BRACKET—BMC style upper bracket, sewn to belt webbing—can be retrofitted to new belts	2	
13	M70-06	DOUBLE STUD PLATE BRACKET—coupé—mounts to wheel arch	2	
	M70-03	BOLT ASSEMBLY—for mounting single point belt end-hardened 7/16" hex bolt with washers and nuts	A/R	
	M70-05	TAPPING PLATE—two 5/16–24 tapped holes—1-3/16" apart—typical BMC- Austin Healey, etc.	A/R	
	M70-07	TAPPING PLATE—two 5/16–24 tapped holes—2" apart—typical BMC-Austin Healey, etc.	A/R	
14	TI*	TOOL POUCH—large	1	
15	T8	MANUAL POUCH—for holding literature, etc. A CSR accessory	1	
16	T2*	TOOL POUCH—small for holding hand tools	1	
17	T3*	STRAP ASSEMBLY—tool rolls to boot wall—supplied in pairs	1	
18	RS-13	ID PLATE STAMPING—chassis and heater ID plates—see rebuilding service listing		
19	T7	TOOL—for removing rear axle plug and some trans. plugs	1	
20	T5	TOOL—tire valve removal	1	
21	P68	SPEAKER MOUNT—with fasteners, as original—speaker not included	l	
22	F4a	FASTENER KIT—chassis and patent plates to body—18 pcs.	I	
23	SP20	BOOK BY TODD CLARKE—MGA Owner's Information & Technical Guide. Over 40 pages of extremely helpful text and diagrams.		
		Written for the MGA enthusiast. Supplied spiral bound.		
	*T4	POUCH AND STRAP KIT	1	

# **GROMMETS**

GROMMETS—INDIVIDUAL (most are supplied in kits as detailed in "PACKINGS, GASKETS, AND SEALS")

Part #	MGA Application	Panel Hole Size	e I.D.	
G5	Roadster Door Pockets/Radiator bulkhead	l"	11/16"	
GI0	Bonnet/boot lid release rods	3/8"	1/4"	
GII	Oil gauge pipe	1/2"	1/8"	
GI2	Speedo/Tach cables & dip switch/rear lamp harness	5/8"	11/32"	
GI3	Temp gauge cap. tube	Ι"	1/8"	
GI4	Main wiring harness	I-3/8"	1/2"	
GI5	Wiper motor drive	1-1/4"	1/4"	
GI6	1/4" blanking plug	1/4"	_	
GI7	3/16" blanking plug	3/16"		
GI8	1/2" blanking plug	1/2"		
GI9	5/8" blanking plug	5/8"		
G20	3/8" blanking plug	3/8"		
G21	Headlamp bucket wiring	1/2"	11/32"	
G22	Cover to body—horn wiring	9/16"	9/32"	
G23	Heater Box 4" flap shaft—later MGAs	3/8"	3/16"	
G24	Choke/Starter cables	5/8"	3/16"	
G25	Washer bottle feed tube—windscreen	3/8"	3/16"	
G26	Heater box water pipes	3/4"	9/16"	
G27	Heater motor mounting buffers—sold as three set	3/8"	1/4"	

# **FASTENERS**

This listing includes an extensive line of authentic fasteners to service your MGA. *Fastener* denotes screws, washers, nuts, bolts, etc. In most cases an individual fastener or fastener kit is prefixed "F", however there are a few pieces which are prefixed "M". This listing is divided into several categories to help you locate the fastener you are in need of. Discounts are offered when virtually all kits that apply to your vehicle are purchased at one time. See our price sheets and flyers or ask us for details.

FASTENER KITS: include all pieces needed to fasten a particular item. Number indicates the amount of pieces in a kit. For example: F4—Rubber buffers to bonnet surround... 30. There are 10 screws, 10 locking washers, and 10 hex nuts in each F4 kit and this is what is required to fasten 10 rubber buffers. Kits are supplied packaged and labeled. Fasteners are supplied plated and we make every effort to match the finish of the original. Unless otherwise specified, kits service one vehicle. See *Master Kits* for comprehensive assortments of smaller kits. In some cases master kits come with installation guides.

INDIVIDUAL PIECES: certain fasteners are supplied on a piecemeal basis. If you don't see what you are looking for, *please send a S.A.S.E.* along with your request and I will state availability and price.

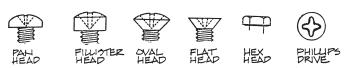
NOTE: It is recommended that all fixed nuts (those nuts which are permanently fastened to body sections) be thoroughly cleaned and chased with a thread tap whenever possible. This process will insure easy installation of fresh machine screws. The most common sizes found on the MGA are: 10/32, 1/4-28, 5/16-24, and 3/8-24. There are some BSF/Whitworth threaded fittings and fasteners on the MGA. These pieces are found on gauges, brake parts, fuel components, and a few body/trim related parts. Taps and dies are available, although you may have to search a bit harder to find them


When measuring screw and bolt lengths, the length of a pan, fillister, and hex headed fastener is measured from beneath the head to the end of the thread. The length of a recessed head (oval and flat) is measured from the top of the recess to the end of the thread. The length added by a cone point is not figured into the overall length. Other details concerning fasteners can be found in the factory workshop manual, factory parts manual, and CSR publications, including SP-12 Factory Fastener Decoder Booklet and SP-20 MGA Owner's Information and Technical Guide by Todd Clarke.

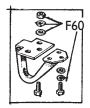
### THE IMPORTANCE OF THE LOCKWASHER

Spring washers are used in the assembly of components which are likely to be subject to vibration in use. Their principle function is to compensate for developed looseness and loss of tension between components.

The initial tension in a bolt or screw is gradually reduced either by stretching of the bolt or by the wearing down of the contact surfaces (either by breakdown of rust, scale, paint, etc. on the surface or by abrasion of the actual surface). The use of a spring washer under the nut or bolt head exerts a continual axial force and acts as a take-up device to prevent the tightening pressure diminishing to the point where the nut or bolt can rotate easily.

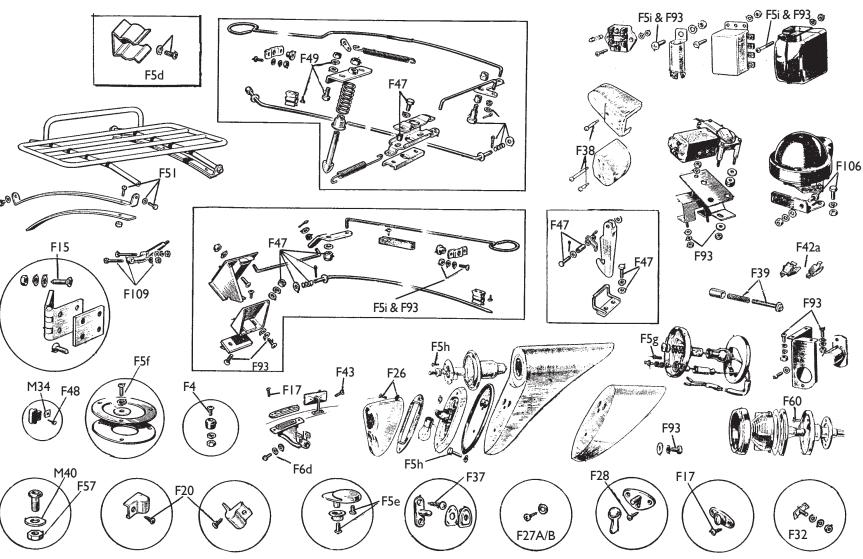






# **FASTENERS**

Supplied individually and in kits see the following pages for pcs. noted on this page plus many more not shown



# **BODY/CHASSIS FASTENERS—KITS AND INDIVIDUAL**

Convertible to gow rood born to frame members	Part #	Description	Pcs. in kit	Qty/veh.	
F2-02   Ditto—oversize for stripped holes	FI	Convertible top wood bow to frame	10	<u> </u>	
F.4 (F-4a)   Rubber buffers to bonnet surround (F4a bit services chasts if and patern plates—II pieces)   30	F2-01	Convertible top bows to side frame members		12	
Pantbinding head, phillips, machine screw. As supplied in FS kits. State length: I/4", 3/8", 1/2", 5/8", 3/4", 1", and 1 1/4"   1	F2-02	Ditto—oversize for stripped holes		A/R	
FS	F-4 (F-4a)	Rubber buffers to bonnet surround (F4a kit services chassis # and patent plates—18 pieces)	30	1	
FSD   Headlamp buckets to fenders   18	F-5	Pan/binding head, phillips, machine screw. As supplied in F5 kits. State length: 1/4", 3/8", 1/2", 5/8", 3/4", 1", and 1 1/4"		<u> </u>	
FSC   Side harness and battery cable double loopclips to chassis frame brackets   18	F5a	Heater box to body	14	1	
F5d	F5b	Headlamp buckets to fenders	24	1	
F5e   Chromed retainers to body tonneau (corn. top rear bar)	F5c	Side harness and battery cable double loopclips to chassis frame brackets	18	1	
F5   Petrol filler neck gatket retainer to boot foot	F5d	Hand crank clips to boot wall	6	1	
FSg 1600   Front parking lamp body to fender   8   1	F5e	Chromed retainers to body tonneau (conv. top rear bar)	8	1	
FSh   1500   Tail lamp bodies to plinths (adapters)   8	F5f	Petrol filler neck gasket retainer to boot foot	9	1	
F5h 1600 Tail lamp bodies to plinths 12 1	F5g 1600	Front parking lamp body to fender	8	1	
F5h Mk.II   Tail lamp bodies to plinths   12   1	F5h 1500	Tail lamp bodies to plinths (adapters)	8	1	
Fig. Engine compartment. All pieces needed to fasten electrical equipment, loop clips, I.D. plates, etc. F4a & F5a are included. Services all models F5] Latch assembly to door. Roadster F5] Latch assembly to door. Roadster F5] Latch assembly to door. Roadster F5] Fascia panel stiffeners to body and fascia 24 1 1 F5m Gearbox tower cover to tunnel F5n Accelerator cable guide plate to firewall panel F5n Accelerator cable guide plate to firewall panel F6 1 0-32 Hex head machine screw as in F6 kits—5/8" length F6 10-32 Hex head machine screw as in F6 kits—5/8" length F6 Bottom of fenders to body F6 Bottom of fenders to body F6 Bonnet/boot lid hinges to body. Services 2 hinges F6 Bonnet/boot lid hinges to body. Services 2 hinges F6 Bonnet/boot lid hinges to body. Services 2 hinges F6 Bottom of fenders to many additional 35 pcs. for bonnet safety catch, boot lid striker, defroster went adapters, etc. Includes all 10-32 hex head screws F6 Bottom of fenders of #10 screws—F5 & F6 Regular & heavy duty available. Please specify F7 Bottom washer for #10 screws—F5 & F6 Regular & heavy duty available. Please specify F7 Bottom washer for #10 screws—F5 & F6 Regular & heavy duty available. Please specify F7 Bottom washer for #10 screws—F5 & F6 Regular & heavy duty available. Please specify F7 Bottom washer for #10 screws—F5 & F6 Regular & heavy duty available. Please specify F7 Bottom washer for #10 screws—F5 & F6 Regular & heavy duty available. Please specify F7 Bottom washer for #10 screws—F5 & F6 Regular & heavy duty available. Please specify F7 Bottom washer for #10 screws—F5 & F6 Regular & heavy duty available. Please specify F7 Bottom washer for #10 screws—F5 & F6 Regular & heavy duty available. Please specify F7 Bottom washer for #10 screws—F5 & F6 Regular & heavy duty available. Please specify F7 Bottom washer for #10 screws—F5 & F6 Regular & heavy duty available. Please specify F7 Bottom washer for #10 screws—F5 & F6 Regular & F6 &	F5h 1600	Tail lamp bodies to plinths	14	1	
F4a & F5a are included. Services all models 96 1	F5h Mk.II	Tail lamp bodies to plinths	12	1	
F5	F5i	Engine compartment. All pieces needed to fasten electrical equipment, loop clips, I.D. plates, etc.			
FSL Fascia panel stiffeners to body and fascia 24 1		F4a & F5a are included. Services all models	96	1	
F5m Gearbox tower cover to tunnel	F5j	Latch assembly to door. Roadster	32	1	
F5n Accelerator cable guide plate to firewall panel 6 1	F5L	Fascia panel stiffeners to body and fascia	24	1	
F5p         Fascia panel to tonneau ledge/body         9         1           F6         10-32 Hex head machine screw as in F6 kits—5/8" length         —         61           F6a         Bottom of fenders to body         38         1           F6b         Front apron to body and bottom of front fenders         42         1           F6c         Bonnet/boot lid hinges to body. Services 2 hinges         38         2           F6d         MASTER KIT. Includes F6a, F6b, and two F6c plus an additional 35 pcs. for bonnet safety catch, boot lid striker, defroster vent adapters, etc. Includes all 10-32 hex head screws         191         1           F7a         Locking washer for #10 screws—F5 & F6 Regular & heavy duty available. Please specify         —         —           F7b         Rectangular washer sa supplied in F6a & F6b kits         —         18         —           F7c         Round washer for #10 screw—F5 & F6. I/2" O.D.         —         —         —           F8         Hex nut for #10 screw—F5 & F6.         —         —         —           F9         Conv. top frame sides to body (behind seats)         8         1         —           F10         Weld nut as supplied on floorboard channels, drive tunnel, and toeboard plate.         —         67         —           F11         Aluminum plates to frame. Front sid	F5m	Gearbox tower cover to tunnel	16	1	
F6   10-32 Hex head machine screw as in F6 kits—5/8" length   —     61	F5n	Accelerator cable guide plate to firewall panel	6	1	
F6a   Bottom of fenders to body   38   1	F5 <sub>P</sub>	Fascia panel to tonneau ledge/body	9	1	
For ta pron to body and bottom of front fenders  For Bonnet/boot lid hinges to body. Services 2 hinges  Bonnet/boot lid hinges to body. Services 2 hinges  MASTER KIT. Includes F6a, F6b, and two F6c plus an additional 35 pcs. for bonnet safety catch, boot lid striker, defroster vent adapters, etc. Includes all 10-32 hex head screws  F7a Locking washer for #10 screws—F5 & F6 Regular & heavy duty available. Please specify  F7b Rectangular washer as supplied in F6a & F6b kits  F7c Round washer for #10 screw—F5 & F6. I/2" O.D.  F8 Hex nut for #10 screw—F5 & F6. I/2" O.D.  F9 Conv. top frame sides to body (behind seats)  F10 Weld nut as supplied on floorboard channels, drive tunnel, and toeboard plate.  F11 Aluminum plates to frame. Front sides under body  F12 Complete windscreen rebuilding kit. All pcs. needed to fasten frame together and position to body  F13 Square nut. Size 10/32 to fit box style retainers (M35)  F14 Square nut. Size 1/4-28 to fit box style retainers (M35a)  F15 Square nut. Size 1/4-28 to fit box style retainers (M35a)  F16 (5/16") Square nut. Size 5/16-24  F17 Square nut. Size 5/16-24	F6	10-32 Hex head machine screw as in F6 kits—5/8" length		61	
Bonnet/boot lid hinges to body. Services 2 hinges  8 8 2   F6d MASTER KIT. Includes F6a, F6b, and two F6c plus an additional 35 pcs. for bonnet safety catch, boot lid striker, defroster vent adapters, etc. Includes all 10-32 hex head screws  F7a Locking washer for #10 screws—F5 & F6 Regular & heavy duty available. Please specify  F7b Rectangular washer as supplied in F6a & F6b kits  F7c Round washer for #10 screw—F5 & F6. I/2" O.D.  F8 Hex nut for #10 screw—F5 & F6.  F9 Conv. top frame sides to body (behind seats)  F10 Weld nut as supplied on floorboard channels, drive tunnel, and toeboard plate.  F11 Aluminum plates to frame. Front sides under body  F12 Complete windscreen rebuilding kit. All pcs. needed to fasten frame together and position to body  F13 Square nut. Size 10/32 to fit box style retainers (M35a)  F14 Square nut. Size 1/4-28 to fit box style retainers (M35a)  F15 Square nut. Size 1/4-28 to fit box style retainers (M35a)  F16 (5/16") Square nut. Size 5/16-24	F6a		38	1	
MASTER KIT. Includes F6a, F6b, and two F6c plus an additional 35 pcs. for bonnet safety catch, boot lid striker, defroster vent adapters, etc. Includes all 10-32 hex head screws  F7a Locking washer for #10 screws—F5 & F6 Regular & heavy duty available. Please specify  F7b Rectangular washer as supplied in F6a & F6b kits  F7c Round washer for #10 screw—F5 & F6. I/2" O.D.  F8 Hex nut for #10 screw—F5 & F6  F9 Conv. top frame sides to body (behind seats)  F10 Weld nut as supplied on floorboard channels, drive tunnel, and toeboard plate.  F11 Aluminum plates to frame. Front sides under body  F12 Complete windscreen rebuilding kit. All pcs. needed to fasten frame together and position to body  F13 Square nut. Size 10/32 to fit box style retainers (M35a)  F14 Square nut. Size 1/4-28 to fit box style retainers (M35a)  F15 (5/16") Square nut. Size 5/16-24  F16 Square nut. Size 5/16-24  F17 Square nut. Size 5/16-24	F6b	Front apron to body and bottom of front fenders	42	1	
Ilid striker, defroster vent adapters, etc. Includes all 10-32 hex head screws 191 1   F7a Locking washer for #10 screws—F5 & F6 Regular & heavy duty available. Please specify — —   F7b Rectangular washer as supplied in F6a & F6b kits — 18   F7c Round washer for #10 screw—F5 & F6. 1/2" O.D. — —   F8 Hex nut for #10 screw—F5 & F6 — —   F9 Conv. top frame sides to body (behind seats) 8 I   F10 Weld nut as supplied on floorboard channels, drive tunnel, and toeboard plate. — 67   F11 Aluminum plates to frame. Front sides under body 26 I   F12 Complete windscreen rebuilding kit.All pcs. needed to fasten frame together and position to body 74 I   F13 Square nut. Size 10/32 to fit box style retainers (M35) — —   F14 Square nut. Size 1/4-28 to fit box style retainers (M35a) — —   F14 Square nut. Size 1/4-28 to fit box style retainers (M35a) — —   F14 (S/16") Square nut. Size 5/16-24 — —	F6c	Bonnet/boot lid hinges to body. Services 2 hinges	38	2	
Locking washer for #10 screws—F5 & F6 Regular & heavy duty available. Please specify   -   -   18	F6d	MASTER KIT. Includes F6a, F6b, and two F6c plus an additional 35 pcs. for bonnet safety catch, boot			
Rectangular washer as supplied in F6a & F6b kits ————————————————————————————————————		lid striker, defroster vent adapters, etc. Includes all 10-32 hex head screws	191	1	
F7c Round washer for #10 screw—F5 & F6. 1/2" O.D.  F8 Hex nut for #10 screw—F5 & F6  F9 Conv. top frame sides to body (behind seats)  F10 Weld nut as supplied on floorboard channels, drive tunnel, and toeboard plate.  F11 Aluminum plates to frame. Front sides under body  F12 Complete windscreen rebuilding kit. All pcs. needed to fasten frame together and position to body  F13 Square nut. Size 10/32 to fit box style retainers (M35)  F14 Square nut. Size 1/4-28 to fit box style retainers (M35a)  F15 Square nut. Size 5/16-24	F7a	Locking washer for #10 screws—F5 & F6 Regular & heavy duty available. Please specify	_	_	
F8Hex nut for #10 screw—F5 & F6———F9Conv. top frame sides to body (behind seats)8IF10Weld nut as supplied on floorboard channels, drive tunnel, and toeboard plate.—67F11Aluminum plates to frame. Front sides under body26IF12Complete windscreen rebuilding kit. All pcs. needed to fasten frame together and position to body74IF13Square nut. Size 10/32 to fit box style retainers (M35)——F14Square nut. Size 1/4-28 to fit box style retainers (M35a)——F14(5/16") Square nut. Size 5/16-24——	F7b	Rectangular washer as supplied in F6a & F6b kits		18	
F9 Conv. top frame sides to body (behind seats)  F10 Weld nut as supplied on floorboard channels, drive tunnel, and toeboard plate.  F11 Aluminum plates to frame. Front sides under body  F12 Complete windscreen rebuilding kit. All pcs. needed to fasten frame together and position to body  F13 Square nut. Size 10/32 to fit box style retainers (M35)  F14 Square nut. Size 1/4-28 to fit box style retainers (M35a)  F15 Square nut. Size 1/4-28 to fit box style retainers (M35a)  F16 (5/16") Square nut. Size 5/16-24	F7c	Round washer for #10 screw—F5 & F6. 1/2" O.D.	_	_	
F10 Weld nut as supplied on floorboard channels, drive tunnel, and toeboard plate.  F11 Aluminum plates to frame. Front sides under body  F12 Complete windscreen rebuilding kit. All pcs. needed to fasten frame together and position to body  F13 Square nut. Size 10/32 to fit box style retainers (M35)  F14 Square nut. Size 1/4-28 to fit box style retainers (M35a)  F15 Square nut. Size 1/4-28 to fit box style retainers (M35a)  F16 (5/16") Square nut. Size 5/16-24	F8	Hex nut for #10 screw—F5 & F6	_	_	
FII Aluminum plates to frame. Front sides under body  FI2 Complete windscreen rebuilding kit. All pcs. needed to fasten frame together and position to body  FI3 Square nut. Size 10/32 to fit box style retainers (M35)  FI4 Square nut. Size 1/4-28 to fit box style retainers (M35a)  FI4 (5/16") Square nut. Size 5/16-24	F9	Conv. top frame sides to body (behind seats)	8	1	
F12 Complete windscreen rebuilding kit.All pcs. needed to fasten frame together and position to body  F13 Square nut. Size 10/32 to fit box style retainers (M35)  F14 Square nut. Size 1/4-28 to fit box style retainers (M35a)  F15 Square nut. Size 1/4-28 to fit box style retainers (M35a)  F16 (5/16") Square nut. Size 5/16-24	FIO	Weld nut as supplied on floorboard channels, drive tunnel, and toeboard plate.	_	67	
F13         Square nut. Size 10/32 to fit box style retainers (M35)         —         —         —           F14         Square nut. Size 1/4-28 to fit box style retainers (M35a)         —         —         —           F14         (5/16") Square nut. Size 5/16-24         —         —         —	FII	Aluminum plates to frame. Front sides under body	26	1	
F14       Square nut. Size 1/4-28 to fit box style retainers (M35a)       —       —         F14       (5/16") Square nut. Size 5/16-24       —       —	FI2	Complete windscreen rebuilding kit. All pcs. needed to fasten frame together and position to body	74	1	
F14 (5/16") Square nut. Size 5/16-24 — —	FI3	Square nut. Size 10/32 to fit box style retainers (M35)	_	_	
	FI4	Square nut. Size 1/4-28 to fit box style retainers (M35a)		_	
F6 10-32 hex head screws (5/16" face on hex) also available in 1/2", 9/16", & 3/4" lengths	FI4	(5/16") Square nut. Size 5/16-24	_	_	
	F6	10-32 hex head screws (5/16" face on hex) also available in 1/2", 9/16", & 3/4" lengths			

# **BODY/CHASSIS FASTENERS—KITS AND INDIVIDUAL CONT.**

Part #	Description	Pcs. in kit	Qty/veh.	
FI5	Screw for hinges, striker plate, and floorboards: 1", 1-1/8", 1-1/4", 1-3/4"			
FI6	Countersinking washer for floorboards		67	
F15/16	Floorboards to frame	134	I	
FI9	Rear fender forward splash plates to body	20	I	
F21	Rubber seals to splash plates—front & rear	56	I	
F22	"T" nuts for seat rails and accelerator pedal stop to floorboards	10	I	
F23				
F30				
F33				
F35	MASTER KIT. Front and rear bumper to frame. Includes all pcs. needed to fasten units together and position to car			
	F18, F13, & all chromed bolts included	109	1	
F35b	Chromed bumper bolt. Position behind front overriders.: 1" length.	_	2	
F35c	Chromed bumper bolt. Position on end and center of front bumper and on ends of rear bumper. I-1/8"	_	5	
F35d	Chromed bumper bolt. Position on center of rear bumper. 2"	_	2	
F43	Dash mirror to body	2	I	
F47	Bonnet & boot lid release rods and prop assemblies Includes all springs except for safety catch spring	_	I	
F48	Striker pillar face plates to pillars and top of outer sill. Includes screws for buffer tapping plates. Fixed nuts in side of pilla			
	must be chased with 10-32 tap. (sheet metal screws can be substituted for pillar attachment machine screws—some repro			
	pillars do not come with boxed nuts—please specify)	14	1	
F50	Adjustment slides to seat frame channels	48	I	
F50-01	Seat frame and slide/channel assemblies. Includes both fine and coarse F50-03	88	I	
F50-02	Seat backs to bottom frame. (Installation tip—chase the threaded area of the back frame with a 5/16-24 thread tap			
	The flat washer acts as a bearing and should be installed between the back and bottom frames—grease this area.)	16	1	
F50-03	Adjustment rails to floor. Available in fine and coarse threads. (Original were fine threaded for "T" nuts in floor.) Please specify thread.	16	I	
F5 I	Factory luggage rack to boot lid	24	I	
F58	Typical 5/16" round body washer. As found in heater box shelf to frame. I" O.D.	_	60	
F59	Correct O.D. washer for 5/16" bolts—main boot floor to frame. I-1/4" O.D.	_	2	
F60	Front parking lamp to body (1500)	12	1	
F62	3/4" O.D. washer for most 1/4" body screws		40	
	Locking washers are available in various strengths and sizes. Standard medium grade will be shipped unless otherwise instructed			
	25% discount applies to orders of 50 or more of one size.			
F63	I/4" Locking washer	_	_	
F64	5/16" Locking washer	_	_	
F65	3/8" Locking washer	_	_	
	Hex nuts are available in various strengths, materials, and dimensions. Standard grade 2 steel will be shipped unless otherwise instructed.			
	Add 50% for grade 5 and 8.25% discount applies to orders of 50 or more of one size.			
F66	1/4"-28 hex nut—grade 2			
F67	5/16"-24 hex nut—grade 2			

# **BODY/CHASSIS FASTENERS—KITS AND INDIVIDUAL CONT.**

F68 3/8"-24 hex nut—grade 2  F69a I/4" hex head bolts with cone points in various lengths. Bolts carry varying factory head markings.  A separate listing will be supplied once bolts are available.  F69b 5/16" hex head bolts with cone point in various lengths. See F69a  F70 to F75 kits include I/4" and 5/16" hex bolts and locking washers. All bolts feature LINREAD marked heads with cone points  See F58, F59, and F62 for flat washers.  See F6a for screws to service the bottom of the fenders.  F70 Rear fender rearmost splash plates to body fender  F71 Front fender splash plates to body   F70 Front fender splash plates to body	
A separate listing will be supplied once bolts are available.  F69b 5/16" hex head bolts with cone point in various lengths. See F69a  F70 to F75 kits include 1/4" and 5/16" hex bolts and locking washers. All bolts feature LINREAD marked heads with cone points See F58, F59, and F62 for flat washers. See F6a for screws to service the bottom of the fenders.  F70 Rear fender rearmost splash plates to body fender  F71 Front fender splash plates to body  A separate listing will be supplied once bolts are available.  — — — — — — — — — — — — — — — — — — —	
F69b 5/16" hex head bolts with cone point in various lengths. See F69a F70 to F75 kits include 1/4" and 5/16" hex bolts and locking washers. All bolts feature LINREAD marked heads with cone points See F58, F59, and F62 for flat washers. See F6a for screws to service the bottom of the fenders.  F70 Rear fender rearmost splash plates to body fender F71 Front fender splash plates to body  5/16" hex head bolts with cone point in various lengths. See F69a  - — — — — — — — — — — — — — — — — — —	
F70 to F75 kits include 1/4" and 5/16" hex bolts and locking washers. All bolts feature LINREAD marked heads with cone points  See F58, F59, and F62 for flat washers.  See F6a for screws to service the bottom of the fenders.  F70 Rear fender rearmost splash plates to body fender  F71 Front fender splash plates to body  F72 Again to F73 bottom of F75 kits include 1/4" and 5/16" hex bolts and locking washers. All bolts feature LINREAD marked heads with cone points	
See F58, F59, and F62 for flat washers. See F6a for screws to service the bottom of the fenders.  F70 Rear fender rearmost splash plates to body fender  F71 Front fender splash plates to body  24 I	
See F6a for screws to service the bottom of the fenders.  F70 Rear fender rearmost splash plates to body fender  F71 Front fender splash plates to body  24 I	
F70 Rear fender rearmost splash plates to body fender 16 I F71 Front fender splash plates to body 24 I	
F71 Front fender splash plates to body 24 I	
F72 Rear fenders to body 44 I	
F73 Front fenders to body 68 I	
F74 Heater box shelf to frame 18 I	
F75 Body to chassis other than heater box shelf 44 I	
F77 Auster plate to windscreen frame — 2	
F83 Double coil spring washers service bonnet/boot release rods, and carb. fittings 10 I	
F83a Double coil spring washer-release rods—3/16" size — 6	
F84 Hinges and strikers to doors and pillars. Services roadsters and coupés 84 I	
F92 Coupé door assembly.All pcs. required to assemble one door 65 2	
F93 MASTER KIT—includes virtually all phillips head screws and associated fasteners required to fasten misc. body fittings, brackets,	
and electrical pieces. Includes F4, F5b, F5c, F5d, F5e, F5f, F5g, F5h, F5i, F5m, F1 I, F46, F48, F56a, F60, etc. Does not include	
F9, F15/16, F80, F84, and F92. Installation sheet incl. 400 I	
F95 Fuel tank and hanging straps to chassis 24 I	
F101-01 Cage nut. 10-32 size. (clips into square/rect. slot)	
F101-02 Cage nut 1/4-28 size. (clips into square/rect. slot) — — —	
F102 Grill assembly to body. Available in fine and coarse threads. Specify.	
FI06 Bumper and horn brackets to front extension and front extension to chassis 66 I	
F109 Rear bumper braces to chassis 14 I	
FII4 Toeboard support/firewall plate to chassis. Includes fasteners to mount blanking/steering shaft plates to firewall panel. 39	
F122-01 Rivet, solid steel truss head. 9/16" length. For top frame assembly — 20	
F122-02 As F122-01 except 15/16" length — 4	
F122-03 Rivet, solid steel flat head. 9/16" length. For top frame assembly — 2	
F122-04 Spacer for top frame assembly. Welded and floating applications. 7/16" length.	
F122-05 Brass bearing washer for top frame assembly — 24	
F124 Screw, washers, and nut assembly—accelerator stop 5 2	
FI25 Distance piece for FI24—accelerator stop brackets — 2	
F128 Accelerator pedal shaft and associated brackets to chassis. LHD and RHD	
F129 Pan, phillips head screws for "blanking" threaded nuts in chassis–accelerator pedal brackets not used. LHD/RHD — A/R	
F130 Master cylinder and mounting bracket assembly to heater box shelf/chassis 50 I	
F131 Steering column mounting and associated brackets to body/chassis. "U" clamps not included. 30 I	

# **BODY/CHASSIS FASTENERS—KITS AND INDIVIDUAL CONT.**

Part #	Description	Pcs. in kit	Qty/veh.	
F132	"T" stud/plate for mounting finishing strips to body	_	10	
M35	Retainer and square nut—10/32 thread.	_	40	
M35a	Retainer and square nut—1/4-28 thread.	_	34	
M35b	Retainer and square nut—5/16-24 thread.	_	A/R	
M37	Metal loop clips—see loop clip listing			
M46a	Driving lamp bracket to bumper	9	2	
M54	Oblong fender washers (Individual & kit)	42	l	
M55	Bracket/nut assembly for bottom of rearmost splash plate to fender	_	2	
ELEC	TRICAL COMPONENTS FASTENERS—KITS AND INDIVIDUAL			
Part#	Description	Pcs. in kit	Qty/veh.	
F5a	See body/chassis fastener section			
F5b	See body/chassis fastener section			
F5c	See body/chassis fastener section			
F5g	See body/chassis fastener section			
F5h	See body/chassis fastener section			
F5i	See body/chassis fastener section			
F25	Starter to aluminum trans. housing	4	<u> </u>	
F26	Rear lamp lenses to body	8	<u> </u>	
F38	Rear lamp lenses to body MkII	12	l	
F39	Headlamp adjustment screw and spring kit. Early style.	12	<u> </u>	
F40	Ditto. No Springs. Later style.	4	<u> </u>	
F41	Chromed headlamp retainer to plate	6	<u> </u>	
F42	Outer headlamp rim to bucket fastener	4	<u> </u>	
F42a	Bracket for outer headlamp rims, clips to bucket		2	
F46	Defroster hose adapters to heater box	6	I	
F49	Lucas style battery cable ends to terminals	4	l	
F60	Front parking lamp body to fender. 1500	12	l	
F61	Fuel pump mounting—to bracket/chassis—includes 2 BSF threaded hex bolts	12	l	
F93	See body/chassis fastener section			
FII6	Brass nut—10-32 thread hex with 5/16" on face. As used on Lucas components, coils, dist., etc.		A/R	
F126	Horn button to bracket	6	I	
M37	Loop clips for fastening cables, etc. See loop cable listing			
M62	Metal strap for securing rear harness to chassis and harness to front extension when optional LH horn is fitted	<u> </u>	2/4	
P42	"Rubber" clip for attaching misc. harness sections	4	<u> </u>	
TRIM	I FASTENERS—KITS AND INDIVIDUAL			
Part #	Description	Pcs. in kit	Qty/veh.	
F3	Top to rear bow	4	I	

# TRIM FASTENERS—KITS AND INDIVIDUAL CONT.

Part #	Description	Pcs. in kit	Qty/veh.	
FI2	See body/chassis fastener section			
FI7	Two defroster vents to body	4	ļ	
FI8	Front and rear license plates to backing plates	18	ļ	
F20	Door seal end caps to body	8	ļ	
F27	Two turn button fasteners to cockpit corner rails	4	I	
F27a	Interior panels to body and doors—roadster	60	I	
F27b	Interior panels to body and doors—coupé	90	I	
F28	Side curtain nut plates to doors	6	I	
F31	Cockpit rail to door top. Services entire two-piece assembly. For one rail.	23	2	
F31a	Rear corner cockpit rail to body	10	2	
F31b	Fastener unit for door rails and rear cockpit rail. Two of these units are included in F31 kit.		9	
F32	Front cockpit rail to body. Four piece unit.		6	
F37	6 double screw studs to body (side curtain pouch and tonneau cover)	12	2	
F41	See electrical fastener section			
F42	See electrical fastener section			
F43	Dash mirror to body	2	I	
F44	Map lamp to fascia panel	8	I	
F45	Roadster door pockets to door	28	I	
F51	See body/chassis fastener section			
F57	Nut for side curtain pocket.	_	2	
F80	MASTER KIT—Finishing kit for roadster. Includes F17, F20, F27, F27a, F28, F37, F43, F44, and F45.	132	I	
F81	MASTER KIT—Cockpit rail fasteners. Includes two F31, two F31a, five 31b, and six F32.		I	
F92	See body/chassis fastener section			
F120	Coupé and factory hardtop headliner to roof	48	I	
M40	Obround washer for side curtain socket. Set of two.	_	I	
M68	Chromed washer for turn signal jewel to fascia	<u> </u>	I	
MFC	HANICAL COMPONENTS FASTENERS—KITS AND INDIVIDUAL			
F24	Cover plates to master cylinder body	14	1	
F29	Cotter pins (brass) for carb. assembly	10	i	
F34	Original style clamp kit. Includes F34a, F34b, and F34c.	14	i i	
F34a	Heater hose clamps	6	i	
F34b	Radiator hose clamps	6	<u> </u>	
F34c	Petrol tank filler neck clamps	2	<u> </u>	
F46	See electrical fastener section	6	<u> </u>	
F52	Stud, nut, and washer for manifolds to cylinder head. Four machined spacers not included.	20	<u> </u>	
F53	Copper washer set to service all brake and clutch fittings—1500/1600 washers also available individually	13	<u> </u> 	
F54	Hex nut for cylinder head to block	13	<u>'</u> 	
F55	Spacer for valve cover bolts	<del>_</del>	2	
F33	spacer for varve cover boils		<u>L</u>	

# MECHANICAL COMPONENTS FASTENERS—KITS AND INDIVIDUAL CONT.

F856   Soarer for cable clipts to RH battery rack	Part #	Description	Pcs. in kit	Qty/veh.	
F675	F56	Spacer for cable clips to RH battery rack		1	
F67b	F56a	Screw, spacer, washer, and nut assembly—cables/clips to RH battery rack.		4	
F76   Rivest set for engine LD plate to block	F67a	Chromed nut for shift lever. Locks knob in position. 5/16-24 thread	_	I	
Carb dashpot covers to bodies   12   1	F67b	Hardened nut for manifolds to cylinder head	_	6	
F99   Clutch slave cylinder to trans, housing   General Properties   G	F76	Rivet set for engine I.D. plate to block	2	I	
P82   Double coil spring washer—Si6" LD (TA/TB/TC brake shoe retainer and pedal shaft ends.)	F78	Carb. dashpot covers to bodies	12	I	
F83	F79	Clutch slave cylinder to trans. housing	4	I	
F83a   Double coil spring washer—3/16" size—carb. fittings	F82	Double coil spring washer—5/8" I.D. (TA/TB/TC brake shoe retainer and pedal shaft ends.)	_	6	
P83b   Ditto—5/16" stee—choke carn on carb body	F83	See body/chassis fasteners section	10	I	
P85 Push-on round nut kit for SU. carb. fittings 7 1	F83a	Double coil spring washer—3/16" size—carb. fittings	_	3	
P85a Push-on round nut.#10 (large size) carb. fittings — 4	F83b	Ditto—5/16" size—choke cam on carb. body	_	I	
F85b   Ditto—#6 (small size) carb. fittings   — 3   —	F85	Push-on round nut kit for S.U. carb. fittings	7	I	
F86 Front suspension spring pan "struts" to pan and pivot arm "wishbone" assembly to chassis. This kit supplements suspension kits supplied by other companies.  F86 Asher/retainer for front susp. wishbone pivot, (also fits other MG cars) Included in F86 kit.  F86 Slotted rut for pivot arm ends. Included in F86 kit.  F87 Thrust washer for front suspension upper and lower links. Not included in F86 kit.  F88 Hex bolt for lower susp. links. Not included in F86 kit.  F89 Hex bolt for lower susp. links. Not included in F86 kit.  F90 Hex bolt for upper susp. links. Not included in F86 kit.  F91 Rivets for valve cover LD. plates  F92 Glots jan with bearing washer and cotter pin for master cylinder and rear brake cyl. cable arms  F94 Clevis pin with bearing washer and cotter pin for master cylinder and rear brake cyl. cable arms  F95 Bolt, washer, and nut assembly—front of rear springs.to chassis  F96 Bolt, washer, and nut assembly—front of rear springs.to chassis  F97 Ditto—later cars with "beefed-up" transmission housing which require longer bolts  F98 Engine motor mounts and brackets to engine and chassis  F99 Eshaust mounting hangers to pipes and chassis  F90 Eshaust mounting hangers to pipes and chassis  F90 Eshaust mounting hangers to pipes and chassis  F100 Carbs, cable bracket, and tappet spec. plate to intake manifold  F107 Hardened washer for cylinder head nuts  F108 Cerew for heater box flap to shaff—inside 4" duct  F109 Esear Control panel and swirch to instrument/fascia panel  F100 Rear dampers/shocks to chassis  F101 Carbs, cable bracket, and tappet spec. plate to intake manifold  F101 Carbs, cable bracket, and tappet spec. plate to intake manifold  F101 Carbs, cable bracket, and tappet spec. plate to intake manifold  F101 Carbs, cable bracket, and tappet spec. plate to intake manifold  F101 Carbs, cable bracket, and tappet spec. plate to intake manifold  F101 Carbs, cable bracket, and tappet spec. plate to intake manifold  F101 Carbs, cable bracket, and tappet spec. plate to intake manifold  F101 Carbs,	F85a	Push-on round nut.#10 (large size) carb. fittings	_	4	
F86 Front suspension spring pan "struts" to pan and pivot arm "wishbone" assembly to chassis. This kit supplements suspension kits supplied by other companies.  66 1	F85b	Ditto—#6 (small size) carb. fittings	_	3	
This kit supplements suspension kits supplied by other companies.    F86a   Washer/retainer for front susp. wishbone pivot. (also fits other MG cars) Included in F86 kit.	F86				
F86b Slotted nutr for pivot arm ends. Included in F86 kit. — 4			66	1	
F87       Thrust washer for front suspension upper and lower links. Not included in F86 kit       —       8         F88       Hex bolt for lower susp. links. Not included in F86 kit       —       2       —         F89       Hex bolt for upper susp. links. Not included in F86 kit       —       2       —         F89       Hex bolt for upper susp. links. Not included in F86 kit       —       2       —         F89       Hex bolt for upper susp. links. Not included in F86 kit       —       4       —         F89       Hex bolt for upper susp. links. Not included in F86 kit       —       4       —         F91       Rives for valve cover I.D. plates       —       4       —         F94       Clevis pin with bearing washer and cotter pin for master cylinder and rear brake cyl. cable arms       —       4       —         F96       Bolt, washer, and nut assembly—front of rear springs.to chassis       —       2       —       1         F97b       Ditto—later cars with "beafed-up" transmission busins       21       1       —       —       1       —         F97b       Ditto—later cars with "beafed-up" transmission housing which require longer bolts       21       1       —       —       1       —         F97b       Exhaust mounting hangers to pipes and chassis	F86a	Washer/retainer for front susp. wishbone pivot. (also fits other MG cars) Included in F86 kit.	_	4	
F87       Thrust washer for front suspension upper and lower links. Not included in F86 kit       —       8         F88       Hex bolt for lower susp. links. Not included in F86 kit       —       2       —         F89       Hex bolt for upper susp. links. Not included in F86 kit       —       2       —         F89       Hex bolt for upper susp. links. Not included in F86 kit       —       2       —         F89       Hex bolt for upper susp. links. Not included in F86 kit       —       4       —         F89       Hex bolt for upper susp. links. Not included in F86 kit       —       4       —         F91       Rives for valve cover I.D. plates       —       4       —         F94       Clevis pin with bearing washer and cotter pin for master cylinder and rear brake cyl. cable arms       —       4       —         F96       Bolt, washer, and nut assembly—front of rear springs.to chassis       —       2       —       1         F97b       Ditto—later cars with "beafed-up" transmission busins       21       1       —       —       1       —         F97b       Ditto—later cars with "beafed-up" transmission housing which require longer bolts       21       1       —       —       1       —         F97b       Exhaust mounting hangers to pipes and chassis	F86b	Slotted nut for pivot arm ends. Included in F86 kit.	_	4	
F89       Hex bolt for upper susp. links. Not included in F86 kit       —       2       —         F91       Rivets for valve cover I.D. plates       —       4       —         F94       Clevis pin with bearing washer and cotter pin for master cylinder and rear brake cyl. cable arms       —       4       —         F96       Bolt, washer, and nut assembly—front of rear springs, to chassis       —       2       —         F97a       Transmission bell housing to engine plate. Most cars with "standard" thickness housing       21       1       —         F97b       Ditto—later cars with "beefed-up" transmission housing which require longer bolts       21       1       —         F98       Engine motor mounts and brackets to engine and chassis       48       1       —         F99       Exhaust mounting hangers to pipes and chassis       33       1       —         F100       Radiator to body       18       1       —         F103       Therm. cover to head studs       9       1       —         F104       Carbs, cable bracket, and tappet spec, plate to intake manifold       13       1       —         F105       Heater control panel and switch to instrument/fascia panel       10       1       —         F107       Hardened washer for cylinder head nuts	F87	·	_	8	
F91       Rivets for valve cover I.D. plates       —       4       —         F94       Clevis pin with bearing washer and cotter pin for master cylinder and rear brake cyl. cable arms       —       4       —         F96       Bolt, washer, and nut assembly—front of rear springs.to chassis       —       2       —         F97a       Transmission bell housing to engine plate. Most cars with "standard" thickness housing       21       1       —         F97b       Ditto—later cars with "beefed-up" transmission housing which require longer bolts       21       1       —         F98       Engine motor mounts and brackets to engine and chassis       48       1       —         F99       Exhaust mounting hangers to pipes and chassis       33       1       —         F100       Radiator to body       18       1       —         F103       Therm. cover to head studs       9       1       —         F104       Carbs., cable bracket, and tappet spec. plate to intake manifold       13       1       —         F105       Heater control panel and switch to instrument/fascia panel       10       1       —         F105       Hardened washer for cylinder head nuts       —       11       —         F108       Screw for heater box flap to shaft—inside 4" duct	F88	Hex bolt for lower susp. links. Not included in F86 kit	_	2	
F91       Rivets for valve cover I.D. plates       —       4       —         F94       Clevis pin with bearing washer and cotter pin for master cylinder and rear brake cyl. cable arms       —       4       —         F96       Bolt, washer, and nut assembly—front of rear springs.to chassis       —       2       —         F97a       Transmission bell housing to engine plate. Most cars with "standard" thickness housing       21       1       —         F97b       Ditto—later cars with "beefed-up" transmission housing which require longer bolts       21       1       —         F98       Engine motor mounts and brackets to engine and chassis       48       1       —         F99       Exhaust mounting hangers to pipes and chassis       33       1       —         F100       Radiator to body       18       1       —         F103       Therm. cover to head studs       9       1       —         F104       Carbs., cable bracket, and tappet spec. plate to intake manifold       13       1       —         F105       Heater control panel and switch to instrument/fascia panel       10       1       —         F105       Heater control panel and switch to instrument/fascia panel       —       11       —         F108       Screw for heater box flap to shaft—insi	F89	Hex bolt for upper susp. links. Not included in F86 kit	_	2	
Bolt, washer, and nut assembly—front of rear springs.to chassis  Transmission bell housing to engine plate. Most cars with "standard" thickness housing  Ditto—later cars with "beefed-up" transmission housing which require longer bolts  Engine motor mounts and brackets to engine and chassis  Begine motor mounts and brackets to engine and chassis  Begine motor mounts and brackets to engine and chassis  Begine motor mounts and brackets to engine and chassis  Begine motor mounts and brackets to engine and chassis  Begine motor mounts and brackets to engine and chassis  Begine motor mounts and brackets to engine and chassis  Begine motor mounts and brackets to engine and chassis  Begine motor mounts and brackets to engine and chassis  Begine motor mounts and brackets to engine and chassis  Begine motor mounts and brackets to engine and chassis  Begine motor mounts and brackets to engine and chassis  Begine motor mounts and brackets to engine and chassis  Begine motor mounts and brackets to engine and chassis  Begine motor mounts and brackets to engine and chassis  Begine motor mounts and chassis and both front on transmission housing which require longer bolts  Begine motor mounts and chassis and both front and rear susp. bumpers to chassis. Does not include F96 bolts  Begine motor mounts and chassis and both front and rear susp. bumpers to chassis. Does not include F96 bolts  Begine motor mounts and chassis and both front and rear susp. bumpers to chassis. Does not include F96 bolts  Begine motor mounts and chassis and both front and rear susp. bumpers to chassis. Does not include F96 bolts  Begine motor mounts and chassis and both front and rear susp. bumpers to chassis. Does not include F96 bolts  Begine motor mounts and chassis  Begine motor mounts and	F91		_	4	
F97a Transmission bell housing to engine plate. Most cars with "standard" thickness housing F97b Ditto—later cars with "beefed-up" transmission housing which require longer bolts  F98 Engine motor mounts and brackets to engine and chassis  F99 Exhaust mounting hangers to pipes and chassis  F100 Radiator to body  F103 Therm. cover to head studs  F104 Carbs., cable bracket, and tappet spec. plate to intake manifold  F105 Heater control panel and switch to instrument/fascia panel  F107 Hardened washer for cylinder head nuts  F108 Screw for heater box flap to shaft—inside 4" duct  F109 Rear dampers/shocks to chassis  F100 Rear dampers/shocks to chassis  F100 Rear dampers/shocks to chassis  F100 Rear dampers/shocks to engine/water pump  F111 Leaf springs, shackles, and both front and rear susp. bumpers to chassis. Does not include F96 bolts  F110 Generator and associated brackets to engine/water pump  F111 Water pump to engine	F94	Clevis pin with bearing washer and cotter pin for master cylinder and rear brake cyl. cable arms	_	4	
F97bDitto—later cars with "beefed-up" transmission housing which require longer bolts211F98Engine motor mounts and brackets to engine and chassis481F99Exhaust mounting hangers to pipes and chassis331F100Radiator to body181F103Therm. cover to head studs91F104Carbs., cable bracket, and tappet spec. plate to intake manifold131F105Heater control panel and switch to instrument/fascia panel101F107Hardened washer for cylinder head nuts—11F108Screw for heater box flap to shaft—inside 4" duct—2F110Rear dampers/shocks to chassis201—F111Leaf springs, shackles, and both front and rear susp. bumpers to chassis. Does not include F96 bolts601—F112Generator and associated brackets to engine/water pump171—F113Water pump to engine81—	F96	Bolt, washer, and nut assembly—front of rear springs.to chassis	_	2	
Engine motor mounts and brackets to engine and chassis  Figh Exhaust mounting hangers to pipes and chassis  Figh Exhaust mounting hangers to pipes and chassis  Figh Radiator to body	F97a	Transmission bell housing to engine plate. Most cars with "standard" thickness housing	21	I	
F99Exhaust mounting hangers to pipes and chassis33IF100Radiator to body18IF103Therm. cover to head studs9IF104Carbs., cable bracket, and tappet spec. plate to intake manifold13IF105Heater control panel and switch to instrument/fascia panel10IF107Hardened washer for cylinder head nuts—11F108Screw for heater box flap to shaft—inside 4" duct—2F110Rear dampers/shocks to chassis20IF111Leaf springs, shackles, and both front and rear susp. bumpers to chassis. Does not include F96 bolts60IF112Generator and associated brackets to engine/water pump17IF113Water pump to engine8I	F97b	Ditto—later cars with "beefed-up" transmission housing which require longer bolts	21	I	
F100Radiator to body181	F98	Engine motor mounts and brackets to engine and chassis	48	I	
F103Therm. cover to head studs9IF104Carbs., cable bracket, and tappet spec. plate to intake manifold131F105Heater control panel and switch to instrument/fascia panel10IF107Hardened washer for cylinder head nuts—11F108Screw for heater box flap to shaft—inside 4" duct—2F110Rear dampers/shocks to chassis20IF111Leaf springs, shackles, and both front and rear susp. bumpers to chassis. Does not include F96 bolts60IF112Generator and associated brackets to engine/water pump17IF113Water pump to engine8I	F99	Exhaust mounting hangers to pipes and chassis	33	I	
F104Carbs., cable bracket, and tappet spec. plate to intake manifold131F105Heater control panel and switch to instrument/fascia panel101F107Hardened washer for cylinder head nuts—11F108Screw for heater box flap to shaft—inside 4" duct—2F110Rear dampers/shocks to chassis201F111Leaf springs, shackles, and both front and rear susp. bumpers to chassis. Does not include F96 bolts601F112Generator and associated brackets to engine/water pump171F113Water pump to engine81	F100	Radiator to body	18	I	
Heater control panel and switch to instrument/fascia panel  F107 Hardened washer for cylinder head nuts  — 11  F108 Screw for heater box flap to shaft—inside 4" duct  — 2  F110 Rear dampers/shocks to chassis  20  I  F111 Leaf springs, shackles, and both front and rear susp. bumpers to chassis. Does not include F96 bolts  F112 Generator and associated brackets to engine/water pump  F113 Water pump to engine  10  11  11  11  11  11  11  11  11  1	F103	Therm. cover to head studs	9	I	
F107Hardened washer for cylinder head nuts—11	F104	Carbs., cable bracket, and tappet spec. plate to intake manifold	13	I	
F108Screw for heater box flap to shaft—inside 4" duct—2	F105	Heater control panel and switch to instrument/fascia panel	10	I	
Rear dampers/shocks to chassis  F111 Leaf springs, shackles, and both front and rear susp. bumpers to chassis. Does not include F96 bolts  F112 Generator and associated brackets to engine/water pump  F113 Water pump to engine  20 I □  F116 □  F117 □  F118 Water pump to engine	F107	Hardened washer for cylinder head nuts	_	П	
F111 Leaf springs, shackles, and both front and rear susp. bumpers to chassis. Does not include F96 bolts  F112 Generator and associated brackets to engine/water pump  F113 Water pump to engine  F114 Leaf springs, shackles, and both front and rear susp. bumpers to chassis. Does not include F96 bolts  F115 Generator and associated brackets to engine/water pump  F116 User springs, shackles, and both front and rear susp. bumpers to chassis. Does not include F96 bolts  F117 IIIIIIIIIIIIIIIIIIIIIIIIIIIIIIIIIII	F108	Screw for heater box flap to shaft—inside 4" duct	_	2	
F112 Generator and associated brackets to engine/water pump 17 I	FIIO	Rear dampers/shocks to chassis	20	I	
F112 Generator and associated brackets to engine/water pump 17 I	FIII	Leaf springs, shackles, and both front and rear susp. bumpers to chassis. Does not include F96 bolts	60	I	
FII3 Water pump to engine 8 I			17	I	
F115 Propeller shaft to rear diff. and trans—1600 cars		Water pump to engine	8	I	
	FII5	Propeller shaft to rear diff. and trans—1600 cars	12	1/2	

# MECHANICAL COMPONENTS FASTENERS—KITS AND INDIVIDUAL CONT.

Part #	Description	Pcs. in kit	Qty/veh.	
FII6	See electrical fastener section			
F117	Hex bolt (large) for 1600 caliper bodies		4	
FII8	Bolts, washers, and nuts for caliper bodies and mounting. Does not include M126 lock tabs and special mounting studs. 1600 cars	20	I	
F119	Slotted nut for tie rod ends		2	
FI2I	Timing chain cover to engine. M61 washers not included	18	I	
F124	See body/chassis fastener section			
F125	See body/chassis fastener section			
F127	Rack and pinion assembly to chassis	12	I	
F128	See body/chassis fastener section			
F129	See body/chassis fastener section			
F130	See body/chassis fastener section			
M37	Metal loop clips—see loop clip listing—pg. 23			
M39	Metal strap for fastening brake pipe to rear diff. housing	_	I	
M53	Spring clip for attaching breather hose to valve cover and air cleaner	_	2	
M61	Oblong washers for timing chain cover	9	I	
M102-05	Fastener kit to service handbrake assembly	42	ı	
M122	Spacers for 1600 caliper dust shield	_	8	
1*1122				
MI26	Lock tabs for 1600 caliper bodies  ER FASTENER KITS—ALL KITS SERVICE ONE VEHICLE		4	
M126			4	
MI26	ER FASTENER KITS—ALL KITS SERVICE ONE VEHICLE	_	4	
MI26	**ER FASTENER KITS—ALL KITS SERVICE ONE VEHICLE #10-32 HEX HEAD SCREW KIT—Includes all #10-32 hex head cap screws found throughout the car. Includes F6a, F6b, two F6c,		4	
MI26  MAST F6d	#10-32 HEX HEAD SCREW KIT—Includes all #10-32 hex head cap screws found throughout the car. Includes F6a, F6b, two F6c, plus an additional 35 pcs. for bonnet safety catch, boot lid striker, defroster vent adapters, etc. All screws are cone pointed. 191 pcs.	_	4	
MI26  MAST F6d	#10-32 HEX HEAD SCREW KIT—Includes all #10-32 hex head cap screws found throughout the car. Includes F6a, F6b, two F6c, plus an additional 35 pcs. for bonnet safety catch, boot lid striker, defroster vent adapters, etc. All screws are cone pointed. 191 pcs.  MASTER KIT—Front and rear bumper to frame. Includes all pcs.needed to fasten units together and position to car.	_	4	
MI26  MAST F6d F35	#10-32 HEX HEAD SCREW KIT—Includes all #10-32 hex head cap screws found throughout the car. Includes F6a, F6b, two F6c, plus an additional 35 pcs. for bonnet safety catch, boot lid striker, defroster vent adapters, etc. All screws are cone pointed. 191 pcs.  MASTER KIT—Front and rear bumper to frame. Includes all pcs.needed to fasten units together and position to car.  F18, P13, & all chromed bolts included.	_	4	
MI26  MAST F6d F35	#10-32 HEX HEAD SCREW KIT—Includes all #10-32 hex head cap screws found throughout the car. Includes F6a, F6b, two F6c, plus an additional 35 pcs. for bonnet safety catch, boot lid striker, defroster vent adapters, etc. All screws are cone pointed. 191 pcs.  MASTER KIT—Front and rear bumper to frame. Includes all pcs.needed to fasten units together and position to car.  F18, P13, & all chromed bolts included.  TRIM KIT—Includes the chromed finishing screws needed to attach misc. interior pcs., etc. on MGA roadsters.	_	4	
MAST F6d F35	#10-32 HEX HEAD SCREW KIT—Includes all #10-32 hex head cap screws found throughout the car. Includes F6a, F6b, two F6c, plus an additional 35 pcs. for bonnet safety catch, boot lid striker, defroster vent adapters, etc. All screws are cone pointed. 191 pcs.  MASTER KIT—Front and rear bumper to frame. Includes all pcs.needed to fasten units together and position to car.  F18, P13, & all chromed bolts included.  TRIM KIT—Includes the chromed finishing screws needed to attach misc. interior pcs., etc. on MGA roadsters.  Includes F17, F20, F27, F27a, F28, F37, F44, and F45. 132 pcs.		4	
MAST F6d F35	#10-32 HEX HEAD SCREW KIT—Includes all #10-32 hex head cap screws found throughout the car. Includes F6a, F6b, two F6c, plus an additional 35 pcs. for bonnet safety catch, boot lid striker, defroster vent adapters, etc. All screws are cone pointed. 191 pcs.  MASTER KIT—Front and rear bumper to frame. Includes all pcs.needed to fasten units together and position to car.  F18, P13, & all chromed bolts included.  TRIM KIT—Includes the chromed finishing screws needed to attach misc. interior pcs., etc. on MGA roadsters.  Includes F17, F20, F27, F27a, F28, F37, F43, F44, and F45. 132 pcs.  COCKPIT RAIL KIT—Includes all fasteners needed to position rails to body and doors.		4	
MI26  MAST F6d F35 F80 F81	#10-32 HEX HEAD SCREW KIT—Includes all #10-32 hex head cap screws found throughout the car. Includes F6a, F6b, two F6c, plus an additional 35 pcs. for bonnet safety catch, boot lid striker, defroster vent adapters, etc. All screws are cone pointed. 191 pcs.  MASTER KIT—Front and rear bumper to frame. Includes all pcs.needed to fasten units together and position to car.  F18, P13, & all chromed bolts included.  TRIM KIT—Includes the chromed finishing screws needed to attach misc. interior pcs., etc. on MGA roadsters.  Includes F17, F20, F27, F27a, F28, F37, F43, F44, and F45. 132 pcs.  COCKPIT RAIL KIT—Includes all fasteners needed to position rails to body and doors.  (Sorry, we do not supply fasteners for early all-wood door and rear corner rails.) Includes two F31, two F31a, five F31b, and six F32. 130 pcs.		4	
MI26  MAST F6d F35 F80 F81	#10-32 HEX HEAD SCREW KIT—Includes all #10-32 hex head cap screws found throughout the car. Includes F6a, F6b, two F6c, plus an additional 35 pcs. for bonnet safety catch, boot lid striker, defroster vent adapters, etc. All screws are cone pointed. 191 pcs.  MASTER KIT—Front and rear bumper to frame. Includes all pcs.needed to fasten units together and position to car.  F18, P13, & all chromed bolts included.  TRIM KIT—Includes the chromed finishing screws needed to attach misc. interior pcs., etc. on MGA roadsters.  Includes F17, F20, F27, F27a, F28, F37, F43, F44, and F45. 132 pcs.  COCKPIT RAIL KIT—Includes all fasteners needed to position rails to body and doors.  (Sorry, we do not supply fasteners for early all-wood door and rear corner rails.) Includes two F31, two F31a, five F31b, and six F32. 130 pcs.  MISC. BODY FITTINGS/BRACKETS/ELECTRICAL PCS.—Includes virtually all phillips head machine/sheet metal screws required to		4	
MI26  MAST F6d F35 F80 F81	#10-32 HEX HEAD SCREW KIT—Includes all #10-32 hex head cap screws found throughout the car. Includes F6a, F6b, two F6c, plus an additional 35 pcs. for bonnet safety catch, boot lid striker, defroster vent adapters, etc. All screws are cone pointed. 191 pcs.  MASTER KIT—Front and rear bumper to frame. Includes all pcs.needed to fasten units together and position to car.  F18, P13, & all chromed bolts included.  TRIM KIT—Includes the chromed finishing screws needed to attach misc. interior pcs., etc. on MGA roadsters.  Includes F17, F20, F27, F27a, F28, F37, F43, F44, and F45. 132 pcs.  COCKPIT RAIL KIT—Includes all fasteners needed to position rails to body and doors.  (Sorry, we do not supply fasteners for early all-wood door and rear corner rails.) Includes two F31, two F31a, five F31b, and six F32. 130 pcs.  MISC. BODY FITTINGS/BRACKETS/ELECTRICAL PCS.—Includes virtually all phillips head machine/sheet metal screws required to fasten electrical equipment, small brackets, cable clamps, etc. Associated nuts, flat washers, and locking washers are included.		4	
MI26  MAST F6d F35 F80 F81	#10-32 HEX HEAD SCREW KIT—Includes all #10-32 hex head cap screws found throughout the car. Includes F6a, F6b, two F6c, plus an additional 35 pcs. for bonnet safety catch, boot lid striker, defroster vent adapters, etc. All screws are cone pointed. 191 pcs.  MASTER KIT—Front and rear bumper to frame. Includes all pcs.needed to fasten units together and position to car.  F18, P13, & all chromed bolts included.  TRIM KIT—Includes the chromed finishing screws needed to attach misc. interior pcs., etc. on MGA roadsters.  Includes F17, F20, F27, F27a, F28, F37, F44, F44, and F45. 132 pcs.  COCKPIT RAIL KIT—Includes all fasteners needed to position rails to body and doors.  (Sorry, we do not supply fasteners for early all-wood door and rear corner rails.) Includes two F31a, five F31b, and six F32. 130 pcs.  MISC. BODY FITTINGS/BRACKETS/ELECTRICAL PCS.—Includes virtually all phillips head machine/sheet metal screws required to fasten electrical equipment, small brackets, cable clamps, etc. Associated nuts, flat washers, and locking washers are included.  Includes F4, all F5 kits, F11, F46, F48, F56a, F60 plus pieces needed to fasten misc. loop clips, bonnet/boot lid wood battens,		4	
MAST F6d F35 F80 F81	#10-32 HEX HEAD SCREW KIT—Includes all #10-32 hex head cap screws found throughout the car. Includes F6a, F6b, two F6c, plus an additional 35 pcs. for bonnet safety catch, boot lid striker, defroster vent adapters, etc. All screws are cone pointed. 191 pcs.  MASTER KIT—Front and rear bumper to frame. Includes all pcs.needed to fasten units together and position to car.  F18, P13, & all chromed bolts included.  TRIM KIT—Includes the chromed finishing screws needed to attach misc. interior pcs., etc. on MGA roadsters.  Includes F17, F20, F27, F27a, F28, F37, F43, F44, and F45. 132 pcs.  COCKPIT RAIL KIT—Includes all fasteners needed to position rails to body and doors.  (Sorry, we do not supply fasteners for early all-wood door and rear corner rails.) Includes two F31, two F31a, five F31b, and six F32. 130 pcs.  MISC. BODY FITTINGS/BRACKETS/ELECTRICAL PCS.—Includes virtually all phillips head machine/sheet metal screws required to fasten electrical equipment, small brackets, cable clamps, etc. Associated nuts, flat washers, and locking washers are included.  Includes F4, all F5 kits, F11, F46, F48, F56a, F60 plus pieces needed to fasten misc. loop clips, bonnet/boot lid wood battens, boot latch/striker assemblies, 1500 & 1600 high beam switch/bracket, etc. 400 pcs.		4	
MAST F6d F35 F80 F81	#10-32 HEX HEAD SCREW KIT—Includes all #10-32 hex head cap screws found throughout the car. Includes F6a, F6b, two F6c, plus an additional 35 pcs. for bonnet safety catch, boot lid striker, defroster vent adapters, etc. All screws are cone pointed. 191 pcs.  MASTER KIT—Front and rear bumper to frame. Includes all pcs.needed to fasten units together and position to car.  F18, P13, & all chromed bolts included.  TRIM KIT—Includes the chromed finishing screws needed to attach misc. interior pcs., etc. on MGA roadsters. Includes F17, F20, F27, F27a, F28, F37, F43, F44, and F45. I32 pcs.  COCKPIT RAIL KIT—Includes all fasteners needed to position rails to body and doors.  (Sorry, we do not supply fasteners for early all-wood door and rear corner rails.) Includes two F31, two F31a, five F31b, and six F32. I30 pcs.  MISC. BODY FITTINGS/BRACKETS/ELECTRICAL PCS.—Includes virtually all phillips head machine/sheet metal screws required to fasten electrical equipment, small brackets, cable clamps, etc. Associated nuts, flat washers, and locking washers are included.  Includes F4, all F5 kits, F11, F46, F48, F56a, F60 plus pieces needed to fasten misc. loop clips, bonnet/boot lid wood battens, boot latch/striker assemblies, I500 & I600 high beam switch/bracket, etc. 400 pcs.  FASTENER KIT SPECIAL—Deduct I5% when you purchase all of these kits at one time.		4	
MAST F6d F35 F80 F81	#10-32 HEX HEAD SCREW KIT—Includes all #10-32 hex head cap screws found throughout the car. Includes F6a, F6b, two F6c, plus an additional 35 pcs. for bonnet safety catch, boot lid striker, defroster vent adapters, etc. All screws are cone pointed. 191 pcs.  MASTER KIT—Front and rear bumper to frame. Includes all pcs.needed to fasten units together and position to car.  F18, P13, & all chromed bolts included.  TRIM KIT—Includes the chromed finishing screws needed to attach misc. interior pcs., etc. on MGA roadsters.  Includes F17, F20, F27, F27a, F28, F37, F43, F44, and F45. 132 pcs.  COCKPIT RAIL KIT—Includes all fasteners needed to position rails to body and doors.  (Sorry, we do not supply fasteners for early all-wood door and rear corner rails.) Includes two F31, two F31a, five F31b, and six F32. 130 pcs.  MISC. BODY F1TTINGS/BRACKETS/ELECTRICAL PCS.—Includes virtually all phillips head machine/sheet metal screws required to fasten electrical equipment, small brackets, cable clamps, etc. Associated nuts, flat washers, and locking washers are included.  Includes F4, all F5 kits, F11, F46, F48, F56a, F60 plus pieces needed to fasten misc. loop clips, bonnet/boot lid wood battens, boot latch/striker assemblies, 1500 & 1600 high beam switch/bracket, etc. 400 pcs.  FASTENER KIT SPECIAL—Deduct 15% when you purchase all of these kits at one time.  F1, F6d, F9, F12, F15/16, F19, F21, F22, F24, F25, F26, F29, F34, F35, two F42a, F49, F50, F50-02, F50-03, F51,		4	
MAST F6d F35 F80 F81	#10-32 HEX HEAD SCREW KITS—ALL KITS SERVICE ONE VEHICLE  #10-32 HEX HEAD SCREW KIT—Includes all #10-32 hex head cap screws found throughout the car. Includes F6a, F6b, two F6c, plus an additional 35 pcs. for bonnet safety catch, boot lid striker, defroster vent adapters, etcAll screws are cone pointed. 191 pcs.  MASTER KIT—Front and rear bumper to frame. Includes all pcs.needed to fasten units together and position to car.  F18, P13, & all chromed bolts included.  TRIM KIT—Includes the chromed finishing screws needed to attach misc. interior pcs., etc. on MGA roadsters.  Includes F17, F20, F27, F27a, F28, F37, F43, F44, and F45. 132 pcs.  COCKPIT RAIL KIT—Includes all fasteners needed to position rails to body and doors.  (Sorry, we do not supply fasteners for early all-wood door and rear corner rails.) Includes two F31, two F31a, five F31b, and six F32. 130 pcs.  MISC. BODY FITTINGS/BRACKETS/ELECTRICAL PCS.—Includes virtually all phillips head machine/sheet metal screws required to fasten electrical equipment, small brackets, cable clamps, etc. Associated nuts, flat washers, and locking washers are included.  Includes F4, all F5 kits, F11, F46, F48, F56a, F60 plus pieces needed to fasten misc. loop clips, bonnet/boot lid wood battens, boot latch/striker assemblies, 1500 & 1600 high beam switch/bracket, etc. 400 pcs.  FASTENER KIT SPECIAL—Deduct 15% when you purchase all of these kits at one time.  F1, F6d, F9, F12, F15/16, F19, F21, F22, F24, F25, F26, F29, F34, F35, two F42a, F49, F50, F50-02, F50-03, F51, two F57, two F58(kit of 20), two F59, two F62(kit of 20), F67a, six F67b, F70, F71, F76, two F77,		4	
MI26  MAST F6d F35 F80 F81 F93	#10-32 HEX HEAD SCREW KIT—Includes all #10-32 hex head cap screws found throughout the car. Includes F6a, F6b, two F6c, plus an additional 35 pcs. for bonnet safety catch, boot lid striker, defroster vent adapters, etc. All screws are cone pointed. 191 pcs.  MASTER KIT—Front and rear bumper to frame. Includes all pcs.needed to fasten units together and position to car.  F18, P13, & all chromed bolts included.  TRIM KIT—Includes the chromed finishing screws needed to attach misc. interior pcs., etc. on MGA roadsters.  Includes F17, F20, F27, F27a, F28, F37, F43, F44, and F45. 132 pcs.  COCKPIT RAIL KIT—Includes all fasteners needed to position rails to body and doors.  (Sorry, we do not supply fasteners for early all-wood door and rear corner rails.) Includes two F31, two F31a, five F31b, and six F32. 130 pcs.  MISC. BODY FITTINGS/BRACKETS/ELECTRICAL PCS.—Includes virtually all phillips head machine/sheet metal screws required to fasten electrical equipment, small brackets, cable clamps, etc. Associated nuts, flat washers, and locking washers are included.  Includes F4, all F5 kits, F11, F46, F48, F56a, F60 plus pieces needed to fasten misc. loop clips, bonnet/boot lid wood battens, boot latch/striker assemblies, 1500 & 1600 high beam switch/bracket, etc. 400 pcs.  FASTENER KIT SPECIAL—Deduct 15% when you purchase all of these kits at one time.  F1, F6d, F9, F12, F15/16, F19, F21, F22, F24, F25, F26, F29, F34, F35, two F42a, F49, F50, F50-02, F50-03, F51, two F55, two F58(kit of 20), two F59, two F62(kit of 20), F67a, six F67b, F70, F71, F76, two F77, F78, F79, F80, F81, F83 kit, F84, F85 kit, F86, four F91, F93, four F94, F95, two F96, F97, F98, F99, F100, F103, F104, F105, F106, F107 kit, M40.		4	

### NOTES ABOUT THE BOOK

The sans-serif typeface used in this catalog for parts listings is Gill Sans, the same as used in some of the original MGA brochures. It was designed by Eric Gill, a British stone cutter and artist, and first released by British Monotype Co. in 1928. The letterforms show influence by the alphabet designed for the London Underground Railway in 1918 by Edward Johnston.

The electronic version of this catalog was updated and adapted from the 11th print edition, designed by Fred Ehmann.

Additional illustrations by T. Clarke.

### MGA FACTORY TRIVIA

Rubber core shift lever knobs were supplied by BMC as a replacement for the original brass threaded units. The knobs looked the same and acted as a cure-all for stripped threads and annoying vibration noises.

Mk II striker pillar face plates incorporated a water drainage ridge which make it necessary to fit a different door seal chromed cap.

On early cars, drive tunnel extension covers (for trans. remote shifter) were welded to tunnel, not attached by screws.

A "touring kit" was available (BMC part nos. 8G1057/8G1058/8G1073 which included spare ignition pieces, hoses, bulbs, and cylinder head bits. The kit came packaged in a BMC wrap.

A headlamp flasher switch and relay assembly was available—a hole had to be punched or drilled in the fascia for installation.

A sound deadener (foam rubber) pad for the underside of the heater box shelf was available. Standard on many twin-cam cars and all coupé models.

A steering wheel Lock Assembly was offered during late production.

Early MGAs featured bronze upper and lower suspension swivel links—a carry-over from the TF.They were painted black.

The first 19,000 MGAs lacked rear fender forward splash plates.

Carpets were all wool pile with a jute backing supplied in black (roadster) and grey (coupé) only.

A rubber "Safety pad" was fitted around the rear view mirror in France only.

Wire wheel MGAs sold in Germany were fitted with hex type wheel nuts.

On very early engine I.D. tags all figures were stamped (from the top) rather than embossed/raised. The figures were stamped on the plate after it was riveted to the block which sometimes left impressions in the casting boss itself.

No less than three types/styles of valve cover caps were used over the seven years of production. The early cap featured a separate plate on which the names of various oil companies were printed rather than embossed into the metal. The latest cap featured a slightly higher domed look and was designed to fit tighter than the early and intermediate "1500" caps. Vibration noises from the early caps were many times mistaken for valve clatter.

MKII boot floors featured 1/2" drain holes which were plugged with rubber blanking grommets.

Send us more MGA factory trivia for possible publication in future electronic and print versions of our catalogue. Your donation will be noted.