

Main

+ 5

Branch

Main

+ 5

Branch

15

15

14149 PARKPOWER by MARINCO **15 & 20AMP PRODUCTS** 125-Volt Power Inlets: Straight blade inlet.

Box/Hatch

Switches

• Use 15Amp with any standard 15A extension cord; use 20Amp with any standard 20A extension cord. • UV resistant housing and cap.

14149 15A, White #150BBIWRV 1 79862 15A, Black #150BBI.RV 1 14150 20A, White #200BBIWRV 1



30 AMP/125V, LOCKING PRODUCTS



16684 Weatherproof Cover with Sealing Ring for 20 & 30 Amp Female Connectors #103RN 1

72

Amps

32

45

55

75

32

55

CONVERTER WITH PANEL (STANDARD BREAKER)

12.5" W

х 11.25" Н

12.5" W

11.25" H

x3.5" H

14" W

x 12" H

x 7" D

14" W x 12" H

x 7" D

105/130

105/130

13.6

13.6

7

13

32

55

Model

SRV32

SRV45

SRV55

SRV75

TP3-

3230SS

TP3-

5530SS

CONVERTER ONLY

Order #

13574

13575

13576

13577

13578

13580

Π In Section D:



POWER CORDS & ACCESSORIES

12V Accessories Battery Accessories Chargers & Inverters Cords & Adapters Box/Hatch Switches

COOPER WIRING U-GROUND ADAPTER

D In Section D:

Constructed with molded unbreakable vinyl housing. Convert standard 2-wire outlet for use with 3-wire parallel blade grounding plugs. Rating: 15A-125V.

10487 U-Ground Adapter (Not available in Canada) #419GY <u>5</u>

ParkPower

Wiring

Fuses



cordset protrusion from inlets for more clearance in tight RV spaces!

PARKPOWER by MARINCO RV 30 AMP RIGHT ANGLE LOCKING CORDSET

• GripLock[™] handle design for easy hook-up and correct blade alignment with inlet, even in darkness. • Super flexible 10/3 cable.

Watertight molded plug and connector ends.
High quality construction. • Includes threaded ring and Easy Lock™ ring.

16835 30A RH Angle Locking Cord, 30' (*Not available in Canada*) #30RPCRV <u>4</u>

ParkPower

50A LOCKING POWER CORD PLUSTM CORDSET WITH RV PLUG

• LED power indicator light.

• Thumbprint locator. • Molded straight blade plug. • Super flexible 6/3-8/1cable. • Comfort grip connector. • Easy Lock™ System. • Includes threaded ring and Easy Lock™ ring. • Watertight molded plug & connector ends. • High quality marine-grade construction.

16666 50A Cordset, 3-Pole, 4-Wire, 25ft. *#6152SPPRV-25 <u>1</u>*

COOPER WIRING 3-WIRE U-GROUND RUBBER CAP

Parallel blade with cord clamp. Rubber cap with reinforced zincplated, steel plate (.031" thick). Fiber cover included. Cord grips accept all cords from $1^{9}/_{6^{4}}$ to $9^{\prime}/_{6}$ dia. solid brass with #6-32 brass terminal screws backed out and staked. Grounding screw. Rated:15A-125V. 1875 Watts.

10481 3-Wire Male Cord Connector *#2867-BOX* <u>1</u>



No matter what your RV's power needs are, ParkPower adapters allow you to use a variety of RV park, storage or home electrical service options. ParkPower "Y" adapters will also solve different electrical power hook-up needs.

25 FOOT RV ADAPTER

• 50Amp 125/250-V locking connector with 30Amp 125-V RV straight blade plug (2-pole, 3-wire). • Allows coaches with 50A locking service to access 30A RV park service.

14012 RV Adapter 50A/30A, 25' (Not available in Canada) #124ARV-25 <u>1</u>

1 FOOT RV ADAPTER

· Same as above,1' long.

14013 RV Adapter 50A/30A (Not available in Canada) #124ARV <u>8</u>

ADAPTER

 50A locking connector with 15A straight blade plug. • Comfort grip connector. • Easy Lock™ system. • Includes threaded ring. Allows coaches with 50A locking service to connect to household power. Female 50A, 125/250-V 3-pole, 4-wire locking to male 15A 125-V.

14298 50A Twist Lock to 15A Straight (Not available in Canada) #150SPPRV <u>4</u>

Y ADAPTER

• 50A 125/250-V RV plug with two 30A female connectors. • Not weatherproof.

14148 50A 125/250-V Male 3-Pole, 4-Wire to Two Female 30A 125-V 2-Pole, 3-Wire RV (*Not available in Canada*) #169AYRV <u>1</u>

ParkPower

PARK POWER by MARINCO CONVERSION KITS

Marinco ParkPower makes hooking up your

RV's electrical service much easier. The Park-Power detachable power system uses the same rugged corrosion-resistant components developed for marine use. At the core is the Marinco inlet and connector with weatherproof cover. After installing the inlet on the side of the RV, the original power cord that came with the RV can be modified by installing the connector and cover on the severed end. Detachable power allows you to use a variety of power cords and adapters to make hook-up easier. All components are of the highest quality construction and built to give years of service. 5 year warranty. Easy-to-follow installation instructions make conversion to detachable power a snap.

50A CONVERSION KIT

Converts 50A hard wired RV power hook-up to detachable power hook-up. • Easy Lock™ system. • Has everything needed for conversion:
• 6344EL-BRV 50A contoured power inlet.
• 6364CRV 50A female connector (installs to RV power cord). • 7715CRV weatherproof cover with threaded ring. • Mounting gaskets.
• Electrical box. • Strain relief.

13671 50A Conversion Kit (*Not available in Canada*) *#50 ARV KIT* <u>1</u>

30A CONVERSION KIT



conversion: • 304EL-BRV 30A contoured power inlet. • 305CRV 30A female connector (installs to RV power cord). • 103RV comfort grip weatherproof cover with threaded ring. • Mounting adapters and gaskets. • Electrical box. • Strain relief.

13670 30A Conversion Kit (*Not available in Canada*) #30ARVKIT <u>4</u>

COOPER WIRING HEAVY DUTY CORD CONNECTOR

2-pole, 3-wire with cord clamp. Molded rubber construction will not chip or wear away, impact and water resistant. Steel cord clamp takes cords from $5/_{16}^{\circ}$ (.312) to $5/_{8}^{\circ}$ (.625) in diameter. Rated: 15A-125V. Capacity: 1875 Watts.

10480 Heavy Duty Female Cord Connector #2887-BOX 5







Complete electrical protection for your RV. Automatically shuts off the power when excessive voltage, Low (<102V) and High (>132V), or open neutral is present. Automatic reset on power restoration. Caution indicator light indicates: • Mis-wired Pedestal • Reverse Polarity • Elevated • Illuminated power status indicators. • Weather ground voltage 2 minute 15 second reset delay protects AC compressor. Fits inside RV's electrical compartment. Weather resistant. 30A - 1050 joules, 50A - 1750 joules. UL Listed.

> Hardwire Surge Guard: **10292** 120-240V/50A. 6" W x 12" L x 5" D #34560 1 **10293** 120V/30A, 6" W x 12" L x 4" D *#34520* 1

#AECM10086 2

surge protection. • 10 oz.

15296 30A Surge/Line Monitor

· Analyses circuits to verify pedestal power.

resistant.• Checks for Open Ground, Open

Neutral and Correct Polarity. • 1,020 Joules

ELECTRICAL Wiring Fuses

POWER CORDS & ACCESSORIES Battery Accessories Chargers & Inverters Cords & Adapters 12V Accessories Box/Hatch

In Section D: Meters/Testers

D

ARCON 110-VOLT PIGTAIL ADAPTERS

14368

Arcon 110V Pigtail Adapters adapt all brands of plugs. Made of durable PVC with solid brass contacts. The premium Pigtail Adapters feature a yellow cord that is more visible and a unique handle. The new handle makes plug extraction effortless and stores flat against the plug. The economy models come with a black cord, do not have a handle and are only available in bulk. The 110V flat wire pigtail economy adapters have easy grip on both ends and are manufactured of flexible flat bonded 10/3 gauge wire.



Switches

- 14397 L5-30 x 30A RV 12" Pigtail, CD/1 (Not available in Canada)
- #L53030R76012-C 25
- As part of a running change, color may vary due to availability thru the year (from black to yellow).



1372 14244 14366

110V ECONOMY SERIES FLAT WIRE PIGTAIL ADAPTERS (Not available in Canada)

• Easy grip on both ends. • Flexible flat bonded 10/3 gauge wire. • Bulk.

Economy Flat Wire Pigtail Adapter, Black: 14243 30A Female–50A Male, 18"

#655386A018 1 14244 50A Female–30A Male, 18" #055406A018 1

14246 30A Female-15A Male, 12" #075976A012 1



110V ECONOMY SERIES TEMPORARY PIGTAIL ADAPTERS (Not available in Canada)

- · Adapts all brands of RV plugs. · Made of durable PVC. • Solid brass contacts.
- Not UL listed.
 Bulk
- 14239 15A Female-30A Male, 18" #055876A018 1
- 14370 30A Female-15A Male, 9" #5657A009 1
- 14240 30A Female-15A Male, 18" #565976A018 <u>1</u>
- 14241 30A Female-50A Male, 18" #655986A018 <u>1</u>
- 14242 50A Female-30A Male, 18" #055476A018 <u>1</u>

14245 14365 14362 14367 14371 **110V PREMIUM SERIES TEMPORARY PIGTAIL ADAPTERS** (Not available in Canada)

ADAPTERS (Not available in Canada)

flat against the plug. • Flexible flat bonded

Premium Flat Wire Pigtail Adapter, Yellow:

10/3 ga. wire. • Packaged.

#464476A018-C 1

#434706A018-C <u>1</u>

#074476A012-C 1

14368 30A Female-50A Male, 18"

14372 50A Female-30A Male, 18"

14366 30A Female-15A Male, 12"

· Adapts all brands of RV plugs. · Made of durable PVC. • Solid brass contacts. • Handle makes plug extraction effortless and stores flat against the plug. • Not UL listed. • Yellow. • Packaged.

- 14362 15A Female-30A Male, 18" #435876A018-C 1
- 14245 30A Female-15A Male, 9" #5657A009-C 1
- 14365 30A Female-15A Male, 18" #564476A-018-C <u>1</u>
- 14367 30A Female-50A Male, 18" #464486A018-C <u>1</u>
- 14371 50A Female-30A Male, 18" #434776A018-C 1

◆ Not UPS-able; ▲ Hazmat terms apply; ^{LS} Limited Supply







CABLE & MULTI-PURPOSE HATCHES

Fuses 12V Accessories Battery Accessories Chargers & Inverters Cords & Adapters Box/Hatch Switches

14506

Notavailable



ELECTRICAL

Meters/Testers

Π

In Section D:



Wiring











PARALLAX POWER OUTLETS

Provide electrical receptacles in a single enclosure for RV, home and farm. Features: • NEMA 3R rainproof enclosure. • Unique cover design allows cord to be used when door is closed. • All components factory wired and assembled. • UL and CUL listed.

Order #	Models	Amps	Volts	Circuit Protect.	Neutral	Dimensions H x W x D	
14505	#PS13-HR	30	120	N/A	N/A	6-1/8" x 5-3/8" x 4-3/4"	
14508	#PS54-HR	50	120/240	N/A	N/A	6-1/8" x 5-3/8" x 4-3/4"	
14506 *	#PSC13-HR	30	120	30A-1 Pole	N-60	9-1/2" x 5-3/8" x 4-3/4"	
14507 *	#PSC41-GR-HR	30	120/240	20A-1 Pole 30A-1 Pole	N-60	12-3/8" x 7-1/8" x 4-3/4"	

Not available in Canada.

COOPER WIRING WEATHER BOX **PROTECTIVE COVER**

Manufactured to the industry's toughest standards, this solid body cover combines the best of advanced materials, technology and industrial design. Polycar-

bonate cover and back, plus a pre-mounted gasket, for years of solid protection. Easy-tomount inserts provide the flexibility of up to 98 different configurations. Moveable hinges allow maximum adaptability for mounting either horizontally or vertically in any type of application - vinyl, brick, concrete and a variety of other surfaces. Its deep, see-through architecture makes monitoring performance simple. Backed by 5-year Limited Warranty.

13791 Weather Box Cover, Single #WIU-1 <u>6</u>

JR PRODUCTS KEY LOCKS

Cam lock for replacement in B&B Molder hatches as well as any other place a barrel lock is needed. Comes keved for a 751 style key to match other compartments and hatches...

751 Key Code Lock Cam w/Key: 43018 Long, 1-1/8" Blade #00100 1 43026 Short, 5/8" Blade #00E00 1



JR PRODUCTS



Used on water, electric, gas hatches etc.

Clamshell packaging; 3" W x 5" H x 1" D:

44842 Hatch Lock with 1-1/8" cam #L100 1

44843 Hatch Lock with 5/8" cam #L110 1

44844 Replacement Key, Code 751, Pk/2 #L200 1

JR PRODUCTS HATCH INSTALLATION KIT

Installation kit with everything you need

to replace or install a hatch. Includes screws and premium butyl tape for a proper seal.

65439 Small Hatch Installation Kit (25" butyl tape & 12 screws) #04205 36

65440 Large Hatch Installation Kit (36" butyl tape & 10 screws) #04195 36



Large electrical hatch comes with two vermin doors that accept up to a 50 Amp cord. Built with a high quality plastic that won't fade of discolour. Resists road salts and acids. Paintable to match any exterior. Cutout dim.: 6" x11-1/16"; outside

dim.: 7-3/4" x 12-5/8". Polar White. 28699 Utility Center #ZH152-A 1



JR PRODUCTS MULTI-PURPOSE HATCHES

WITH FLAT BACK

Great hatch for customizing your application. Constructed for long life and will not fade or discolour due to UV rays or weather. Hatch is paintable to match the exterior of any RV with no preparation of its surface. Designed with a flat back to fit almost any use.

With Flat Back, Polar White: 28696 Cutout dim.: 4-3/8" x 3-1/8"; outside dim.: 6-1/4" x 5" #D6102-A 1 28698 Cutout dim.: 4-3/4" x 5-7/8"; outside dim.: 6-1/2" x 7-5/8" #G8102-A 1

WITHOUT BACK

Constructed of high-quality plastic for durability. Will not discolour and resists fading and road salt. Paintable to match any exterior with no preparation. It is constructed with an open back and a 1-1/8" collar for a variety of uses. Cutout dimensions. 4-3/4" x 5-7/8"; outside dimensions. 6-1/2" x 7-5/8". Polar White.

28697 Multi-Purpose Hatch, Without Back #E8102-A 1







Wiring

Π In Section D:

CABLE HATCHES • PLATES & RECEPTACLES

12V Accessories Battery Accessories Chargers & Inverters Cords & Adapters Box/Hatch Switches

RV DESIGNER UNIVERSAL ROUND **ELECTRIC CABLE HATCHES**

Includes two interchangeable rear buckets. One fits 3" hole, one fits 3-1/2". 3" bucket accepts 30 amp cord & plug; 3-1/2" accepts 30 or 50 amp. Unique design diverts water. Gasket & screws included; everything you need for easy installation. 5-1/8" diameter faceplate covers holes & marks from most other hatches. UV protected plastic. 1-yr. warranty.



ELECTRICAL CABLE HATCH

• Made of durable ABS plastic with snap-like catch. • 1" Back Opening. • Safely allows cord access while protecting your RV from pests.

Cable Hatch, Packaged: 20170 Colonial White #RE147C 12

20173 Polar White #RE147P 12

COOPER WIRING GROUND FAULT **INTERRUPTER**

Ground fault current interrupter receptacles. Designed to protect people from lineto-ground electrical shock hazards. Specification grade

with a GFCI rating of 15 amps, 120 C volts at receptacle, 20 amps, 125 volt feedthrough. UL listed 1-1/8" receptacle depth for extra wallbox

0

room. Fits standard 2-1/2" box.

With indicator light. Ground Fault Interrupter: 13038 Brown #VGF15B 10 **13219** Ivory *#VGF15V* 10 13039 White #VGF15W 10 Wall Plate Only for Ground Fault Interrupter: 10490 Brown Plate #2151B-BOX 10 **10491** Ivory Plate #2151V-BOX 10 16241 White Plate #2151W-BOX 10



Fuses

This is the hatch

you want!

Universal Round Electric Cable Hatch, Full-color Box of 5" x 5" x 5": 10639 White #B101 6 10642 Colonial White #B103 6



Weatherproof

replacement cover for duplex outlet. Works for electrical, TV, phone etc. 4-3/4" x 2-3/4". Metal base with white plastic cover. Gasket & mounting screw included. Pk/1 46241 Weatherproof Cover #E365 12

RV DESIGNER COVER

Clamshell packed.

85724 Weatherproof Cover, White #E465 12

COOPER WIRING DUPLEX RECEPTACLE

Universal grounding duplex receptacle. 2-pole, 3-wire. Automatic self-grounding mounting screws ground to any grounded metallic wall box, eliminating the use of a bonding jumper. Has wire pressure terminals, 15A-125V rating.

Duplex Receptacle, CD/1: 10484 Ivory (Shown) #270V 1 12339 White #270W 1

CHROME ROCKER SWITCH

On/Off rocker switch mounted on chrome mini plate. Individually bagged with header card. 10 amp rated, 12 volt.

10158 Wall Switch #11-0190 24

WINEGARD WINEGARD DUPLEX RECEPTACLE COVER

Weatherproof duplex electrical outlet cover to be used with any standard 117V duplex outlet. 14614 Cover, Ivory #WB-1110 12



COOPER WIRING PLATES & RECEPTACLES

WALL SWITCH PLATE

Non-flammable Bakelite wall switch plate features simplicity and beauty in design. Easy to clean. Short screws furnished.

Wall Switch Plate: 12196 LS Ivory #2134V-BOX 5 12336 White #2134W-BOX 5

WALL PLATE FOR RECEPTACLE

Non-flammable Bakelite; easy to clean. 2³/₄" x 4¹/₂". Short screws included.

Wall Plate for Duplex Receptacle: 12197 ^{LS} Brown #2132B-BOX 5 12198 Ivory #2132V-BOX 5 12337 White #2132W-BOX 5

BLANK WALL PLATE

This blank wall plate is made of easy-to-clean, fireproof melamine plastic. Plate provides a neat cover-up for junction box areas and outlets no longer in use.

Blank Wall Plate 12199 Brown #2129B-BOX 10 12200 Ivory #2129V-BOX 10 12338 White #2129W-BOX 10 **10948** LS Oversize Blank Wall Plate (3¹/₈" x 4⁷/₈"), Ivory #2142V-BOX 1



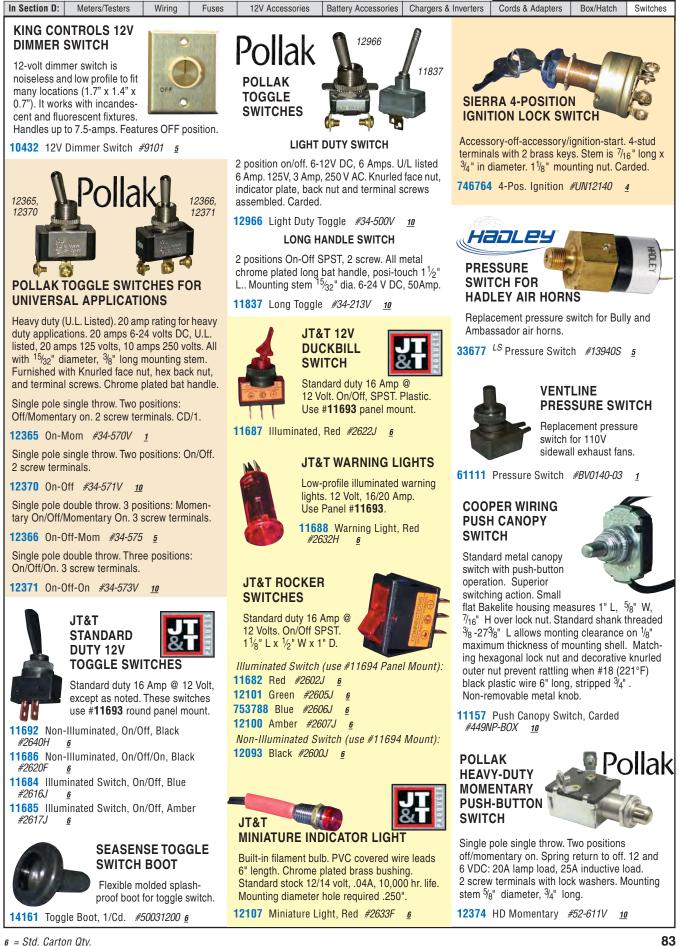


10482 Brown #270B 1





尾 Designer



SWITCHES

ELECTRICAL

D

<u>6</u> = Std. Carton Qty.

In Section D: Meters/Testers

Π





Wiring

Fuses

Jack/Stabilizer Hatches Used for electrical stabilizer

jacks, 5th wheel landing gear and high Amp motors. Made of high durability polypropylene with added UV protection. Polar White.

11411-11432 - Comes complete with our 15098 Mom-On/Off/Mom-On reversing motor switch which has the ratings of: 20 Amp @ 125 VAC, 15 Amp @ 250 VAC, 40 Amp @ 12 VDC. UL/CSA/VDE approved. O.D. 5" x 6-1/4". 11413 - 11420 - Comes complete with two of our #13635JR (S/O), which has the ratings of: 16 Amp @ 125 VAC(CSA), 15 Amp @ 125 VAC (UL), 10 Amp @ 250 VAC, 3/4 HP @ 250 VAC, 16 Amp @ 12 VDC. UL/CSA/CUL, IP55 and RoHS approved. O.D. 6-1/4" x 5".

Item #	JRP	Description	Price
11411	13765	Single Swith w/Hatch	
11432	V6D02-A	Repl. Hatch Only, f/11411	
11413	13775	Double Switch w/Hatch	
11420	H6D02-A	Repl. Hatch Only, f/13775	

Exterior **Access Hatch**

11411

11432

Comes complete with two of our 15085 Mom-On/

Off/Mom-On switch which has the ratings of: 13 Amp @ 125 VAC, 10 Amp @ 250 VAC, 5 Amp @ 14 V(T). UL/CSA/VDE approved. O.D. 6-1/4" x 5".

Item #	JRP	Description	Price
11414	13785	Double Swith w/Hatch	
11417	F6D02-A	Repl. Hatch Only	

Motor (-)

Motor (+) (+)

Motor (+)

Motor (-)



Replacement Slide-Out High Current Motor Switch

High output reversing motor switch. 40 AMP @ 14VDC peak. Switch Dim. = 1.85" x 1.2"

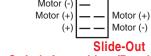
	Motor (-) Motor (+)
	(+) — Motor (-) Low Profile Slide-Out Switch w/Bezel
8	The large switch button makes this switch easy to use while the low-profile plate makes it fit neatly into any location. It is rated at 40 AMP

1

12V Accessories

@ 14 VDC peak, and 20 AMP continuous use, which means it can be used with reversing or switching motors used on most slide-outs. Cut Out = 1.67" x .95" (Outside: 2.87" x 1.87")

Item # .IRP Description Price **15144** 12345 Single, White, Pk/1 15145 12355 Single, Black, Pk/1 Motor (-)



Battery Accessories

Switch Assembly w/Bezel 12V 40 Amp high output slide-out switches are both durable and attractive. The pre-printed low profile bezel fits into any decor while the large rocker switches are easy to operate. The switches and housings are constructed of durable nylon for a long life and the terminals are made of copper alloy and/or silver plated copper alloy. Comes with an easy-to-read wiring diagram.

Single Cut Out Dim. = 1.67" x .95"

Item #	JRP	Description
14595	12075	Single, White, Pk/1
15143	12285	Single, Black, Pk/1

SPST On/Off Switch

> These great replacement switches will work for either replacements for existing assemblies or you can create your own assembly

to fit your specific need. Used in applications such as: water heater activation, electric steps, lighting fixtures, or just about anything else that needs a power switch. 16 Amp @ 125-250 VAC, 3/4 H.P. @ 125-250 VAC, 10 Amp @ 14V(T), 3 Amp @ 125V (L). UL/CSA/VDE approved. Cut Out = .67" x .50" (Switch = 1.285" x .830")

ltem #	JRP	Description	Pric
14267	12035	On/Off, White, Pk/1	
15134	12255	On/Off, Black, Pk/1	

SPST On/Off Switch - RED

Used in applications such as: water heater activation, electric steps, lighting fixtures, or just about anything else that needs a power switch. 8 Amp @ 125 VAC. 1/2 H.P. @ 125-250 VAC. UL/CSA approved.



Price

SPDT On/On Switch Two-way operation switch

Cords & Adapters

Switches!

SWITCHES

Chargers & Inverters

Load Power (+) Load used to activate an operation from two locations. 16 Amp @ 125-250 VAC, 3/4 H.P. @ 125/250 VAC, 10 Amp @ 14 VDC (T), 3 Amp @ 125V (L). UL/CSA/VDE approved. Cut Out = .67" x .50" (Outside = 1.285" x .830")

Box/Hatch

Switches

ltem #	JRP	Description	Price
17321	13075	White, Pk/1	
17322	13085	Brown, Pk/1	
17323	13095	Black, Pk/1	



DPDT switch is primarily used for choosing speaker locations, 16 Amp @ 125-250 VAC. 3/4 H.P. @ 125- 250 VAC, 10 Amp @ 14 VDC (T), 3 Amp @ 125V (L). UL/CSA/VDE approved. Cut Out = .67" x .50" (Outside = 1.285" x .830")


ltem #	JRP	Description	Price
17318	13035	White, Pk/1	
17320	13055	Black, Pk/1	



Off/Momentary-On Switch

DPDT switch is primarily used for hydraulic slideout rooms. 8 Amp @ 125 VDC, 1/2 H.P. @ 125-250 VAC, 9 Amp @ 14 VDC. UL/CSA/VDE approved. Cut Out = .67" x .50" (Outside = 1.285" x .830")

ltem #	JRP	Description	Price
17315	13005	White, Pk/1	
17316	13015	Brown, Pk/1	
17317	13025	Black, Pk/1	



accessories such as water heaters and electric steps. Normally used with Red Snap-In Switch Cover. Part #13125. 16 Amp @ 125 VAC. 3/4 H.P., 10 Amp @ 250 VAC 1/2 H.P., 10 Amp @ 12VDC, UL/CSA/VDE approved.

Cut Out = .687" x .50" (Outside = .812" x .625")

Item # JRP	Description	Price	Item # JRP	Description	Price	Item # JRP	Description	Price
14602 12095	White, Pk/1		14268 12045	Lighted On/Off, Red, Pk/1		17324 13115	Red LED Light, Pk/1	
15146 12295	Black, Pk/1							



