The Teresa Lozano and Joe R. Long Center for the Performing Arts

Debra and Kevin Rollins Studio Theatre Technical Specifications

For Questions concerning Technical Specifications, please contact: Production Supervisor - Blake Addyson (512) 457.5128 or <u>BAddyson@thelongcenter.org</u>



Contents

Seating and House Capacity	
Theatrical Lighting.	3
Theatrical Video & Projection	
Theatrical Sound	
Stage Area Power.	3
Rollins Studio Theatre Area Floor Plan)
Rollins Visiting Production Office)
House Repertory Light Plot	
Rollins Studio Theatre Photos	

Seating and House Capacity

The Debra and Kevin Rollins Studio Theatre, with its flexible black-box style seating configurations, may be used in a variety of configurations, with Wenger portable seating, for a fee. If you are interested in reconfiguring the seating unit in the Rollins Studio Theatre, please inquire with the Long Center's Production Department for a quote. Upon rental of the Debra and Kevin Rollins Studio Theatre, the seating will be set-up in the standard 138 seat configuration. There are doors located in each of the four corners of the room which provide performers and patrons with multiple entrances into the performance space. Additionally, a double door on the wall opposite of the control booth allows for scenery and equipment to be easily accessed from the backstage area. Wheelchair and ADA access are available in all seating configurations. Assistive listening devices are available upon request.

Maximum Seating Capacity: 229 seats Standard Configuration: 138 seats

For Seating Configuration options and diagrams, please contact the Production Department.

The Rollins Theatre must be restored to the standard 138 seat configuration if changed.

The theatre floor level and the control booth are ADA accessible. Assistive listening devices are available upon request.

Room Specifications

Dimensions: 60' x 46'-0"

Floor to Catwalk Height: 20'-0"

Control Room Dimensions: 26'-6" wide x 10'-8" deep

Catwalks

There are five rows of catwalks; each catwalk is 3'-2" wide

Stage Floor

The stage floor, in order of constructions, includes a resilient rubber vapor barrier, sleepers, 2 layers of 34" plywood, and topped with 14" Masonite.

Loading Access

The loading door is 8'-0" wide by 8'-0" tall.

The door from the loading area into the theatre is 7'-6" wide by 6'-10.5" tall.

The loading door is located on the east side of the Long Center. There is no loading dock on the stage floor level. A lift gate is required to unload heavy boxes and items into the Rollins Studio Theatre.

Dressing Rooms

There are two dressing rooms for cast and performers. These dressing rooms will accommodate 10 people each. Both are equipped with audio monitors (with independent volume controls) and video monitors (showing a view of the performance space). The audio monitors can receive announcements from the Stage Manager as well as "program" audio from the theatre. (1x) Wardrobe Rack per Dressing Room.

Laundry Rooms

Laundry facilities are available at stage level in the backstage area. There is one household size washing machine and one household size dryer. (1x) Steamer and (1x) Iron/Ironing Board.

Greenroom

A greenroom/lounge for performers is available in the backstage area.

Soft Goods:

Amount	ltem	Size	Material & Notes
8	Legs	12'-0"w x 19'-0"h	25oz Velour Sewn Flat w/ Grommets & Ties
2	Legs	10'-0"w x 19'-0"h	25oz Velour Sewn Flat w/ Grommets & Ties
1	Borders	44'-0"w x 6'-0"h	25oz Velour Sewn Flat w/ Grommets & Ties
	Traveler	2 panels; each 22'-0"w x	25oz Velour; w/ Traveler Track, & Pulley
1		20'-0" h.	
1	Black Scrim	38'-0"w x 19'-0"h	Black Sharkstooth Scrim w/ Grommets & Ties
1	White Scrim	38'-0"w x 19'-0"h	White Sharkstooth Scrim w/ Grommets & Ties
2	White Cyc	38'-0"w x 19'-0"h	White Muslin w/ Grommets & Ties

Theatrical Lighting

The Debra and Kevin Rollins Studio Theatre is equipped with a first-class lighting system including 2400-Watt high rise dimmers dedicated to the house light circuits. These advanced dimmers help to eliminate filament noise from the house light fixtures. This reduces the noise floor of the theatre. There is a house "rep" plot – this plot may be changed but must be restored at the end of the engagement. The following equipment is currently in inventory; The Long Center makes no guarantees as to future availability.

1	ETC ION - 4 DMX 512 universes, with a 40 fader expansion wing
184	2400-Watt Standard ETC Sensor Dimmers
4	6000-Watt Standard ETC Sensor Dimmers
21	2400-Watt Non-Dim Circuits
6	Portable 2-Port ETCNet2 DMX Nodes for DMX Output/Input
1	Wireless Remote Focus Unit
1	iPad Mini w/ ETC Remote Focus App

Fixture Inventory

78	Source Four ERS Bodies w/ 750-Watt Lamp
6	ETC 19-Degree Source Four Lens Tubes
24	ETC 26-Degree Source Four Lens Tubes
42	ETC 36-Degree Source Four Lens Tubes
12	ETC 50-Degree Source Four Lens Tubes
12	ETC 15-30 Degree Source Four Zoom ERS w/ 750-Watt Lamp
12	ETC 25-50 Degree Source Four Zoom ERS w/ 750-Watt Lamp
24	ETC Source Four PAR w/ 750-Watt Lamp
10	Altman Spectra Cyc 200
6	SeaChanger Color Mixing Units in 36-degree Source Four w/ 750-Watt Lamp*

^{*} Manufacturer's website about this product: http://www.seachangeronline.com/profile.html

Lighting Positions and Circuits

The handrails of the catwalks are the only permanent lighting positions in the theatre. Additional lighting pipes may be dead hung in any virtual position.

All circuits terminate in stage pin connectors. Non-dim circuits are relay-switched, suitable for powering motors and moving lights at 120v.

At the catwalk level there are 152 @ 20A circuits, 4 @ 50A circuits and 16 @ 20A non-dim circuits. Additional circuits are available at or near the stage in the following locations:

Location	# of lighting circuits
Ni a setta NA/a II	6 0 204 1 0 204
North Wall	6 @ 20A, 1 @ 20A non-dim
East Wall	9 @ 20A, 1 @ 20A non-dim
South Wall	6 @ 20A, 1 @ 20A non-dim
West Wall	9 @ 20A, 1 @ 20A non-dim
Backstage Area	2 @ 20A, 1 @ 20A non-dim

Lighting Network and DMX distribution

Ethernet ports for access to the ETCNET lighting network are distributed throughout the theatre. All data distribution is via the lighting network; there are no DMX dry lines in the facility. To protect the integrity of the lighting system, only approved equipment may be connected to the lighting network.

Cue Light System

- 1 Leon Audio 14-channel master control unit located in the control booth
- 6 Leon Audio QLS-B Mk3 cue light station

Connection jacks for cue light stations are available throughout the theatre.

Theatrical Video & Projection

The following equipment is currently in inventory; the Long Center makes no guarantees as to future availability.

Projector Amount	Manufacturer	Model	Description
1	Panasonic	PT-RZ870BU	8.5k Lumen DLP Projector. Inputs: VGA In (Dsub-15pin), DVI Digital Input, RGB In (BNC), HDMI, Network (RJ-45), RS232 (DB-9pin), HD-SDI (BNC), VGA Out (Dsub-15pin) Resolution: 1920x1200

Projection Sc	Projection Screen					
Amount	Manufacturer	Model	Description			
			Motorized projections screen. Permanently mounted to the south wall at catwalk level.			
1	DA-LITE	Professional Electrol	Screen is 16'x21'.			



Example of the Panasonic Projector and DA-LITE screen.

Theatrical Sound

Variable Acoustics

The Debra and Kevin Rollins Studio Theatre is equipped with a variable acoustic system using tracked, "walk-along" style variable acoustic curtains. This enables the room to become more 'live' or 'dead' depending on the needs of the event. All curtains are 25-ounce velour with 100% fullness. The following equipment is currently in inventory; the Long Center makes no guarantees as to future availability.

Loudspeakers/Amplification

All loudspeakers in the Rollins Studio Theatre are manufactured by Eastern Acoustic Works (EAW). The components are portable and may be set up according to the configuration of the performance space. The system uses various models of QSC amplifiers. Some of the speakers (indicated below) are hung in a "rep" plot configuration; these speakers can be moved but must be restored to their "rep" positions after the engagement.

Location	Quantity	Speaker Model	Amplifier Model
Portable (hung in "rep" position)	2	EAW KF300isr Full Range Cabinet	QSC CX702
Portable	2	EAW SBX200 Subwoofer	QSC CX902
Portable	4	EAW SM129z Monitor Wedge	QSC CX702
Portable	2	EAW JFx290 Full Range Cabinet	
Portable	4	EAW JFX88 Full Range Cabinet	QSC CX702
Portable (hung in "rep" position)	1	EV Xi-1082	QSC CX702

Available Amplifiers

Amount	Manufacturer	Model	Description
			2-Channel Power Amplifier.
			These amps can be used for EAW
			speakers: JFX290, SM129z, JFX88,
			& EV Xi-1082.
4	QSC	CX702	425W @ 8Ω. 700W @ 4Ω.
			2-Channel Power Amplifier.
			These amps can be used to power
			the EAW subwoofers, SBX200.
1	QSC	CX902	550W @ 8Ω. 900W @ 4Ω.

House Mixing Console

Amount	Manufacturer	Model	Description
			16 DCA/mute group, 4 xlr mic/line
			inputs/outputs, 4 RCA
			input/output, 48 input channels,
1	Allen & Heath	GLD-112	30 buses into 20 mix outputs

Outboard Equipment

Amount	Manufacturer	Model	Description
			24 input channels x 12 outputs
1	Allen & Heath	GLD-AR2412 Audio Rack	expander audio rack
			8 input channels x 4 outputs
2	Allen & Heath	GLD-AR84 Audio Rack	expander audio rack

Assisted Listening

A Sennheiser Infrared assisted listening system is available from Guest Services. Call for more information. The Americans with Disabilities Act requires this system.

Theatrical Intercom

The Rollins Theatre has a built-in four-channel Clear-Com system. There are connections in all production areas and backstage areas.

Amount	Manufacturer	Model	Description
4	Clear-Com	RS-601	Remote Belt Pack
2	Clear-Com	CC-260	Headset - Double Muff
4	Clear-Com	CC-95	Headset - Single Muff
1	Clear-Com	TW-40	Walkie-Talkie Interface

Microphones and Direct Input Boxes

Amount	Manufacturer •	Model	Description
4	Shure	SM57-LC	Dynamic Instrument Microphone
4	Shure	SM58-LC	Dynamic Vocal Microphone
4	AKG	535EB	Condenser Microphone
2	Shure	Beta 87C	Condenser Vocal Microphone
2	BSS	AR-133	Active Direct Box

Ancillary Equipment

Amount	Manufacturer	Model	Description
2	Whirlwind	MS-12-0-NR-050-SS	Microphone Sub Snake
2	Ultimate Support	TS-99B	Speaker Stands

Additional Audio Items available for rent.

Inquire with the Long Center's Production Department for current rental fees

Amount	Manufacturer	Model	Description	Cost
1	Shure	AD4D Wireless	Dual Channel G57 band	\$10/day \$25/Week
		Receiver	Receiver	\$10/day \$23/ Week
2	Shure	AD1 Beltpack	Transmitter	\$10/day \$25/Week
		Transmitter	with MKE2 Lavaliere Mic	\$10/day \$23/Week
2	Shure	AD2 Handheld Transmitter	Handheld	\$10/day \$25/Week
		(58,87)	Mic with built-in Transmitter	110, 00, 120, 1100

Stage Area Power

All connections and disconnections to these panels must be performed by house personnel. Nominal voltage is 120/208v 3 phase, 60Hz. All Cam-Lock for lighting power connections have neutral and ground reversed. The company switches for Audio power do not have neutral and ground reversed; they are Pin and Sleeve connections.

Company Switches

Amperage	Location	Connection Type	Notes
100 Amps	Rollins Backstage Area	Cam-Lok; Panel with Stage Pin	8 @ 20A stage pin,
		and Edison on Wall	8 @ 20A edison
100 Amps	South West Catwalk Level	Cam-Lok	
60 Amps	Rollins Backstage Area	60 Amp Pin and Sleeve*	Isolated Ground, Audio Only

^{*}The Rollins Theatre is also equipped with a Pin and Sleeve cable and a breakout box

A	mount	Manufacturer	Part #	Description
	1	Leviton	Connectors are 560P9W	50' 60-Amp Pin and Sleeve Cable
				60-Amp Pin and Sleeve Breakout
				Box with 12 circuit breakers with 2
	1	Union Connector	56DBT-06122U-IG	Edison connectors each.

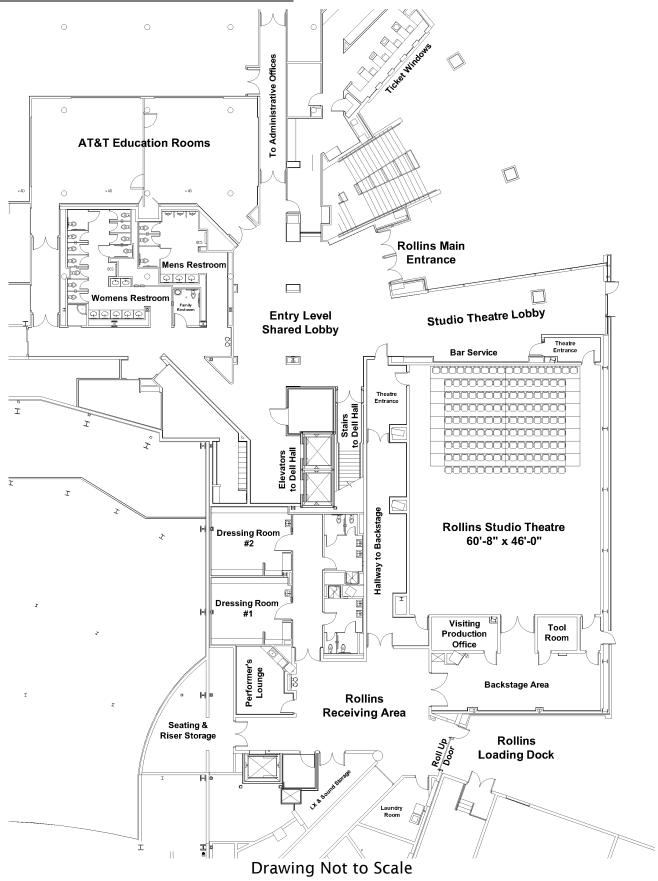
Theatrical Audio Power

In the Rollins Studio Theatre, there are numerous power outlets with orange Edison connectors. These have an isolated ground specifically for audio equipment. They should only be used for such. These outlets are also connected to the audio sequencer, which must be powered on at the audio rack to energize the outlets.

Theatrical Lighting Control Power

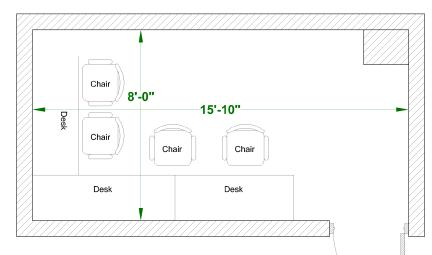
In the Rollins Studio Theatre, there are a few power outlets with blue Edison connectors. These are on the same power conditioner as the light board and should only be used for lighting control equipment.

Rollins Studio Theatre Area Floor Plan



Rollins Visiting Production Office

In the backstage area next to the loading doors



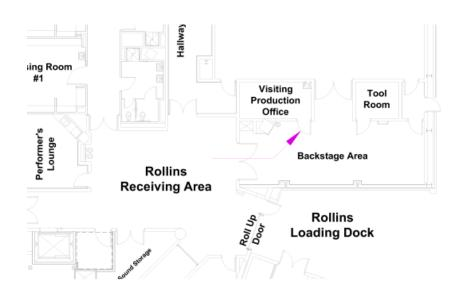


Office Information


- Phones

 512-457-5100 ext. 142
 512-457-5100 ext. 143

 The phones are IP-Phones and are provided.
- One network jack for wired Internet access available.
- Three desks and four chairs.




House Repertory Light Plot



Drawing Not to Scale AutoCAD, VectorWorks, and PDF formats available upon request

Rollins Studio Theatre Photos



End Stage medium Seating Configuration from the loading doors



Rollins Studio Theatre from the Control Booth

Rollins Studio Theatre Loading Dock



Rollins Studio Theatre Loading Dock