

Helping You Today So You Succeed Tomorrow




Debunking the Three Biggest Myths About Disability Benefits and Work

Date:

Wednesday, November 18, 2020

Time: 3-4:30 PM ET



Accessing Today's Webinar (Slide 1 of 3)

You can manage your audio using the audio option at the top of your screen (it will look like a microphone or telephone icon).







Accessing Today's Webinar (Slide 2 of 3)

All attendees will be muted, and we encourage you to attend by choosing "listen only" from the audio menu. This will enable the sound to be broadcast through your computer, so please make sure your speakers are turned on or your headphones are plugged in.

ow would you like to join the	e meeting's audio conference?
Dial-out [Receive a call from	the meeting]
+1 (USA) 🔻	
) Dial-in to the Audio Conferer	nce via Phone
	Join Listen Only



Accessing Today's Webinar (Slide 3 of 3)

If you do not have sound capabilities on your computer or prefer to listen by phone, dial:

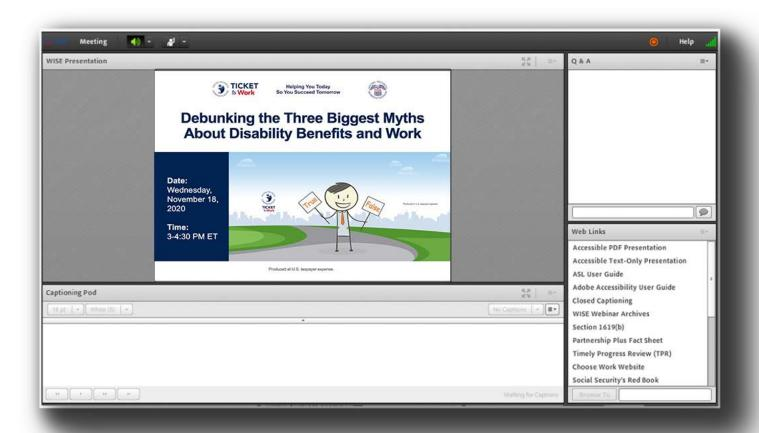
Toll-free number: 1-800-832-0736

Access code: 4189148#





Adobe Connect Platform





Adobe Connect Accessibility User Guide

Should you need assistance navigating Adobe Connect, the link below directs you to an Accessibility User Guide complete with a list of controls.

New Keyboard Shor	tcuts
CTRL + M	Toggle Microphone on (locked) or off.
CTRL + UP ARROW	Toggle Raise Hand Status.
CTRL + .	Toggle Full Screen Mode. Applies to currently selected Share Pod.
CTRL + '	Promote to Host. Requires selected attendee(s) in the Attendee List.
CTRL+]	Demote to Participant. Requires selected attendee(s) in the Attendee List.
CTRL + /	Promote to Preesenter. Requires selected attendee(s) in the Attendee List.
CTRL+,	Start/Stop Recording (toggle). For Start, brings up the Start Recording Dialog.
CTRL + \	End Meeting. Brings up the End Meeting Dialog.
CTRL + [Start/Stop Desktop Sharing. Applies to currently selected Share Pod.
CTRL + SPACE	Opens up left most menu for keyboard navigation.

http://bit.ly/adobe-accessibility



Captioning

- Real-time captioning is provided during this webinar
- The captions can be found in the Captioning pod, which appears below the slides
- You can also access captioning online: http://bit.ly/captions-nov2020



American Sign Language (ASL)


- If you're fluent in ASL and would like support during today's webinar, follow the link below that provides instructions to connect with an interpreter through the Federal Communications Commission (FCC) Video Relay Service (VRS)
- ASL User Guide: http://bit.ly/ASL-guide





Questions and Answers (Q&A)

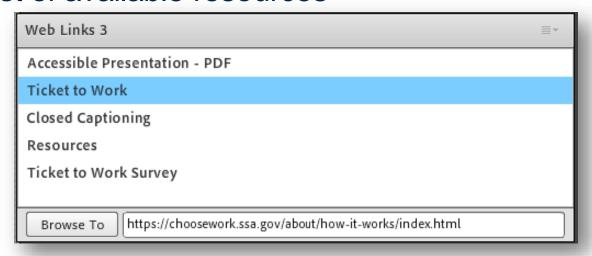
- For Q&A: Please use the Q&A pod to submit any questions you have during the webinar, and we will direct the questions accordingly during the Q&A portion
- If you are listening by phone and not logged in to the webinar, you may also ask questions by emailing them to webinars@choosework.ssa.gov





Webinar Online Resources

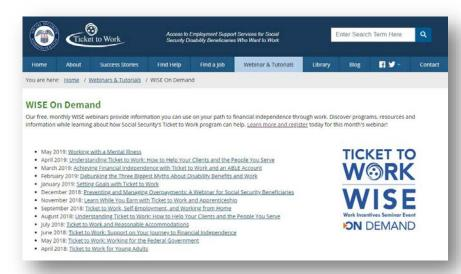
- Please use the Web Links pod to find the resources presented during today's webinar
- If you are listening by phone and not logged in to the webinar, you may email <u>webinars@choosework.ssa.gov</u> for a list of available resources





Archived Events


Please note: This webinar is being recorded, and the archive will be available within 2 weeks on the Choose Work website at http://bit.ly/WISE_OnDemand.





Technical Assistance

If you experience any technical difficulties during the webinar, please use the **Q&A pod** to send a message, or you may email webinars@choosework.ssa.gov.





Presenters

Welcome and Introductions

Moderator: Sarah Hyland, WISE Moderator

Presenter: Raymond A. Cebula, III, J.D., Cornell University



Welcome!

Thank you for joining us! Today we'll discuss and answer questions related to:

- Social Security Disability Benefits
- Social Security's Ticket to Work Program and Other Work Incentives
- Debunking the Three Biggest Myths About Disability Benefits and Work
- Putting It Together: That's the Ticket
- Additional Resources





Social Security Disability Benefits Program



Social Security Disability Insurance (SSDI)



Supplemental Security Income (SSI)



Starting the Journey

Only you can decide if work is the **right choice for you**.





Why Ticket to Work?

- Earning a living through employment is not something everyone can do, but it may be right for you. Once people understand the many free services and supports available to them, they often find that the rewards far outweigh the risks.
- If you take the time to learn about the employment services and supports available through the Ticket Program, you may be surprised! We're here to help you on your journey to financial independence.





What Is the Ticket to Work Program? (Slide 1 of 2)

Ticket to Work:

- Is a free and voluntary Social Security program
- Offers career development for people ages 18 through 64 who receive Social Security disability benefits and want to work



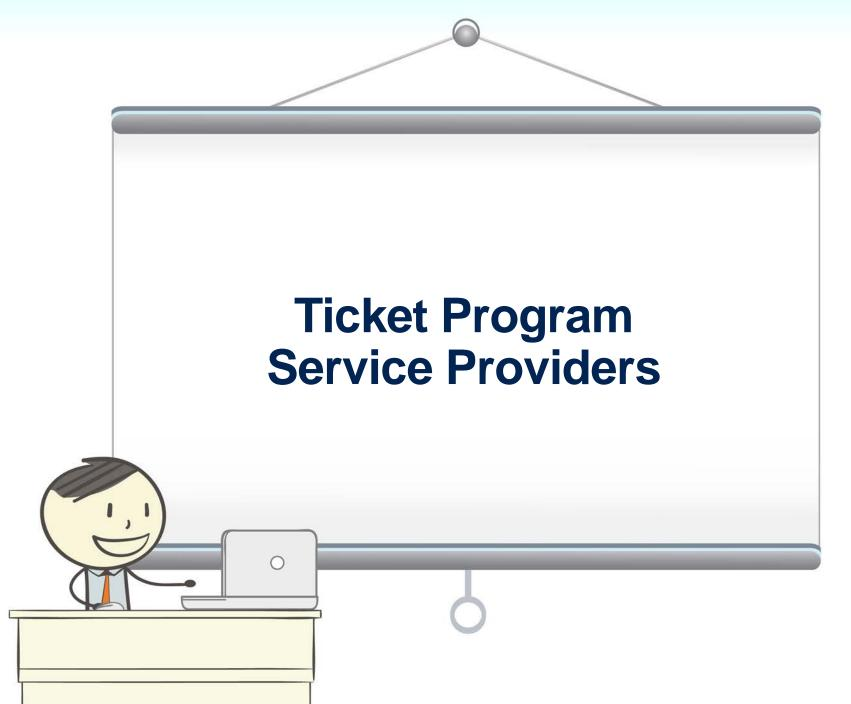


What Is the Ticket to Work Program? (Slide 2 of 2)

Ticket to Work connects you with **free employment services** to help you:

- Decide if working is right for you
- Prepare for work
- Find a job
- Succeed at work





Who Can Help You Achieve Your Work Goals?

Through the Ticket Program, you'll have access to a variety of **Ticket Program service providers**, including:

- Employment Networks (EN)
- Workforce ENs
- State Vocational Rehabilitation (VR) agencies
- Work Incentives Planning and Assistance (WIPA) projects
- Protection and Advocacy for Beneficiaries of Social Security (PABSS) organizations













Employment Network (EN)

An EN is a private or public organization that has an agreement with Social Security to provide **free employment support services** to people who are eligible for the Ticket Program.





 Many state public workforce systems, such as American Job Centers, are
 Workforce ENs



How Can Working with an EN Help You?

Services and supports are designed to help you on the path to financial independence through work and can include helping you to:

- Identify your work goals
- Write and review your resume
- Prepare for interviews
- Request reasonable accommodations
- Receive benefits counseling





State Vocational Rehabilitation (VR) Agency

A State VR agency provides a wide variety of services to help people with disabilities return to work, enter new lines of work, or enter the workforce for the first time. A State VR agency can offer benefits counseling and may also be able to help you with:

- Vocational rehabilitation
- Training and education

Some states have separate VR agencies that serve individuals who are blind and visually impaired.



What Is Partnership Plus?

Partnership Plus is an agreement that allows State VR agencies to partner with ENs to provide a transition of services for those who need ongoing support.

- VR agencies typically close a case approximately 90 days after you start working
- An EN may offer continued support services to maintain employment and increase your earnings over time



choosework.ssa.gov/library/partnership-plus



Work Incentives Planning and Assistance (WIPA) Projects

WIPA projects are staffed by Community Work Incentives Coordinators (CWIC) who:

- Provide free benefits counseling to Social Security disability beneficiaries about how work and earnings will affect your SSDI, SSI, Medicare or Medicaid, and other public benefits
- Help you understand Social Security Work Incentives and how they apply to you
- Explain the potential benefits of employment and dispel myths about working
- Help you decide if the services and supports from the Ticket Program are right for you



Whom Do WIPA Projects Serve?

The Ticket to Work Help Line will refer you to a WIPA project if you receive SSDI, SSDI-related Medicare, SSI, or SSI-related Medicaid and you:



- Are currently working or self-employed
- Have a job offer pending
- Are actively interviewing for jobs
 - Had an interview in the past 30 days
 - Have a job interview scheduled in the next 2 weeks
- Are age 14–25, even in the earliest stages of considering work



Protection and Advocacy for Beneficiaries of Social Security (PABSS) (Slide 1 of 2)

- PABSS organizations provide free legal assistance to people who receive Social Security disability benefits and who have disability-related employment issues
- PABSS services may include:
 - Legal support
 - Advocacy
 - Information to help beneficiaries resolve employmentrelated concerns with employers, Social Security, ENs, State VR agencies, WIPA projects, or others





Protection and Advocacy for Beneficiaries of Social Security (PABSS) (Slide 2 of 2)

PABSS services may also provide help with:

- Navigating organizations and services to support your effort to work and protect your rights
- Requesting reasonable accommodations in your college classes, training courses, licensing programs, and workplace



 Addressing other disability-based legal issues that are barriers to employment



Work Incentives

Work Incentives are special Social Security rules and programs that allow you to:

- Receive training for new skills
- Improve the skills you already have
- Pursue your education
- Try different jobs
- Start a career
- Gain confidence





How Do You Find a Service Provider?

- If you're ready to find a service provider, visit
 - choosework.ssa.gov/findhelp
- Search by:
 - -ZIP code
 - Services offered
 - Disability type
 - Languages spoken
 - Provider type (EN, Workforce EN, VR, WIPA, or PABSS)
- Or call the Ticket to Work Help Line for a list of service providers at 1-866-968-7842 or 1-866-833-2967 (TTY)
 Monday – Friday 8:00 am – 8:00 pm ET

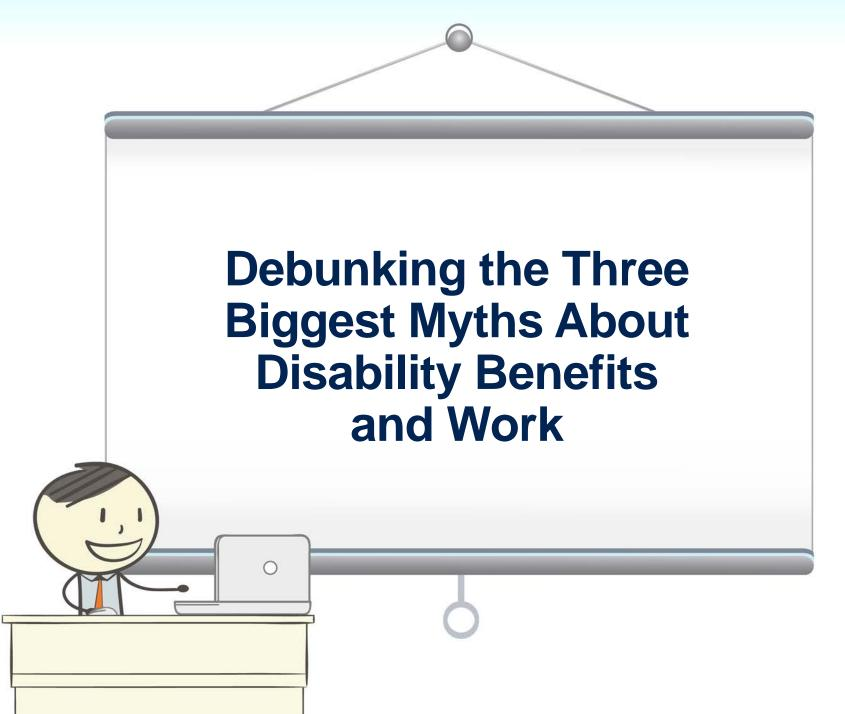




Questions?







Myth #1

If I go to work, I will automatically lose my Medicare or Medicaid.





Myth #1: FALSE

As long as you are receiving a benefit payment in any amount, you will keep your Medicare or Medicaid.

If your benefit payments stop due to earnings, you may be able to keep your Medicare or Medicaid indefinitely by using:

- Work Incentives
- Buy-in Programs (in many states)



37

Work Incentives and Programs to Help You Keep Medicare and Medicaid

Medicaid

- Medicaid While Working 1619(b)
- Medicaid Buy-in Program

Medicare

- Extended Period of Medicare Coverage
- Medicare for People with Disabilities Who Work





Medicaid While Working or 1619(b)

If you receive SSI, you may qualify for continued Medicaid coverage when your benefit payment stops due to earnings if you:

- Have been eligible for an SSI cash payment for at least 1 month
- 2. Continue to meet **Social Security's definition** of disability
- 3. Still meet all other non-disability SSI requirements
- 4. Need Medicaid benefits to continue to work
- Have gross earnings that are below your state's threshold of eligibility (see updated state thresholds amounts at: https://www.ssa.gov/disabilityresearch/wi/1619b.htm)



Medicaid Buy-in Program

Many states allow you to purchase Medicaid under a **Buy-in Program**. You may qualify if you meet the definition of "**disabled**" under the Social Security Act.

Also, each program is different, but most require that you have some earnings from work. Some allow you to have significant earnings from work or self-employment and greater savings than most Medicaid programs allow.

Under certain circumstances, people who receive SSDI benefits may be eligible for Medicaid Buy-in Programs.

You should check with your local Medicaid agency to find out what is available in your state.



Extended Period of Medicare Coverage (Slide 1 of 2)

Most SSDI beneficiaries whose benefits cease due to work will continue to receive, after their Trial Work Period, at least 93 consecutive months of:

- Hospital Insurance (Part A)
- Supplemental Medical Insurance (Part B), if enrolled
- Prescription Drug Coverage (Part D), if enrolled





Extended Period of Medicare Coverage (Slide 2 of 2)

To qualify:

- You must already have Medicare and be working at Substantial Gainful Activity
- You cannot be medically improved





Medicare for People with Disabilities Who Work (Slide 1 of 2)

After premium-free Medicare coverage ends due to work, you can buy continued Medicare coverage, as long as you remain medically disabled.

You are eligible to buy Medicare coverage if:

- You are not yet age 65; and
- You continue to have a disabling impairment; and
- Your Medicare stopped due to earnings from work





Medicare for People with Disabilities Who Work (Slide 2 of 2)

- For more information on enrollment periods or to make an appointment to enroll, please call the **Social Security** office at 1-800-772-1213 or 1-800-325-0778 (TTY) to find your local office
- For help with paying the premiums, please call Medicare at 1-800-MEDICARE or 1-877-486-2048 (TTY)
 - You will need your Medicare number
 - Be prepared to tell the representative your state





Questions?





Myth #2

If I use my Ticket to go to work, Social Security will conduct a medical review of my case, and I will lose my benefits.





46

Myth #2: FALSE

Social Security will not conduct a medical review if you participate in the Ticket Program with either an EN or your State VR agency:

 Before you receive a medical continuing disability review notice and

 You are making timely progress following your Individual Work Plan



Timely Progress Review (TPR)

Social Security completes a Timely Progress Review (TPR) to measure your success in achieving your work goals.

- You and your employment team create an Individual Work Plan (IWP) to identify:
 - Your work goals, including the amount of money you anticipate earning when you finish your plan
 - The supports and services you will receive to reach those goals
- Approximately every 12 months, Social Security reviews the progress you have made toward your work goals



Example of TPR Requirements

You are making timely progress if, at your first 12-month review, you have:

- Worked 3 out of 12 months earning more than \$910 per month (Trial Work Period amount in 2020)
- Completed 60% of a full-time course load for 1 year toward a degree or certification or toward a technical, trade, or vocational program

With each 12-month review period, the work or educational program requirements increase.



What Happens If You Don't Meet the TPR Requirements?

If you do not meet TPR requirements:

- You can continue to participate in Ticket to Work
- Your benefits payment and Medicare or Medicaid will not be affected

However, you will no longer be excused from a scheduled medical **Continuing Disability Review** (CDR).

Learn more about TPR: http://bit.ly/ticket-TPR



Myth #3

If my Social Security payments stop because I go to work, and then I have to stop working because of my disability, I will have to apply for benefits all over again.





Myth #3: FALSE



If your benefit payments ended because of your work and because of earnings from work, and you stop work within 5 years of when your benefits ended, you may be able to have your benefits started again right away through a request for a Work Incentive called **Expedited Reinstatement (EXR)**.

To apply, you must have the same disability (or a related one) that qualified you for benefits before. When you apply for EXR, you also must not be working at a substantial level, according to Social Security's definition.

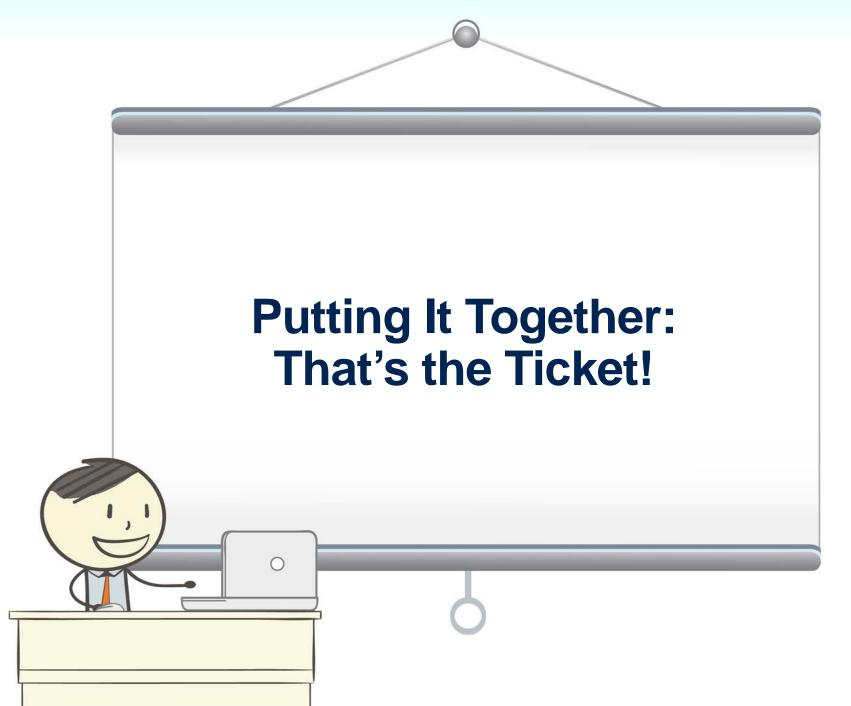


Expedited Reinstatement (EXR)

EXR is a Work Incentive that applies to both SSDI and SSI beneficiaries.

- Safety net for people who successfully return to work and lose their entitlement to SSDI or SSI benefits and work stops within 5 years of when benefits terminated
- Allows up to 6 months of temporary cash benefits while awaiting medical determination; you may also be eligible for Medicare and/or Medicaid during this provisional benefit period





Starting Your Journey

Only you can decide if work is the right choice for you.

It's a big decision that requires:

- Understanding how working will affect your Social Security disability benefits and other benefits
- Support finding and keeping a job





Social Security Work Incentives

More than 20 Work Incentives are designed to help you as you transition to the workplace and financial independence. The type of Work Incentives a person is eligible for depends on the type of benefit he or she receives (SSI, SSDI, or both).

Learn more at:

- choosework.ssa.gov
- www.ssa.gov/redbook






Hazel's Story (Slide 1 of 2)

Success Stories



Taking the Long Way Home




After years of struggling with her mental health and addiction, Hazel found the support she needed to create a path to recovery and work towards financial independence. Learn how work helped Hazel create a better future and achieve her goals.

https://bit.ly/hazel-success



Hazel's Story (Slide 2 of 2)







"Employment brought about a real turning point for me," she says. "It has been such a critical part of my recovery. Make no mistake... recovery is something you give away every day. The work I do here allows me to share my recovery with those who need it most."



99

a

TICKET to Work
Success Story



Questions?





How to Get Started

Social Security's Ticket to Work Program has a variety of service providers and other resources ready to help you get started!

Call the Ticket to Work Help Line:

- 1-866-968-7842
- 1-866-833-2967 (TTY)

Visit: choosework.ssa.gov

Connect:



Visit <u>choosework.ssa.gov/contact/index.html</u> to find us on social media and subscribe to blog and email updates!



Opt-In to Receive Text Messages

- Get advice and encouragement, and read stories about people who achieved financial independence with help from the Ticket to Work Program.
- If you're interested in receiving text messages from the Ticket Program, please text TICKET to 474747. Standard messaging rates may apply.



Join Us for Our Next WISE Webinar!



Date: Wednesday, December 16, 2020

Time: 3 – 4:30 PM ET

Register online: <u>choosework.ssa.gov/wise</u> or call **1-866-968-7842** or **1-866-833-2967** (TTY)



Tell Us What You Think!

Please remember to take our webinar survey!

A link will pop up after the webinar, or visit: choosework.ssa.gov/surveys/wise.



