



International Conference on Physical Protection of Nuclear Material and Nuclear Facilities 13-17 November 2017, Vienna

## Deterring, Protective, Delaying And Detective Application Security Controls For Nuclear Facilities

Ms. Deeksha Gupta AREVA GmbH, Erlangen, PhD Candidate Ms. Xinxin Lou Bielefeld University, PhD Candidate

Mr. Mathias Lange

Magdeburg-Stendal University of Applied Sciences, Institute of Electrical Engineering, Magdeburg

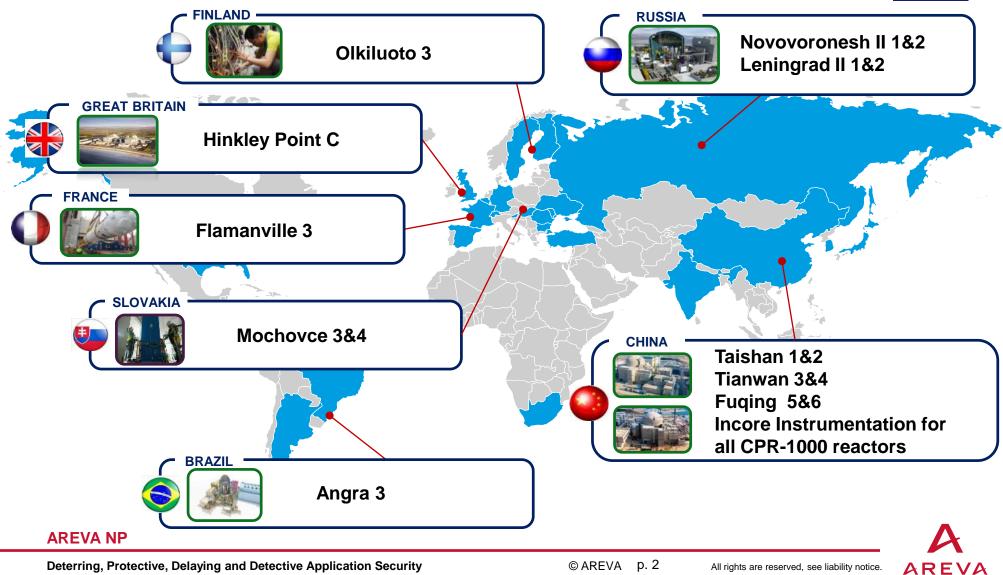
#### Dr. Karl Waedt

AREVA GmbH, Erlangen





## **Our Main Projects..**



Controls for Nuclear Facilities- Deeksha Gupta- 2017-11-16



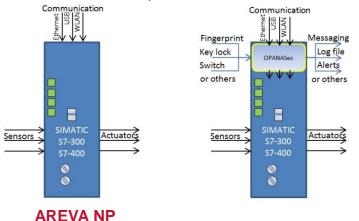
# **Our Portfolio in Security..**

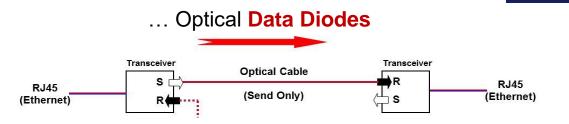
... Monitoring Equipment, e.g. SIPLUG with newest Industry 4.0 Interoperability

OPC Unified Architecture



#### .. OPANASec protection for SCADA





#### ... Customized Nuclear & Industrial Security Offers

Consulting	Products & Solutions	Services
ISMS: ISO/IEC 27000	Automation Security	Threat Analysis
Security Simulations	Application Normative Frameworks	Implementation of Countermeasures
Audit Support	Physical Protection	System Hardening
Awareness Trainings	Forensic Readiness	Surveillance & Tests

... Cybersecurity R&D

. . .



Deterring, Protective, Delaying and Detective Application Security Controls for Nuclear Facilities – Deeksha Gupta – 2017-11-16









## **Security Controls**



## **Security Controls Model**



## **3D Modeling of Physical Components**

## 5 Summary

#### **AREVA NP**

Deterring, Protective, Delaying and Detective Application Security Controls for Nuclear Facilities- Deeksha Gupta- 2017-11-16



All rights are reserved, see liability notice.



# Introduction





3

4

Security Controls Model

**3D Modeling of Physical Components** 



Summary





NEW

NP



## Introduction Types of Security Controls

- Security controls are applied:
  - To meet the main focus of security: availability and integrity
  - To minimize the risk of physical and cyberattack to the facility

Main types of security controls:

### Administrative

- e.g., risk management, personnel security, and training
- Technical
  - hardware or software components

### Physical

• fencing, lightning, doors, locks and security guards etc.



#### AREVA NP



# Introduction Scope of Security Controls

## Preventive Controls can be subdivided into:

### Deterring

• harder for attacker to come close to the target

#### Protective

- strong protection,
- e.g., unidirectional security gateway (data diode)

### Delaying

- login protected with a password
- delay in second attempt of password

## Detective Controls

## Corrective Controls

#### **AREVA NP**



All rights are reserved, see liability notice.



# Safety Defense-in-Depth (Safety DiD) and Security Defense-in-Depth (Security DiD)

## Safety DiD

- Derived from Nuclear Safety Objectives
- Traditionally considered in line with the Safety Culture

## Security DiD

**AREVA NP** 

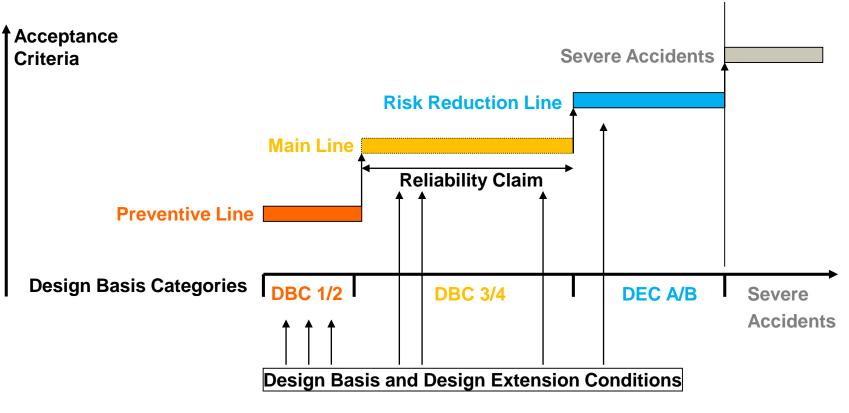
- Derived from Physical Security and Cybersecurity Objectives
- Basis for the Security Zone Model and Grading of Security Controls

All rights are reserved, see liability notice.





**Overall Safety Target** 





Deterring, Protective, Delaying and Detective Application Security Controls for Nuclear Facilities– Deeksha Gupta– 2017-11-16

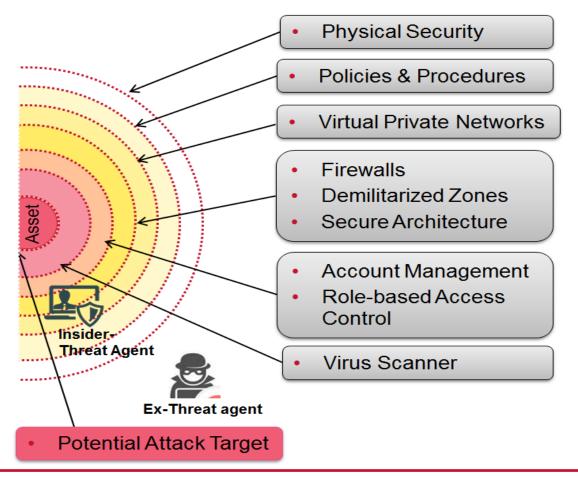




# **Security Defense-in-Depth**

Security controls should be placed to provide a security defense-in-depth

 $\rightarrow$  coordinated use of multiple security controls in a layered approach



#### **AREVA NP**

Deterring, Protective, Delaying and Detective Application Security Controls for Nuclear Facilities– Deeksha Gupta– 2017-11-16

**Δ R E \** 





Defend (L3)

AREVA

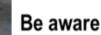


Detect & Resist (L2)





Deter (L1)



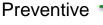
#### **AREVA NP**

Deterring, Protective, Delaying and Detective Application Security Controls for Nuclear Facilities- Deeksha Gupta- 2017-11-16



# **Security Defense-in-Depth**

 Protective: to assure the protection of an asset from an assumed specific security threat
 Deterrence and delay: to avoid the attack or at least delay that for long enough to counter act Preventive





- Detection of attacks: initially those that were not deterred, but may include
- attempts at attacks
  Assessment of attacks: to find out the nature and severity of the attack. For e.g., the number of false passwords entry
- Communication and notification: to make aware responsible authorities and/or computer systems from the attack in a timely manner

Corrective

- Network and system management play an important role in this work
- **Response to attacks**: involves the actions by responsible authorities and computer systems to minimize the effect of an attack in a timely manner





# **Security Controls**





Security Controls



Security Controls Model



**3D Modeling of Physical Components** 



Summary





NF





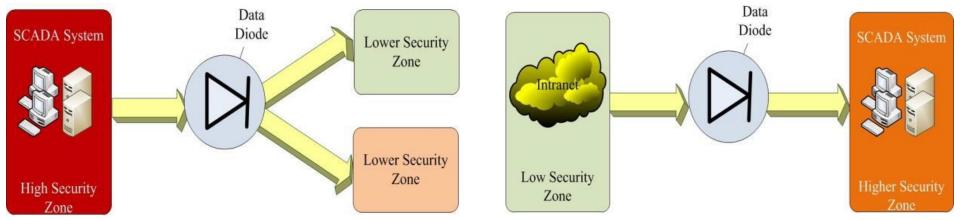
# **Preventive Controls**

To block an intruder from successful penetration of a physical security control of the facility

## Example:

security guard, security awareness training, video surveillance, firewall, Biometric access control, antivirus software, etc.

• Example of protective Control:



(a) Data Diode (High Security to Low Security Zone)

#### **AREVA NP**

Deterring, Protective, Delaying and Detective Application Security Controls for Nuclear Facilities- Deeksha Gupta- 2017-11-16 (b) Data Diode (Low Security to Higher Security Zone)





## **Detective Controls**

- To increase the protection from any malicious act by monitoring the activities
- Do not stop any malicious act to happen
- Detective Controls identify and log them
- Early detection of a malicious act enables a quick response
- Effectiveness of the security controls defined by probability of detection
- Examples:
  - Logging, e.g. card reader indication,
  - video surveillance (assuming appropriate lighting), alarms,
  - intrusion detection systems identifications, etc.



# Security Controls Model

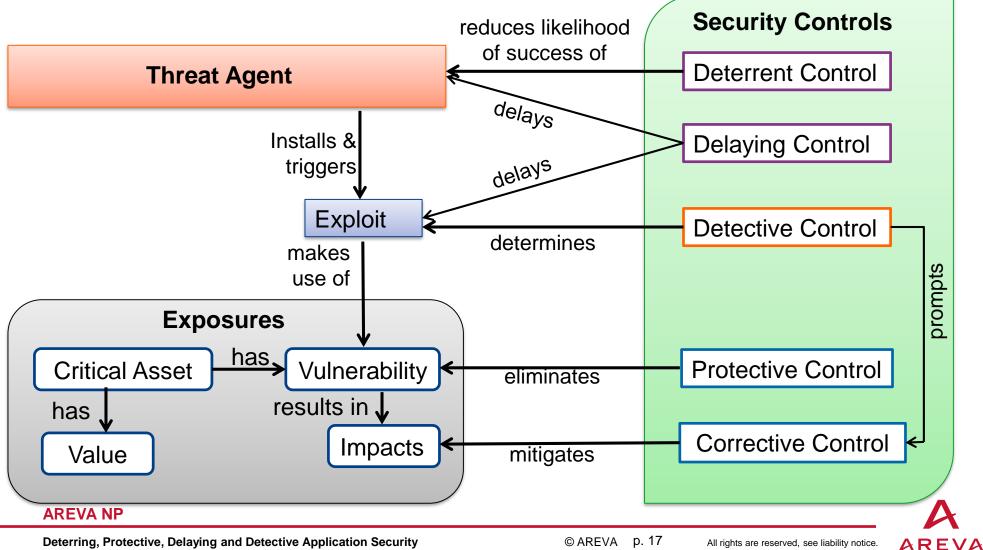


#### Outline









Deterring, Protective, Delaying and Detective Application Security Controls for Nuclear Facilities – Deeksha Gupta – 2017-11-16



# 3D Modeling of Physical Components







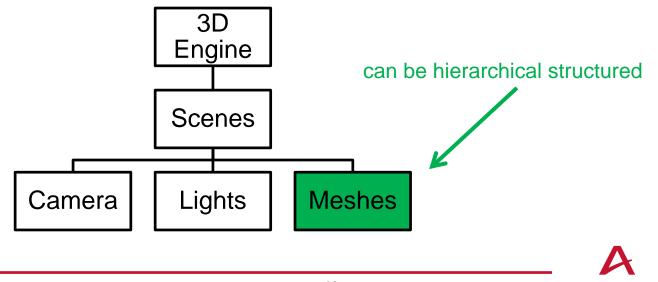
NP

NEV



# **Principle of 3D Modeling**

- ► 3D models represent virtual images with a internal hierarchical structure
- To develop a 3D model, a modeling tool with a 3D engine is required
- The 3D engine can manage multiple scenes
- A scene consists of one camera, a certain number of lights and several meshes
- The meshes represent a 3D model



#### **AREVA NP**

Deterring, Protective, Delaying and Detective Application Security Controls for Nuclear Facilities- Deeksha Gupta- 2017-11-16

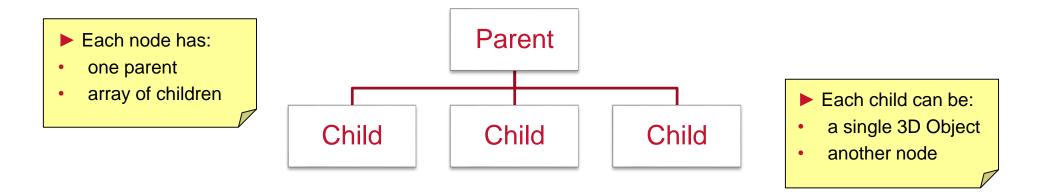
ARF



# **Principle of 3D Modeling**

The hierarchical structure helps to organize the 3D objects/ meshes

And should base on a graph with parent-child relationships:



=> This structure is going to help us to identify security zones and to place the security controls. *(Later more)* 

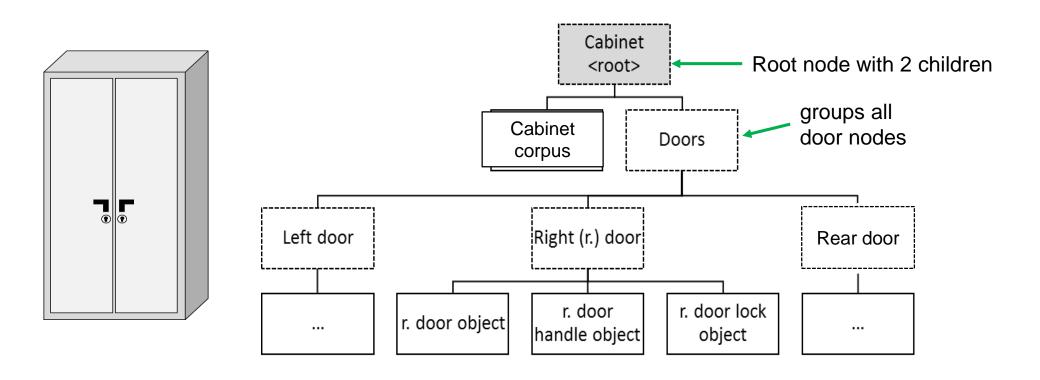
#### **AREVA NP**

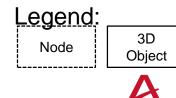
Deterring, Protective, Delaying and Detective Application Security Controls for Nuclear Facilities- Deeksha Gupta- 2017-11-16

AREV



# 1. Physical asset modeling: Cabinet example

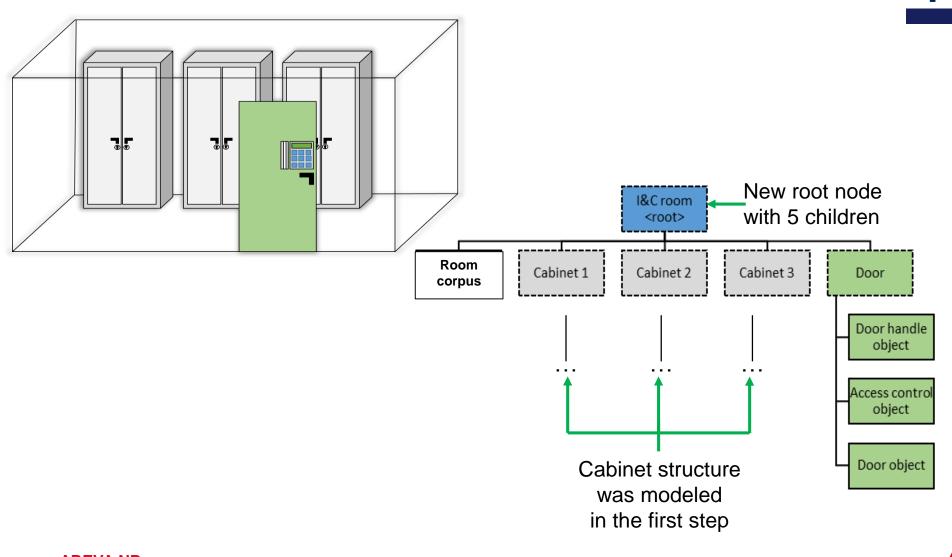




#### **AREVA NP**

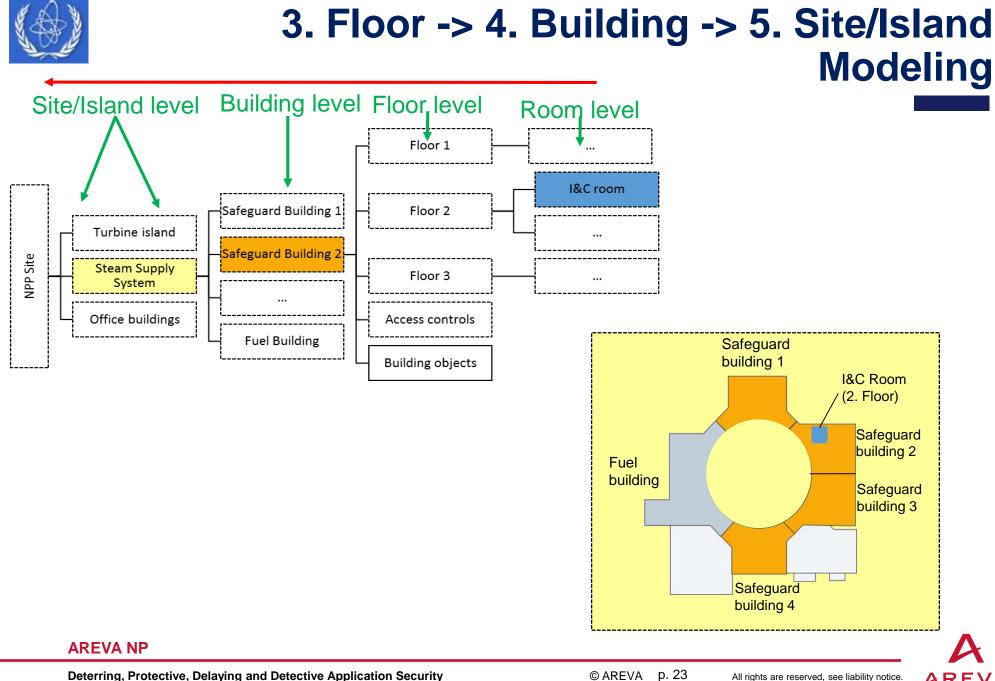






#### **AREVA NP**

Deterring, Protective, Delaying and Detective Application Security Controls for Nuclear Facilities– Deeksha Gupta– 2017-11-16 AREVA



Deterring, Protective, Delaying and Detective Application Security Controls for Nuclear Facilities- Deeksha Gupta-2017-11-16

Α



## **AutomationML**

The 3D Model with the hierarchical structure must also be stored persistently

AutomationML (IEC 62714-x) is a exchange format for plant engineering information and allows to store:

	Data Format	Standard
Geometry/ 3D data	COLLADA	coming soon
Kinematic data	COLLADA	coming soon
Logic data	PLCopen	IEC 61131-x
Topology/ Hierarchical structure	CAEX	IEC 62424

of single components or of a complete site.

AutomationML supports the combination of physical models with logical models

(For example: To combine the physical zones with the logical zones) AREVA NP

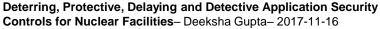




## Linking Security Controls

- The security relevant assets should be protected by security controls
- By developing a 3D Model with a hierarchical structure, the security controls can be placed at their effective position



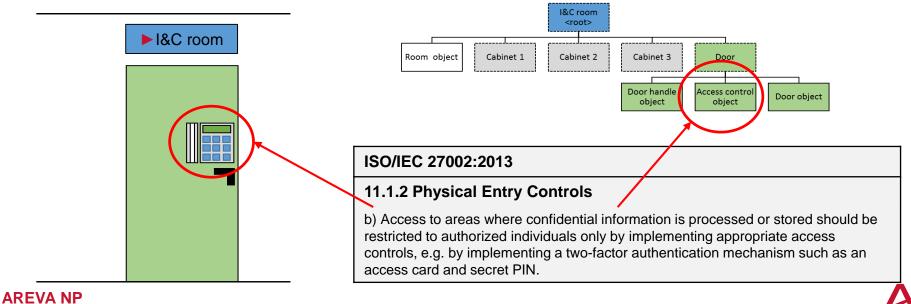


AREVA



## Linking Security Controls

- The security relevant assets should be protected by security controls
- By developing a 3D Model with a hierarchical structure, the security controls can be placed at their effective position
- To assure the correct implementation, the security controls are linked to the description and implementation guidance from IEC 62443-x-x and ISO/IEC 27002:2013




AREVA



## Linking Security Controls

Implementation of the persistent linking:

The general security standards like ISO/IEC 27002:2013 are hierarchically structured



• Each section of the standard should get a unique ID for the linking

#### **AREVA NP**


Deterring, Protective, Delaying and Detective Application Security Controls for Nuclear Facilities- Deeksha Gupta- 2017-11-16

ARE



# Implementation of persistent linking

The 3D Model is also hierarchically structured by the modeling procedure



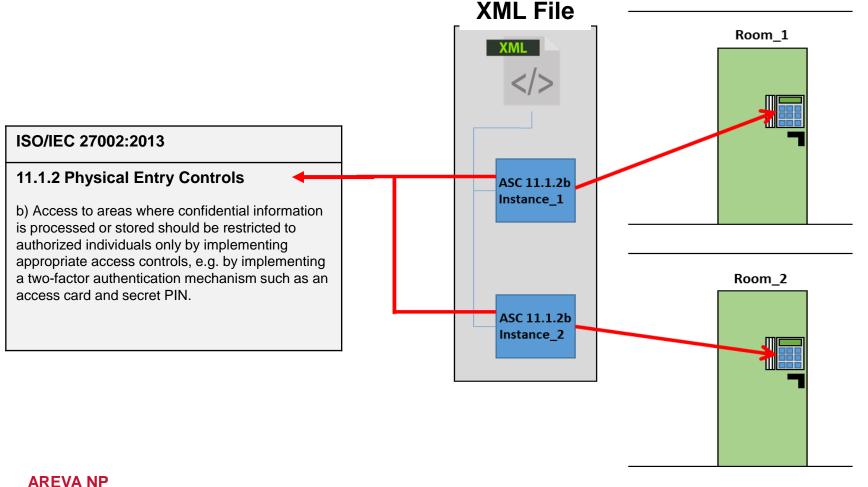
By modeling the 3D models with a graph, each 3D object should also get a unique ID for the identification



#### AREVA NP



# Implementation of persistent linking

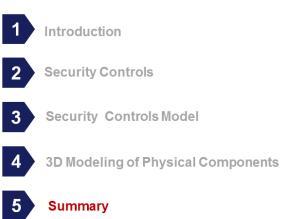




Deterring, Protective, Delaying and Detective Application Security Controls for Nuclear Facilities- Deeksha Gupta-2017-11-16



# Summary







NP

NEW







- Deterring, protective and delaying controls are comprised as preventive security controls [New IEC 63096]
- Strong preventive security controls is very important in the nuclear domain
- Strong protective controls, e.g., data diodes, effectively prohibit an attack
- Where strong protective security controls cannot be applied:
  - Deterring and delaying controls will add an additional layer of Security DiD
  - and reduce the WOP for threat agents
- Development of a 3D model:
  - Great potential to support the practical implementation for the physical security parts of the security standards
  - ◆ 3D Model are useful to place physical security controls at the effective positions





# Acknowledgement

Some of the modelling-analyses are being elaborated as part of AREVA's participation in the "SMARTEST" Cybersecurity Testing R&D with three German University partners, partially funded by German Ministry BMWi.



#### **AREVA NP**



# 66

Editor and Copyright [2017]: AREVA GmbH – Paul-Gossen-Straße 100 – 91052 Erlangen, Germany. It is prohibited to reproduce the present publication in its entirety or partially in whatever form without prior written consent. Legal action may be taken against any infringer and/or any person breaching the aforementioned prohibitions.

Subject to change without notice, errors excepted. Illustrations may differ from the original. The statements and information in this brochure are for advertising purposes only and do not constitute an offer of contract. They shall neither be construed as a guarantee of quality or durability, nor as warranties of merchantability or fitness for a particular purpose. These statements, even if they are future-orientated, are based on information that was available to us at the date of publication. Only the terms of individual contracts shall be authoritative for type, scope and characteristics of our products and services.





#### **AREVA NP**



International Conference on Physical Protection of Nuclear Material and Nuclear Facilities 13-17 November 2017, Vienna

## Deterring, Protective, Delaying And Detective Application Security Controls For Nuclear Facilities

Ms. Deeksha Gupta AREVA GmbH, Erlangen, PhD Candidate Ms. Xinxin Lou Bielefeld University, PhD Candidate

Mr. Mathias Lange

Magdeburg-Stendal University of Applied Sciences, Institute of Electrical Engineering, Magdeburg

Dr. Karl Waedt AREVA GmbH, Erlangen Thank you for your attention!

Thanks to the organizers!

