

8 November 2011

INVESTMENT OPPORTUNITIES IN MALAYSIA

Presentation by :
Ms. Aizah Abdullah
Director, ICT & Electrical Industries Division
MIDA





SOUTH KOREA-MALAYSIA KEY ECONOMIC DATA 2010

	South Korea	Malaysia
Land Area (sq km)	99,392 sq km	330,252 sq km
Capital	Seoul	Kuala Lumpur
Population	49.3 mil	28.3 mil
GDP	US\$ 832. 5 bil	US\$ 192.8 bil
GDP Growth (2010)	6.2 %	7.2 %
GDP Per Capita	US\$ 23,749	US\$ 8,140
Total Trade	US\$ 686.6 bil.	US\$ 280.4 bil.

MALAYSIAN ECONOMY







MALAYSIA'S KEY ECONOMIC INDICATORS

	2008	2009	2010	2011 Q2
Real GDP (%)	4.6	- 1.7	7.2	4.0
Inflation (%)	5.4	0.6	1.7	3.3
Per Capita Income (US\$)	7,737	6,764	8,140	9,204 <i>f</i>
Unemployment (%)	3.3	3.7	3.2	3.1
Trade Surplus (US\$ bil)	42.6	33.6	34.2	19.4
International Reserves (US\$ bil)	91.4	96.7	106.5	136.1*
Retained Imports Equivalent (months)	7.4	9.7	8.5	9.6*



INVESTMENT

from South Korea



IMPLEMENTED PROJECTS BY COUNTRY

Rank	Country	No. of Projects	Investment (US\$ Billion)
1.	Japan	2,360	18.69
2.	USA	692	15.71
3.	Singapore	2,654	6.82
4.	Germany	339	5.16
5.	Taiwan	1,526	4.74
6.	Netherlands	177	4.02
7.	Korea, Rep.	296	2.72
8.	United Kingdom	394	1.70
9.	Spain	6	1.22
10.	India	106	1.13

MAJOR KOREAN COMPANIES IN MALAYSIA

Company	Products		
Samsung Group of Companies	Colour monitor, chassis, printed circuit board, colour television receiver, microwave oven, etc.		
Global Bio-Diesel Sdn. Bhd.	Biodiesel, crude glycerine and refined glycerine		
Kiswire Group of Companies	Wire rope offshore, mining ropes, synthetic fiber rope parallel wire strand for bridge cable etc.		
Dongwha Fibreboard Sdn. Bhd.	Medium density fibreboard, particleboard melamine medium density fibre board, melamine impregnated paper.		
Kiswel Sdn. Bhd.	Alloy steel wire of mag 'metal active gas' (gas shielded welding solid wire), flux cored welding wire and arc welding electrode		

IMPLEMENTED PROJECTS FROM ROK BY MAJOR INDUSTRIES

Industry	Number of Projects	Investment (US\$ million)	
Electronics & Electrical Products	88	922.0	
Non-Metallic Mineral Products	18	604.9	
Basic Metal Products	20	299.6	
Petroleum Products (Inc. Petrochemicals)	1	279.8	
Fabricated Metal Products	24	198.7	
Chemical & Chemical Products	15	133.7	
Wood & Wood Products	23	91.4	
Transport Equipment	30	62.8	
Rubber Products	17	26.7	
Plastic Products	19	25.1	
Others	41	72.9	
TOTAL	296	2,717.6	



PROMOTED ACTIVITIES / PRODUCTS

High technology, capital intensive & knowledge driven industries:

- Alternative Energy Sources
- Biotechnology
- Advanced materials
- Advanced electronics
- Optics and photonics
- Petrochemicals
- Pharmaceuticals
- Medical devices
- ICT
- Aerospace


Industries manufacturing intermediate goods:

- Machinery & equipment
- Components & parts
- Moulds and dies

Resourced-based industries:

- Food
- Value-added products from natural resources







PRIORITY SERVICES SECTOR

Targeted Services

- Regional Establishments
- Business and professional services
- Logistics
- ICT services
- Distributive trade
- Education and training
- Health
- Tourism







INVESTMENT POLICIES

Manufacturing License

 Automatic approval for non-sensitive industries

Equity Guidelines

 100% foreign equity ownership is allowed

Repatriation of Profits

 No restriction imposed on foreign companies investing in Malaysia



INCENTIVES

Pioneer Status

Income tax exemption ranging from 70%-100%; 5-10 years

Investment Tax Allowance

60%-100% on qualifying capital expenditure; 5-10 years

Incentives


Reinvestment Allowance


60% on qualifying capital expenditure

Import Duty & Sales Tax Exemption

For raw materials and machinery and Equipment

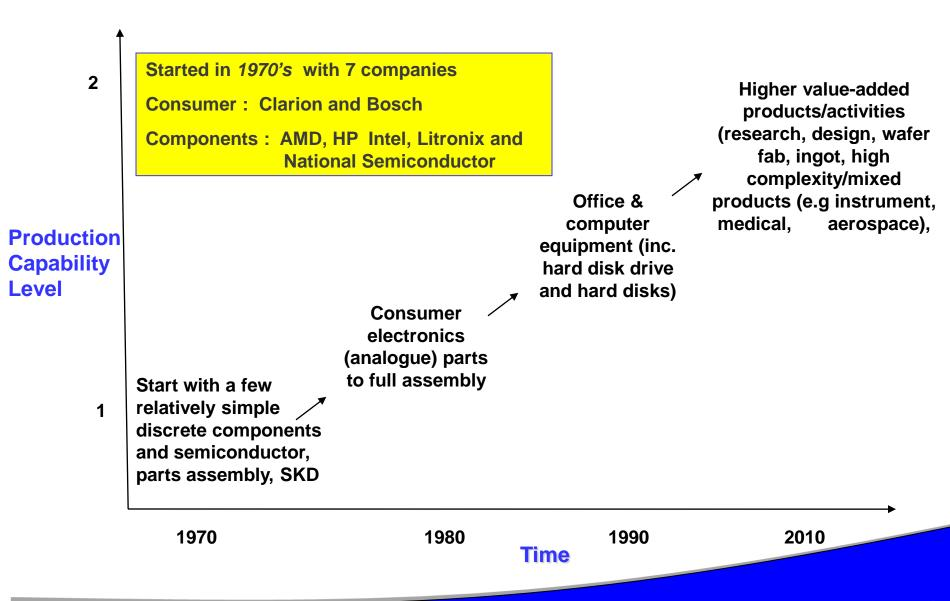






ELECTRONICS INDUSTRY IN MALAYSIA

EVOLUTION OF ELECTRONICS INDUSTRY



MNC'S IN THE ELECTRONICS INDUSTRY







































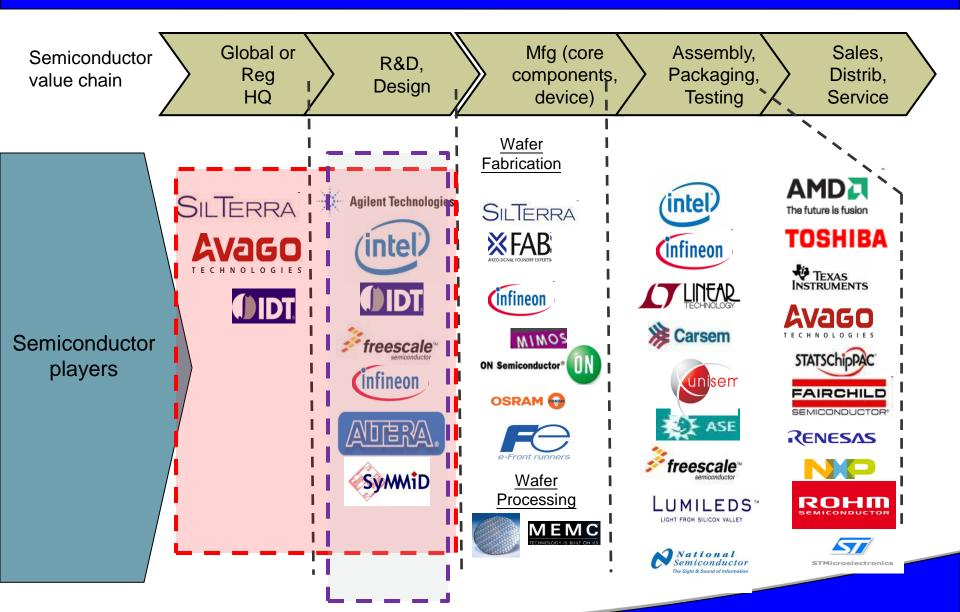








SEMICONDUCTOR ECOSYSTEM







SOLAR PHOTOVOLTAIC (PV)

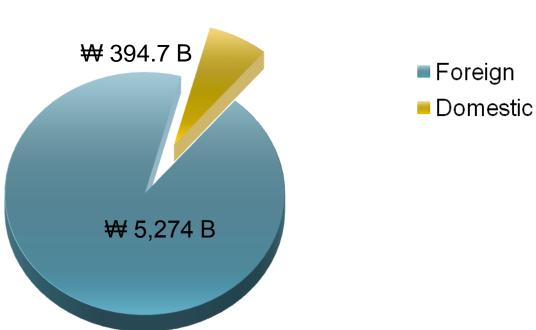
INVESTMENTS IN PV MANUFACTURING

No. of Solar Manufacturing Projects Approved : 25

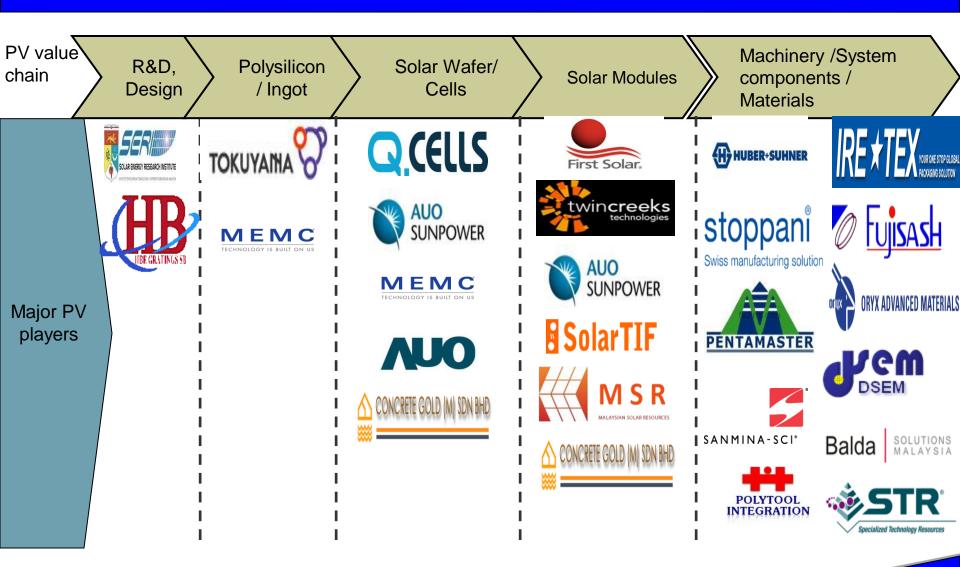
• Total investment : ₩

: ₩ 5.67 trillion





SOLAR PHOTOVOLTAIC CLUSTER



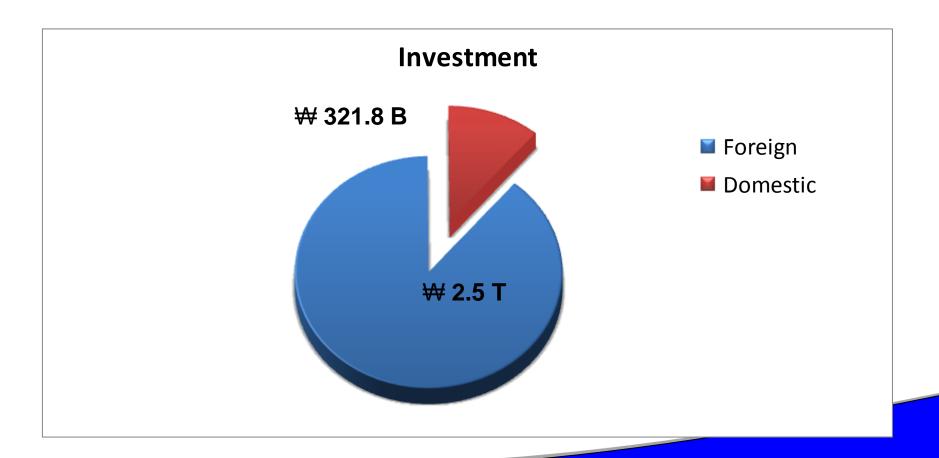


LED INDUSTRY IN MALAYSIA

INVESTMENTS IN LED

• No. of LED Manufacturing Projects Approved : 26

• Total investment : ₩ 2.8 trillion



LED CLUSTER

SSL Value chain	Materials, Substrates	Epitaxy, wafering	Wafer fabs	Packaging & testing	SSL systems integration
Process and Activity	Raw materials (slicing, polishing)	Coating of wafers	Etching of wafers, metalization, lithography	Bonding of integrated circuits to substrates, encapsulation	Development of SSL components (e.g. thermal, optics) and applications
Companies In Malaysia	Rubicon Technology Evolving Science. Evolving Solutions.		OSRAM OSRAM	PHILIPS LUMILEDS AVAGO TECHNOLOGIES TECHNOLOGIES DOMINANT Opto Technologies Innovating Illumination WICHIA Globatronics Frankley Bar CHUCONGULTON	SILQ Globetronics P-PLUS SUPPREME CS OPTO
Supporting Companies	TOKYO ROP	E UMS GROUP FLSOFT RESEARCH	ISO TECHNOLOGY SDN. BHD.	MASTER Z	VITrox [®] Innovating vision DSEM

ICT INDUSTRY

Computer & computer peripherals and Data Storage Devices

Project approved : 147
Plants in operation : 116

Major Companies:

















ICT INDUSTRY

> Telecommunications equipment / devices

Project approved : 214 Plants in operation: 133

Major Companies:



























MALAYSIA'S INTERNATIONAL RANKINGS

3rd Attractive Location For Outsourcing Destinations

- A.T. Kearney Global Services Location Index 2011

16th Most Competitive Economy In 2011

Institute Management of Development

4th For Investor Protection

- Forbes Report 2010

8th Greatest Level Of Opportunity To Global Investors

- International Business Report 2010 (IBR 2010)

20th For FDI Confidence Index 2010

- A.T Kearney

23rd For Ease Of Doing Business

- World Bank's Doing Business 2010 Report

FACILITATION OF INVESTMENT

MIDA AS A ONE-STOP CENTRE:

- Pre-investment facilitation
- Evaluation of application for Licence & Incentives
- Approval of Investment
- Follow-up on Implementation of Investment

MIDA

