

Dissolution Testing and Analysis

DISSOLUTION SYSTEMS SOURCE BOOK

2017-2018 Edition







AGILENT SITES AND SERVICESFOR YOUR DISSOLUTION WORKFLOW



Agilent Dissolution Systems Digital Source Book

www.nxtbook.com/nxtbooks/agilent/dissolution_sourcebook/index.php

Dissolution Exchange

www.dissolution.chem.agilent.com

Dissolution 1-on-1 Training

www.dissolution.chem.agilent.com/learn/dissolution-1-on-1

Dissolution Hotline (Email Address)

dissolution.hotline@agilent.com

Dissolution Discussion Group (DDG)

www.dissolution.com

Welcome

Agilent Technologies, Inc. is well known within the pharmaceutical community for its broad portfolio of instruments and supplies, and now offers a variety of dissolution and pharmaceutical testing equipment. Agilent's unique position as a leader in analytical instruments allows us to meet all your needs for equipment, software, and reporting packages, qualification documentation and services, training and postsale support — anywhere you operate around the globe.

The latest edition of the Dissolution Source Book provides a detailed view of this portfolio, including dissolution apparatus, automated systems, calibration and verification tools, dissolution software, analytical UV-Vis and HPLC integration and physical testing. Here you will find in-depth product descriptions, regulatory information, useful tips, specifications and ordering details for thousands of Agilent dissolution products.

There is also a digital version of this Dissolution Source Book. The Dissolution Systems Digital Source Book contains many videos as well as links to white papers, webinars, posters, and presentations. Access the digital version at

www.nxtbook.com/nxtbooks/agilent/dissolution sourcebook/index.php

Agilent chemists are always available to assist you with dissolution questions.

Contact our Dissolution Hotline at **dissolution.hotline@agilent.com.**More information is available by visiting **www.agilent.com/lifesciences/dissolution** or by contacting your local Agilent representative.

Table of Contents

1 Market Solutions and Indust	try Information 3	4	Qualification Tools	85
Market Solutions	4		280-DS Mechanical Qualification System	86
Industry Information	8			
		5	Automated Dissolution Sampling Systems	
2 Dissolution Apparatus and A	Accessories 11		and Accessories	89
Apparatus 1,2,5,6 and Intrinsic –			850-DS Dissolution Sampling Station	90
708-DS Dissolution Apparatus				
dissoGUARD and dissoShield		6	Automated UV Dissolution Systems	95
708-DS Accessories			UV Dissolution Systems	
Baskets, Paddles and Shafts			Cary 8454 UV Dissolution Systems	
Vessels			UV-Vis ChemStation Software	
Dissolution Accessories			Cary 60 UV Dissolution System	111
Baskets, Paddles, Shafts			Cary WinUV Dissolution Software	117
Dissolution Vessels				
Conversion Kits		7	Content Uniformity	125
Capsule Wire Weights and S			,	
·		0	HDLO Oct Consent Oct	404
Sampling and Temperature Mear		8	HPLC Solutions and Software	
			Agilent InfinityLab LC SeriesIntegrating Dissolution and HPLC	
GE Whatman Filter Plates			integrating dissolution and the Commission	134
Evaporation Covers				
Transdermal Delivery System		9	Disintegration Apparatus	135
USP Apparatus 5,6, and 7			100 Automated Disintegration Apparatus	136
Enhancer Cell				
Intrinsic Dissolution Apparat		10	Accessories and Replacement Parts	
Verification Tools			for Legacy Products	139
Water Baths and Heater/Circ				
Apparatus 3 — BIO-DIS Reciproc	= :	11	Service and Qualification	163
Apparatus 7 — Reciprocating Hol	* *		Out vice and edumoution	100
400-DS Apparatus	75			
		12	Educational Services and Industry Support.	169
3 Dissolution Software	81			
Dissolution Workstation Softwar	re 82	13	Index	181



Market Solutions and Industry Information

Market Solutions

Agilent Solutions for the Pharmaceutical Industry

About Agilent

Agilent Technologies is the world's premier measurement company. Through the company's acquisition of Varian, Inc. in 2010, we expanded our already extensive product portfolio for the pharmaceutical industry. The former VanKel Technology Group, which Varian acquired in 2001, offered many instruments for testing and evaluating pharmaceutical dosage forms including dissolution and disintegration. These products and accessories are now fully integrated in the worldwide Agilent distribution network.

Agilent's history spans back to 1939 when Bill Hewlett and Dave Packard started HP and helped shape the technology industry from what is now Silicon Valley in California. Agilent began operating in 1999 as an independent company, but retained the historical HP commitment to innovation and contribution, uncompromising integrity, teamwork, trust and respect for the individual.

Practical Solutions for Pharmaceutical Testing

With a rich history in supporting the pharmaceutical industry, Agilent offers solutions for drug discovery, development, and manufacturing. The addition of the dissolution business furthers Agilent's support of the pharmaceutical industry through a portfolio of leading dissolution instrumentation and services. Being part of a company that provides the leading UV-Vis and HPLC solutions to the pharmaceutical industry allows us to offer complete workflow solutions, from dissolution apparatus, sampling devices, analytical instruments and the software to control them.

We manufacture dissolution instrumentation to test nearly every dosage form produced. Our staff of application chemists can assist you in selecting the right apparatus and accessories for your method. Whether in R&D or QA/QC, when analyzing those samples, we offer industry leading UV-Vis technology through the Cary 60 and Cary 8454 spectrophotometers. We can help you automate your workflow with offline or online solutions. Should your methodology require HPLC analysis, we have you covered there as well. The Agilent InfinityLab LC Series, with its flexible, modular design, ensures configurations ideally suited to meet your application requirements.





Workflow Enhancements

We strive to provide solutions for every type of dissolution user, from routine applications to early drug development. Our equipment is designed to be easy to use, flexible and modular in nature. As the workload increases, we offer greater degrees of automation, both in the dissolution test run and sample collection as well as the data analysis and reporting. Purchasing a dissolution system from Agilent ensures you have one vendor to turn to should you have questions or require assistance, resulting in less downtime and better utilization of your equipment.

Quality

At Agilent, we believe that our customers define quality. They do this every day with the products and services they purchase. Customers buy based on perceived value, that is, they measure the benefits against the costs and select the product and experience that provides superior value. We, therefore, define quality as customer-perceived value.

Agilent products are designed to meet or exceed current published pharmacopeia, as well as FDA and ASTM, requirements at the time of manufacture. Our goal is to supply you with the highest quality pharmaceutical testing solutions on the market. Agilent's quality management system provides you the assurance that our company has the requisite quality system in place to support your activities around the globe.

Agilent Technologies Quality Policy

Agilent will earn customer loyalty by providing products, services and interactions of the highest quality and greatest value. To achieve this result, we will:

- Ensure that all of our products comply with applicable safety and regulatory requirements.
- 2. Ensure our products meet or exceed their published specifications.
- 3. Maintain and continually improve the effectiveness of our product and service business management systems to conform at a minimum to ISO 9001 Quality Management Standard or more stringent or legally required standards as dictated by specific markets.
- 4. Continually monitor and improve customers' total experience.
- 5. Establish quality requirements for suppliers, partners, and contractors and hold them accountable to comply.
- 6. Treat customers in accordance with Agilent's Standards of Business Conduct and Privacy policies.

Conforming to ISO 9001:2008

Agilent is committed to maintaining our product and service Business Management Systems by conforming to the requirements of ISO 9001:2008. Agilent's product development, manufacturing, and service/support operations meet the applicable ISO requirements. In achieving ISO 9001:2008 certification, Agilent has demonstrated to third-party auditors that we have certain processes in place and under control.

These processes involve activities including:

- · Calibration
- · Continuous process improvement
- · Corrective action
- · Customer satisfaction
- · Document and record control
- Incoming quality control/In-process inspection/Final inspection
- · Internal audits
- Inventory management
- Management review/Management involvement/Resource management
- · Procurement control
- · Statistical process control
- · Training/Certification
- Organization structure/Organization change

Also, Agilent maintains a company-wide ISO 14001 certificate for our Environmental Management System. If you require a copy of an ISO certificate related to a particular Agilent product, please visit our Quality Policy & Resources webpage at **www.agilent.com/quality/index.shtml**.

The Agilent Service Advantage: Helping You Focus On What You Do Best

Agilent brings a worldwide network of highly skilled, experienced professionals committed to your success. Our factory-trained field service engineers combine regulatory training along with product maintenance and support knowledge to properly install and qualify your dissolution apparatus. Whether it is Installation or Operational Qualification (IQ/OQ), Performance Verification Testing (PVT, or PQ), or Mechanical Qualification (MQ), we can assist you with initial installations or routine qualification services. We offer customized service agreements based on your specific needs and supported by one of our 65 global service centers.



Industry Information

Apparatus, Pharmacopeia, and Regulatory Affairs Overview

The design of dissolution apparatus is specified by the various pharmacopeias from around the world. In addition, both the FDA and ASTM, as well as other regulatory groups, have called for tighter mechanical specifications. The apparatus is routinely operated in facilities regulated by federal agencies, such as the US Food and Drug Administration, which require laboratories to operate under good manufacturing practices (GMPs).

Agilent's dissolution apparatus are developed to operate under GMP environments which require installation, operational, and ongoing performance or mechanical qualifications to verify that the systems are operating as intended. We also provide several software tools that simplify compliance in the dissolution lab. Agilent offers extensive documentation and services that provide full instrument qualifications, including the most recent guidance on mechanical qualification of dissolution apparatus.

We provide the instruments and accessories to test essentially all types of dosage forms, including tablets, capsules, semisolids, transdermal patches, microspheres, implants, etc. Our equipment is designed to easily work with immediate, modified, delayed, or extended release products. Our designs adhere to compendial guidelines. We also offer some noncompendial designs when the traditional methodologies are not suitable for some unique drug release characteristics.



The Agilent 708-DS Dissolution Apparatus and 850-DS Sampling Station are designed with compliance in mind.

Applications and Testing Capabilities of Agilent Dissolution Apparatus

Dissolution Apparatus	Description	Common Products Types
	pparatus are the most commonly used throughout the world. These methods tradition s vessels containing a fixed volume of fluid referred to as dissolution medium.	ally require the placement of
Agilent 708-DS Dissolution Apparatus for Rotating Basket (USP Apparatus 1)	Shaft with attached mesh basket fabricated from stainless steel; the dosage form is contained within the basket, lowered into media and rotated typically at 50-100 rpm.	 Capsules Tablets Floating dosage forms Modified release products Beads Suppositories
Agilent 708-DS Dissolution Apparatus for Rotating Paddle (USP Apparatus 2)	Paddle blade fixed to the bottom of a shaft fabricated from stainless steel or PTFE coating; the dosage form is introduced directly to the media and the shaft is rotated typically at 50-75 rpm.	TabletsCapsulesHydrogelsPowdersSuspensionsMicroparticles
Agilent 708-DS Dissolution Apparatus for Paddle over Disk (USP Apparatus 5)	Rotating paddle apparatus with the addition of a transdermal system attached to a stainless steel screen and ring assembly; placed at the bottom of the vessel.	Transdermal patches
Agilent 708-DS Dissolution Apparatus for Rotating Cylinder (USP Apparatus 6)	Rotating dissolution apparatus that utilizes a rotating cylinder upon which a transdermal patch is placed; cylinder provides mixing by convection principles.	Transdermal patches
	chamber through which media flows in alternating directions, or on/within numerous lecylinders or holders typically reciprocate in 300 mL vessels although both larger and s	
Agilent BIO-DIS Reciprocating Cylinder Apparatus (USP Apparatus 3)	Mimicking the pH changes of the GI tract, glass cylinders containing the dosage form between capped screens of varying mesh sizes reciprocate 10 cm within 300 mL vessels containing media for a designated time period before the dosage form is transported to another row of media (six rows are available, more with a change of trays).	 Capsules Beads Chewables Veterinary products Enteric coated products Extended, modified or sustained release formulations
Agilent Reciprocating Holder Apparatus and 400-DS Dissolution Apparatus (USP Apparatus 7)	Holders designed for sustained or extended release, including small-volume or combination products, reciprocate through a distance of 2 cm in volumes ranging from 300 mL down to as little as 3 mL.	 Transdermal systems Osmotic pumps Implants Drug-eluting stents High-potency, low-dose systems
Alternative Applications Additional configurations were deve	loped to provide drug release information for the API and topical formulations.	
Agilent Intrinsic Apparatus	Stainless steel die containing a pellet of pure drug substance with a constant surface area to determine the intrinsic dissolution rate; used in early drug development for API characterization.	Pure drug substances
Agilent Enhancer Cell or Vertical Diffusion Cell	Cells consists of a chamber containing dosage form with synthetic or natural membrane representing skin to test biorelevance using small-volume vessels and miniature paddles.	 Ointments Creams Gels Transdermal
Agilent Peak Vessel	The Peak Vessel contains an inverted peak in the base of the vessel to displace disintegrated particles in the unstirred zone, preventing cone formation.	Beads Products exhibiting coning problems



Dissolution Apparatus and Accessories

USP Apparatus 1, 2, 5, 6 and Intrinsic

DID YOU KNOW?

See the 708-DS in Action!

View the interactive demo and find out how your laboratory can be more productive!

http://4-next.net/agilent

Agilent 708-DS Dissolution Apparatus

The 708-DS Dissolution Apparatus solidifies our commitment to provide an ideal platform for laboratories to standardize their dissolution testing. This instrument is designed to deliver consistent performance and results while conforming to current internationally harmonized pharmacopeial specifications for basket, paddle, rotating cylinder, paddle over disk and intrinsic dissolution tests.

The instrument's versatile dissolution platform can be configured for your needs today as well as tomorrow. The intelligent design accommodates all requirements from basic manual testing to automated configurations for high-throughput sampling and online analysis. The 708-DS is designed to accommodate a variety of vessel sizes and accessories based on the dosage form being tested. The apparatus allows for advanced usage options including automated dosage delivery, in-vessel temperature monitoring, automated sampling and in situ fiber optic analysis. The 708-DS can be configured for either 6- or 8-position testing based on your application.



Interactive demo of 708-DS Dissolution Apparatus - experience at http://4-next.net/agilent

DISSOLUTION APPARATUS AND ACCESSORIES



Hands-free evaporation cover suspension supports easy media addition.

Providing a new standard for reliability and reproducibility in dissolution testing, the rugged platform conforms to either the USP Performance Verification Test (PVT) or the most rigorous enhanced mechanical qualification (MQ) standards as recommended by the ASTM, US FDA, and many worldwide regulatory agencies. The advanced design serves to minimize or eliminate variability, allowing for monitoring subtle changes attributed to dosage forms, not the dissolution apparatus. In fact, particular attention was given to simplifying the measurement of critical parameters, allowing for optimal alignment while minimizing vibration.

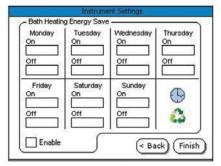
- Flexible sampling options: easy access to all vessels ensures quick, simple manual sampling through the evaporation cover or the convenient manual sampling bracket.
 Alternatively, automate your sampling using the programmable, hands-free manifold and the 850-DS Dissolution Sampling Station.
- Accurately measure and record individual vessel temperatures manually with the handheld temperature probe or automate this process with the AutoTemp feature.
- Automate your dosage delivery with the Dosage Delivery Module (DDM), or introduce samples manually through the evaporation cover with helpful on-screen prompts.
 Using the DDM feature allows you to precisely drop samples simultaneously or sequentially at a predetermined interval.
- Customize your instrument with interchangeable dissolution accessory components, including paddles, baskets, rotating cylinder, and small-volume options. The common upper shafts support interchangeable baskets and paddles, yet maintain the correct height to save time when switching configurations.
- Easily navigate the touch screen panel to setup, store and operate up to 35 methods
 on the easy-to-read color display. The intuitive interface with screen-locking security
 features also offers multiple languages, including English, Spanish, Japanese, Chinese
 and more.
- Hands-free evaporation cover suspension offers a simple way to add media to the
 vessels, place dosage forms in the vessel, manually sample and measure physical
 parameters. The evaporation covers automatically travel with the apparatus drive
 unit using either the alignment posts or DDM assemblies.
- Ensure proper vessel alignment with the 708-DS TruAlign vessel. The incorporated collar allows for better centering and vessel verticality than traditional glass-lipped vessels. There is an indicator tab on the collar allowing for greater reproducibility to minimize variability between dissolution runs.

DID YOU KNOW?

708-DS Enhancements

- Expanded method storage
- · Power-saving function
- Individual username and password access with configurable access levels
- Visual guidance for manual dosage introduction and sampling

DISSOLUTION APPARATUS AND ACCESSORIES



Control the heater/circulator by programming the on/off cycles for energy efficiency.

- Decrease cleaning time with the quick-connect fittings and angled water bath that supports complete draining.
- The heater/circulator is freestanding to minimize vibration. The self-priming unit is quiet and designed to fit beneath the base plate to conserve valuable bench space.
- Conserve energy by programming an automatic sleep schedule for the heater/circulator when not in use.
- Control access and prevent unwanted changes to instrument settings and methods with the different user levels provided by the 708-DS firmware.
- Improve traceability to all system activity using the individual user name and password access feature.
- Using easy-to-install conversion kits, the 708-DS is designed to accept 100 and 200 mL vessels, the 250 mL Chinese Pharmacopoeia vessel, and standard 1L vessels. The 2L model can incorporate a 2L vessel as well as smaller volume vessels with conversion kits.



The 708-DS is easily configured for USP Apparatus 1, 2, 5, and 6 as well as Intrinsic Dissolution or Enhancer (Immersion) Cell use.

Is Compliance Important to You?

Agilent's Dissolution Workstation Software provides control of up to four dissolution apparatus from one PC. This software can operate any Agilent dissolution apparatus and sampling systems, as well as systems from Varian and VanKel.

See page 81 for more information about Dissolution Workstation Software.

Designed with Compliance in Mind

The recessed head with unobstructed access on the 708-DS makes setting and verifying physical parameters easier than ever, which is especially critical for Mechanical Qualification.

Agilent has not only raised the standard for dissolution instrumentation with the 708-DS, but the 280-DS Mechanical Qualification System simplifies the apparatus qualification procedure. Our solution also includes the traditional AIQ compliance services and electronic documentation consisting of IQ, OQ, PQ and/or MQ using Agilent's ACE software platform. In addition to these traditional offerings, Agilent provides training and familiarization, SOP templates and guidance, educational seminars, technical and application related support, and much more.

Online Dissolution and Analysis

Modular detection and automation components can easily be integrated to accomplish a UV analytical finish during dissolution testing. Agilent offers online UV Dissolution capabilities with the Cary 8454 and Cary 60 UV-Vis Spectrophotometers with either multicell or fiber optic configurations. See page 95 for more details.



Multicell UV Dissolution System, including the 708-DS Dissolution Apparatus, 850-DS Dissolution Sampling Station and Cary 60 UV-visible Spectrometer.

When recording the physical parameters of the dissolution apparatus, during Mechanical Qualification, for example, it is important to measure parameters with the actual shafts and vessels used when performing the dissolution tests. Record the accessory serial numbers and position within the apparatus for complete traceability.

Agilent's 708-DS does not require the use of surrogate shafts or vessels to perform these measurements during an OQ, PQ, or MQ.

Standard 708-DS Configuration

Because the 708-DS is designed for configurability, you have the ability to select the exact options you need for your instrument. A standard 708-DS includes:

- 708-DS Dissolution Apparatus
- · Vessel plate level adjustment tools
- Receptor shafts with locking collars (6 or 8)
- Evaporation covers (6 or 8)
- · Verified basket/paddle shafts and height setting devices
- · Baskets (6 or 8)
- Vessels (6 or 8)
- Level
- · Heater/circulator
- · Safety manual and technical documentation CD

Optional features include:

- Dosage Delivery Modules (DDM)
- AutoTemp In-vessel Temperature Monitoring
- · Autosampling with automated manifold
- · Low actinic red vessels
- · Individually verified vessels and baskets
- · VF molded vessels
- · Built-in printer



Take physical parameter measurements of the 708-DS using the Agilent 280-DS Mechanical Qualification System. See pages 86, 87 to learn more about the 280-DS.

Dosage Delivery Modules

Equip your 708-DS with DDM to simplify dropping your dosage form when using paddles. Methods can be programmed to automatically start simultaneously or sequentially. The DDM option saves analyst time and prevents costly timing errors. This feature is especially valuable when automated sampling systems are configured.

708-DS Dissolution Apparatus Bundles

In order to simplify ordering, product numbers are available for the most common 708-DS configurations. Each bundle includes a 708-DS, 1L TruAlign clear glass vessels, interchangeable paddle and basket shafts, and baskets. Options to further customize each apparatus gives you the flexibility to support your specific testing needs.

Should you have any questions about configuring your apparatus, contact your local Agilent representative or contact us directly via the Dissolution Hotline at **dissolution.hotline@agilent.com**.

708-DS Dissolution Apparatus (6-position)

Description	Part No.
708-DS Dissolution Apparatus, 1L, 6-position	G7910A
Includes printer, handheld temperature probe, 1L vessels, interchange and basket shafts, baskets, evaporation covers and complete accessor	
Options for G7910A	
Dosage Delivery Modules (DDMs)	G7910A #101
DDMs and sampling manifold	G7910A #102
DDMs, sampling manifold and temperature monitoring	G7910A #103
Sampling manifold without temperature monitoring	G7910A #104
Sampling manifold with temperature monitoring	G7910A #105
Note: Only one (1) selection may be chosen from options #101-105 for G7910A (not a	required selection).
Low actinic - red vessels	G7910A #110
Delete handheld temperature probe	G7910A #115
Delete basket shafts and baskets	G7910A #120
Delete paddle shafts	G7910A #125
PTFE-coated paddle shafts	G7910A #126
PEEK paddles	G7910A #127
Note: Only one (1) selection may be chosen from options #125-127 for G7910A (not a	required selection).
VF molded vessels	G7910A #130
708-DS Dissolution Apparatus, 2L (includes 1L vessels)	G7910A #140
Verified accessories	G7910A #145
Delete 708-DS printer	G7910A #890
Add Installation Service	G7910A #44K
Add Familiarization Service	G7910A #44L
N 5 1 100	

Note: For complete qualification services offering, see page 163.

Documentation Options

When configuring a system, consider what other equipment it will be integrated with in your laboratory. If you plan to include an 850-DS, there is no need to duplicate a printer on both instruments. If the 708-DS could also be used for manual sampling, you may include G7913A #880 to add this option. The thermal printers used with the 708-DS utilize a medical-grade paper that lasts up to 25 years!

The 708-DS can be ordered to allow the use of 2L vessels. This configuration is typically used when greater volume is required to achieve sink conditions. If there is a chance you may need this capability, we highly recommend ordering this option at the time you purchase the 708-DS. We do not recommend this upgrade to be performed in the field. All of the automated features (DDM, AutoTemp and automated sampling) can be used on the 2L 708-DS. The 1L vessels as well as the other small-volume conversion kits can also be used



708-DS Dissolution Apparatus equipped with DDM, Sampling and AutoTemp options.

Hydrodynamic Disturbances

Avoid hydrodynamic disturbances caused by resident dwelling probes. The sampling manifold only lowers the probes during sampling — lifting the probes between timepoints. By mimicking the manual procedure for sampling, the semi-automated system simplifies your method transfer and validation.



Non-resident sampling cannulas in a TruAlign vessel on the $708\text{-}\mathrm{DS}$

708-DS Dissolution Apparatus (8-position)

Description	Part No.
708-DS Dissolution Apparatus, 8-position	G7911A
Includes printer, handheld temperature probe, 1L vessels, interchange and basket shafts, baskets, evaporation covers and complete accessor	
Options for G7911A	
Dosage Delivery Modules (DDMs)	G7911A #101
DDMs and sampling manifold	G7911A #102
DDMs, sampling manifold and temperature monitoring	G7911A #103
Sampling manifold without temperature monitoring	G7911A #104
Sampling manifold with temperature monitoring	G7911A #105
Note: Only one (1) selection may be chosen from options #101-105 for G7911A (not a	a required selection).
Low actinic - red vessels	G7911A #110
Delete handheld temperature probe	G7911A #115
Delete basket shafts and baskets	G7911A #120
Delete paddle shafts	G7911A #125
PTFE-coated paddle shafts	G7911A #126
PEEK paddles	G7911A #127
Note: Only one (1) selection may be chosen from options #125-127 for G7911A (not a	a required selection).
VF molded vessels	G7911A #130
708-DS Dissolution Apparatus, 2L, (includes 1L vessels)	G7911A #140
Verified accessories	G7911A #145
Delete 708-DS printer	G7911A #890
Add Installation Service	G7911A #44K
Add Familiarization Service	G7911A #44L

Note: For complete qualification services offering, see page 163.

Temperature Monitoring

Verify and monitor individual vessel temperatures prior to starting a test with the AutoTemp option, which records all the vessel temperatures at once, or via the handheld temperature probe to measure and record the vessel temperatures one at a time. When using the AutoTemp feature, once the set temperature is reached, the apparatus can begin the test automatically without analyst intervention.



Manual temperature measurement using 708-DS temperature probe

The 708-DS Dissolution Apparatus can pair with an 850-DS Sampling Station as well as one of Agilent's spectrophotometers to create an automated solution that best fits your needs. The 708-DS and 850-DS system provides an unattended, repeatable semi-automated solution for your laboratory. See page 96 for online UV dissolution system options.

708-DS Dissolution Apparatus and 850-DS Sampling Station

Description	Part No.
Options for G7913A	
708-DS Dissolution Apparatus and 850-DS Sampling Station	G7913A
Includes 708-DS Dissolution Apparatus with DDMs, sampling manifold, vessels accessories and 850-DS Sampling Station with 16x100 mm sample tray.	s, paddles, baskets,
Add temperature monitoring to 708-DS	G7913A #105
Low actinic - red vessels	G7913A #110
Delete basket shafts and baskets	G7913A #120
Delete paddle shafts	G7913A #125
PTFE-coated paddle shafts	G7913A #126
PEEK paddles	G7913A #127
Note: Only one (1) selection may be chosen from options #125-127 for G7913A (not a required se	election).
VF Molded Vessels	G7913A #130
708-DS Dissolution Apparatus, 2L, (includes 1-Liter vessels)	G7913A #140
Verified accessories	G7913A #145
Sample tray, 96-position, 2 mL, for HPLC vials (no conversion required)	G7913A #210
Sample kit, 108-position, 2 mL, includes tray and needle block assembly	G7913A #211
Sample kit, 100-position, 2 mL, includes tray and needle block assembly	G7913A #212
Sample kit, 96-well plate, includes tray and needle block assembly	G7913A #213
Add Dissolution Workstation Software cable kit	G7913A #220
Note: Dissolution Workstation Software (G4974AA) or Software Bundle with PC (G9264AA ordere	ed separately, see page 84.
Add 708-DS printer	G7913A #880
Add printer to 850-DS	G7913A #881
Add Installation Service	G7913A #44K
Add Familiarization Service	G7913A #44L
N. F. J. 177	


Note: For complete qualification services offering, see page 163.

Need an Upgrade?

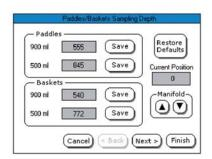
If you're looking to improve productivity and automate your 708-DS, an upgrade kit is available to add the necessary components. Contact your Agilent Service representative and reference part number K1002-02045 to add the internal upgrade for DDM, sampling and temperature measurement.

708-DS Dissolution Apparatus - Upgrade Options

Description	Part No.
708-DS Dissolution Apparatus - Printer Options	
Thermal printer assembly, for use with 708-DS	K1005-05160
708-DS Dissolution Apparatus – Options	
DDM assembly, for use with 708-DS	1005-1897
708-DS alignment post, for use in place of DDM with manifold	1005-1898
708-DS evaporation cover plug, white, for use in place of DDM	1200-1012
708-DS Dissolution Apparatus - Motorized Manifold Options	
708-DS manifold, sampling only, 8-position, 1L	K1001-01172
708-DS manifold, sampling only, 8-position, 2L	K1001-01176
708-DS manifold, sampling/temperature, 8-position, 1L	K1001-01184
708-DS manifold, sampling/temperature, 8-position, 2L	K1001-01188
Resident sampling kit, 6-position, 900 mL	K1001-01193
Resident sampling kit, 8-position, 900 mL	K1001-01194
Resident sampling kit, 6-position, 500 mL	K1001-01195
Resident sampling kit, 8-position, 500 mL	K1001-01196
708-DS Dissolution Apparatus - Temperature Probe	
708-DS vessel temperature probe, handheld	K1005-01568



Specific settings and features within the 708-DS firmware such as tolerances, vessel volumes and alarms are easily adjusted to meet your laboratory's exact requirements.



The ability to specify an exact depth for the manifold means that each sample is withdrawn from the same USP location within the dissolution vessel. This adds to the reproducibility and consistency for every test performed — a critical consideration for dissolution testing.

dissoGUARD Surveillance System



dissoGUARD Software

Merel, an Agilent dissolution partner, offers dissoGUARD, a powerful dissolution surveillance system that offers a real-time view of your dissolution vessels. A dedicated camera is located beneath each vessel location, and illumination is controlled via the software. The system gives you the ability to store videos, export pictures and archive videos for future analysis, track the position of dosage forms, timing and location of sampling cannulas, behavior of particles in-vessel and more. The PRO version enables users to evaluate physical parameters such as centering, wobble and paddle rotation speed. dissoGUARD can be retrofitted to any Agilent 708-DS.

Designed to support the Agilent 708-DS Dissolution Apparatus, dissoGUARD adds unmatched visibility into the dissolution vessel environment.

To learn more about this system, visit **www.dissoguard.com**, or contact your Agilent representative.

dissoGUARD

Description	Part No.
dissoGUARD Surveillance System for Agilent 708-DS, includes 7 embedded camera 1 external camera, software and accessories.	as, G7988A
dissoGUARD PRO Software, provides monitoring of RPM, Wobble and Centering throughout the dissolution test.	G7988A#100
Add Installation Service	G7988A#44K
Add Familiarization Service	G7988A#44L







dissoGUARD System with amber lighting

dissoSHIELD



dissoSHIELD offers multiple viewing ports for visibility

The dissoSHIELD option can be added to any 708-DS dissolution apparatus to protect light-sensitive products during the dissolution run and shield the bath from UV light by enclosing the area beneath the vessel plate. This allows the use of conventional clear glass — no need to purchase special vessels. The dissoSHIELD allows visibility to the vessels through three hinged doors on the front and sides and can be used with or without dissoSHIELD. When used with dissoGUARD, the special dynamic red lighting allows visibility of the vessels while protecting the light-sensitive products being tested.

dissoSHIELD

Description	Part No.
dissoSHIELD, 708-DS Bath Shield for light protection To be used when dissoGUARD is installed on a 708-DS.	G7988A#120



dissoGUARD System with dissoSHIELD

708-DS Accessories

Baskets, Paddles and Shafts

For Apparatus 1 (baskets) and Apparatus 2 (paddles) dissolution testing, Agilent's variety of quality accessories can support your laboratory needs while maintaining compliance with regulatory standards.

Two-piece Interchangeable Paddle/Basket Shafts

Switching between paddles and baskets is simple with Agilent's two-piece interchangeable paddle/basket shafts. Rather than resetting the height of the individual shafts when you change between paddles and baskets, the upper receptor shaft stays securely in place, while the lower interchangeable paddle or basket shaft can be switched for your specific testing needs. The paddle and basket shaft assemblies are designed with height offsets so that the proper height is maintained after the changeover.

These shafts are manufactured to meet or exceed the USP specifications. They are precisely engineered, minimizing the risk of cross threading and ensuring a secure connection. In addition, the attachment area remains out of the media so there is less chance for contamination and corrosion. Each component is serialized for traceability.

The 708-DS can also be used with single-piece basket and paddle shafts. The minimum shaft length required is 21 inches.



Two-piece interchangeable paddle/basket shafts with receptor shafts and 40-mesh baskets

DID YOU KNOW?

Agilent's paddle and basket shafts now come as Verified Accessories with individual certificates of conformance (COCs) that document actual measured values of all critical dimensions, the measurement device used for certification and its traceability. Additionally, a wide variety of additional Verified Accessories are available, including various baskets, and vessels to meet your needs for Mechanical Qualification. For individual baskets and vessels, many of the verified accessories are denoted with a V at the end of the part number.



(Left to right) 40-mesh basket, Teflon-coated basket, gold-plated basket, 20-mesh basket, 10-mesh basket, suppository basket, 3-fin basket, mini basket, and bolus basket



Upper shaft receptor and lower paddle piece

708-DS Accessories - Paddles, Basket Shafts and Baskets

Description	Part No.	
Two-Piece Paddle/Basket Shafts with individual Certificate of Conformance		
Upper Receptor Shafts		
Upper receptor shaft, 21 in. (total length when assembled)	14-3613	
Lower Interchangeable Paddle and Basket Shafts		
Paddle, lower interchangeable, PTFE-coated	14-3602	
Paddle, lower interchangeable, electropolished stainless steel	14-3603	
Basket shaft, lower interchangeable, 3-clip, USP	14-3631	
Basket shaft, lower interchangeable, O-ring	13-3632	
Paddle, lower interchangeable, PTFE-coated, for 2L	13-3604	
Paddle, lower interchangeable, stainless steel, for 2L	13-3605	
Basket shaft, lower interchangeable, 3-clip, for 2L	13-3634	
Paddle, lower interchangeable, PEEK	13-3606	
Mini basket shaft, lower interchangeable, stainless steel, 0-ring	13-3636	
Mini paddle, lower interchangeable, PTFE-coated	13-3607	
Mini paddle, lower interchangeable, stainless steel	13-3608	
Baskets		
Basket, USP, 40-mesh	12-2100	
Basket, USP, 40-mesh, includes individual CoC	12-2100V	
Basket, mini, 40-mesh	12-2102	
Locking rings		
Shaft locking ring, for all models	12-2096	

For a complete listing of available baskets, see pages 33 - 39.

DID YOU KNOW?

An Easy Way to Save

Replace your entire set of accessories with convenient 6-packs of select paddle, basket, and receptor shafts. Keep your system running smoothly by regularly refreshing key components.

Description	Part No.
Paddle, lower, PTFE-coated, 6/pk	16-3602
Paddle, lower, electropolished stainless steel, 6/pk	16-3603
Receptor, 21 in. total, 6/pk	16-3613
Basket, lower, 3-clip, 6/pk	16-3631

Vessels for 708-DS

DID YOU KNOW?

More Than Great Products

Quality equipment is just one component of your work. We believe education is critical to ensuring correct results. For this reason, we offer numerous educational programs geared to various functions within your company. See page 169 for more information.

Agilent's patented TruAlign vessels for the 708-DS precisely align the vessel every time. Each vessel is individually turned on a lathe to precisely locate the vessel center. Only TruAlign vessels have a collar incorporated onto the vessel around the ground glass groove, maintaining accurate centering and verticality alignment with the dissolution apparatus. An indicator tab on the collar provides reproducible vessel orientation while the serial number offers easy identification.

TruAlign vessels for the 708-DS are available in 100 mL and 200 mL, 1L and 2L sizes. They are available in clear or low actinic — red for light-sensitive products. TruAlign vessels are also available as Peak vessels to prevent cone formation. Individual Certificates of Conformance (CoC) can be obtained by ordering the verified versions of these vessels.



An individually serialized 1L TruAlign vessel

Learn more about
Agilent's VF Molded Vessels at:
www.agilent.com/lifesciences/
vfvessels

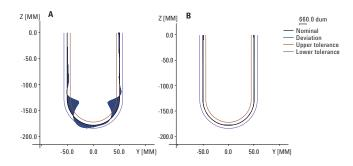
VF Molded Vessels

Agilent has also introduced molded TruAlign vessels which are vacuum formed (VF) and offer the tightest precision available to reduce position-to-position variability and improve uniformity. With specifications over 10 times more stringent than standard vessels, this option eliminates inconsistencies and removes vessel irregularity as a possible cause for failure. TruAlign VF vessels are offered as 1L clear glass only (available with or without an individual Certificate of Conformance).

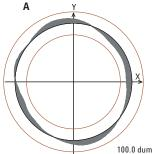
Conversion Kits

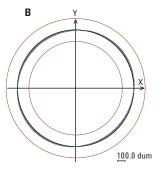
The 708-DS Dissolution Apparatus can also support small-volume dissolution. Each position will require a conversion kit to hold a 100 or 200 mL vessel in position. The conversion kits are designed to be used with either mini paddles, mini baskets, or Enhancer (Immersion) Cells (see pages 57, 58).

Special conversion kits, available in sets of 6 and 8, are also available for the Chinese Pharmacopeia (CP) 250 mL vessel. These kits include the 250 mL vessel designed according to CP specifications, vessel adapter ring, two-piece mini paddle, evaporation cover, height setting device and manifold conversion block (see page 29 for complete details).



Variation in vessel shape between standard vessels tested by Agilent (A) and Agilent VF molded vessels (B), which exceed USP vessel tolerances. The center of the three lines indicates the ideal shape of the cylinder and hemisphere. The two lines drawn on both sides represent \pm 0.3 mm from the center line.





Variation in roundness between a standard vessel (A) and an Agilent VF molded vessel (B). The center of the three lines indicates the ideal shape of the cylinder and hemisphere. The two lines drawn on both sides represent $\pm~0.3~\mathrm{mm}$ from the center line.

Agilent offers you the convenience of ordering all your dissolution accessories online at

www.chem.agilent.com/store


708 Accessories - Vessels and Conversion Kits

Description	Part No.	
TruAlign Vessels for 708-DS Dissolution Apparatus		
TruAlign vessel, 100 mL	12-5145	
TruAlign vessel, low actinic - red, 100 mL	12-5146	
TruAlign vessel, 200 mL	12-5147	
TruAlign vessel, low actinic - red, 200 mL	12-5148	
TruAlign vessel, 1L	12-5149	
TruAlign vessel, 1L, with certificate	12-5149V	
TruAlign vessel, low actinic - red, 1L	12-5152	
TruAlign vessel, low actinic - red, 1L, with certificate	12-5152V	
TruAlign Peak vessel, 1L	12-5153	
TruAlign Peak vessel, 1L, with certificate	12-5153V	
TruAlign Peak vessel, low actinic - red, 1L	12-5154	
TruAlign vessel, 2L	12-5157	
TruAlign vessel, 2L, with certificate	12-5157V	
TruAlign vessel, low actinic - red, 2L	12-5158	
TruAlign vessel, low actinic - red, 2L, with certificate	12-5158V	
TruAlign Peak vessel, 2L	12-5159	
TruAlign vessel, flat bottom, 200 mL (one per position)	12-5170	

(Continued)



1L TruAlign Peak vessel



(Left to right) 1L TruAlign vessel, 1L low actinic - red TruAlign vessel, 2L TruAlign vessel and 200 mL TruAlign vessel

708-DS Accessories - Vessels and Conversion Kits

Description	Part No.
TruAlign VF Molded Vessels for 708-DS Dissolution Apparatus	
TruAlign VF molded vessel, clear, 1L	12-1501
TruAlign VF molded vessel, clear, 1L with certificate	13-0010
Small Volume TruAlign Vessel Conversion Kits for 708-DS	
TruAlign vessel 100/200 mL conversion kit (includes vessel adapter and evaporation cover)	12-6368
TruAlign vessel, 250 mL conversion kit, for Chinese Pharmacopeia (includes vessel, adapter, two-piece mini paddle, evaporation cover and manifold adapter), set of 6	12-1450
TruAlign vessel, 250 mL conversion kit, for Chinese Pharmacopeia (includes vessel, adapter, two-piece mini paddle, evaporation cover and manifold adapter), set of 8	12-1451
Height gauge sphere, 15 mm, for small volume vessels	K4040-00495



250 mL Vessel Kit (CP)

A 708-DS Dissolution Apparatus can easily convert to a small-volume apparatus. For example, to convert a 6-position, 1L 708-DS for 200 mL testing with paddles, simply order the parts in the table on the right. Once installed, a simple adjustment to the sampling manifold is also necessary that requires no additional parts or service call.

Small-volume Conversion Ordering Example

Quantity	Description	Part No.
6	TruAlign vessel, 200 mL	12-5147
6	TruAlign vessel 100/200 mL conversion kit (includes vessel adapter and evaporation cover)	12-6368
6	Mini paddle, lower interchangeable, stainless steel	13-3608

Adapting to Changing Needs

Have your laboratory needs changed? Are you ready to upgrade to an automated sampling system? While it's strongly recommended to prepare for this situation when initially ordering your instrument, to add sampling capabilities to your 708-DS, choose the 708-DS upgrade kit and sampling manifold that best fits your needs based on features and vessel volume. Contact your Agilent representative about scheduling installation of these items:

www.agilent.com/chem/contactus


708-DS Accessories

In addition to vessels, paddles, baskets and shafts, Agilent offers a variety of accessories specific to the 708-DS platform. These accessories include replacement tubing assemblies for sampling and return cannulas, sampling and resident probe sampling manifold Adapting to Changing Needs kits, evaporation covers and more.

708-DS Accessories

Description	Part No.
708-DS Upgrade Kit	
708-DS internal upgrade for DDM, sampling, temperature	K1002-02045
Replacement Tubing Assemblies for 708-DS Manifold	
Tubing assembly, for 1L 708-DS, sample and return cannulas, 6-position	1005-1920
Tubing assembly, for 1L 708-DS, sample and return cannulas, 8-position	1005-1921
Tubing assembly, for 2L 708-DS, sample and return cannulas, 6-position	1005-1922
Tubing assembly, for 2L 708-DS, sample and return cannulas, 8-position	1005-1923
Sampling Manifolds for 708-DS	
708-DS manifold, sampling only, 8-position, 1L	K1001-01172
708-DS manifold, sampling only, 8-position, 2L	K1001-01176
708-DS manifold, sampling/temperature, 8-position, 1L	K1001-01184
708-DS manifold, sampling/temperature, 8-position, 2L	K1001-01188

(Continued)



708-DS Sampling Manifold

DISSOLUTION APPARATUS AND ACCESSORIES

708-DS Accessories

Resident Probe Sampling Kits for 708-DS	
Resident sampling kit, 6-position, 900 mL	K1001-01193
Resident sampling kit, 8-position, 900 mL	K1001-01194
Resident sampling kit, 6-position, 500 mL	K1001-01195
Resident sampling kit, 8-position, 500 mL	K1001-01196
Evaporation Covers	
708-DS evaporation cover, standard, for CP/USP sampling	K1005-05225
708-DS evaporation cover, low loss for use with resident sampling probes	K1005-05218
708-DS alignment post, for use in place of DDM with manifold	1005-1898
708-DS evaporation cover plug, white, for use in place of DDM	1200-1012
708-DS evaporation cover plug, black, flat	12-6370
708-DS evaporation cover, for blank position	K1400-00210

(Continued)



Standard evaporation cover for 708-DS. Opaque design allows use with light-sensitive products.

Manual Sampling Bracket

A manual sampling bracket option is available for the 708-DS Dissolution Apparatus. This bracket gives users the ability to sample manually from each vessel position in an efficient and repeatable manner. The bracket attaches to the front of the apparatus and is available with the option to use resident sampling probes (which reside in the evaporation cover) or an existing manifold. The manifold option takes full advantage of the instrument's capability to achieve a reproducible sampling position at each timepoint.

708-DS Accessories

Miscellaneous Accessories for 708-DS	
Heater/circulator, 115/230V	G7986A
Water bath temperature probe	67-0300
708-DS vessel temperature probe, handheld	K1005-01568
DDM assembly, for use with 708-DS	1005-1897
Thermal printer assembly, for use with 708-DS	K1005-05160
Thermal printer paper, for use with 708-DS, 10 rolls/pk	12-9988
Thermal printer paper, for use with 708-DS, 100 rolls/pk	12-9989
Cannula rinse cup, with shaft clip	17-1340
Cannula rinse cup carrying tray	17-1345
Acrylic rinse tray, for 708-DS	17-1351
Storage rack for two-piece paddle/basket shafts	12-1352
Sample tubing rinse kit	17-1341
Storage rack for one-piece paddle/basket shafts	12-1350
Manual sampling bracket, for use with manifold, 708-DS	17-3151
Manual sampling bracket, resident probes, 708-DS	17-3152
Baskets, 3-fin (for pretest mixing)	12-1049



Two-piece interchangeable basket/paddle shaft storage rack



Heater/Circulator



Built-in printer for the 708-DS

Dissolution Accessories

Baskets, Paddles and Shafts

DID YOU KNOW?

Legacy Products

Agilent continues to support customers with accessories for legacy products. See pages 140, 141 for a complete listing of accessories that are compatible with the 709-DS, 705-DS, 7000/7010 and 7025/7030 V-Series.

Ordering

Order Agilent parts and supplies for current as well as legacy instruments at **www.chem.agilent.com/store**

For Apparatus 1 (baskets) and Apparatus 2 (paddles) dissolution testing, Agilent's variety of quality accessories can support your laboratory's needs while maintaining compliance with regulatory standards. In keeping with the most current guidance for mechanical qualification, Agilent offers Verified Dissolution Accessories including baskets, paddles and shafts with certificates of conformity with actual component measurements for all critical dimensions using traceable devices.

Basket Shafts

Whether you need electropolished stainless steel, PTFE-coated, gold-plated or mini basket shafts, Agilent provides these individually serialized accessories. Basket shaft options include 3-clip shafts to meet standard USP design, 0-ring for automated systems, or conical to support air bubble dispersion. A range of basket shaft lengths to accommodate various models and volume configurations are available.

Baskets

From the standard USP 40-mesh stainless steel basket, to custom baskets with varying mesh sizes, to baskets specific to small or large dosage forms, Agilent supports your Apparatus 1 needs. Unless otherwise noted, all baskets fit the standard basket shafts.



(Left to right) Standard 3-clip shaft, conical 3-clip shaft, standard 0-ring shaft, conical 0-ring shaft, PTFE-coated 3-clip shaft, gold-plated 3-clip shaft and mini shaft



Upper shaft receptor and lower interchangeable paddle piece

Paddles

All paddles are serialized and designed to meet USP specifications for Apparatus 2. Select from electropolished stainless steel, PTFE-coated or the biocompatible, chemically inert PEEK (polyetheretherketone) paddles in a range of sizes. Additionally, mini and mega paddles for small- and large-volume dissolution testing are available.

Two-piece Interchangeable Paddle/Basket Shafts

Switching between paddles and baskets is simple with Agilent's two-piece interchangeable paddle/basket shafts. Rather than resetting the height of the individual shafts when you change between paddles and baskets, the upper receptor shaft stays securely in place, while the lower interchangeable paddle or basket shaft can be switched for your specific testing needs. The paddle and basket shaft assemblies are designed with height offsets so that the proper height is maintained after the changeover.

These shafts are manufactured to meet or exceed the USP specifications and precisely engineered, minimizing the risk of cross threading and ensuring a secure connection. In addition, the attachment area remains out of the media so there is less chance for contamination and corrosion. Further, each component is serialized for traceability.

The 708-DS can also be used with single-piece basket and paddle shafts. The minimum shaft length required is 21 inches.



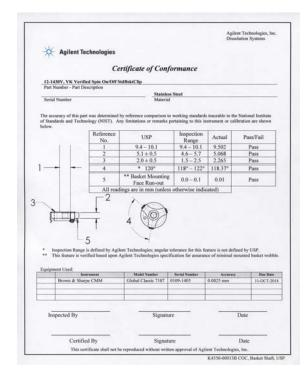
(Left to right) Electropolished stainless steel paddle, PTFE-coated paddle, PEEK paddle, electropolished mini paddle, and PTFE-coated mini paddle

Certificates of Conformity

There is some confusion regarding what constitutes a Certificate of Conformance or Certificate of Analysis (CoC, CoA). Simply stating a component meets USP requirements is not sufficient. Each critical parameter for each individual accessory should be measured and documented. According to ASTM E2503: "3.1 Analyst Responsibilities: Verify the vessel, basket, and paddle dimensions on receipt through measurement or Certificate of Analysis (CoA) or Certificate of Conformity (CoC)"

- 4.3 Apparatus Setup: During apparatus installation or after replacement of parts or components, verify that the description and critical dimensions for each part meet the original description and dimension. After this statement, a more detailed description is given for vessels, paddles and basket/shaft dimensions.
- 4.3.3 Paddle Dimensions: In the absence of a CoA or CoC, an appropriate measuring
 device is used to measure the relevant dimensions of the paddle. Examples of dimensions
 to be determined on each paddle should include but are not limited to: shaft diameter,
 blade height, blade thickness, total blade length, length of flat portion on bottom of
 blade, radius of the angle on the top outer edge of the top of the blade, radius of the
 outside edge of the blade, difference between the distance from the midline of the shaft
 to the top outer edge for the two sides, and difference between the heights
 of both sides of the paddles at the outside top.

Verification in GMP applications means documentation. If you measure it, you document it. Without documentation (of the actual measurements) you cannot prove anything.



Certificate of Conformance for an Agilent basket shaft

More Than Great Products

Quality equipment is just one component of your work. We believe education is critical to ensuring correct results. For this reason, we offer numerous educational programs geared to various functions within your company. See page 169 for more information.

One-Piece Basket Shafts with Individual Certificate of Conformance

Description	Part No.
21 - 24 in. (53 - 61 cm) Basket Shafts for 7000/7010, 705/708/709-DS	
Basket shaft, USP 3-clip, 21 in.	13-3620
Basket shaft, 0-ring, 21 in.	13-3621
Basket shaft, PTFE-coated, 21 in.	13-3622
Basket shaft, USP 3-clip, 24 in.	13-3629
Basket shaft, for bolus basket, 24 in.	13-3630
Baskets	
Note: Baskets are not supplied with a certificate of conformance (CoC) unless not	ted with a "V" in the part number.
Basket, USP, 40-mesh	12-2100
Basket, USP, 40-mesh, includes individual CoC	12-2100V
Basket, mini, 40-mesh	12-2102
Basket, gold-plated, 40-mesh	12-2105
Basket, PTFE-coated, 40-mesh	12-2110
Basket, 3-fin assembly, 40-mesh	12-2115
Basket, 20-mesh, 864 m	12-2120
Basket, 20-mesh, with CoC	12-2120V
Basket, 10-mesh	12-2125
Basket, slotted, for suppository testing	12-2130
Basket, 450x2750-mesh, 1 μm	12-2140
Basket, 400x2800-mesh, 2 µm	12-2145

(Continued)



Close-up of standard 3-clip shaft and conical 3-clip shaft

DISSOLUTION APPARATUS AND ACCESSORIES



Stationary basket

Baskets

Description	Part No.
Baskets	
Basket, 325x2300-mesh, 5 μm	12-2146
Basket, 200x1400-mesh, 10 μm	12-2148
Basket, 165x800-mesh, 20 μm	12-2149
Basket, 325x325-mesh, 43 μm	12-2150
	12-2151
Basket, 150x150-mesh, 104 μm	12-2152
Basket, 100x100-mesh, 140 μm	12-2154
Basket, 50x50-mesh, 280 μm	12-2155
Bolus basket, 20x20-mesh, 864 µm	12-2180
Bolus basket, 40x40-mesh, 381 μm	12-2185
Basket, Metformin vertical sample holder, large	12-2165
Basket, Metformin vertical sample holder, small	12-2170
Additional Baskets and Sample Holders	
Stationary basket shaft (basket sold separately)	12-2065
Stationary basket, Felodipine quadrangular	12-2069
Float-A-Lyzer holder, for use with USP Apparatus 1	12-2066
Float-A-Lyzer holder, stationary, for use with USP Apparatus 2	12-2067
Float-A-Lyzer holder, for use with USP Apparatus 3	12-2068



Stationary basket, Felodipine quadrangular



(Left to right) 40-mesh basket, PTFE-coated basket and gold-plated basket



Float-A-Lyzer with holder and evaporation cover

DISSOLUTION APPARATUS AND ACCESSORIES



Two-piece interchangeable basket/paddle shaft storage

Two-piece Interchangeable Paddle/Basket Shafts

Description	Part No.
Two-piece Interchangeable Paddle/Basket Shafts with Individual Certificate of Conformance	
Paddle, lower interchangeable, PTFE-coated	14-3602
Paddle, lower interchangeable, electropolished stainless steel	14-3603
Basket shaft, lower interchangeable, 3-clip, USP	14-3631
Basket shaft, lower interchangeable, O-ring	13-3632
Upper receptor shaft, for 15 in. total shaft length	13-3612
Upper receptor shaft, 21 in. (total length when assembled)	14-3613
Upper receptor shaft, 24 in.	13-3614
Paddle, lower interchangeable, PTFE-coated, for 2L	13-3604
Paddle, lower interchangeable, stainless steel, for 2L	13-3605
Basket shaft, lower interchangeable, 3-clip, for 2L	13-3634
Paddle, lower interchangeable, PEEK	13-3606
Mini basket shaft, lower interchangeable, stainless steel, 0-ring	13-3636
Mini paddle, lower interchangeable, PTFE-coated	13-3607
Mini paddle, lower interchangeable, stainless steel	13-3608
Shaft Accessories	
Storage rack for one-piece paddle/basket shafts	12-1350
Storage rack for two-piece paddle/basket shafts	12-1352
Shaft locking ring, for all models	12-2096

DID YOU KNOW?

An Easy Way to Save

Replace your entire set of accessories with convenient 6-packs of select paddle, basket, and receptor shafts. Keep your system running smoothly by regularly refreshing key components.

Description	Part No.
Paddle, lower, PTFE-coated, 6/pk	16-3602
Paddle, lower, electropolished stainless steel, 6/pk	16-3603
Receptor, 21 in. total, 6/pk	16-3613
Basket, lower, 3-clip, 6/pk	16-3631

Ordering

Order Agilent parts and supplies for current as well as legacy instruments at **www.chem.agilent.com/store**.

Paddle Shafts with Individual Certificate of Conformance

Description	Part No.
21 - 24 in. (53 - 61 cm) Paddle Shafts for use with 7000/7010E, 705/708/709-DS	
Paddle, PTFE-coated, 21 in.	13-3594
Paddle, PTFE-coated, 24 in.	13-3596
Paddle, electropolished, 21 in.	13-3595
Paddle, electropolished, 24 in.	13-3597
Paddle, PEEK, 24 in.	13-3598
Mini paddle, PTFE-coated, 24 in.	13-3599
Mini paddle, electropolished, 24 in.	13-3600
Mega paddle, electropolished stainless steel, 24 in.	13-3601



Storage rack for one-piece paddle/basket shafts

Dissolution Vessels

Agilent provides a variety of dissolution vessels for use with Agilent dissolution apparatus, as well as other equipment manufacturers. A wide variety of vessel types and volumes are available. Agilent's vessels are designed meet regulatory specifications, ensuring quality and consistency.



TruAlign vessel for the 708-DS with Certificate of Conformance (CoC)

Verified Dissolution Accessories

Do you need vessels that are individually certified to meet with Mechanical Qualification guidelines? Agilent offers Verified Dissolution Accessories with a certificate of conformance that documents the actual measured values of all critical dimensions, the measurement device used for certification, and its traceability.

TruAlign Vessels

The 708-DS uses TruAlign vessels which are individually turned on a lathe to locate the precise center of the vessel. A ground groove is cut into the vessel rim to incorporate a collar onto the vessel to maintain accurate centering and verticality alignment with the dissolution apparatus. An indicator tab on the collar provides reproducible vessel orientation while the serial number offers easy identification.

TruAlign vessels for the 708-DS are available in 100 and 200 mL, and 1 and 2L sizes. Low actinic - red, Peak, and Verified versions are also available for select volumes.

VF Molded Vessels

Agilent also offers a molded vessel - in EaseAlign, TruCenter and TruAlign form - which are vacuum formed (VF) and provide the tightest precision available to reduce position-to-position variability and improve uniformity. With specifications over 10 times more stringent than standard vessels, this option eliminates inconsistencies and puts the focus on the dosage form. The VF vessels are offered as 1L clear glass only and are available with or without a Certificate of Conformance. For more information on VF vessels, take a look at our technical overview at **www.agilent.com/lifesciences/vfvessels**.



1L TruAlign VF Molded Vessel

The Peak vessel was introduced to solve coning problems. Some dosage forms form a cone in the bottom of the vessel. The result is the media only comes in contact with the outer layer, slowing the dissolution process. Typically results are lower than anticipated. The Peak vessel disperses the cone exposing greater surface area. While the Peak vessel is not included in USP guidance, multiple methods using this accessory have been accepted by the FDA. As with any non-compendial accessory, proper justification is required for use.



1L TruAlign Peak Vessel

TruAlign Vessels for 708-DS

ITUANISH VESSEIS IOI 700-DS	
Description	Part No.
TruAlign vessel, 100 mL	12-5145
TruAlign vessel, low actinic - red, 100 mL	12-5146
TruAlign vessel, 200 mL	12-5147
TruAlign vessel, low actinic - red, 200 mL	12-5148
TruAlign vessel, 250 mL, for Chinese Pharmacopeia	12-1452
TruAlign vessel, 1L	12-5149
TruAlign vessel, 1L, with certificate	12-5149V
TruAlign vessel, low actinic - red, 1L	12-5152
TruAlign vessel, low actinic - red, 1L, with certificate	12-5152V
TruAlign Peak vessel, 1L	12-5153
TruAlign Peak vessel, 1L, with certificate	12-5153V
TruAlign Peak vessel, low actinic - red, 1L	12-5154
TruAlign vessel, 2L	12-5157
TruAlign vessel, 2L, with certificate	12-5157V
TruAlign vessel, low actinic - red, 2L	12-5158
TruAlign vessel, low actinic - red, 2L, with certificate	12-5158V
TruAlign Peak vessel, 2L	12-5159
TruAlign vessel, flat bottom, 200 mL (one per position)	12-5170
TruAlign VF molded vessel, clear, 1L	12-1501
TruAlign VF molded vessel, clear, 1L with certificate	13-0010
Height gauge sphere, 15 mm, for small volume vessels	K4040-00495
Small-volume TruAlign Vessel Conversion Kit for 708-DS Dissolution A	pparatus
TruAlign vessel 100/200 mL conversion kit (includes vessel adapter and evaporation cover)	12-6368
TruAlign vessel, 250 mL conversion kit, for Chinese Pharmacopeia (includes vessel, adapter, two-piece mini paddle, evaporation cover and manifold adapter), set of 6	12-1450
TruAlign vessel, 250 mL conversion kit, for Chinese Pharmacopeia (includes vessel, adapter, two-piece mini paddle, evaporation cover and manifold adapter), set of 8	12-1451

Conversion Kits

DID YOU KNOW?

Sink Condition Requirements

In any dissolution test, it is imperative that there is sufficient media to meet sink requirements. The dissolution rate should not be inhibited by saturation. At the same time you must consider the detection limits of your analytical technique. Vessel volume adjustments can help to meet the appropriate conditions for your dissolution method.

Small-volume Kits

Small-volume conversion kits are an excellent, cost-effective way to use your existing equipment for testing that requires a smaller volume of media. These kits allow the 708-DS to convert from the standard 1-Liter vessel to a smaller volume. Each position will require a conversion kit to hold the mini-vessel in position. These kits can also be used with Online UV dissolution systems when preparing standards for automated analyses. In this configuration, a single conversion kit is used in position 7 of the dissolution apparatus. The smaller volume allows you to prepare a smaller amount of standard, saving you money. The conversion kits are designed to be used with either mini paddles or mini baskets, which are sold separately.

100 and 200 mL conversion kits are available for the 708-DS, as well as the legacy 705-DS, 7000/7010, and 7025 Dissolution Apparatus. If you intend to use automated sampling options for these instruments with a small-volume conversion kit, you may need a modified or new sampling manifold to accommodate the change in vessel diameter and sampling position.

Small-volume conversion kits, sold individually or in packages, typically require:

- · Mini vessel
- · Mini paddle or mini-basket and basket shaft
- · Evaporation cover
- · Centering ring assembly or adapter

Shaft lengths and diameters, as well as vessel types, are noted with the part number descriptions.



708-DS conversion kit, 200 mL vessel with mini paddle

Legacy Products

Agilent continues to support customers with accessories for legacy products. See pages 140, 141 for a complete listing of accessories that work with the 709-DS, 705-DS, 7000/7010 and 7025/7030 V-Series.

Conversion Kits for 708-DS Dissolution Apparatus

Description	Part No.
TruAlign vessel 100/200 mL conversion kit (includes vessel adapter and evaporation cover)	12-6368
TruAlign vessel, 250 mL conversion kit, for Chinese Pharmacopeia (includes vessel, adapter, two-piece mini paddle, evaporation cover and manifold adapter), set of 6	12-1450
TruAlign vessel, 250 mL conversion kit, for Chinese Pharmacopeia (includes vessel, adapter, two-piece mini paddle, evaporation cover and manifold adapter), set of 8	12-1451

Large-volume Configuration

If you potentially need to test using a larger volume (e.g., 2L), you need to buy your new 708-DS with this configuration. A 2L system is able to support 1L vessels; only a vessel change is required. A standard 1L system cannot be converted to a 2L system after purchase.



2L TruAlign Vessel



708-DS Dissolution Apparatus: 8-position, 2L model with motorized lift

Capsule Wire, Weights and Sinker Baskets

Capsule wire, weights and sinker baskets are used to retain a solid dosage form at the bottom of the vessel for testing when the dosage form is buoyant. Depending on your dosage form a variety of options are available.

- The flexible capsule wire meets USP requirements and has a 0.032 in. diameter.

 The stainless steel wire is twisted around the dosage form to provide sufficient mass and to ensure the dosage form sinks to the bottom of the vessel.
- Sinker baskets are offered in a variety of mesh sizes and made of stainless steel.

 The press-on caps use 0-rings to seal the basket once the dosage form is inserted.

 The Japanese Pharmacopoeia (JP) sinker basket is also available as an alternative.
- A three-prong capsule weight can be used to retain your capsule for testing.
 These weights fit traditional capsule sizes one through three, and are sold individually.



Capsule weight wire (top row), two versions of wire sinkers and a Japanese sinker (second row), mesh sinkers (third row) and 3-prong sinkers (fourth row)

When to Use a Sinker

Sinkers are used during a dissolution test to sink a dosage form that would otherwise float. The USP specifies that a small piece of non-reactive material, such as not more than a few turns of steel wire, can be attached to the dosage form to prevent floating. Other validated sinkers may also be used for this purpose.

DID YOU KNOW?

Weights and sinker baskets may also be used for sticky dosage forms, as well as powders contained in capsule shells.

Capsule Wire, Weights and Sinker Baskets

Description	Part No.
Capsule weight wire, 316 stainless steel, 0.032 in. dia., 50 ft.	12-3000
Capsule weight, 3-prong	12-3050
Capsule weight, robotic type, with magnetic cap	12-3055
Capsule weight, robotic type, with magnetic inserts in legs	12-3056
Sinker basket, with cover, 10-mesh, 1905 m	12-3060
Sinker basket, with cover, 8-mesh, 2591 m	12-3062
Sinker basket, with cover, 20-mesh, 864 m	12-3063
Sinker basket, with cover, 40-mesh, 381 m	12-3064
Sinker basket, with cover, 100-mesh, 140 m	12-3065
Sinker basket, with cover, 60-mesh, 229 m	12-3066
Sinker basket, with cover, 150-mesh, 104 m	12-3067
Sinker basket, with cover, 270-mesh, 53 m	12-3068
Sinker basket, with cover, 325-mesh, 45 m	12-3072
Sinker basket, Japanese Pharmacopoeia (JP)	12-3070
Sinker basket, with cover, 270-mesh, 53 m Sinker basket, with cover, 325-mesh, 45 m	12-3 12-3

Sinker Baskets Dimensions*

Inside diameter	20.3 mm / 0.8 in.
Outside diameter (with cover)	25 mm / 0.98 in.
Inside height	11.7 mm / 0.46 in.
Outside height (without cover)	15 mm / 0.59 in.
Outside height (with cover)	20 mm / 0.79 in.

^{*}Excludes Japanese Pharmacopoeia sinker basket (p/n 12-3070)



Japanese Pharmacopeia sinker basket (p/n 12-3070)

Sampling and Temperature Measurement

For a quick, manual sampling solution, the Agilent cannula luer lock assembly is comprised of a bent cannula and a sampling syringe that are best used with the Full Flow Filters. The sampling cannulas are available two in different lengths based on the volume of media, 500 or 900 mL, from which you will sample. An adjustable gauge can be included with this assembly to ensure repeatable positioning for each sample.

Resident sampling kits are available to pull samples through a resident-dwelling probe when there is no automated manifold. Probes left in the media during a dissolution run will alter the hydrodynamics and may affect the rate of release. Therefore, it is critical that resident probe methods are validated against manual sampling to ensure the integrity of the dissolution test is intact.

For automated sampling, the motorized manifold of the 708-DS will lower and raise sampling cannulas at each timepoint when used with the 850-DS Dissolution Sampling Station. The standard sampling manifolds withdraw samples from the proper USP sampling point, halfway between the top of the paddle/basket and the top of the media. Full Flow Filters are recommended for use to prevent undissolved particles from contaminating the sample lines.

A sampling bracket may also be installed on the dissolution apparatus to simplify and improve consistency when manually sampling. This bracket is able to utilize the automated manifold or a resident sampling kit — either way, repeatable sampling is achieved with less time and effort.



Manual sampling on the 708-DS

DISSOLUTION APPARATUS AND ACCESSORIES

The legacy 7025 and 7030 Dissolution Apparatus include individual sampling cannulas that may include temperature probes as well. The sampling depth of the cannulas is preset and stored in the firmware of the instrument based on the apparatus installed and volume. The cannulas are only submerged at the time of sampling to minimize hydrodynamic disturbance.

The 708-DS and legacy 709-DS also support an automated, non-resident manifold, which is included in those systems preconfigured for automated sampling. Any unit without the automated manifold can be retrofitted by our service organization. The exact depth of 64 different sampling locations is stored in the 708-DS firmware depending on vessel volume and USP apparatus installed.

Autosampling manifolds can also support the AutoTemp In-Vessel Temperature Sensing System to lower temperature probes at a specifically programmed time. Once the temperature is measured, the manifold removes the probes to avoid hydrodynamic disturbances. AutoTemp makes starting methods easy, particularly when combined with the Dosage Delivery Module (DDM) option. As soon as the desired temperature is reached, the values are recorded and the dosage forms are introduced. Like the Autosampling option, AutoTemp is available on new apparatus and may also be retrofitted to an existing instrument.



Resident cannula kit on the 708-DS

Resident Sampling Kits/Accessories

Description	Part No.
Resident sampling kit, 6-position, 900 mL	K1001-01193
Resident sampling kit, 8-position, 900 mL	K1001-01194
Resident sampling kit, 6-position, 500 mL	K1001-01195
Resident sampling kit, 8-position, 500 mL	K1001-01196
Resident probe sample cannula, 500 mL	17-3330
Resident probe sample cannula, 900 mL	17-3335

Note: Resident sampling kits for the 7000/7010 or 705-DS must be used with the low-loss evaporation cover (p/n 12-6328).

For Your Sampling Needs

Agilent offers a variety of height spacers to increase working space when performing manual sampling.

See pages 86, 87 for Verification Tools, including these spacers. Full Flow Filters are recommended for use with automated sampling options. See pages 46, 50, 51 for details.

Manual Sampling Accessories

Description	Part No.
Bent cannula with Luer Lock, for sampling from 900 mL in 1L vessels, 4.75 in.	12-3200
Bent cannula with Luer Lock, for sampling from 500 mL in 1L vessels, 7.75 in.	12-3210
Bent cannula with adjustable gauge, 4.75 in. (900 mL), 708-DS	12-3221
Bent cannula with adjustable gauge, 7.75 in. (500 mL), 708-DS	12-3222
Adjustable gauge kit, 708-DS	12-3223
Cannula, PEEK, for low-volume sampling	12-3219
Filter holder, 25 mm	12-3220
Glass syringe, 20 cc	12-3230
Manual sampling bracket, for use with manifold, 7000/7010	17-3150
Manual sampling bracket, for use with manifold, 708-DS	17-3151
Manual sampling bracket, resident probes, 708-DS	17-3152



Glass syringe and sampling cannulas



Manual sampling bracket mounted on the 708-DS

Filtration

DID YOU KNOW?

Filtration is critical to the dissolution test. Any small particles will continue to dissolve until the filtration step is completed. Agilent offers cannula filters as well in line filters to ensure that the dissolution process is complete at the time the sample is withdrawn.

Dissolution continues until a sample is filtered, so it is critical to filter at the specified timepoint. When using manual or automated sampling cannulas, you have the option to use one of the Agilent Full Flow Filters or conventional filter tips to ensure the integrity of your dissolution sample.

Full Flow Filters

Made of either ultrahigh molecular weight polyethylene (UHMWPE) or the polyvinylidene fluoride (PVDF), the Full Flow Filter offers increased surface area to optimize filter life and prevent clogging. In those instances where chemical compatibility is an issue with UHMWPE, we offer PVDF filters. These are made of a low protein-binding material that can filter a wide variety of active drug substances. Both UHMWPE and PVDF filters can be used with 1/8 in. diameter cannulas and are available in packs of 100 or 1000.

Conventional Filter Tips

Standard conventional filter tips are made of polyethylene fluoride and can also be used with 1/8 in. diameter cannulas.



Full Flow Filters


Cut Costs and Plan Ahead

Save money by ordering our economical 1000 pack! Same high quality filters, just packaged in bulk.

Filters and Filter Tips for Sampling Cannulas

Description	Part No.
Original Full Flow Filters	
Full Flow Filter, UHMWPE, blue, 10 µm, 100/pk	17-4000
Full Flow Filter, UHMWPE, blue, 10 µm, 50/pk	17-4001
Full Flow Filter, UHMWPE, 1 µm, 100/pk	17-4003
Full Flow Filter, UHMWPE, 4 μm, 100/pk	17-4004
Full Flow Filter, UHMWPE, blue, 10 µm, 1000/pk	17-4005
Full Flow Filter, UHMWPE, white, 35 µm, 100/pk	17-4010
Full Flow Filter, UHMWPE, white, 35 µm, 50/pk	17-4011
Full Flow Filter, UHMWPE, white, 35 µm, 1000/pk	17-4015
Full Flow Filter, UHMWPE, red, 70 µm, 100/pk	17-4020
Full Flow Filter, UHMWPE, red, 70 μm, 50/pk	17-4021
Full Flow Filter, UHMWPE, red, 70 µm, 1000/pk	17-4025
Full Flow Filter, PVDF, green, 10 μm, 100/pk	17-4040
Full Flow Filter, PVDF, green, 10 μm, 1000/pk	17-4045
Full Flow Filter, PVDF, yellow, 35 µm, 100/pk	17-4050
Full Flow Filter, PVDF, yellow, 35 μm, 1000/pk	17-4055
Filter Tips	
Filter tip, PE, 2 µm, 100/pk	17-4100
Filter tip, PE, 5 µm, 100/pk	17-4110
Filter tip, PE, 10 µm, 100/pk	17-4120
Inline Filtration	
Inline filter, luer lock, 5 µm (for use with BIO-DIS)	3081-0004
Apparatus 3/7 inline filter housing, PEEK (for use with FF filters)	K1200-00855

 $Note: PE = polyethylene, PVDF = polyvinylidene \ fluoride, \ UHMWPE = ultrahigh \ molecular \ weight \ polyethylene$



GE Whatman Filter Plates



850-DS Dissolution Sampling System



Filter plates for the 850-DS

The filter plates are designed to group the filters in a single manageable plate for ease of use and automated exchange. Only the outer physical appearance was modified to a plate design — the internal product and contact components of the 25 mm disc filters remain unchanged.

Each filter plate consists of eight individual 25 mm filters configured for use with the Agilent 850-DS filter module option. Agilent recommends using each filter plate for a single timepoint to avoid clogging and potential carryover issues.

GE Whatman offers the 8-channel filter plates in 0.2 μ m, 0.45 μ m and 0.7 μ m pore sizes. Analysis of dissolution samples is increasingly carried out by HPLC and UHPLC. To protect highly sensitive UHPLC columns from potential blockage with undissolved particles, Agilent and GE Whatman have collaborated to develop filter plates with this finer 0.2 μ m pore size.

Dissolution filter selection is dependent on the specific method and the drug formulation under test. The volumetric accuracy of the 850-DS is dependent on the membrane type, the pore size, and the cannula filter (Full Flow Filter) being used. The accuracy is also dependent on the drug product and its concentration, the excipient load, and the dissolution media; other factors that can impact the volume accuracy are the prime volume, pumping speed, and dwell time (all flexible parameters of the 850-DS). Due to high pressures encountered with the use of sub-micron filters, the accuracy specifications for the 850-DS are not guaranteed for all filter types and drug products under certain conditions.

GE Whatman filters and filter plates are supplied by authorized GE Healthcare representatives such as Fisher Scientific and VWR networks worldwide.

A useful guide for validating your choice of filters is available from Agilent at **www.agilent.com/lifesciences/filter_validation**.

For questions related to the use, options, or availability of these filter plates, please contact Agilent Technologies Dissolution Hotline at **dissolution.hotline@agilent.com**.

Agilent is happy to assist in resolving problems you may encounter with the 850-DS, the filter module, the filter plates, or any dissolution questions in general.

Evaporation Covers

DID YOU KNOW?

The standard evaporation cover on the 708-DS is designed to allow less than 1% evaporative loss over a 24-hour period under normal operating conditions. Agilent also offers other low loss covers that can reduce the loss even further.

Evaporation covers maintain volumetric accuracy of the media used during dissolution testing by slowing the amount of media lost to evaporation. A variety of evaporation covers are available to fit your apparatus and vessels. Evaporation plugs are used to minimize evaporation by sealing unused ports in the evaporation covers.

Evaporation Covers and Accessories

Description	Part No.
708-DS alignment post, for use in place of DDM with manifold	1005-1898
708-DS evaporation cover plug, white, for use in place of DDM	1200-1012
708-DS evaporation cover plug, black, flat	12-6370
708-DS evaporation cover, for blank position	K1400-00210
DDM assembly, for use with 708-DS	1005-1897
708-DS evaporation cover, low loss for use with resident sampling probes	K1005-05218
708-DS evaporation cover, standard, for CP/USP sampling	K1005-05225



708-DS evaporation cover



Standard evaporation cover for 708-DS. Switchable gasket accommodates sampling from USP and Chinese Pharmacopeia locations.

Transdermal Delivery Systems — USP Apparatus 5, 6, and 7

DID YOU KNOW?

The Agilent 708-DS can also support transdermal testing using USP Apparatus 5 and 6 accessories. This includes setup and storage of precise sampling manifold locations in the firmware based on vessel volume and the assembly installed. The 708-DS is easily converted to smaller volumes typically associated with transdermal testing as well.

See pages 43, 44 for more information about 708-DS volume conversion kits.

USP Apparatus 5 and 6 are commonly used for the testing of transdermal patches per USP General Chapter <724>.

USP Apparatus 5 – Paddle Over Disk

The Paddle Over Disk assembly is used for the dissolution testing of transdermal patches, and is used with a standard dissolution apparatus, such as the 708-DS and paddles. The assembly is made of a stainless steel disk and PTFE locking ring that holds the removable, replaceable screens in place. Screens are provided with the ring assemblies but are also offered in a variety of other sizes that are sold separately.

Agilent also offers a transdermal patch holder system as an alternative to the traditional Apparatus 5 assembly. Also made of stainless steel, the 0-ring assembly eliminates the need for adhesives to hold the patch. The clam-shell design secures the patch in place and exposes only the active release area of patches with an inactive perimeter around the release area.

USP Apparatus 6 – Rotating Cylinder

The Rotating Cylinder assembly uses a stainless steel cylinder and includes four slots at the top for improved media circulation within the dissolution vessel. The two-piece design includes a removable extension for testing larger transdermal patches.

USP Apparatus 7 – Reciprocating Holder

Transdermal delivery systems may also be tested with Apparatus 7 using a variety of sample holders. For more information on the instrumentation and holders available from Agilent, see page 71.



USP Apparatus 5 Paddle Over Disk

Transdermal Delivery (compatible with all apparatus models)

Description	Part No.
Paddle Over Disk	
Paddle Over Disk assembly, with 35 mm opening, 40-mesh screen	12-4200
Paddle Over Disk assembly, with 35 mm opening, 40-mesh screen, with certificate	12-4200V
Paddle Over Disk assembly, 125 μm, EP	12-4201
Replacement screens, 125 µm, EP, 100/pk	12-4209
Replacement screens, 35 mm openings, 40-mesh, 100/pk	12-4210
Disk disassembly kit, for 12-4200	12-4211
Paddle Over Disk assembly, with 56 mm opening, 120-mesh screen	12-4230
Replacement screens, 56 mm openings, 120-mesh, 100/pk	12-4231
Disk disassembly kit, for 12-4230	12-4232
Transdermal Patch Holders	
Transdermal patch holder, 2.5 cm ²	12-4300
Transdermal patch holder, 5.0 cm ²	12-4310
Transdermal patch holder, 7.0 cm ²	12-4320
Transdermal patch holder, 10.0 cm ²	12-4330
Watch glass screen, polypropylene, 6/pk	12-4400
Watch glass screen, stainless steel, 6/pk	12-4410



(Left to right) Paddle Over Disk assemblies, transdermal patch holders and suspension cup



Rotating Cylinder, two-piece design, with removable extension for larger patches

Rotating Cylinder and Accessories

Description	Part No.
Lower interchangeable shaft for Rotating Cylinder	12-1371
Lower interchangeable shaft for Rotating Cylinder, with certificate	12-1371V
Rotating Cylinder, 25 mm outside dia., with interchangeable shaft	12-1372
Height gauge, Rotating Cylinder, USP	12-7335

Preparing Suspension Cups

- 1. Weigh empty suspension cup (removable center cup only).
- 2. Add desired amount of suspension to removable center cup.
- 3. Re-weigh suspension cup to obtain amount of suspension.
- 4. Insert center cup into outer piece.
- 5. Carefully insert the assembly into the dissolution vessel.
- 6. Add media to vessel by carefully pouring down the side wall.
- 7. Begin dissolution test.

PTFE Suspension Cups

For suspensions, the PTFE suspension cup is a weighted holder with a hemispheric bottom designed to sit at the bottom of a standard 1L vessel to control the exposed surface area. The suspension is weighed in the center cup prior to analysis in order to correlate the release rate.

Suspension Cups

Description	Part No.
Weighted holder, 5.72 cm outside dia., 0.52 cm inside dia.	12-4050
Insert cup, 17.5x8.2 mm, use with 12-4050	12-4055
Insert cup, 20x8.2 mm, use with 12-4050	12-4060



PTFE suspension cup

Enhancer Cell

DID YOU KNOW?

The Enhancer or Immersion Cell is now included in the new USP General Chapter <1724> Semisolid Drug Products - Performance Tests.

Designed for release rate dissolution testing of ointments, creams, gels and topicals

Used in research, quality control and product development laboratories, the Enhancer Cell provides release rate data for topicals using your standard Apparatus 1 or 2 with either a standard 1L paddle method or 200 mL vessel with mini paddle. Also referred to as Immersion Cell, the Enhancer Cell is a PTFE cell with adjustable volume and retaining cap to eliminate air pockets trapped against the skin or artificial membrane that provide the diffusion barrier. It is a cost-effective alternative to investing in the fragile and more labor-intensive Vertical Diffusion, or Franz Cells.

- · Ideal for testing ointments, creams and gels
- Available in several surface areas, including 0.5, 2.0 and 4.0 cm²
- Used with traditional dissolution apparatus and a 200 mL flat bottom vessel or 1L vessel
- · Meets SUPAC guidelines
- An alignment tool, available in various sizes to match membrane surface area size, is
 used to hold the membrane in place while eliminating air pockets with the universal
 adjustment tool. Alignment tools specific to the surface area are sold individually.

Take a look at Agilent's tutorial video on the Enhancer Cell at **www.agilent.com/lifesciences/enhancercell**.



Enhancer Cell and accessories

Enhancer Cells and Accessories

Description	Part No.
Enhancer Cell, 4 cm ² surface area membrane (one per position)	12-4000
Enhancer Cell, 2 cm² surface area membrane (one per position)	12-4001
Enhancer Cell, 0.5 cm ² surface area membrane (one per position)	12-4002
Height spacer (1 cm)/alignment tool, for 4 cm ² Enhancer Cell (one required)	12-4020
Height spacer (1 cm)/alignment tool, for 2 cm ² Enhancer Cell (one required)	12-4021
Height spacer (1 cm)/alignment tool, for 0.5 cm ² Enhancer Cell (one required)	12-4022
Adjustment tool, for all Enhancer Cell sizes (one required)	12-4015
Cuprophan membrane, 126x345 mm, 10 sheets/pk	12-1370

Enhancer Cell Ordering Example

To add Enhancer Cell components to an existing 708-DS, refer to the following list:

Quantity	Description	Part No.
3	Enhancer Cell, 4 cm ² surface area membrane (one per position)	12-4000
1	Height spacer (1 cm)/alignment tool, for 4 cm ² Enhancer Cell (one required)	12-4020
1	Adjustment tool, for all Enhancer Cell sizes (one required)	12-4015
6	Mini paddle, lower interchangeable, stainless steel	13-3608
6	TruAlign vessel, flat bottom, 200 mL (one per position)	12-5170
6	TruAlign vessel 100/200 mL conversion kit (includes vessel adapter and evaporation cover)	12-6368

Intrinsic Dissolution Apparatus

The Intrinsic Dissolution Apparatus provides the dissolution rate of a pure active pharmaceutical ingredient (API) by exposing the API to a constant surface area of dissolution medium. The intrinsic rate is determined by rotating the apparatus in a dissolution vessel containing 37 °C media and pulling samples until at least 10% of the API has dissolved. The rate is then calculated by plotting the cumulative amount of API dissolved from the exposed surface area with respect to time.

Based on the modified Woods Apparatus as described in USP <1087>, the design includes threaded rings on the inside of the die cavity to prevent the compacted API from falling out of the die cavity during analysis. The apparatus includes a punch used to compress the API into a pellet with the aid of a laboratory press (not provided by Agilent). The Intrinsic Apparatus includes:

- Stainless steel die cavity with either a 0.5 or 0.125 cm² surface area
- Punch
- · Shaft with holder
- Gasket ring

The surface plate, used in conjunction with the punch and a laboratory press, is sold separately. Only one surface plate is required and may be used with multiple apparatus.

Intrinsic dissolution is expressed in terms of mg/time/cm², and is useful in studying the solubility characteristics of a pure drug substance.



Intrinsic Dissolution Apparatus and accessories

Take a look at the video of the Agilent Intrinsic Apparatus at:

www.agilent.com/lifesciences/intrinsic-video

Intrinsic Dissolution Apparatus

Description	Part No.
Intrinsic Dissolution Apparatus, 0.5 cm ² exposed surface area, with punch, shaft and holder, for 7000E/7010, 708-DS, 705-DS	12-4101
Intrinsic Dissolution Apparatus, 0.125 cm² exposed surface area (18 in. shaft)	12-4110
Intrinsic die, 0.5 cm² exposed surface area	12-4120
Punch	12-4140
Shaft and die holder only, for intrinsic dissolution (18 in. shaft)	12-4150
Surface plate, for intrinsic dissolution	12-4130

Note: Surface plate sold separately. Only one plate required for testing.

Intrinsic Dissolution Apparatus Example

In addition to the standard dissolution apparatus, to configure a 708-DS for intrinsic dissolution use, see the following example:

Intrinsic Dissolution Apparatus Ordering Example		
Quantity	Description	Part No.
6	Intrinsic Dissolution Apparatus, 0.5 cm ² exposed surface area, with punch, shaft and holder, for 7000E/7010, 708-DS, 705-DS	12-4101
	Surface plate, for intrinsic dissolution	12-4130

Verification Tools

Verification Tools

Description	Part No.
Height Spacers for USP Apparatus 1 and 2	
Height spacer, paddles, ball without retrieval string, 25 mm	12-7240
Height spacer, paddles, ball with retrieval string, 25 mm	12-7250
Height spacer, paddles, ball with retrieval string, 25 mm, with certificate	12-7250V
Height spacer, intrinsic apparatus, ball with retrieval string, 38 mm	12-7260
Height spacer intrinsic apparatus, ball with retrieval string, 38 mm, with certificate	12-7260V
Height spacer, for attachment to paddles, 25 mm above bottom of vessel	12-7270
Height spacer, for attachment to paddles, 25 mm above bottom of vessel, with certificate	12-7270V
Height spacer, for attachment to basket shaft, 25 mm above bottom of vessel	12-7280
Height spacer, for attachment to basket shaft, 25 mm above bottom of vessel, with certificate	12-7280V
Height gauge, Rotating Cylinder, USP	12-7335
Height and Centering Tools for USP Apparatus 1 and 2	
Height tool, stainless steel, sets height of basket and paddles, 25 mm	12-7300
Height tool, stainless steel, sets height of basket and paddles, 25 mm, with certificate	12-7300V
Height tool, stainless steel, sets height of basket and paddles, for 2L vessels, 25 mm	12-7301
Height tool, stainless steel, sets height of basket and paddles, for 2L vessels, 25 mm, with certificate	12-7301V
Height tool, stainless steel, sets height of basket and paddles, used for testing antibiotics, 45 mm	12-7330
Height tool, stainless steel, sets height of basket and paddles, used for testing antibiotics, 45 mm, with certificate	12-7330V
Height tool, stainless steel and Delrin, for Peak vessels	12-7230
Bubble level, for horizontal centering	12-7325



Water Baths and Heater/Circulators



708-DS heater/circulator

Agilent offers a number of water baths and replacement parts for the water baths, including fittings, adapters, tubing and clamps, as well as heater/circulators.

- Acrylic fabricated water baths for disintegration testers and BIO-DIS apparatus are made of a three-piece construction with solvent-welded seams.
- The molded high-performance polymer PETG design, utilized on most Agilent dissolution apparatus, provides better chemical and heat stability than standard acrylic baths and the rounded corners make cleaning easier.
- The 708-DS utilizes a universal voltage heater/circulator. It is designed specifically to fit beneath the apparatus housing and minimize vibration.

Water Baths, Heater/Circulators and Accessories

	Part No.
Water Baths and Replacement Parts	
Water bath, for 100 Automated Disintegration Tester, with fittings	60-2120
Water-bath assembly (includes fittings and tubing), used with 708-DS	1005-1808
Water bath, for BIO-DIS, 22.56x20.68x7.5 in.	60-2400
Drain valve for molded bath	62-9000
Bulkhead bath fitting	62-9010
Bath flow deflector	62-9020
Barbed angle adapter	62-9025
PVC tubing with 3/4 in. outer dia., 1/2 in. inner dia., 50 ft.	62-9030
Bath tubing clamps, stainless steel, 4/pk	62-9040
Heater/circulator cable, for use with 7000/7010/BIO-DIS/Apparatus 7	K5075-00871
Heater/circulator cable, for use with 708-DS	5075-0057
Heaters/Circulators	
Heater/circulator, 115/230V	G7986A
Note: The heater/circulator can be used with 708-DS, as well as legacy 7000/7010, 7020, 7025 and apparatus, and the BIO-DIS and Apparatus 7.	1 705-DS dissolution
Options for G7986A	
Cable for use with 7000/7010/BIO-DIS/Apparatus 7	G7986A #100
Cable for use with 708-DS	G7986A #101

Apparatus 3

BIO-DIS Reciprocating Cylinder Apparatus and Accessories

Extended release-rate dissolution testing that meets requirements of USP Apparatus 3 and EP Reciprocating Cylinder specifications

The Agilent BIO-DIS Reciprocating Cylinder Apparatus is ideal for automatic dissolution testing of dosage forms that require different types of media. Typically used for imitating the pH changes that occur in the body, this instrument is perfectly suited for extended and sustained release dosage forms.

The BIO-DIS can automatically perform a complete media change, simulating the pH change that occurs in the digestive tract. Due to the reciprocating action and the change in pH, the instrument may be used for a variety of applications. Capable of running unattended for extended periods of time, the BIO-DIS can store up to 15 programs and provide direct control over timepoints, agitation rate, sampling rate, movement between vessel rows, hold dip time, and drain time.



BIO-DIS Reciprocating Cylinder Apparatus

Features include:

- Simulate gastrointestinal conditions with simple programming that allows in vitro dissolution pH profiling with biorelevant agitation rates and retention times.
- Useful for release-rate testing of floating dosage forms, beads and chewables.
- Use one instrument to test and transport a variety of samples, saving valuable bench space. Samples are automatically transported from one medium to the next without operator intervention.
- Be confident knowing the BIO-DIS is compliant with the reciprocating cylinder apparatus, USP Apparatus 3 and EP harmonized specifications.
- Select a standard volumetric reciprocating cylinder option or small and large volume configuration to meet testing needs for low dose or poorly soluble formulations.
 Other options include a double row instrument for increased testing throughput.

The standard seven-position system includes the following items:

- 3 outer media tube vessel carriers, 14 positions each
- 7 inner sample tubes with upper and lower caps
- 1 sample kit of polypropylene and stainless steel screens
- 42 outer media tubes, 300 mL (USP)
- 1 external heater/circulator



BIO-DIS accessories

Automated Sampling for BIO-DIS

Easily automate the sample collection process for Apparatus 3 using the Agilent 850-DS Dissolution Sampling Station. See pages 90-94 for more details.

Filtration Options

Accomplish manual inline filtration using the conventional Full Flow Filters with an inline filter housing. These inline filters should be used for systems configured with an 850-DS Sampling Station (option #150). Or use the 850-DS with optional filter module to automate filtration with innovative Whatman filter plates from GE Healthcare that sample down to 0.2 μ m, 0.45 μ m pore size. See page 52 for more details.

Inline Filter Housing

Filtration is a necessary step to stop the dissolution process. Inline Full Flow Filter housings are ideal for use with the BIO-DIS Reciprocating Cylinder Apparatus (USP Apparatus 3) and the Reciprocating Holder (USP Apparatus 7) when either of these instruments are used with automated sampling like the 850-DS. This housing allows the use of the standard Full Flow Filters (for more details see pages 46, 50, 51). Constructed of PEEK material the housing is inert to most chemicals. The Full Flow Filter is inserted onto the receptor and the housing is screwed closed. One housing is used for each sample line.

BIO-DIS Reciprocating Cylinder Apparatus

Description	Part No.
BIO-DIS Reciprocating Cylinder Apparatus, 300 mL, 7 samples x 6 rows	G7970A
Options for G7970	
100 mL, 7 samples x 6 rows	G7970A #100
1L, 3 samples x 3 rows	G7970A #105
Double row dip, 300 mL, 14 samples x 3 rows	G7970A #110
Double row dip, 1L, 6 samples x 1 row	G7970A #115
Note: The standard BIO-DIS is configured as a 300 mL system. Select from one of the above optio configuration is desired.	ns if an alternative volume or
Add Installation Service	G7970A #44K
Add Familiarization Service	G7970A #44L

Note: For complete qualification services offering, see page 163.

Conversion/Retrofit Kits

Description	Part No.
Conversion kit, 100 mL	27-6100
Conversion kit, 1L	27-6105
Retrofit kit, double row dip, 300 mL*, 14 samples x 3 rows	27-6201
Retrofit kit, double row dip, 1L*, 6 samples x 1 row	27-6203
Retrofit kit, double row dip, 1L / 300 mL*	27-6205

^{*}Retrofit kits must be installed by an Agilent representative.



Dissolution Workstation Software (G4974AA) can be used to control up to four systems with the BIO-DIS, a pump, and the 850-DS Dissolution Sampling Station. In fact, the software allows for multiple samples per row and additional media changes beyond the traditional capability of the instrument. See pages 82, 83 for more information.

BIO-DIS Reciprocating Cylinder Apparatus and 850-DS Sampling Station

Description	Part No.
BIO-DIS Reciprocating Cylinder Apparatus and 850-DS Sampling Station	G7977A
Options for G7977A	
100 mL, 7 samples x 6 rows	G7977A #100
1L, 3 samples x 3 rows	G7977A #105
Double row dip, 300 mL, 14 samples x 3 rows	G7977A #110
Double row dip, 1L, 6 samples x 1 row	G7977A #115
Note: The standard BIO-DIS is configured as a 300 mL system. Select from one of the above options is configuration is desired.	f an alternative volume or
Inline filter housing option	G7977A #150
Sample tray, 96-position, 2 mL, for HPLC vials (no conversion required)	G7977A #210
Sample kit, 108-position, 2 mL, includes tray and needle block assembly	G7977A #211
Sample kit, 100-position, 2 mL, includes tray and needle block assembly	G7977A #212
Sample kit, 96-well plate, includes tray and needle block assembly	G7977A #213
Add Dissolution Workstation Software cable kit (software ordered separately)	G7977A #220
Add printer to 850-DS	G7977A #880
Add Installation Service	G7977A #44K
Add Familiarization Service	G7977A #44L

Note: For complete qualification services offering, see page 163.

BIO-DIS Dimensions

Height	Width	Depth	Weight
73.66 cm / 29 in.	68.58 cm / 27 in.	69.85 cm/ 27.5 in.	43.1 kg / 95 lbs, dry without vessels

Apparatus 3 may also be used for disintegrating dosage forms by using a lower cap with a wider diameter which creates improved mixing for particulates that may pass through the lower screen.

BIO-DIS Reciprocating Cylinder and Reciprocating Holder Apparatus 7 Compatibility Table

Inner Sample Tubes (with threaded glass ends) Standard inner sample glass tube for 300 mL outer media tube Inner sample glass tube for 100 mL outer media tube Outer Media Tubes Outer media tube, USP, 300 mL Outer media tube, 100 mL Outer media tube, flat bottom, 1000 mL Upper and Lower Caps Standard upper cap, USP, 300 mL, for use with P/N 27-5000 Upper cap, 100 mL, for use with P/N 27-5010 Standard lower cap, USP, 300 mL, for use with P/N 27-5000 Lower cap, 100 mL, for use with P/N 27-5010 Lower cap, wider diameter for improved mixing, for use with P/N 27-5000 Replacement Cannulas and Tubing	27-5000 27-5010 27-5100 27-5110 27-5120 27-1000
Inner sample glass tube for 100 mL outer media tube Outer Media Tubes Outer media tube, USP, 300 mL Outer media tube, 100 mL Outer media tube, flat bottom, 1000 mL Upper and Lower Caps Standard upper cap, USP, 300 mL, for use with P/N 27-5000 Upper cap, 100 mL, for use with P/N 27-5010 Standard lower cap, USP, 300 mL, for use with P/N 27-5000 Lower cap, 100 mL, for use with P/N 27-5010 Lower cap, wider diameter for improved mixing, for use with P/N 27-5000	27-5010 27-5100 27-5110 27-5120
Outer Media Tubes Outer media tube, USP, 300 mL Outer media tube, 100 mL Outer media tube, flat bottom, 1000 mL Upper and Lower Caps Standard upper cap, USP, 300 mL, for use with P/N 27-5000 Upper cap, 100 mL, for use with P/N 27-5010 Standard lower cap, USP, 300 mL, for use with P/N 27-5000 Lower cap, 100 mL, for use with P/N 27-5010 Lower cap, wider diameter for improved mixing, for use with P/N 27-5000	27-5100 27-5110 27-5120
Outer media tube, USP, 300 mL Outer media tube, 100 mL Outer media tube, flat bottom, 1000 mL Upper and Lower Caps Standard upper cap, USP, 300 mL, for use with P/N 27-5000 Upper cap, 100 mL, for use with P/N 27-5010 Standard lower cap, USP, 300 mL, for use with P/N 27-5000 Lower cap, 100 mL, for use with P/N 27-5010 Lower cap, wider diameter for improved mixing, for use with P/N 27-5000	27-5110 27-5120
Outer media tube, 100 mL Outer media tube, flat bottom, 1000 mL Upper and Lower Caps Standard upper cap, USP, 300 mL, for use with P/N 27-5000 Upper cap, 100 mL, for use with P/N 27-5010 Standard lower cap, USP, 300 mL, for use with P/N 27-5000 Lower cap, 100 mL, for use with P/N 27-5010 Lower cap, wider diameter for improved mixing, for use with P/N 27-5000	27-5110 27-5120
Outer media tube, flat bottom, 1000 mL Upper and Lower Caps Standard upper cap, USP, 300 mL, for use with P/N 27-5000 Upper cap, 100 mL, for use with P/N 27-5010 Standard lower cap, USP, 300 mL, for use with P/N 27-5000 Lower cap, 100 mL, for use with P/N 27-5010 Lower cap, wider diameter for improved mixing, for use with P/N 27-5000	27-5120
Upper and Lower Caps Standard upper cap, USP, 300 mL, for use with P/N 27-5000 Upper cap, 100 mL, for use with P/N 27-5010 Standard lower cap, USP, 300 mL, for use with P/N 27-5000 Lower cap, 100 mL, for use with P/N 27-5010 Lower cap, wider diameter for improved mixing, for use with P/N 27-5000	
Standard upper cap, USP, 300 mL, for use with P/N 27-5000 Upper cap, 100 mL, for use with P/N 27-5010 Standard lower cap, USP, 300 mL, for use with P/N 27-5000 Lower cap, 100 mL, for use with P/N 27-5010 Lower cap, wider diameter for improved mixing, for use with P/N 27-5000	27-1000
Upper cap, 100 mL, for use with P/N 27-5010 Standard lower cap, USP, 300 mL, for use with P/N 27-5000 Lower cap, 100 mL, for use with P/N 27-5010 Lower cap, wider diameter for improved mixing, for use with P/N 27-5000	27-1000
Standard lower cap, USP, 300 mL, for use with P/N 27-5000 Lower cap, 100 mL, for use with P/N 27-5010 Lower cap, wider diameter for improved mixing, for use with P/N 27-5000	
Lower cap, 100 mL, for use with P/N 27-5010 Lower cap, wider diameter for improved mixing, for use with P/N 27-5000	27-1010
Lower cap, wider diameter for improved mixing, for use with P/N 27-5000	27-1020
	27-1030
Replacement Cannulas and Tubing	27-1050
Replacement tubing kit, App 3/7, (for use with inline luer fittings)	27-0126
Replacement tubing kit, App 3/7 (for use with 1/4-28 inline fittings)	27-0127
Evaporation Caps	
Evaporation cap, USP, for 300 mL tube	27-1500
Evaporation cap, for 100 mL tube	27-1510
Evaporation cap, USP, tinted, for 300 mL tube	27-1520
Vessel Carrier for Outer Media Tubes	
Vessel carrier, for 300 mL tube, 7x2 layout, set of 3	27-6000
Vessel carrier, for 100 mL tube, 7x2 layout, set of 3	27-6005
Vessel carrier, 1L vessel, 1x3 layout, set of 3	

(Continued)



BIO-DIS Reciprocating Cylinder and Reciprocating Holder Apparatus 7 Compatibility Table

Description	Part No.
Replacement Screens for Inner Sample Tubes	
Polypropylene screens, 1.25 in. dia. for 300 mL tubes, 20-mesh, 840 m	27-2000
Polypropylene screens, 1.25 in. dia. for 300 mL tubes, 40-mesh, 405 m	27-2005
Polypropylene screens, 1.25 in. dia. for 300 mL tubes, 56-mesh, 250 m	27-2007
Polypropylene screens, 1.25 in. dia. for 300 mL tubes, 78-mesh, 177 m	27-2010
Polypropylene screens, 1.25 in. dia. for 300 mL tubes, 100-mesh, 150 m	27-2015
Polypropylene screens, 0.75 in. dia. for 100 mL tubes, 20-mesh, 840 m	27-2200
Polypropylene screens, 0.75 in. dia. for 100 mL tubes, 40-mesh, 405 m	27-2205
Polypropylene screens, 0.75 in. dia. for 100 mL tubes, 78-mesh, 177 m	27-2210
Polypropylene screens, 0.75 in. dia. for 100 mL tubes, 100-mesh, 150 m	27-2215
Stainless steel screens, 1.25 in. dia. for 300 mL tubes, 10-mesh, 1905 m	27-2099
Stainless steel screens, 1.25 in. dia. for 300 mL tubes, 20-mesh, 864 m	27-2100
Stainless steel screens, 1.25 in. dia. for 300 mL tubes, 30-mesh, 533 m	27-2103
Stainless steel screens, 1.25 in. dia. for 300 mL tubes, 40-mesh, 381 m	27-2105
Stainless steel screens, 1.25 in. dia. for 300 mL tubes, 100-mesh, 140 m	27-2110
Stainless steel screens, 1.25 in. dia. for 300 mL tubes, 200-mesh, 74 m	27-2115
Stainless steel screens, 1.25 in. dia. for 300 mL tubes, 300-mesh, 46 m	27-2120
Stainless steel screens, 1.25 in. dia. for 300 mL tubes, 400-mesh, 38 m	27-2125
Stainless steel screens, 0.75 in. dia. for 100 mL tubes, 8-mesh, 2591 m	27-2300
Stainless steel screens, 0.75 in. dia. for 100 mL tubes, 10-mesh, 1905 m	27-2305
Stainless steel screens, 0.75 in. dia. for 100 mL tubes, 20-mesh, 864 m	27-2310
Stainless steel screens, 0.75 in. dia. for 100 mL tubes, 40-mesh, 381 m	27-2315
Stainless steel screens, 0.75 in. dia. for 100 mL tubes, 60-mesh, 229 m	27-2320
Basket Adapters	
Basket adapter, O-ring, for BIO-DIS	27-2400
Basket adapter, 3-clip, for BIO-DIS	27-2401











BIO-DIS screens

Apparatus 7

Reciprocating Holder Apparatus 7 and Accessories

The Agilent Reciprocating Holder Apparatus 7 is ideal for automatic dissolution testing of dosage forms that require a change of media, a smaller volume or more vigorous agitation. Initially developed for testing transdermal patches, this apparatus now includes many different dosage form holders. The reciprocating holder has a stroke length of 20 mm and can be programmed to dip between 5 and 40 dips per minute. At the end of a designated time period, the dosage form is automatically transported from one row to the next. Typical products tested include extended release tablets, transdermals, osmotic pumps and arterial stents.

The standard apparatus has seven sample positions with six rows and is available with 100 or 300 mL outer tubes. The firmware can be preprogrammed to automatically move to a fresh row of media for as many as six media changes. For smaller volumes, the instrument is available with 50 mL vessels in a 7-row configuration. Dissolution Workstation Software can also be used to control and log events of an Apparatus 7 with an 850-DS Sampling Station. After incorporating PC control, additional media changes can be accommodated by exchanging the vessel racks with fresh media.



50-mL Reciprocating Holder Apparatus 7

Dosage Holder Options

Agilent offers a variety of standard and customizable holder options to meet your application needs. These include reciprocating disks, angled disks, and cylinders for transdermal patches. For traditional oral dosage forms, acrylic pointed rods, stent holders and mini baskets are available.

Integration Options for Sampling and Filtration

The 7-position Apparatus 7 (100 or 300 mL) systems can be integrated with the 850-DS Dissolution Sampling Station, with optional built-in filter module to automate filtration down to 0.2 μ m, 0.45 μ m pore size. Inline filtration is also possible.

The Reciprocating Holder Apparatus 7:

- Simulates the biorelevant conditions for the skin, gastrointestinal tract and tissue required for transdermal, oral drugs and implants with biorelevant temperature agitation rates and retention times.
- Tests and transports a variety of samples, saving valuable bench space. Samples are automatically transported from one medium to the next without operator intervention, and can run unattended for up to six days.
- Stores up to 15 programs and maintains direct control over timepoints, agitation rate, sampling rate, and movement between vessel rows, hold dip time, and drain time.
- Accommodates a variety of dosage form holders including cylinders, reciprocating disks, angled disks, spring holders, stent holders, and pointed rods.
- Supports typical volume configurations of 20, 50, 100 and 300 mL. Additional conversion kits are available that can transition the instrument to support different volumes.

A standard Apparatus 7 includes the following items:

- · Outer media tube vessel carriers
- · Outer media tubes
- 1 external heater/circulator
- · Built-in printer

Reciprocating Holder Apparatus 7

Description	Part No.
USP Apparatus 7 Reciprocating Holder	G7972A
Options for G7972A	
6-row, 7-sample, 300 mL configuration	G7972A #100
6-row, 7-sample, 100 mL configuration	G7972A #105
12-row, 12-sample, 50 mL configuration	G7972A #110
6-row, 13-sample, 20 mL configuration	G7972A #115
Note: Apparatus 7 Row/Sample Configuration - One (1) selection is required.	
Acrylic pointed rod assembly	G7972A #120
Transdermal holder kit	G7972A #121
Reciprocating disk, 2.5 cm ²	G7972A #123
Reciprocating disk, 5.0 cm ²	G7972A #124
Reciprocating disk, 7.0 cm ²	G7972A #125
Reciprocating disk, 10.0 cm ²	G7972A #126
Angled disk holder, 1.98 in.	G7972A #127
Angled disk holder, 1.42 in.	G7972A #128
Mini basket assembly, 40-mesh	G7972A #129
Mini basket assembly, 50-mesh	G7972A #130
Spring holder, 1.45"L x .58"ID x .031" wire ID	G7972A #131
Spring holder, 1.40"L x .31"ID x .040" wire ID	G7972A #132
Spring holder, 0.96"L x .33"ID x .031" wire ID	G7972A #133
Spring holder, 0.60"L x .25"ID x .031" wire ID	G7972A #134
Note: Sample Holder Type - One (1) selection is required.	
Add Installation Service	G7972A #44K
Add Familiarization Service	G7972A #44L

Note: For complete qualification services offering, see page 163.



DISSOLUTION APPARATUS AND ACCESSORIES



850-DS Dissolution Sampling Station

Reciprocating Holder Apparatus 7 and 850-DS Sampling System

Description	Part No.
Reciprocating Holder Apparatus 7 and 850-DS Sampling Station	G7978A
Options for G7978A	
6-row, 7-sample, 300 mL configuration	G7978A #100
6-row, 7-sample, 100 mL configuration	G7978A #105
6-row, 7-sample, 50 mL configuration	G7978A #110
Note: Apparatus 7 Row/Sample Configuration - One (1) selection is required.	
Acrylic pointed rod assembly	G7973A #120
Transdermal holder kit	G7978A #121
Reciprocating disk, 1.6 cm ²	G7978A #122
Reciprocating disk, 2.5 cm ²	G7978A #123
Reciprocating disk, 5.0 cm ²	G7978A #124
Reciprocating disk, 7.0 cm ²	G7978A #125
Reciprocating disk, 10.0 cm ²	G7978A #126
Angled disk holder, 1.98 in.	G7978A #127
Angled disk holder, 1.42 in.	G7978A #128
Mini basket assembly, 40-mesh	G7978A #129
Mini basket assembly, 50-mesh	G7978A #130
Spring holder, 1.45 in. L x .58 in. D x 0.031 in. wire ID	G7978A #131
Spring holder, 1.40 in. L x .31 in. ID x 0.040 in.wire ID	G7978A #132
Spring holder, 0.96 in. L x .33 in ID x 0.031 wire ID	G7978A #133
Spring holder, 0.60 in. L x .25 in. ID x 0.031 in. wire ID	G7978A #134
Note: Sample Holder Type (options 120-134) - One (1) selection is required. Please specify quantity.	
Inline filter housing option	G7978A #150
Sample tray, 96-position, 2 mL, for HPLC vials (no conversion required)	G7978A #210
Sample kit, 108-position, 2 mL, includes tray and needle block assembly	G7978A #211
Sample kit, 100-position, 2 mL, includes tray and needle block assembly	G7978A #212
Sample kit, 96-well plate, includes tray and needle block assembly	G7978A #213
Add Dissolution Workstation Software cable kit (software ordered separately)	G7978A #220
Add printer to 850-DS	G7978A #880
Add Installation Service	G7978A #44K
Add Familiarization Service	G7978A #44L

Note: For complete qualification services offering, see page 163.

DISSOLUTION APPARATUS AND ACCESSORIES

Reciprocating Holder Apparatus 7 Accessories

Description	Part No.
Pointed acrylic rod	27-3000
Transdermal patch holder kit	27-3001
Replacement acrylic rod kit	27-3002
1.6 cm² reciprocating disk	27-8005
2.5 cm² reciprocating disk	27-8010
5.0 cm ² reciprocating disk	27-8015
7.0 cm ² reciprocating disk	27-8020
10.0 cm ² reciprocating disk	27-8025
Angled disk, 1.98 in.	27-8035
Angled disk, 1.42 in.	27-8036
Basket shaft, mini	27-8600
Basket, mini, 40-mesh	27-8620
Basket, mini, 50-mesh	27-8621
Basket assembly, titanium	27-8622
Spring holder, Alza, 1.45 in. L x 0.58 in. ID x 0.031 in. wire ID, spring offset	27-0100
Spring holder, Alza, 1.40 in. L x 0.31 in. ID x 0.040 in. wire ID, spring offset	27-0101
Spring holder, Alza, 0.96 in. L x 0.33 in. ID x 0.031 in. wire ID, spring offset	27-0102
Spring holder, Alza, 0.60 in. L x 0.25 in. ID x 0.031 in. wire ID, spring offset	27-0103
Spring holder, Alza, 1.00 in. L x 0.50 in. ID x 0.031 in. wire ID, spring offset	27-0104
Spring holder, Alza, 1.45 in. L x 0.58 in. ID x 0.031 in. wire ID, spring centered	27-0105
Spring holder, Alza, 1.40 in. L x 0.31 in. ID x 0.040 in. wire ID, spring centered	27-0106
Spring holder, Alza, 0.96 in. L x 0.33 in. ID x 0.031 in. wire ID, spring centered	27-0107
Spring holder, Alza, 0.60 in. L x 0.25 in. ID x 0.031 in. wire ID, spring centered	27-0108
Spring holder, Alza, 1.00 in. L x 0.50 in. ID x 0.031 in. wire ID, spring centered	27-0109
Replacement tubing kit, App 3/7, (for use with inline luer fittings)	27-0126
Replacement tubing kit, App 3/7 (for use with 1/4-28 inline fittings)	27-0127
Outer tube, 50 mL	27-5130
Outer tube, calibrated, 50 mL, class B	27-5135
Outer tube, 50 mL, low actinic - red	27-5160

The compatibility table on the right provides details on holders and outer tube volumes for your specific testing needs.

BIO-DIS Reciprocating Cylinder and Reciprocating Holder Apparatus 7 Compatibility Table

Dowt No.	Haldar	Apparatus 7 – Outer Tub			
Part No.	Holder	50 mL	100 mL	300 mL (USP)	1000 mL
27-5000	Inner tube (300 mL)	-	-	•	•
27-5010	Inner tube (100 mL)	-	•	•	•
27-2400	Durafit basket adapter	-	NR	•	•
27-2401	Basket adapter with clip assembly	-	NR	•	•
27-8620	Basket, mini, 40-mesh	*	NR	•	•
27-8621	Basket, mini, 50-mesh	•	•	•	•
27-8600	Basket shaft, mini	•	•	•	•
27-8622	Basket assembly, titanium	•	•	•	•
27-3000	Pointed acrylic rod	•	•	•	•
27-3002	Replacement acrylic rod kit	•	•	•	•
27-3001	Transdermal patch holder kit	-	-	+	•
27-8005	1.6 cm ² reciprocating disk	-	•	•	•
27-8010	2.5 cm ² reciprocating disk	-	-	+	•
27-8015	5.0 cm ² reciprocating disk	-	-	•	•
27-8020	7.0 cm ² reciprocating disk	-	-	+	•
27-8025	10.0 cm ² reciprocating disk	NR	NR	•	•
27-6540	Replacement stent holder	•	•	•	•
27-6541	Stent holder, 8 mm (horizontal)	•	•	•	•
27-6542	Stent holder, 18 mm (vertical)	•	•	•	•
27-6543	Stent holder, 30 mm (vertical)	•	•	•	•
27-0101	Spring holder, 1.40 in. L x 0.31 in. inner dia. x 0.040 in. wire inner dia.	* *	* *	* *	•
27-0102	Spring holder, 0.96 in. L x 0.33 in. inner dia. x 0.031 in. wire inner dia.	* *	* *	* *	*
27-0103	Spring holder, 0.60 in. L x 0.25 in. inner dia. x 0.040 in. wire inner dia.	* *	* *	* *	•
27-0104	Spring holder, 1 in. L x 0.50 in. inner dia. x 0.031 in. wire inner dia	•	•	•	•
27-8035	Angled disk, 1.98 in.	-	-	-	•
27-8036	Angled disk, 1.42 in.		-	-	•

Asterisk (*) = based on dimension measurements only

400-DS Apparatus 7

The first compendial small-volume dissolution testing apparatus for novel dosage forms

The 400-DS sets the performance standard for small-volume drug-release testing of medical devices or combination products such as drug eluting stents (DES) or medicated contact lenses that release small amounts of active pharmaceutical ingredients (API) during a long period of time. Also used for testing extractables and leachables, and extended-release pharmaceutical products, the apparatus offers bathless heating, custom sample holders, integrated autosampling, media replacement and liquid handling capabilities.

Systems are available in sample cell sizes of 5 or 10 mL. Dissolution can be performed in volumes as low as 3 mL, providing significant gains in sample concentration for UV or LC analysis while virtually eliminating evaporation even when used with organic solvents. Utilization of the media replacement capabilities and sampling capacity, up to 36 timepoints, or 360 mL of media, can be used per test.

Controlled by a customized version of Dissolution Workstation Software, the 400-DS is capable of storing the operating parameters and method data required for a 21 CFR Part 11 environment. A relational database is used for system, method and test result storage, archival and retrieval. A single PC and software can control up to four systems. Each PC on a common network can then store all data in a centralized database.



400-DS Dissolution Apparatus

400-DS Sample Cells

Please consider the volume of media your method will require. It is not possible to switch between 5 and 10 mL cells on the same instrument. Keep in mind that the total volume of media the dosage form is exposed to is cumulative. Example: a method using 10 mL of media that has five timepoints and includes a complete media change at each timepoint would have a total volume of 50 mL.

The 400-DS:

- Saves time by simultaneously testing up to 13 samples, or 12 samples and a control or standard, while providing users direct visibility of each dissolution cell
- Maintains temperature control through internal temperature probes and external heating jackets; no water bath is required
- Minimizes evaporation through the fully closed system and the integrated syringe pump and autosampler save valuable bench space
- Offers automated media addition/removal through a port on the bottom of the cell
- Enables sample holder reciprocation through an externally controlled magnetic plate and supports between 1 and 35 dips per minute (DPM) to best match your requirements
- Includes a built-in autosampler that accommodates 12 individual sample rows with either 2 or 4 mL HPLC vials
- Permits up to 36 timepoints and five different media types per method including the use of solvents at high concentrations
- Automates full or partial media replacement via a built-in fluidics module at every timepoint for each vessel

Items included with a standard 400-DS (software ordered separately):

- 400-DS base unit with built-in syringe pump
- 13 sample cells (5 or 10 mL)
- 13 heater jackets for sample cells
- Sample tray (13 individual rows)
- Sample vials (2 and 4 mL) for volume calibration
- Bottle caps and tubing for dissolution media/waste
- · Modified temperature probe (for temperature calibration)
- · Sample extraction tool
- Communication/power cables



400-DS sample cell with stent holder



Internal view of cell holders

Dissolution Cell Design

- A glass tube, open at both ends, is placed on top of the fluidics module, and a heating
 jacket surrounds each tube (no water bath is required). The bottom end is capped by
 the sampling port, while the top end is sealed after the sample holder is inserted.
- All sampling and media replacement is performed from the sampling port at the bottom
 of the dissolution cell.
- Temperature is recorded and independently controlled using an integrated temperature probe at the bottom of each cell.
- The 400-DS supports the USP-specified stroke length of 20 \pm 1.0 mm required for Apparatus 7.
- 5 or 10 mL sample cells are available but not interchangeable on the same instrument

400-DS Dissolution Apparatus 7

Description	Part No.
400-DS Automated Apparatus 7	G7975A
400-DS, 5 mL sample cell	G7975A #105
400-DS, 10 mL sample cell	G7975A #110
Note: 400-DS sample cell size - one (1) selection is required. Sample cells are not interchangeable.	
5 mL stent holder assembly	G7975A #120
10 mL stent holder assembly	G7975A #121
Basket assembly, PEEK	G7975A #122
Pacemaker lead holder, 1.7 mm	G7975A #123
Basket, 50-mesh, 10 mL	G7975A #124
Basket, mesh end, 20 m	G7975A #125
Punctal plug, 5 mL	G7975A #126
Contact lens holder, 5 mL	G7975A #127
Flat blank holder, 10 mL	G7975A #128
Contact lens holder, 16 mm, 5 mL	G7975A #129
Basket, 50-mesh, 5 mL	G7975A #130
Contact lens holder, 16 mm, 10 mL	G7975A #131
Add Installation Service	G7975A #44K
Add Familiarization Service	G7975A #44L
Note: 400-DS Workstation software (G4973AA) not included.	

Note: For complete qualification services offering, see page 163.

400-DS Software and Accessories

Description	Part No.
400-DS Workstation Software	G4973AA
400-DS Workstation Software Bundle, with PC, printer and monitor	G9263AA
400-DS, with PC, printer, software, 5 mL cell	33-0105
400-DS, with PC, printer, software, 10 mL cell	33-0505
Dissolution cell, 10 mL	33-9000
Dissolution cell, 5 mL	33-9005
Heater element with cable assembly, 10 mL	33-9001
Heater element with cable assembly, 5 mL	33-9006
Vial tray row, single, 1.5 mL	33-9013
Vial tray row, single, 4 mL	33-9002
Extraction tool	33-9007
Vial, pre-crimped 12x32, 100/pk	33-9010
Stent holder assembly, 5 mL	33-9009
Glass vial, clear, with PTFE/silicon cap, 15x45, 100/pk	17-5030

(Continued)

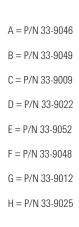



400-DS sample holders

Agilent offers a variety of standard holders for stents, pacemaker leads,medicated contact lens, wound care products, and more. Contact your Agilent representative for information on custom-designed holders specifically for your testing needs.

400-DS Software and Accessories

Description	Part No.
400-DS Sample Holder	
Stent holder assembly, 10 mL	33-9012
PEEK basket assembly	33-9022
Pacemaker lead holder, 1.7 mm, requires stent holder assembly	33-9025
50-mesh basket, 10 mL	33-9029
50-mesh basket assembly, 10 mL	33-9041
PEEK basket	33-9042
Basket, mesh end, 20 m	33-9046
Punctal plug holder, 5 mL	33-9047
Contact lens holder, 5 mL	33-9048
Flat blank holder, 5 mL	33-9049
Contact lens holder, 16 mm, 5 mL	33-9050
50-mesh basket, 5 mL	33-9051
50-mesh basket assembly, 5 mL	33-9052
Contact lens holder, 16 mm, 10 mL	33-9053






400-DS Specifications

ice ac operimentations	
Reciprocation Length	20.0 ± 1.0 mm
Dip Rate	1-35 ± 5% DPM
Temperature Ambient	+ 5 to 55 ± 0.2 °C
Volume (Media)	3-5 (5 mL cell) or 8-12 (10 mL cell) \pm 1%
Volume (Sample)	2 or 4 mL tray ± 1%
Timepoint (Samples)	Specified as HHH:MM:SS ± 2%
Number of Timepoints	Up to 36 (with tray change)
Input Voltage	115V / 230V AC; 50 / 60 Hz
Types of Media (per test)	Up to 5
Evaporation	0.2% or less over 24 hours

400-DS Dimensions

Height	Width	Depth	Weight
58.42 cm / 23 in.	53.34 cm / 21 in.	59.69 cm / 23.5 in.	58.97 kg / 130 lb.





Dissolution Software

Supported Apparatus

Agilent's complete line of dissolution equipment is available for use with Dissolution Workstation Software.

This includes:

- 708-DS and legacy models (USP Apparatus 1 and 2)
- BIO-DIS Reciprocating Cylinder and Reciprocating Holder (USP Apparatus 3 and 7)
- Legacy 806 Syringe Pump, 808 Filter Changer or 810 Peristaltic Pump
- 850-DS and legacy 8000 Dissolution Sampling Stations

Dissolution Workstation Software

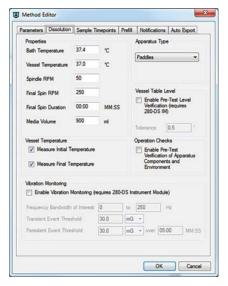
Complete, integrated control of multiple dissolution systems from a single computer

Dissolution Workstation Software integrates Agilent's dissolution apparatus and automated sampling components, allowing you to simultaneously control up to four systems of any configuration from a desktop PC. The software provides a mechanism for the user to build, edit, search, retrieve, and archive all dissolution methods and test reports from a single interface.

- Get Organized Combine system, method, and test information in one database for easy maintenance and data review.
- Increase Efficiency Eliminate manual documentation of each step of the dissolution testing process, improve data management, and reduce errors.
- Be Compliant Meet electronic records and signature requirements for 21 CFR Part 11 compliance with built-in features.
- Rest Assured Integrate data security with features designed to simplify data export and LIMS integration.

Method parameters, instrument and accessory information, and test data are captured and recorded with the software. View test status information in real time as the software progresses through the timepoints for each dissolution system. As part of 21 CFR Part 11 regulations, user changes to methods and system configurations can be easily tracked and documented.

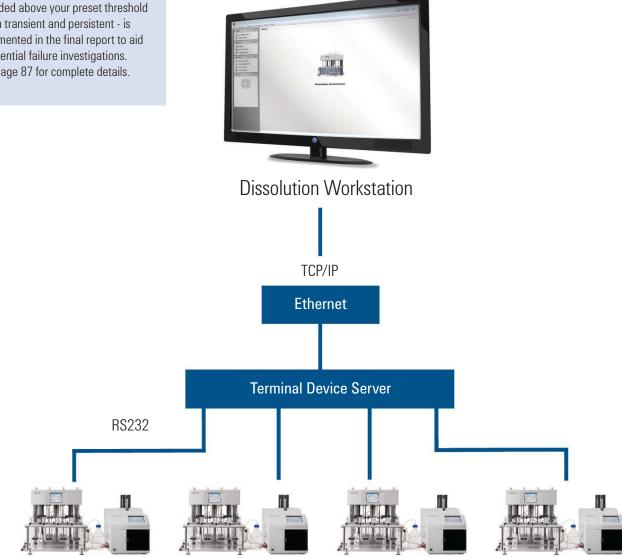
Agilent's complete line of dissolution equipment is available for use with Dissolution Workstation Software. This includes Apparatus 1, 2, 3, 5, 6 and 7 and the associated pumps and automated sampling equipment.



Dissolution Workstation Method Editor

Dissolution Workstation software, in conjunction with the 280-DS instrument module, provides the ability to monitor vibration throughout the entire dissolution test. Any event recorded above your preset threshold - both transient and persistent - is documented in the final report to aid in potential failure investigations. See page 87 for complete details.

Dissolution Workstation Software maintains a complete history for all executed tests, which can be digitally verified and electronically signed. Print, preview or export PDF documented results generated by a dissolution run in the protected database created locally or on a network. The client-server architecture offers the potential to integrate or export the data to a laboratory information management system (LIMS).

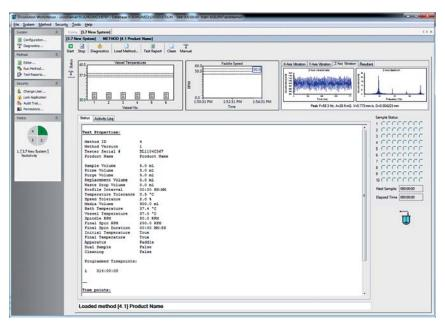


Dissolution Workstation Software can manage up to 4 systems from a single PC. Each PC on a common network can connect to a centralized database.

Dissolution Workstation software is validated for use in a Windows 10 environment.

Dissolution Workstation Software

- Contains several different user groups to assign proper rights and privileges to individual users
- Includes an audit trail feature that creates test reports highlighting differences between versions of methods or system configurations
- Can support dissolution methods that include a media change
- Does not have restrictions on the different combinations of equipment with any of four systems that may be configured
- Offers an ideal solution to eliminating manual transcription errors, and improving efficiency and data integrity



The Dissolution Software system status screen displays the activity of all systems in real time.

Dissolution Workstation Software

Description	Part No.
Dissolution Workstation Software (PC not included)	G4974AA
Dissolution Workstation Software Bundle (includes PC/printer/monitor)	G9264AA
280-DS Instrument Module Kit	12-0595



Qualification Tools

280-DS Mechanical Qualification System

Redefine Dissolution Qualification

DID YOU KNOW?

280-DS MQS Recalibration

Depending on usage conditions and frequency, the 280-DS should be periodically recalibrated. Agilent offers this service at multiple locations worldwide. Contact Agilent Service to initiate recalibration of your 280-DS.

www.agilent.com/lifesciences/ dissolutionrepair

Easily perform measurements required for Mechanical Qualification (MQ) or the physical portion of the Performance Verification Test (PVT) in as little as 30 minutes for both paddles and baskets! The Agilent 280-DS Mechanical Qualification System (MQS) allows you to measure all critical physical parameters of the dissolution apparatus with increased reliability and precision. The 280-DS works with any dissolution apparatus with an open-head design to obtain accurate, repeatable measurements virtually hands-free. Simply place either the Instrument or Vessel Modules to take measurements without the use of separate tools or added steps that increase time in the qualification process. Coupled with software ideal for a 21 CFR Part 11-compliant environment, the system has the ability to maximize analyst efficiency, reduce instrument downtime and improve dissolution failure investigations.

The Instrument Module (IM) and Vessel Module (VM) electronically capture all the necessary measurements for the 280-DS. These durable modules replace the need for individual measuring gauges with an all-in-one system that accurately verifies physical parameters without the guesswork associated with manual gauges.

Instrument Module measurements include:

- Vessel plate level
- · Triaxal vibration
- Temperature

Vessel Module measurements include:

- Rotational speed (RPM)
- · Shaft wobble
- · Basket wobble
- Vessel centering
- Vessel verticality



Agilent 280-DS Mechanical Qualification System and Workstation Software



280-DS MOS with modified arm extension allows compatibility with various types of dissolution vessels.

When using the 280-DS with an Agilent dissolution apparatus, the user achieves an additional advantage. A simple RS232 connection from the instrument to the PC allows the software to initiate spindle rotation when necessary. This is especially useful when measuring RPM, wobble and vibration, and provides even greater time savings and efficiency! This connectivity can be achieved by adding option #100 when ordering.

Reliable, Secure Data Recording and Storage

The 280-DS Workstation Software incorporates an intuitive, user-friendly interface built on a familiar and compliant software platform. It includes preloaded regulatory methods — such as ASTM E2503 — for quick setup and execution. Previously stored data files are categorized and easily retrieved from a secure database. The software also contains enhanced capabilities, such as data trending, that can improve failure investigations and increase apparatus integrity.

280-DS Mechanical Qualification System

Description	Part No.
280-DS Mechanical Qualification System, with 280-DS Workstation Software	G7980AA
Cable kit for Agilent/Varian/VanKel Dissolution Apparatus connection	G7980AA #100
Spacer kit for 280-DS VM (for use with shorter vessels)	G7980AA #105
HP ProBook laptop for use with 280-DS	G7980AA #650
Add Familiarization Service	G7980AA #44L
Add Installation Service	G7980AA #44K
Note: For complete qualification services offering, see pages 163.	
280-DS Replacement Parts	
280-DS Instrument Module Kit	12-0595
Magnetic Clip, RPM, 280-DS	K1005-02019
Temperature Probe, 280-DS	K1005-02024
Cable to connect PC to Agilent/Varian/VanKel Dissolution Apparatus	5075-0252



The 280-DS transforms the process of gathering mechanical qualification data.

Agilent Dissolution Workstation Software Enhancements

- Consolidate and maintain data in one paperless location, with options of exporting information into your laboratory information management system (LIMS) or Microsoft Excel
- Add and document an automated system cleaning cycle to the end of each method, extending the life of your dissolution equipment. Auto-cleaning can even be an unattended operation when using the 850-DS Sampling Station.
- Comply with the latest enhanced mechanical qualification (MQ) guidelines, including verifying and documenting the condition of accessories prior to each test.
- Improve failure investigations related to environmental impacts by monitoring the dissolution apparatus and environment for vibration using the Instrument Module (IM) of the 280-DS Mechanical Qualification System.



When used with Dissolution Workstation Software the 280-DS Instrument Module provides valuable insight into real-time environmental test conditions

Exclusive 280-DS Instrument Module (IM) monitoring provides important insights related to vibration

The importance of adding vibration and environmental impact monitoring to Dissolution Workstation Software cannot be overstated as this feature provides the user with important information that is not available elsewhere. It has been known for many years that vibration can dramatically impact dissolution results. Regulatory bodies suggest companies monitor and control the level of vibration — you now have a tool to do just this. The lack of an industry-wide norm demonstrates how internal and external vibrations may affect each product and individual environments differently. With baseline values for vibration on the x-, y- and z-axes, dissolution systems as well as their environments can consistently be monitored in real time.

This added benefit may be used during early research to develop internal tolerances for specific methods, as part of a quality control initiative for well-established methods — or to watch for wear and tear to prevent instrument failure. If failure should occur, this feature speeds problem solving and helps to get instruments back online faster.



Automated Dissolution Sampling Systems

850-DS Dissolution Sampling Station

Centralize Dissolution Workflow

The 850-DS Dissolution Sampling Station can be incorporated seamlessly into your existing workflow to provide an unattended sampling and cleaning solution that increases productivity and eliminates variability. Supporting a range of dissolution methods, the 850-DS works with USP dissolution apparatus 1, 2, 3, 5, 6 and 7 for precise and repeatable results using conventional test tubes, HPLC vials and even 96-well plates.

- · Create and store custom dissolution methods
- · Control precise and repeatable sampling
- · Document critical instrument data
- Prepare samples for subsequent UV-Vis or HPLC analysis
- Automate cleaning of the instrument to prepare for your next test



Agilent 850-DS Dissolution Sampling Station with optional built-in filtration module.

AUTOMATED DISSOLUTION SAMPLING SYSTEMS

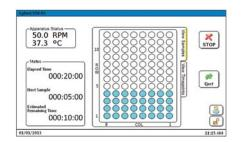
Built-in Syringe Pump and Optional Filter Changer Module

Conserve bench space using the integrated syringe pump with variable speeds for shorter timepoint intervals. The 850-DS handles different types of media - including those containing surfactants - for superior autosampling performance. Media replacement is a standard feature and can be used with or without the optional filter module. Should you require filtration down to 0.2 μm , 0.45 μm , this is possible with the exclusive Whatman 850-DS 8-channel filter plates from GE Healthcare that simplifies the need for replacement between timepoints.

Visit **www.gelifesciences.com/distributors** for contact information regarding filter plate ordering.



The 850-DS optional filter module uses eight 25 mm disc filters in a novel plate design.



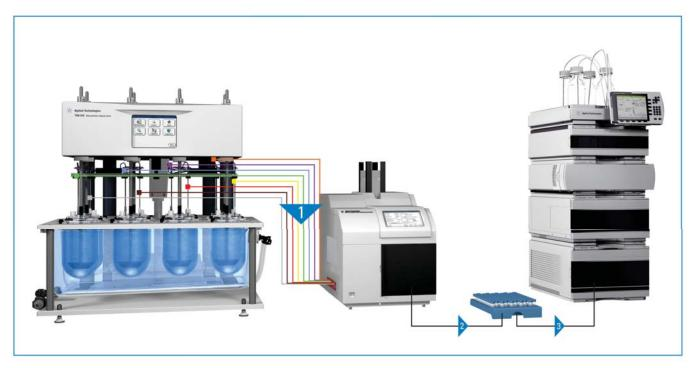
The 850-DS firmware displays real-time status of method progression.

Firmware Capabilities

The 850-DS firmware supports a variety of languages including English, German, Japanese, Portuguese, Chinese and Spanish. Easily display real-time status of instrument conditions, including the sample tray format installed, as well as calculate time for minimum sampling interval during method setup, preventing timing errors.

The firmware also:

- Differentiates between full and partial media change for accurate timing
- · Can prevent unauthorized instrument with individual usernames and password changes
- · Accepts methods with up to 36 timepoints
- · Calculates minimum sampling intervals accounting for prime, sample and purge volumes
- · Supports data-export functionality via RS232, SD card, or optional built-in printer
- Synchronized start enables performance of two dissolution tests in parallel




Samples collected by the 850-DS into an Agilent HPLC sample tray can be placed directly into the HPLC autosampler, avoiding the need to manually transfer individual vials to a separate tray.

AUTOMATED DISSOLUTION SAMPLING SYSTEMS

850-DS Dissolution Sampling Station

Description	Part No.
850-DS Dissolution Sampling Station	
850-DS Dissolution Sampling Station	G7930A
850-DS Dissolution Sampling Options	
Sample tray, 96-position, 2 mL, for HPLC vials (no conversion required)	G7930A #210
Sample tray kit, 108-position, 2 mL, includes tray and needle block assembly	G7930A #211
Sample tray kit, 100-position, 2 mL, includes tray and needle block assembly	G7930A #212
Sample tray kit, 96-well plate, includes tray and needle block assembly	G7930A #213
Add Dissolution Workstation software cable kit (software ordered separately)	G7930A #220
Add printer to 850-DS	G7930A #880
Add Installation Service	G7930A #44K
Add Familiarization Service	G7930A #44L
Note: For complete qualification services offering, see pages 164.	
850-DS Filtration Module	G7931A
96-position (12 x 8), 14 mL sample tray (for use with test tubes)	K1005-02066
850-DS Dissolution Sampling Station Option and Replacement Parts	
Sample tray, 96-position, 12 x 8, 2 mL, for use with HPLC vials	K1005-05212
Sample tray kit, 108-position, 2 mL, requires needle block conversion	K1001-01202
Sample tray, 54-position, 9 x 6, for 2 mL vials, for use with K1001-01202	5022-6502
Sample tray kit, 100-position, 2 mL, requires needle block conversion	K1001-01203
100 position tray for 2 mL vials	G1313-44510
Sample tray kit 96-well plate, requires needle block conversion	K1001-01204
Glass tubes, 16x100 mm, 250/pk	17-5001
Glass vials, 12x32 mm, w/ cap (PTFE/Silicon), 100/pk	17-5020
850-DS Printer Kit (includes side panel)	K1005-05187



- A: 96-well plate sample tray for use with two (2) 96-position well plates
- B: 108-position HPLC vial sample tray for use with two (2) 54-position HPLC sample trays
- C: 100-position HPLC vial sample tray (zigzag) for use with 100-position Agilent HPLC sample tray
- D: 96-position test tube sample tray for use with 16×100 mm test tubes
- E: 96-position HPLC vial sample tray for use with 12 x 32 mm HPLC vials

AUTOMATED DISSOLUTION SAMPLING SYSTEMS

The 850-DS Dissolution Sampling Station is also part of the following system bundles:

850-DS Dissolution System Bundles

Description	Part No.
850-DS Dissolution System Bundles	
708-DS Dissolution Apparatus and 850-DS Sampling Station	G7913A
708-DS and Cary 8454 Online UV Dissolution System — Multicell	G7922A
708-DS and Cary 60 Online UV Dissolution System – Multicell	G7926A
BIO-DIS Reciprocating Cylinder Apparatus and 850-DS Sampling Station	G7977A
Reciprocating Holder Apparatus 7 and 850-DS Sampling Station	G7978A

850-DS Dissolution Sampling Station Dimensions and Specifications

Dimensions		
Height	40.0 cm	
Height with filter module	60.0 cm	
Width	39.0 cm	
Width with filter waste bin	48.0 cm	
Depth	60.0 cm	
Weight	27.0 kg	
Specifications		
Sampling accuracy	10 mL ± 2.5%	
Sample volume per vial/tube	0.1-14 mL (up to 28 mL with dual sample)	
Sample frequency	Method specific with minimum of 2 minutes	
Number of samples per test	Up to 36 with manual tray exchange	
Pump speed	Variable (6, 8, 10, or 12 mL/min)	

Note: For the complete 850-DS specifications, visit

www. a gilent.com/en-us/products/dissolution/automated-sampling-systems/850-ds-dissolution-sampling-station.



Automated UV Dissolution Systems

UV Dissolution Systems

Selecting a UV Dissolution System

Agilent offers UV Dissolution Systems with both the Cary 8454 and the Cary 60 UV-visible Spectrophotometers. Whether you want an online or offline system, multicell-based or in situ measurement via fiber optics, we have just the configuration to suit your needs.

Online UV Dissolution System Configuration

Cary 8454 UV-visible Spectrophotometer

First, select the UV spectrophotometer that best suits your testing needs. Consider these criteria:

- The Cary 8454 is a diode array UV spectrophotometer that is ideal for use with single and select multicomponent products and powered by UV-ChemStation software.
- The most economical configuration is equipped with a single flow cell. Samples are pumped to the flow cell by a peristaltic pump and read sequentially. This system may be ordered using G7920A.
- When configured with a single apparatus, the eight-position multi-cell transport (MCT)
 option withdraws samples simultaneously, pumps the samples to the individual flow
 cells, reads and returns the samples to the vessels with no cross contamination.
- For even greater flexibility, the MCT option can have up to four apparatus integrated with one UV spectrophotometer (G7921A). Samples are withdrawn and read sequentially. After measurement, the sample is discarded rather than returned to the vessel.
- Updated UV-ChemStation software provides allows enhanced 21 CFR Part 11 security via Security Pack or OpenLab ECM.
- The single bath, multicell option (G7922A) can also support the 850-DS sampling station. This provides a system capable of online UV analysis and offline LC sample collection for laboratories requiring both types of analysis.



Cary 8454 UV-visible Spectrophotometer

Cary 60 UV-visible Spectrophotometer

- Multicell UV Dissolution: Utilizes a multicell changer that allows for the integration
 of up to two dissolution apparatus with one UV spectrophotometer. In a single- or
 dual-apparatus configuration, each vessel has a dedicated flow cell. Samples are taken
 simultaneously and read sequentially.
- Cary WinUV Software: Supports the 850-DS Dissolution Sampling Station in line with the Cary 60, offering sample archival or offline collection for HPLC analysis.
- Fiber Optic UV Dissolution: May be configured for use with a fiber optic multiplexer, and integrated with either one or two apparatus. The fiber optic probes are mounted on the moveable manifold and are precisely positioned in the media only during measurements.

If you need assistance with selecting the system most suitable for your laboratory, please contact your Agilent representative or the Dissolution Hotline at **dissolution.hotline@agilent.com**.

Once you have determined the appropriate spectrophotometer, you will need to determine which apparatus you would like to integrate. The 708-DS is fully compatible with these online UV-Dissolution systems. In addition, you can retrofit many older Varian and VanKel apparatus with either system.



Cary 60 UV-visible Spectrophotometer

UV Dissolution Selection Chart Cary 8454 and Cary 60 UV-visible Spectrophotometers

General Information	Cary 8454	Cary 60	
Software Package	UV-ChemStation	Cary WinUV	
Number of Apparatus	1 to 4	1 to 2	
Multicomponent Analysis	Yes (for select products)	No	
Fiber Optic System Availability	No	Yes	

Spectrophotometer

Details	Cary 8454	Cary 60
Wavelength Range	190-1100 nm	190-1100 nm
Slit Width	1 nm	1.5 nm
Lamp Type	Tungsten and Deuterium	Xenon Flash
Instrument Design	Diode Array	Scanning
Wavelength Accuracy	< ± 0.5 nm	$< \pm 0.5 \text{ nm}$
Wavelength Reproducibility	< ± 0.02 nm	± 0.1 nm
Photometric Accuracy	< ± 0.005 Abs (NIST 930E)	± 0.005 Abs (NIST 930D)
Photometric Noise	< 0.0002 Abs	± 0.0001 Abs
Baseline Flatness	< 0.001 Abs	< 0.001 Abs
Stray Light	< 1.0% (198 nm) < 0.05% (220 nm) < 0.03% (340 nm)	< 1.0% (198 nm) < 0.05% (220 nm) ≤ 0.05% (370 nm)





Select from either of Agilent's UV-Vis Spectrophotometer for a complete online solution - Cary 8454 UV-Vis (left) or Cary 60 (right)

Online Sampling System

Details	Cary 8454	Cary 60
Closed Loop Sampling	Yes (Multicell)	Yes (Multicell)
Path Lengths (mm)	1, 2, 5, 10 (Multicell)	0.2, 0.5, 1, 2, 5, 10 (Multicell) 1, 2, 5, 10, 20 (Fiber Optic)
Automated Dosage Delivery and Sampling	Yes	Yes
Temperature Monitoring	Yes	Yes
Simultaneous Sampling	Yes (Multicell)	Yes (Multicell)
Sequential Sampling	Yes (Valve Systems)	Yes (Fiber Optic)
Sample Filtration (minimum pore size m)	0.2 or 0.45 µm with 850-DS Dissolution Sampling Station and filter module	0.2 or 0.45 µm with 850-DS Dissolution Sampling Station and filter module
Sample Archival	Yes (Multicell with 850-DS Dissolution Sampling Station)	Yes (Multicell with 850-DS Dissolution Sampling Station)

Software Details	Cary 8454 (UV-ChemStation)	Cary 60 (Cary Win UV)
Real-time Data Visible	Yes	Yes
Independent Methods	Yes	Yes
Offline Analysis	Yes	Yes
User-definable Dissolution Result Calculation	Yes	No
Tablet Weight Normalization	Yes	Yes
Medium Volume Changes	Yes	Yes
Customizable Reports	Yes	Yes
Apparatus Performance Tracking	Yes	No
21 CFR Part 11 Package	Yes	Yes
Electronic Signatures	Yes	Yes

Cary 8454 UV Dissolution Systems

Online UV Dissolution

Agilent, Varian and VanKel dissolution apparatus, as well as many other brands can be directly linked to the diode array Cary 8454 UV-visible spectrophotometer for automated test runs. The UV-visible ChemStation software integrates the apparatus, the spectrophotometer and the computer into a complete system supporting guided operation and unattended test runs with online test progress monitoring. The software supports test preparation, as well as post run activities. The software offers additional features by adding advanced capabilities for method development and validation, as well as a tool set for 21 CFR Part 11 compliance. The software can be operated in a local workstation or within an OpenLab/ECM environment.







The 708-DS, 850-DS with the Cary 8454 provide an online UV system controlled by ChemStation UV-Vis Software

ChemStation dissolution software supports full spectrum acquisition. During a dissolution run, corrections can be applied for capsule absorbance and background scattering. Multicomponent analysis of formulations with multiple active ingredients can also be analyzed. Analytical methods can be optimized without repeating the test run simply by recalculation of the run data.

Online Sampling Systems

UV-ChemStation software also controls the sampling and pumping systems. The pumps, with convenient cassette-mounted tubing, offer variable speeds for adjustable flow rates, which are reversible as well.

The online sampling systems support eight measurement channels depending on the hardware configuration. The measurement cycle at each timepoint is configurable with up to eight measurements consisting of a blank, control and samples.

Disposable cannula filters prevent the transfer of non-dissolved particles into the flow cells. Reversal of the pump direction at the end of a transfer cycle flushes particles from the filters, avoiding clogging. Flow tests before and after completion of a run can be applied to ensure the equipment has performed reliably during the entire run.

A large variety of flow cells with different path lengths, from 1 to 10 mm, in combination with the variable pump times are ideal for aligning your target UV-visible analysis. You can adapt the various cell volumes, and measure the respective exchange pump time by the flow test included in ChemStation software.

Services for complete qualification are available assuring the proper performance of the entire system.



708-DS with 850-DS and Cary 8454 UV-visible Spectrophotometer

Cary 8454 UV Dissolution System: Multicell-based Sampling

The multicell-based system is the most commonly used and versatile sampling system for single apparatus testing, and is ideally suited for QA testing and formulation development. The system uses a multicell transport with eight flow cells, one for the blank, up to six for the individual vessels and one for a standard, with a multi-channel peristaltic pump or 850-DS sampling station to sample all vessels simultaneously. A minimum cycle time of two minutes is possible. The dissolution medium is returned to the vessel so that there is no change in medium volume during the test. The system is capable of taking a large number of data points, allowing for a well characterized dissolution profile. Addition of the 850-DS allows for sample archival or collection for subsequent HPLC analysis.

Flow Configuration (as shown below)

- 1. The sampling manifold is lowered and the pump primes the lines.
- 2. The sample from each vessel is pulled into the flow cells of the Cary 8454 simultaneously. The manifold rises and the pump is stopped during measurement.
- 3. Optionally, samples are deposited into the tubes or vials of the 850-DS sample tray.
- 4. After measurement, the pump pushes the samples back to the return cannulas and into the vessels. All media is returned to the individual vessel from which it was drawn. No sample volume is lost in this-closed loop system.



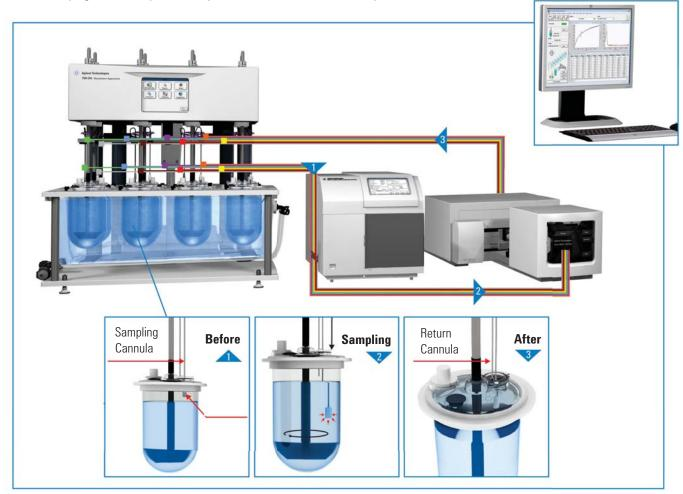
Cary 8454 UV Dissolution System: Multicell-based Sampling

Cary 8454 UV Dissolution System: Single Apparatus with 850-DS Sampling Station

The multicell system is ideal for providing repeatable results, especially when additional filtration or sample archival is required, via the 850-DS Dissolution Sampling Station with filter module. Integrating the 850-DS Dissolution Sampling Station with the Cary 8454 provides the flexibility of online UV analysis and offline collection for methods requiring an LC finish.

Flow Configuration (as shown below)

- 1. At each timepoint, the sampling manifold lowers and the blank, standard and samples are transferred to the built-in 850-DS syringe pump simultaneously.
- 2. The 850-DS pumps and moves the samples through the filters on the integrated filter module (if the method calls for additional filtration, otherwise this step can be bypassed).
- 3. Samples are then collected for archival in the 850-DS sample trays. If there is no need for archival, this step is bypassed.
- 4. The volume continues on into individual flow cells contained in the cell changer of the Cary 8454. The manifold rises.
- 5. After the samples are measured, the sample lines are purged with air and all volume is returned to the dissolution vessels. No volume is lost in
- 6. this closed-loop system and the sample lines remain empty until the next timepoint.
- 7. After the program has completed, the system lines are flushed automatically.



Cary 8454 Dissolution System - Single Apparatus Setup with 850-DS Dissolution Sampling Station

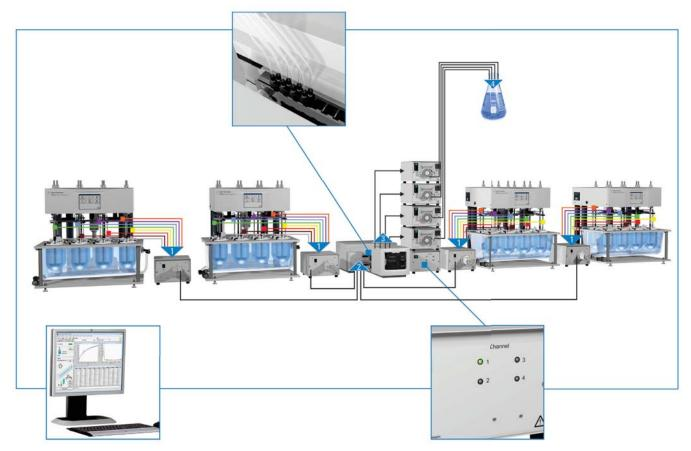
Cary 8454 UV Dissolution System: Multi-apparatus Sampling

The Cary 8454 UV dissolution testing system, in combination with the valve-based, multi-apparatus sampling capabilities (up to four apparatus), offers increased productivity when running a large number of samples. The system uses a single spectrophotometer to measure a blank, six vessels and a control in up to four apparatus all within five minutes, and each apparatus can run a different method, if needed. The methods and features are identical with the single-apparatus, valve-based system. In both systems the samples are read sequentially. Each apparatus has a dedicated flow cell.

Flow Configuration (as shown below)

- 1. At the appropriate timepoints, the sampling manifolds are lowered and the samples are moved individually to the 8-port valve.
- 2. One sample from each apparatus is pulled through the valve and placed into the flow cell assigned to that apparatus. The pump stops and the measurement is taken.
- 3. The samples are then pulled through the peristaltic pump.
- 4. Finally, the sample volume is discarded into waste. Waste volume is accounted for in the UV-ChemStation software.

This cycle is then repeated for the next vessel in each apparatus until all the samples have been measured. The sampling manifold is in the lowered position during the sampling process.



Cary 8454 UV Dissolution System: Multi-apparatus Sampling

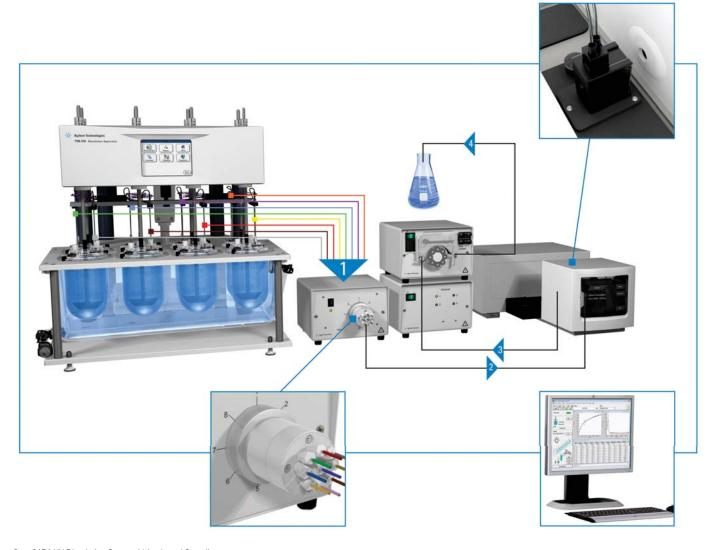
Cary 8454 UV Dissolution System: Valve-based Sampling

The valve-based system is the most cost-effective UV dissolution solution. The system uses an eight-port valve to switch between blank, control and the six dissolution vessels, with a single channel and flow cell. Because the sampling is sequential, the minimum cycle time is five minutes. ChemStation software performs calculation correction for the approximate 4 mL waste volume during result processing.

Flow Configuration (as shown below)

- 1. The sampling manifold is lowered, the pump is activated and samples are pulled sequentially through the 8-port valve.
- 2. The samples are moved to a single flow cell on the Cary 8454 and individually read.
- 3. From the flow cell, the sample is pulled through the peristaltic pump.
- 4. Finally, the sample is discarded into a waste receptacle.

Once all vessel positions have been sampled and analyzed, the manifold is raised until the next timepoint.



Cary 8454 UV Dissolution System: Valve-based Sampling

Offline UV Dissolution

In the offline approach of UV dissolution testing, the dissolution samples are collected independently of the Cary 8454 UV-visible spectrophotometer. For example, a number of dissolution apparatus can be used in conjunction with an automated sampling system. The samples are then manually transported to the Cary 8454 for analysis. Sample analysis and data evaluation are performed using the spectrophotometer and software, creating a flexible approach to evaluating dissolution results.

The offline analysis approach is scalable and applies to:

- Manual operation using standard UV cuvettes
- Sipper operation using a flow cell

Cary 8454 UV-Visible Spectrophotometer Dimensions

Height	Width	Depth	Weight
18.5 cm / 7.3 in.	34.4 cm / 13.5 in.	56 cm / 22 in.	16.5 kg / 36.3 lbs.



Sipper operation is easy with built-in measurement buttons

UV-Vis ChemStation Software

DID YOU KNOW?

Agilent OpenLAB Software Suite helps streamline data management for pharma regulatory compliance

- Boost productivity by organizing the ever-increasing volume of data in your lab
- Manage your lab's electronic content regardless of source

UV-Visible ChemStation software belongs to the Agilent family of ChemStation software for analytical instruments, and its portfolio of features facilitates a strong learning and usability experience.

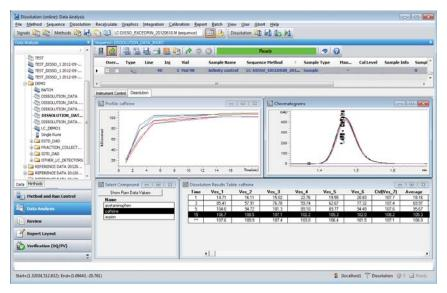
The application module for dissolution testing offers precise and accurate sample analysis combined with online and offline dissolution testing analysis and results evaluation. A ChemStation dissolution testing method is generated independent from the approach of sampling. This offers new opportunities in method transfer even if different approaches in the experimental setup and equipment are applied. A ChemStation dissolution method supports the dissolution workflow from test preparation to the final clean-up and results archival.

In its online configuration, ChemStation dissolution software monitors and checks the apparatus performance during the dissolution test. The results file generated after test completion contains all information to verify, reprocess and document the dissolution experiment. The ChemStation Security Pack provides the necessary 21 CFR Part 11 requirement tools in a localized setup. Electronic signatures can be issued on a results file for various purposes. UV-ChemStation software is OpenLab/ECM compatible.

Apparatus drivers, ChemStation software and the dissolution application module are required for complete control your Agilent, Varian or VanKel dissolution apparatus.

For more information, visit:

www.agilent.com/en-us/products/software-informatics/openlabsoftwaresuite.



The run-time display shows profiles, actual values and the last spectra, as well as the status of instrument at a glance.

Cary 8454 UV Dissolution Systems

For Cary 8454 UV Dissolution systems, each bundle is fully inclusive of the apparatus, spectrophotometer and required accessories. The 708-DS Dissolution Apparatus is included as standard, but may be removed (option #900) and used with an existing dissolution apparatus.

The three bundles, which all offer online analysis provided by the Cary 8454 UV-visible Spectrophotometer, include:

Cary 8454 UV-Visible Spectrophotometer Bundles

Description	Part No.	
Cary 8454 UV Dissolution System	G7920A	
 708-DS Dissolution Apparatus Valve-based sampling system with Cary 8454 UV-visible Spectrophotometer PC and printer UV-visible ChemStation plus Security Pack software 		
Multi-apparatus Cary 8454 UV Dissolution System	G7921A	
 Two 708-DS Dissolution Apparatus Multi-apparatus sampling system with Cary 8454 UV-visible Spectrophotometer PC and printer UV-visible ChemStation plus Security Pack software Cary 8454 UV Dissolution System Options		
708-DS and Cary 8454 Online UV Dissolution System — Multicell	G7922A	
 708-DS Dissolution Apparatus Multicell-based sampling system with Cary 8454 UV-visible Spectrophotometer PC and printer UV-visible ChemStation plus Security Pack software 		

(Continued)

Cary 8454 UV-Visible Spectrophotometer Bundles

Description	Part No.
Replace Peristaltic Pump with 850-DS (G7922A only)	G7922A#205
Cary 8454 UV Dissolution System without PC and printer	G792xA#695
Cary 8454 UV Dissolution System without printer	G792xA#890
Cary 8454 UV Dissolution System without 708-DS Dissolution Apparatus	G792xA#900
Add Installation Service	G792xA#44K
Add Familiarization Service	G792xA#44L
Note: For complete qualification services offering, see page 163.	
UV-visible ChemStation Dissolution Software	
Dissolution testing software	G1118AA
Agilent dissolution apparatus driver software	G7900AA
Dissolution testing software upgrade (license)	G1126AA
Automated Sipper System for the Cary 8454/8453	89068D
Cary 8454 Sampling Systems	
Multicell Transport Sampling System	G1127A
Valve Sampling System	G1128A
Multi-apparatus sampling system for two dissolution apparatus	G1129A
Additional sampling system for one dissolution apparatus	G1130A
Flow cell, for use with 8453/8454, 1 mm	5061-3396
Flow cell, for use with 8453/8454, 2 mm	5061-3397
Flow cell, for use with 8453/8454, 5 mm	5065-9918
Flow cell, for use with 8453/8454, 10 mm	5061-3398

The standard 708-DS Dissolution Apparatus includes:

- · 8 testing positions
- Sampling manifold with AutoTemp
- 7 1L clear glass vessels and one 200 mL conversion kit

Should you require further customization (example: low actinic (red) vessels, 2L vessels, rotating cylinders, etc.), Agilent can easily custom configure your apparatus. Contact your Agilent representative for details.

Cary 8454 UV-Visible Spectrophotometer Systems and Accessories

Description	Part No.
Cary 8454 UV-visible system	G1812AA
Security Pack for UV-Visible ChemStation software	G1813AA
Cary 8454 UV-visible system with Security Pack	G1815AA
UV-visible ChemStation Dissolution Software	
Dissolution testing software	G1118AA
Agilent dissolution apparatus driver software	G7900AA
Cary 8454 Sampling Systems	
Multicell Transport Sampling System	G1127A
Valve Sampling System	G1128A
Multi-apparatus sampling system for two dissolution apparatus	G1129A
Additional sampling system for one dissolution apparatus	G1130A
Automated Sipper System for the Cary 8454/8453	89068D
Flow cell, for use with 8453/8454, 1 mm	5061-3396
Flow cell, for use with 8453/8454, 2 mm	5061-3397
Flow cell, for use with 8453/8454, 5 mm	5065-9918
Flow cell, for use with 8453/8454, 10 mm	5061-3398



Cary 60 UV Dissolution System

Online UV Dissolution – Multicell

DID YOU KNOW?

Cary 60 integrates easily with single- or dual-apparatus operation for increased throughput and automation

- Long-lasting, no warm-up time Xenon lamp flashes only when taking a measurement
- No degradation of photosensitive active drug components associated with continually burning lamps
- Virtual immunity to room light, reducing noise and allowing for a linear absorbance range up to 3.5 AU
- Configurable with Agilent 850-DS for collecting and archiving samples for LC analysis (multicell only)

Precise and accurate determination of dissolution concentrations is achieved with UV-Vis dissolution methods. These remain among one of the most common analytical techniques for dissolution sample analysis. The Agilent Online UV Dissolution System with the Cary 60 UV-visible Spectrophotometer integrates dissolution testing with online UV analysis to provide a single source, automated performance testing solution.

Available in either single- or dual-apparatus configurations, the system supports individual flow cells for a range of path lengths. The multicell changer accommodates eight flow cells per dissolution apparatus, allowing for a blank, standard and six samples. The system can take both blank and standard readings during each timepoint. Additionally, each vessel position is configured with its own flow cell and tubing, eliminating cross-contamination.



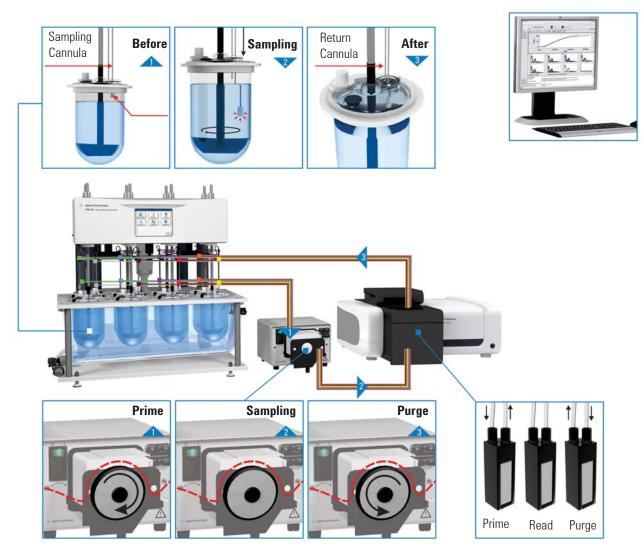
708-DS, 850-DS Dissolution Sampling Station and Cary 60 Multicell UV Dissolution System

Cary 60 UV Dissolution System: Single Apparatus with Peristaltic Pump

The Cary 60 can be configured with a peristaltic pump to transfer the sample to the flow cell. Cells are analyzed and the sample is returned to the vessel maintaining vessel volume and eliminating the need for media replacement.

Flow Configuration (as shown below)

- 1. At each timepoint, the sampling manifold lowers and the blank, standard and samples are transferred to the peristaltic pump simultaneously.
- 2. The pump then moves the sample into individual flow cells contained in the cell changer of the Cary 60. The manifold rises.
- 3. After the samples are measured, the pump reverses flow and returns all sample volume to the dissolution vessels. No volume is lost in this closed-loop system. The sample lines are then purged and remain empty until the next timepoint.



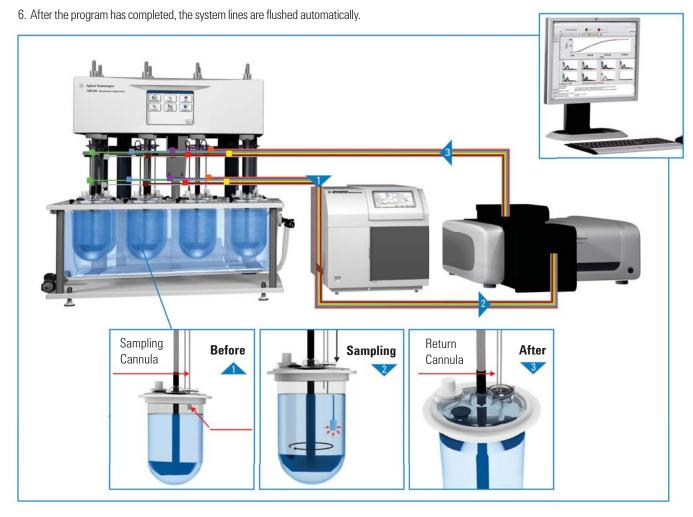
Cary 60 UV Dissolution System – Single Apparatus Setup with peristaltic pump

Cary 60 UV Dissolution System: Single Apparatus with 850-DS Sampling Station

The multicell system is ideal for providing repeatable results, especially when additional filtration or sample archival is required, via the 850-DS Dissolution Sampling Station with filter module. Integrating the 850-DS Dissolution Sampling Station with the Cary 60 allows you the flexibility of online UV analysis and offline collection for methods requiring an LC finish.

Flow Configuration (as shown below)

- 1. At each timepoint, the sampling manifold lowers and the blank, standard and samples are transferred to the built-in 850-DS syringe pump simultaneously.
- 2. The 850-DS pumps and moves the samples through the filters on the integrated filter module (if the method calls for additional filtration, otherwise this step can be bypassed)
- 3. Samples are then collected for archival in the 850-DS sample trays. If there is no need for archival, this step is bypassed.
- 4. The volume continues on into individual flow cells contained in the cell changer of the Cary 60. The manifold rises.
- 5. After the samples are measured, the sample lines are purged with air and all volume is returned to the dissolution vessels. No volume is lost in this closed-loop system and the sample lines remain empty until the next timepoint.



Cary 60 UV Dissolution System - Single Apparatus Setup with 850-DS Dissolution Sampling Station

Cary 60 UV Dissolution System: Dual-Apparatus with Peristaltic Pumps

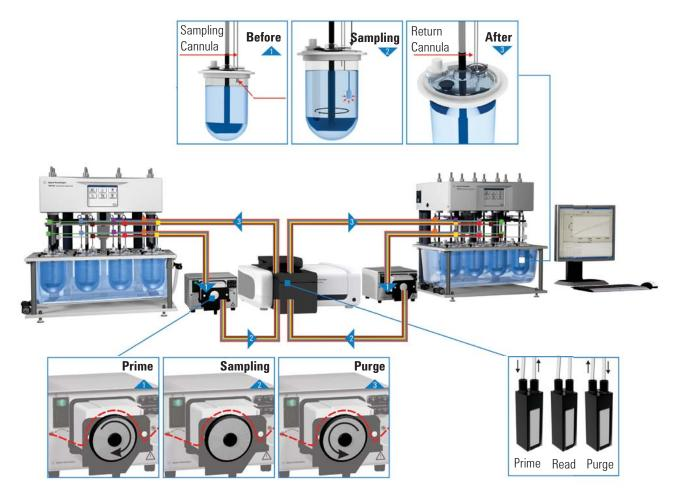
For maximum efficiency, up to two dissolution apparatus can be used with a single Cary 60. A dual-apparatus system will incorporate two peristaltic pumps or 850-DS Dissolution Sampling Stations to allow independent methods to be run on the two systems.

Flow Configuration (as shown below)

- 1. At each timepoint, the sampling manifold lowers and the blank, standard and samples are transferred to the respective peristaltic pumps simultaneously.
- 2. The pump then moves the sample into individual flow cells contained in the cell changer of the Cary 60. The manifold rises.
- 3. After the samples are measured, the pump reverses flow and returns all sample volume to the dissolution vessels.

 No volume is lost in this closed-loop system. The sample lines are then purged and remain empty until the next timepoint.
- 4. After the programs have completed, the system lines are flushed automatically

The flow configuration is identical for each apparatus in a dual-system setup. Independent methods can be executed concurrently. The cell changer of the Cary 60 supports two sets of dedicated flow cells, eliminating the chance of cross-contamination or carryover.



Cary 60 UV Dissolution System - Dual-Apparatus Setup with peristaltic pumps

Cary 60 UV-Vis Spectrophotometer

Online UV Dissolution - Fiber Optic

DID YOU KNOW?

Why Choose Fiber Optic UV Dissolution?

Save time with real-time sample analysis and reporting of dissolution data using in situ fiber optic probes. Also, no pumps or moving media/samples means no system flush is required. This greatly improves turnaround time and maximizes efficiency — simply rinse some key accessories and you're ready to begin the next test.

The Fiber Optic Online UV Dissolution System offers versatility and flexibility while delivering the highest level of automation and data integration for your UV dissolution needs. The Cary 60 UV-visible spectrophotometer offers excellent optical transmission and reproducibility capabilities, and the extended linear photometric range is ideally suited for superior fiber optic analysis.

The fiber optic multiplexer ensures precise and rapid position-to-position movement to decrease time needed between sample timepoints. The system's probes use silica fibers for optimal performance, and interchangeable tips make cleaning and replacement cost-efficient and easy. Tip pathlengths from 1 to 20 mm are available to accommodate a wide variety of sample concentrations.

Advantages of Fiber Optic UV Dissolution

- Ideal for rapid timepoint requirements with the ability to take readings as often as every 45 seconds
- Samples are read directly in the dissolution vessel, which eliminates contamination, carryover and dilution of samples
- · Compensates for samples with excipient and background interferences
- Cleaning is simple, requiring only rinsing and wiping of the fiber optic probes and tips
- Fewer moving parts and consumables (e.g., filters, sample tubing) reduce cost of ownership



Cary 60 UV-visible Spectrophotometer with multiplexer for fiber optic UV dissolution

The system is based on the Cary 60 UV-visible Spectrophotometer, with Xenon flash lamp technology for fiber optic utilization. Because the system is based on a standard spectrophotometer, parts and service are readily available worldwide.

The fiber optic system utilizes a 12-position multiplexer, to read samples sequentially. A single spectrophotometer can be used with two dissolution apparatus.

The fiber optic probes can be mounted on a movable manifold that lowers the probe to the correct sampling height in the vessel. The sample is read and the probe is raised either entirely out of the media or held in the upper level of the media to minimize bubble formation and prevent drying on the tip surface.

Cary 60 UV-Vis Spectrophotometer Dimensions

Height	Width	Depth	Weight
19.6 cm / 8 in.	47.7 cm / 19 in.	56.7 cm/ 23 in.	18 kg / 40 lbs

Cary 60 UV-Vis Spectrophotometer Specifications

Wavelength	Wavelength	Wavelength	Photometric	UV-Vis Limiting
Range	Accuracy	Reproducibility	Range	Resolution
190 - 1100 nm	+/- 0.5 at 541.94 nm	+/- 0.1 nm	+/- 3.5 Abs	- 1.5 nm</td



708-DS Dissolution Apparatus and Cary 60 Fiber Optic UV Dissolution System

Cary WinUV Dissolution Software

DID YOU KNOW?

Testing in a Regulated Environment?

Cary WinUV Dissolution Software includes an optional Compliance Manager package that allows your laboratory to install and configure proper 21 CFR Part 11 controls.

Maximize Cary WinUV Software

When the Cary 60 is not being used for an online Dissolution test, there is an entire suite of applications available in Cary WinUV software to maximize its value as a standalone spectrophotometer. These include Advanced Reads, Scan, Concentration, Kinetics, and more

Cary WinUV Dissolution Software supports both the Agilent Multicell and Fiber Optic Online UV Dissolution Systems. The software generates accurate and robust data and accommodates a wide variety of dissolution samples and methods. Analysts can easily customize final reports with a complete summary of the data acquisition using comparison and statistical evaluation tools, data tables and dissolution profiles.

Agilent Cary 60 UV-Vis Spectrophotometer

The Cary 60 utilizes a Xenon flash lamp that only turns on when acquiring a data point, minimizing photo-bleaching of samples. The Cary 60 acquires data at a rate of 80 Hz with a maximum scan rate of 24,000 nm/min applying a dual-detector approach to measure sample and source simultaneously.

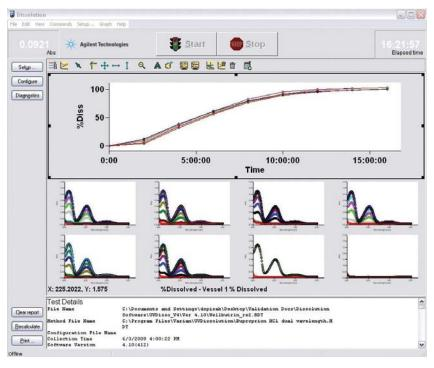
This rugged instrument is easy to operate and economical to own. Because the lamp only illuminates when taking a reading, not only do you save energy, but there are significant lamp savings versus conventional deuterium-lamp systems.



Cary 60 UV Spectrophotometer with 18-cell changer

Cary WinUV Dissolution Software

- Can integrate a peristaltic pump or 850-DS Dissolution Sampling Station with optional filter module for accurate preparation of samples and archival
- Controls apparatus features such as dosage delivery, automated sampling and vessel temperature monitoring
- Creates data processing and reports for samples taken offline using the UV dissolution manual application
- Accommodates media change methods, capsule shell corrections and infinity spins required for various methods
- Includes advanced UV capabilities, such as second derivative analysis, baseline correction and more, to work with challenging spectra
- Easily integrated into a 21 CFR Part 11 compliant environment



Progression of a UV Dissolution profile as data is acquired

DID YOU KNOW?

Flexible Standard Measurement and Calculation Options

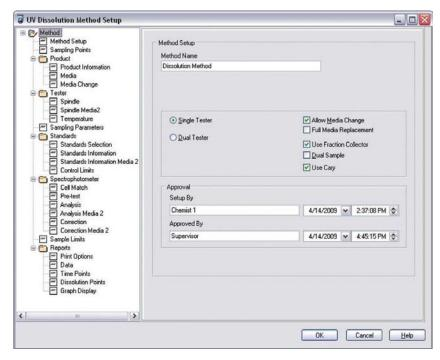
The UV Dissolution application incorporates several online standard options including Post Cycle Standard (for bracketed analysis), Bridged Mean, and Running Mean. Each method stores how results are calculated depending on your specific preferences.

Superior Linear Range (> 3 Abs) of the Agilent Cary 60 UV-visible Spectrophotometer

The linear range of a spectrophotometer defines the absorbance range in which measurements are accurate. The linear range of the Cary 60 permits the analysis of a wide range of sample concentrations, reduces the need for dilution or smaller path length cells, and measures highly turbid solutions (for fiber optics).

Key Software Functionalities

- Advanced UV-Vis analysis options include single wavelength, scan, and single and scan options
- Allows two independent methods to be run simultaneously when using a dualapparatus configuration
- Online or offline testing of standards for percentage (%) and milligrams (mg) dissolved calculations
- · Built-in PreTest Scan feature to confirm analysis wavelength prior to dosage introduction
- · Immediate notification of out-of-specification results
- Supports media change or media addition methods
- Hardware configuration files and method files stored separately for quick retrieval and reduced turnaround times
- Dissolution profiles and customizable reports are visible in real time
- Manual data entry and recalculation provides flexibility by allowing you to obtain validated calculations and reports for samples taken on other offline systems
- Diagnostics module allows for easy troubleshooting and cleaning



A comprehensive Method Setup utility is at the core of Cary WinUV Dissolution Software

DID YOU KNOW?

Dual-cell Tubing Kit

The Cary 60 makes it easy to interconnect two different cells within the multicell transport. This allows you to switch between two sets of cells, typically with different path lengths, with no disassembling or reassembling of the tubing lines. Switching between methods requiring cells of different path lengths is as easy as selecting the cells to be read using Cary WinUV Dissolution Software. Only one dissolution apparatus can be used when the dual cell tubing is in place (p/n 11-1320).

The Agilent UV dissolution systems are scalable to your needs. In the ordering tables, you will find all components forming a complete dissolution testing system with UV-Visible analysis.

Automated UV Systems - Cary 60 Dissolution Software and Accessories

Description	Part No.
Cary 60 Software - UV Dissolution Multicell Packages	
708-DS and Cary 60 Online UV Dissolution System — Multicell	G7926A
Note: Software and PC ordered separately (G4971AA or G9261AA).	
Options for G7926A	
Add AutoTemp, for 708-DS	G7926A #105
Add low actinic - red accessories	G7926A #110
Delete basket shafts and baskets	G7926A #120
Delete paddles	G7926A #125
PTFE-coated paddles	G7926A #126
PEEK paddles	G7926A #127
Note: Only one selection may be chosen from options 125-127 for G7926A (not required).	
2L 708-DS Dissolution Apparatus	G7926A #140
Verified accessories	G7926A #145
Peristaltic pump	G7926A #200
Add 850-DS Dissolution Sampling Station, with built-in syringe pump	G7926A #205
Note: One selection is required from pump options #200 or #205 for G7926A.	
Sample tray, 96-position, 2 mL, for HPLC vials (no conversion required)	G7926A #210
Sample kit, 108-position, 2 mL, includes tray and needle block assembly	G7926A #211
Sample kit, 100-position, 2 mL, includes tray and needle block assembly	G7926A #212
Sample kit, 96-well plate, includes tray and needle block assembly	G7926A #213
Cary 50/60 flow cell, 0.2 mm, 8/pk	G7926A #300
Cary 50/60 flow cell, 0.5 mm, 8/pk	G7926A #301
Cary 50/60 flow cell, 1 mm, 8/pk	G7926A #302
Cary 50/60 flow cell, 2 mm, 8/pk	G7926A #303
Cary 50/60 flow cell, 5 mm, 8/pk	G7926A #304
Cary 50/60 flow cell, 10 mm, 8/pk	G7926A #305

Note: One selection is required from options 300 - 305 for G7926A.

(Continued)

AUTOMATED UV DISSOLUTION SYSTEMS

Automated UV Systems - Cary 60 Dissolution Software and Accessories

Description	Part No.
Add printer, for 708-DS	G7926A #880
Add printer to 850-DS	G7926A #881
Delete 708-DS Dissolution Apparatus	G7926A #900
Dual system 708-DS	G7926A #920
Add Installation Service	G7926A #44K
Add Familiarization Service	G7926A #44L
Note: For complete qualification services offering, see page 163.	
UV Dissolution Software, multicell (PC not included)	G4971AA
UV Dissolution Software bundle, multicell, with PC, printer, monitor	G9261AA
Flow cell for use with Cary 50/60, 10 mm	11-1300
Flow cell for use with Cary 50/60, 0.2 mm	11-1301
Flow cell for use with Cary 50/60, 0.5 mm	11-1302
Flow cell for use with Cary 50/60, 5 mm	11-1305
Flow cell for use with Cary 50/60, 2 mm	11-1310
Flow cell for use with Cary 50/60, 1 mm	11-1315
Cary 50/60 18-cell holder	G6867A
Tubing kit, dual path length, for Cary UV Dissolution System	11-1320
Flow cell tubing replacement kit, for Cary UV Dissolution System	11-1226

DID YOU KNOW?

Upgrade Your Cary 50/60

Increase productivity as laboratory needs change by using your dissolution apparatus and spectrophotometer with an online UV dissolution system. Add the necessary software, cell changer or multiplexer, and other accessories to maximize the efficiency of your instrumentation and streamline analysis. Fiber optic probes/tips and flow cells must be ordered separately depending on the desired pathlength.

Cary WinUV Software - UV Dissolution Fiber Optic Packages and Software

Description	Part No.
Options for G7927A	
708-DS and Cary 60 Fiber Optic Online UV Dissolution System	G7927A
Note: Software and PC ordered separately (G4972AA or G9262AA)	
Add AutoTemp, for 708-DS	G7927A #105
Add low actinic - red, accessories	G7927A #110
Delete basket shafts and baskets	G7927A #120
Delete paddles	G7927A #125
PTFE-coated paddles	G7927A #126
PEEK paddles	G7927A #127
708-DS Dissolution Apparatus, 2L	G7927A #140
Verified accessories	G7927A #145
Fiber optic removable tip, 1 mm, 6/pk	G7927A #300
Fiber optic removable tip, 2 mm, 6/pk	G7927A #301
Fiber optic removable tip, 5 mm, 6/pk	G7927A #302
Fiber optic removable tip, 10 mm, 6/pk	G7927A #303
Fiber optic removable tip, 20 mm, 6/pk	G7927A #304
Note: One (1) selection is required from options 300-304 for G7927A.	
Add printer, for 708	G7927A #880
Delete 708-DS Dissolution Apparatus	G7927A #900
Dual system 708-DS	G7927A #920
UV Dissolution Software, fiber optic, without PC	G4972AA
UV Dissolution Software Bundle, fiber optic, with PC, printer, monitor	G9262AA
Add Installation Service	G7927A #44K
Add Familiarization Service	G7927A #44L

Note: For complete qualification services offering, see pages 163.

Cary WinUV Software - UV Dissolution Fiber Optic Accessories

Description	Part No.
Benchtop table for UV dissolution system, with keyboard tray	11-1125
4-port USB-to-serial converter	11-1011
External cuvette holder, 1 cm, for FO	11-1012
External cuvette holder cover, 1 cm	11-1014
Fiber optic patchcord, 20 in.	11-1424
Fiber optic probe, 2 m, no tip, for 7000, 7010, 708-DS, 709-DS	11-1425
Fiber optic probe, 2 m, no tip, for 7025/7030	11-1426
Fiber optic removable tip, 1 mm	11-1429
Fiber optic removable tip, 2 mm	11-1430
Fiber optic removable tip, 5 mm	11-1435
Fiber optic removable tip, 10 mm	11-1440
Fiber optic removable tip, 20 mm	11-1445
Fiber optic probe holder, for Distek evaporation cover	12-0592
Cary 60 Upgrade Options	
Cary 60 fiber optic upgrade, includes Cary WinUV software for fiber optic UV dissolution and multiplexer, for 708-DS (probes/tips ordered separately)	11-1141



Fiber optic probe with tips



Content Uniformity

Content Uniformity

Dose uniformity testing is performed on each batch of dosage forms to verify that the amount of API contained within the dosage forms is consistent throughout the batch. Tablets, capsules and other solid dosage forms are sampled from across the batch and are randomly selected for testing by the either the content uniformity method or the weight variation method. These procedures are harmonized between the USP, EP and JP and the method of uniformity testing is based on the amount or ratio of API to the weight of each dose.

For CU determinations, ten dosage units are individually prepared in volumetric solutions designed to completely extract and dissolve the API usually assisted with hydro-organic solvents and aggressive mixing. Test results should indicate that all ten units are less than or equal to the Level 1 % (L1%) limit, typically 15% unless otherwise specified. If not, twenty additional tablets are tested and the thirty total results must be less than the L1 % limit to conform.

Samples are generally analyzed by HPLC or UV depending on the number of active components or other components of the dosage form. The testing is usually conducted using a large amount of laboratory space due to the amount of volumetric glassware required, as well as shaking and ultrasonication equipment used to dissolve the samples. Group testing is often employed where several batches of ten tablets are prepared and run consecutively in HPLC systems.

To achieve a reliable and accurate process for CU testing, it is essential to remove variables from the preparation and analysis technique being used. An automated solution introduces a high level of repeatability, removes analysts variability and can be consistently applied across different departments and facilities. With a robust and repeatable approach to CU testing, variation in CU data can be attributed to the solid dosage form and not put into question the actual process of preparing the samples ready for analysis.



CambTEK Rapid Extraction System (RES)

Rapid Extraction System

The CambTEK Rapid Extraction System (RES), in association with Agilent, provides an ideal platform for laboratories to automate and standardize their solid dosage form sample preparation for content uniformity testing. It was designed to improve laboratory productivity and to provide reliable, consistent results from minimal user touch-time, within development, quality assurance, and manufacturing environments.

Flexibility and Ease of Use

The unique design of the RES allows for sample preparation of a vast range of solid dosage forms, including standard and extended release tablets, capsules, powders, gels, pastes, swabs, stents, beads, intermediate granulation, pellets, solid and semi-solid matrices, and suppositories.

Using an intuitive barcode driven workflow, the RES allows users to automate sample preparation in six steps. The sample is first placed into the consumable flow cell and the barcode is scanned. Information about the sample is then entered, which becomes associated with that set of consumables, providing a chain of custody for the sample. The operator then simply places the sample onto the RES and presses the play button.

With solvent working volumes between 50 and 500 mL, the sample is quickly eroded and dissolved, using turbulent fluidic flow with optional ultrasonic energy. Multiple solvents and extraction events can be created in the method, giving complete flexibility of the extraction step. Pump speed is adjustable from 70 mL to 1L/min to give full control over the extraction process.

These features allow the RES to perform a wide range of functions, including:

- · Content uniformity testing
- · Impurity testing
- · Composite and bulk assay testing
- ICH stability assay testing
- · Blend and granulation uniformity testing

After extraction, the solution is filtered and delivered to a 20 mL, septa-sealed vial, ready for accurate dilution (Class A equivalence) and/or dispensing to an HPLC vial for analysis. All dispense and dilution steps are checked gravimetrically to ensure high accuracy and repeatability, and all metadata is captured for quality assurance and complete audit trail.

The sanitary system design allows for thorough cleaning with <0.05% carryover easily obtainable and drying between samples, which facilitates the processing of non-consecutive samples on the 30-sample carousel, as well as quick batch processing.

Other features include:

- 5-channel solvent selection allows for complex extraction profiles
- Off-line and adaptable on-line with HPLC or UV/MS analysis
- · Powerful extraction of compounds with or without ultrasonics.
- Robustness testing/design space of analytical test methods to investigate sensitivity of extraction and dilution process.
- Highly variable working sequence giving random access workflow, or batch processing.
- Powerful and ease of use RES Command software gives full control over extraction parameters.
- Fast setup and operation keeps instrument touch time to a minimum, allowing for high productivity.













RES workflow

Quality of Data

- Designed to highest standards to ensure regulatory and quality compliance of data integrity, validity and repeatability.
- Sanitary design of fluidic path minimizes cross contamination and carryover studies with difficult to clean compounds show <0.1% carryover is achievable with minimal wash steps.
- Developed to exceed Class A volumetric requirements with sophisticated gravimetric feedback for closed loop confirmation of dispensing processes.
- Eliminates potential variability due to analyst technique or human error.
- Sample barcode tracking provides chain of custody and improved GMP compliance.
- User control and implementable solutions for 21 CFR Part 11 compliance.
- Metadata for in-process checking and conformity, answering queries of who, when, and what.
- Comprehensive post-extraction report allows for detailed data collection of sample preparations performed and facilitates Out Of Specification (OOS) investigations.
- Optional on-line video monitoring assists method development and atypical OOS investigations.
- Capped and septa sealed vials maintain sample integrity.
- · Enclosed system for additional safety and sample integrity.



RES data collection

Standardization and Compliance

The RES is a platform technology for site- and user-independent standardization of results, from R&D through to manufacturing.

- Supports R&D laboratories performing DoE, and new product developments, supporting Quality by Design (ICH Q8)
- Robust design and simplistic operation, the RES is ideal for screening and QA within in manufacturing facilities.
- Pressure monitoring allows end-point confirmation utilizing PAT concepts, thereby increasing test process understanding
- Fluidics and sonication provide good equivalency to manual methods, minimizing revalidation from manual processes to automation
- Comprehensive encrypted and secure documentation and user login protocols comply with 21 CFR Part 11
- · User access rights control method approval and status

For more information on the Rapid Extraction System, including technical specifications, ordering and consumables, visit **www.cambtek.com**.



RES sample carousel



HPLC Solutions and Software

Agilent InfinityLab LC Series

Efficient LC solutions for any application and budget

From routine analysis to cutting-edge research, the Agilent InfinityLab LC Series offers the broadest portfolio of liquid chromatography solutions, helping you to achieve highest operational efficiency while keeping within your budget.



1290 Infinity II LC System

Agilent 1290 Infinity II LC System

The benchmark in efficiency

The Agilent 1290 Infinity II LC embodies the next generation of LC, giving you the ultra-high performance to achieve maximum efficiency.

- Unmatched separation and detection performance deliver analysis data of the highest quality for ultimate confidence in your results.
- Highest sample capacity and fastest injection cycles combine with new levels of usability for highest throughput for any application.
- Seamless integration in current infrastructure and smooth method transfer from legacy equipment for non-disruptive transition to highest productivity.



1260 Infinity II LC System

Agilent 1260 Infinity II LC System

Everyday efficiency in every way

The Agilent 1260 Infinity II LC is the trusted platform with the broadest instrument choice, taking you to the next level of efficiency.

- A broad range of reliable instrumentation matches with the latest column technologies to guarantee robust separation and detection performance – for highest confidence in your results.
- Easy column handling and superior sample logistics from sample submission to data analysis for highest instrument utilization and fast turnaround.
- Designed for method transferability and stepwise upgrade capability now and in the future – for risk and care-free integration in current infrastructure matching your budget.



1220 Infinity II LC System

Agilent 1220 Infinity II LC System

Affordable efficiency

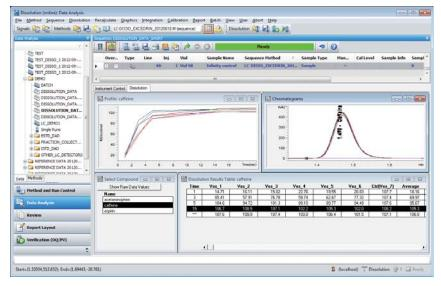
The Agilent 1220 Infinity II LC is an affordable, high-quality integrated LC system, putting you on the fast track to efficiency.

- A factory-configured and tested system that allows you to start analyzing your samples right after arrival — for daily productivity.
- Robust and highly reliable LC quality compatible with all InfinityLab LC Series detectors — for easy-upgrade to meet future demands.

Integrating Dissolution and HPLC

Having one source of dissolution equipment, analytical instrumentation and software ensures you receive the best service and support. We also realize that there are many other brands of equipment, so Agilent offers solutions to give you the choice of which tools work best for you.

Agilent dissolution equipment has many features not found on other dissolution equipment. The 850-DS Automated Sampling Station allows you to sample and filter your LC samples prior to storage in an HPLC vial. Once your dissolution run is complete, the entire tray can be easily transferred to the 1260 Infinity II Multisampler for analysis. No chance of juxtaposing the sample vials between vessel locations or timepoints.



The Agilent integrated software solution simplifies dissolution data capture and analysis.



Disintegration Apparatus

DID YOU KNOW?

Instant Status Reporting

By outfitting the 100 Automated Disintegration Apparatus with the optional printer, you have the ability to record instrument status at a predefined interval as well as at any time during the test by pressing Print on the instrument panel.

100 Automated Disintegration Apparatus

Integrated disintegration testing that conforms to harmonized regulatory requirements

An integral prerequisite for dissolution, dosage forms must be tested for disintegration to ensure maximum active pharmaceutical ingredient (API) contact with media and subsequent bioavailability. The disintegration test is an important quality control process that helps ensure the proper manufacturing controls are in place. The fully programmable Agilent 100 Automated Disintegration Apparatus provides a reliable, compliant approach to disintegration testing. The reciprocating drive system, water bath, and heater/circulator are incorporated into a single instrument offering a compact design to save valuable bench space. The three-basket apparatus comes complete with accessories required to perform the standard USP disintegration test.

The easy-to-use numeric keypad includes program, temperature, and printer control options. Simply enter the time duration of the test and the baskets will be lifted from the beaker at the end of the run. The basket is held above the media until you return to inspect the results. Individual digital time displays for each basket, and tests can be run simultaneously or sequentially, maximizing laboratory efficiency. The optional printer can be added to document critical test information.

The standard 100 Automated Disintegration Apparatus comes with:

- Three (3) 6-tube basket(s), 10-mesh / 1905 m (USP)
- Fluted disks USP
- Three (3) disintegration beakers USP
- Disintegration spacer gauge 25 mm



Agilent 100 Automated Disintegration Apparatus

DID YOU KNOW?

Verified Disintegration Accessories

Many standard disintegration accessories, such as basket rack assemblies, can be ordered with individual certificates that verify conformance of critical dimensions. The certificates include the measurements, measuring device information, and its traceability. Any part number that ends in V indicates a Verified component.

Disintegration Testing

Description	Part No.
100 Automated Disintegration Apparatus, 3-basket	G7962A
6-tube, 10-mesh, 1905 m, USP, verified	G7962A #110
6-tube, 20-mesh, 864 m	G7962A #111
6-tube, 10-mesh, 1905 m, nylon, with stainless screen	G7962A #112
3-tube, 10-mesh, 1905 m, 38 mm, outer diameter	G7962A #113
3-tube, 10-mesh, 1905 m, 38 mm, outer diameter, verified	G7962A #114
1-tube, 10-mesh, 1905 m, 44 mm, outer diameter	G7962A #115
6-tube, 40-mesh, 381 m, with screened cover	G7962A #116
Note: 110-116 Disintegration basket types - multiple selections possible, not required.	
Add printer	G7962A #880

100 Automated Disintegration Apparatus Baskets

Description	Part No.
Basket, 6-tube, 10-mesh, 1905 m (USP)	37-3001
Basket, 6-tube, 10-mesh, 1905 m (USP), verified with certificate	37-3001V
Basket, 6-tube, 20-mesh, 864 m	37-3010
Basket, 6-tube, 10-mesh, 1905 m, nylon, stainless steel screen	37-3020
Basket, 3-tube, 10-mesh, 1905 m, 38 mm outer dia.	37-3030
Basket, 3-tube, 10-mesh, 1905 m, 38 mm outer dia., verified with certificate	37-3030V
Basket, 1-tube, 10-mesh, 1905 m, 44 mm outer dia.	37-3040
Basket, 6-tube, 40-mesh, 381 m, with screened cover	37-3050



Agilent 100 accessories: (top row, left to right) 6-tube standard, 10-mesh basket; 3-tube, 10-mesh basket; 1-tube, 10-mesh basket; and 6-tube, 40-mesh basket; (bottom row, left to right) standard screen with fluted disks; 3-basket screen with screws; plunger; and 6-tube screen



1L disintegration beaker

100 Automated Disintegration Apparatus Accessories

Description	Part No.
Suspension rod dia. for holding 1-basket rack	37-1040
Cover, for 6-tube, 10-mesh, 1905 m basket	37-2100
Cover, for 3-tube, 10-mesh, 1905 m basket	37-2105
Cover, for 6-tube, 40-mesh, 381 m basket	37-2110
Screen, 10-mesh, 1905 m, stainless steel, for 6-tube basket, set of 6	37-2200
Screen, 20-mesh, 864 m, stainless steel, for 6-tube basket, set of 6	37-2205
Screen, 40-mesh, 381 m, stainless steel, for 6-tube basket, set of 6	37-2210
6 USP fluted disks, for Agilent 100 and Standard Disintegration Apparatus	37-4000
6 USP fluted disks, for Agilent 100 and Standard Disintegration Apparatus, verified with certificate	37-4000V
3 Plastic disks, for Agilent 100 Disintegration Apparatus	37-4010
1 Plastic disk, for Agilent 100 Disintegration Apparatus	37-4020
6-tube plunger assembly	37-4100
3-tube plunger assembly	37-4110
6-tube plunger assembly, for use in Canada	37-4120
Replacement tubes, 6-tube basket, 25 mm, set of 6	37-5000
Replacement tubes, 6-tube basket, 25 mm, set of 6, verified with certificate	37-5000V
Replacement tubes, 3-tube basket, 38 mm, set of 3	37-5005
Replacement tube, 1-tube basket, 44 mm	37-5010
Disintegration beaker, for Standard Disintegration Apparatus	37-5200
Disintegration beaker, USP for Disintegration Apparatus	37-5305
Disintegration beaker, USP for Disintegration Apparatus, verified with certificate	37-5305V
Disintegration gauge, 2.5 cm, from vessel bottom	37-9000
Printer option for Agilent 100, 115/230V	37-0200
Water bath temperature probe	67-0300

100 Automated Disintegration Apparatus Dimensions

Height	Width	Depth	Weight
74.93 cm / 29.5 in.	55.88 cm / 22 in.	52.07 cm / 20.5 in.	29.7 kg / 65.5 lbs, dry with 3 baskets

100 Automated Disintegration Apparatus Specifications

Dip Speed	Stroke Length	Temperature	Temperature	Test Duration
(DPM)	(cm)	Range (°C)	Accuracy (°C)	(hh:mm:ss)
30 ± 1	5.5 ± 0.1	Ambient + 5 to 55	± 0.2	Up to 99:59:59



Accessories and Replacement Parts for Legacy Instruments

Accessories for Legacy Instruments

Agilent offers a complete line of dissolution and physical testing accessories to support legacy instruments that are still under service support.

Accessories for the following legacy instruments can be found in this section:

- 705-DS, 709-DS, 7000, 7010, 7025 V-Series and 7030 V-Series Dissolution Apparatus
- · Calibration and Verification Tools
- QAII C Station and 5010 Calibration and Verification Tools
- 8000 Dissolution Sampling Station
- 806 Syringe Pump
- 810 Peristaltic Pump
- · Rotating Bottle Apparatus
- 200 Tablet Hardness Tester
- · 250 Friability Tester
- 350 Tapped Density Tester



Legacy 709-DS Dissolution Apparatus

ACCESSORIES AND REPLACEMENT PARTS FOR LEGACY INSTRUMENTS

DID YOU KNOW?

Questions about availability, compatibility, or anything else?


You can contact Agilent's dissolution experts directly at

dissolution.hotline@agilent.com.

Simply let us know what you are looking for or what type of problem you need to solve —we're always here to help.

Basket Shafts/Assemblies

Description	Part No
14.5 in. (37 cm) Basket Shafts for 7025/7030	
Basket shaft, USP, for 7025/7030	13-3615
21 - 24 in. (53 - 61 cm) Basket Shafts and Assembli 705/708/709-DS	es for 705-DS, 7000/7010E,
Basket shaft, USP 3-clip, 21 in.	13-3620
Basket shaft, O-ring, 21 in.	13-3621
Basket shaft, PTFE-coated, 21 in.	13-3622
Basket shaft, USP 3-clip, 24 in.	13-3629



Legacy 7025 V-Series Dissolution Apparatus

ACCESSORIES AND REPLACEMENT PARTS FOR LEGACY INSTRUMENTS



Electropolished stainless steel paddle

Paddle Shafts and Accessories

Description	Part No.
14.5 in. (37 cm) Paddle Shafts for 7025/7030	
Paddle, PTFE-coated, for 7025/7030	13-3589
Paddle, electropolished, for 7025/7030	13-3590
Paddle, PEEK, for 7025/7030	13-3591
Paddle, electropolished, 200 mL, for 7025/7030	13-3593
21 - 24 in. (53 - 61 cm) Paddle Shafts for use with 7000/7	010E, 705/708/709-DS
Paddle, PTFE-coated, 21 in.	13-3594
Paddle, PTFE-coated, 24 in.	13-3596
Paddle, electropolished, 21 in.	13-3595
Paddle, electropolished, 24 in.	13-3597
Paddle, PEEK, 24 in.	13-3598
Mini paddle, PTFE-coated, 24 in.	13-3599
Mini paddle, electropolished, 24 in.	13-3600
Mega paddle, electropolished stainless steel, 24 in.	13-3601
Shaft Accessories	
Collet, for 3/8 in. dia. shafts, for 7000/7010	12-1320
Collet, for 1/4 in. dia. shafts, for 7000/7010	12-1330
Shaft locking ring, for all models	12-2096
Basket and paddle shaft locking rings, 6/pk	12-2099



EaseAlign Vessels

EaseAlign vessels are designed to be used on the legacy 705-DS, 7000 and 7010 dissolution apparatus, and are compatible with many other manufacturer instruments as well. The EaseAlign vessel is held in place by a centering ring and is available in various types and sizes.

EaseAlign Vessels for 705-DS and 7000/7010 Dissolution Apparatus

•	
Description	Part No.
EaseAlign vessel, 1L	12-5000
EaseAlign vessel, 1L, with certificate	12-5000V
EaseAlign vessel, low actinic - red, 1L	12-5010
EaseAlign vessel, low actinic - red, 1L, with certificate	12-5010V
EaseAlign vessel, 100 mL	12-5040
EaseAlign vessel, low actinic - red, 100 mL	12-5041
EaseAlign vessel, 200 mL	12-5050
EaseAlign vessel, low actinic - red, 200 mL	12-5051
EaseAlign vessel, flat bottom for Enhancer Cell, 200 mL	12-5055
EaseAlign vessel, 2L	12-5070
EaseAlign vessel, 2L, with certificate	12-5070V
EaseAlign vessel, low actinic - red, 2L	12-5075
EaseAlign vessel, 4L	12-5080
EaseAlign vessel, clear plastic, 1L	12-5200
EaseAlign vessel, clear plastic, 1L, with certificate	12-5200V
EaseAlign Peak vessel, 1L	12-5500
EaseAlign Peak vessel, 1L, with certificate	12-5500V
EaseAlign Peak vessel, low actinic - red, 1L	12-5505
EaseAlign VF molded vessel, 1L	12-1502
EaseAlign VF molded vessel, 1L, with certificate	13-0020
EaseAlign Peak vessel, low actinic - red, 1L	12-5505

TruCenter Vessels

Used with the 7025 and 7030 Dissolution Apparatus, TruCenter vessels offer superior centering and vessel verticality and are turned on a lathe during manufacture to find the exact center. The vessels incorporate a groove and synthetic flange with magnetic collar to align on the vessel plate. The magnetic closure on the vessel plate makes inserting or removing a vessel simple.

In addition to not floating when empty, an added benefit of the TruCenter vessel is the plastic collar that decreases the chance of breakage compared to traditional glass collared vessels.

Conversion kits are available to upgrade your 705-DS and 7000/7010 models to TruCenter vessels (see following page).

TruCenter Vessels for 7025, 7030 and 709-DS Dissolution Apparatus

Description	Part No.
TruCenter Vessels for 7025 Dissolution Apparatus	
TruCenter vessel, without adapter, 200 mL	12-5033
TruCenter vessel, with adapter, 200 mL	12-5034
TruCenter vessel, with collar, 1L	12-5035
TruCenter vessel, with collar, 1L, with certificate	12-5035V
TruCenter vessel, low actinic - red, with collar, 1L	12-5120
TruCenter vessel, low actinic - red, with collar, 1L, with certificate	12-5120V
TruCenter Peak vessel, with collar, 1L	12-5125
TruCenter Peak vessel, low actinic - red, with collar, 1L	12-5130
TruCenter VF molded vessel, 1L	12-1503
TruCenter VF molded vessel, 1L, with certificate	13-0030
TruCenter Vessels for 7030 Dissolution Apparatus	
TruCenter DVH vessel, for 7030 only, 1L	12-5039
TruCenter DVH vessel, for 7030 only, 1L, with certificate	12-5039V
TruAlign Vessels for 709 Dissolution Apparatus	
EaseAlign vessel, 1L	12-5000
EaseAlign vessel, 1L, with certificate	12-5000V



200 mL TruAlign Vessel

TruCenter Conversion

TruCenter vessels, standard on the 7025 Dissolution Apparatus, offer superior centering and vessel verticality compared to EaseAlign vessels. Conversion kits are available to upgrade your 705-DS and 7000/7010 models to TruCenter vessels. The TruCenter kit includes:

- 1L TruCenter vessel
- Adapter ring
- · Evaporation cover

Vessel Conversion Kits and Accessories for 705-DS and 7000/7010 Dissolution Apparatus

Description	Part No.
1L Conversion Kits	
Conversion kit, TruCenter, with ground groove, 1L	12-6100
Conversion kit, TruCenter, with ground groove, 1L, with certificate	12-6100V
Conversion kit, TruCenter, with manual sampling evaporation cover, 1L	12-6101
100 mL Conversion Kits	
Conversion kit, EaseAlign, 100 mL, without paddle	12-0310
200 mL Conversion Kits	
Conversion kit, EaseAlign, with 24 in. paddle, flat bottom vessel, 200 mL (for use with Enhancer Cells)	12-0301
Conversion kit, EaseAlign, 24 in. paddle, 200 mL vessel	12-0318
1L Conversion Kits	
Height spacer paddle, 100/200 mL, 15 mm, for 7000/7010	12-0320
Height spacer, 100/200 mL, 3.25 in., for 7000/7010	12-0321
Evaporation cover, EaseAlign, for use with 100/200 mL vessel	12-6315

Conversion Kits and Accessories for 7025 Dissolution Apparatus

Description	Part No.
100 mL Conversion Kit	
TruCenter conversion kit, with paddle, 100 mL	12-0308
TruCenter conversion kit, with paddle and temperature monitoring, 100 mL	12-0315
200 mL Conversion Kit	
TruCenter conversion kit, with paddle, 200 mL	12-0312
TruCenter conversion kit, with paddle and temperature monitoring, 200 mL	12-0314
Conversion Kits Accessories	
TruCenter vessel, with adapter, 200 mL	12-5034
TruCenter vessel, without adapter, 200 mL	12-5033



200 mL glass vessel used in conversion kits

Manual Sampling Accessories for 7000/7010

Description	Part No.
Bent cannula with adjustable gauge, 4.75 in. (900 mL)	12-3215
Bent cannula with adjustable gauge, 7.75 in. (900 mL)	12-3216
Adjustable gauge kit (cannulas not included)	12-3217
Manual sampling bracket, for use with manifold, 7000/7010	17-3150

Sampling Cannulas and Accessories

Description	Part No.
Sampling cannula, 4.5 in., 900 mL (for 7000/7010 manifold)	17-3300
Sampling cannula, 6.5 in., 500 mL (for 7000/7010 manifold)	17-3305
Cannula extension kit, 500 mL (for use with one 4.5 in. cannula)	17-3306
Sampling cannula, 8.12 in., for 2L vessel (for 7000/7010 manifold)	17-3307
Sampling cannula, 10 in., for 4L vessel (for 7000/7010 manifold)	17-3309
Manual sampling cannula assembly, 500 mL	17-3311
Manual sampling cannula assembly, 900 mL	17-3312
Sampling cannula (for 7025/7030)	17-3313
Return cannula (for 7025/7030)	17-3314
Manual sampling cannula (for 7025/7030)	17-3317
Return cannula, 2 1/4 in. (for 7000/7010 manifold)	17-3320
Sampling cannula, 4.5 in., 900 mL (for 7000/7010 manifold)	17-3300
Printer paper, 10 rolls/pk	12-9995
Printer paper, 100 rolls/pk	12-9996
Ribbon cartridge, 5/pk	12-9997

Replacement Sampling Accessories for Legacy Dissolution Apparatus

Description	Part No.
Internal Motor Drive	
Internal motor drive, for 3x3 configuration	12-0200
Internal motor drive, for 4x2, 4x3, 4x4 configurations	12-0205
Sampling manifold, for use with 3x3 configuration, 1L	17-3100
Sampling manifold, for use with 4x2 configuration, 1L	17-3102
Sampling manifold, for use with 4x4 configuration, 1L	17-3107
Sampling manifold, for use with 4x4 configuration, 200 mL	17-3116
Sample manifold tubing/cannulas, sampling, 1L, 3x3 configuration	1005-1687
Sample manifold tubing/cannulas, return, 1L, 3x3 configuration	1005-1688
Replacement Sample Manifold Tubing	
Sample manifold tubing/cannulas, sampling, 2L, 3x3 configuration	1005-1782
Sample manifold tubing/cannulas, return, 2L, 3x3 configuration	1005-1783
Sample manifold tubing/cannulas, sampling, 1L, 4x2 configuration	1005-1692
Sample manifold tubing/cannulas, return, 1L, 4x2 configuration	1005-1693
Sample manifold tubing/cannulas, sampling, 2L, 4x2 configuration	1005-1778
Sample manifold tubing/cannulas, return, 2L, 4x2 configuration	1005-1779
Sample manifold tubing/cannulas, sampling, 1L, 4x4 configuration	1005-1670
Sample manifold tubing/cannulas, return, 1L, 4x4 configuration	1005-1671
Sample manifold tubing/cannulas, sampling, 2L, 4x4 configuration	1005-1780
Sample manifold tubing/cannulas, return, 2L, 4x4 configuration	1005-1784
Sample manifold tubing/cannulas, return, online UV, 4x4 configuration	1005-1785

Replacement Sampling Accessories for Legacy Dissolution Apparatus

Description	Part No.
Replacement Sample Cannula Tubing for 7020/7025/7030	
Sample tubing/cannulas, sampling/return, 6-position, V-Series	1005-1787
Sample tubing/cannulas, sampling/return, 8-position, V-Series	1005-1786
Replacement Sample Tubing for 8000 Sampling Station and Pum	ps
Sample tubing, syringe pump to filter changer, 6-position	1005-1722
Sample tubing, syringe pump to filter changer, 8-position	1005-1729
Sample tubing, syringe pump or filter changer to 8000, 6-position	1005-1696
Sample tubing, syringe pump or filter changer to 8000, 8-position	1005-1674
Sample tubing, from 8000 valves, 6-position	1005-1694
Sample tubing, from 8000 valves, 8-position	1005-1672
Sample tubing, to 8000 valves, 6-position	1005-1695
Sample tubing, to 8000 valves, 8-position	1005-1673
Tubing connector, barbed fitting for peristaltic pump (female)	3090-0159
Tubing connector, union fitting (male)	3090-0160

Centering Rings and Accessories

Description	Part No.
Centering ring, EaseAlign, for 705-DS and 7000/7010	12-6050
Centering ring, EaseAlign, retrofit, 6-position, includes pins and evaporation covers	12-6060
Centering ring, EaseAlign, retrofit, 8-position, includes pins and evaporation covers	12-6062
Locating pins, EaseAlign, 12/pk	12-6065
Conversion kit, EaseAlign, for Hanson vessels, 6/pk	12-6070
Alignment plate, TruCenter	12-6115

Evaporation Covers and Accessories

Description	Part No.
Evaporation cover, low-loss split hinge design	12-6327
Evaporation cover, low-loss hinged, for EaseAlign centering rings	12-6328
Evaporation cover, low-loss hinged, for use with resident probes	12-6329
Evaporation cover, low actinic - red, with DDM opening, EaseAlign	12-6311
Evaporation cover, for use with 4L vessels	12-6326
Evaporation cover, EaseAlign	12-6300
Evaporation cover, EaseAlign, PVC	12-6301
Evaporation cover, EaseAlign, for DDM	12-6310
Evaporation cover, EaseAlign, for use with 100/200 mL vessel	12-6315
Evaporation cover, EaseAlign, low actinic - red	12-6320
Evaporation cover, for use with EaseAlign, solid cover for non-vessel positions	12-6330
Evaporation cover, manual sampling, opening for Japanese sinkers, for 7025/7030	12-6352
Evaporation cover, dual sampling, for 7025/7030	12-6353
Evaporation cover, for three openings for basket and two sampling ports	12-0463
Evaporation cover, for single opening for basket and auto start	12-0464
Evaporation plugs, 36/pk	12-6350
Evaporation hole plug, for 7025/7030	12-6358



EaseAlign Centering Ring and Evaporation Covers

Rotating Cylinder and Accessories

Description	Part No.
Rotating Cylinder, 4.45 cm outside dia.	12-1360
Rotating Cylinder, 4.45 cm outside dia., with certificate	12-1360V

Intrinsic Dissolution Apparatus

Description	Part No.
Intrinsic Dissolution Apparatus, 0.5 cm² exposed surface area, with punch, shaft and holder, for 7000/7010	12-4100
Intrinsic Dissolution Apparatus, 0.5 cm² exposed surface area, for use with 7025	12-4105
Intrinsic Dissolution Apparatus, 0.125 cm² exposed surface area, for 7025	12-4111

Note: Surface plate sold separately. Only one plate required for testing.

Water Baths

Description	Part No.
Water Baths and Replacement Parts	
Water bath, molded, for use with 4x4 configuration	60-1500
Water bath, for 7025 and 7030	60-2110
Water bath, for Rotating Bottle, 24x12x12 in.	60-2200

Heater/Circulators

Description	Part No.
Heater/circulator, 115/230V	G7986A
Note: The heater/circulator can be used with 708-DS, as well as legacy 7000/7010, 7 apparatus, and the BIO-DIS and Apparatus 7.	020, 7025 and 705-DS dissolution
Options for G7986A	
Cable for use with 7000/7010/BIO-DIS/Apparatus 7	G7986A #100

Calibration and Verification Tools

QAII C Mechanical Qualification Station Replacement Parts

Description	Part No.
Adapter, universal for QAII and QAII C	12-9005
Calibration shaft, with certification	12-9010
Reflective RPM sensor clip, black	12-9015
Reflective RPM sensor clip, white	12-9020
Magnetic RPM sensor clip, for 1/4 dia. shaft	12-9021
Magnetic RPM sensor clip, for 3/8 dia. shaft	12-9025
Printer paper, 10 rolls/pk	12-9995
Printer paper, 100 rolls/pk	12-9996
Ribbon cartridge, 5/pk	12-9997



QAII C Mechanical Qualification Station

Verification Tools

Description	Part No.	
Height and Centering Tools for USP Apparatus 1 and 2		
Vessel centering tool, pass/fail gauge, EaseAlign centering rings	12-7310	
Vessel centering tool, pass/fail gauge, EaseAlign centering rings, with certificate	12-7310V	
Height Spacers for USP Apparatus 1 and 2		
Height spacer, 100/200 mL, 3.25 in., for 7000/7010	12-0321	
Height spacer, baskets, for 7000/7010	12-7210	
Height spacer, paddles, for 7000/7010	12-7200	
Height spacer paddle, 100/200 mL, 15 mm, for 7000/7010	12-0320	
Height spacer paddle, 100/200 mL, 15 mm, for 7000/7010	12-0320	
Height spacer, for Peak vessels	12-7220	








Sampling trays with HPLC septum-capped vials (top) and glass tubes (bottom)

Accessories for 8000 Dissolution Sampling Station

Description	Part No.
Accessories for 8000 Dissolution Sampling Station	
Media replacement option, internal (specify printer type)	17-0110
Media/rinse chamber	17-1200
Printer, retrofit kit	17-1400
Stacking rack, for 8000	17-1500
Autocalibration fixture	17-5100
Adapters, to connect PTFE to 810 Peristaltic Pump tubing, 24/pk	17-6050
Nut and ferrule, 1/4-28, for 1/16 in. inner dia. tubing	17-6070
Printer paper, 10 rolls/pk	12-9995
Printer paper, 100 rolls/pk	12-9996
Ribbon cartridge, 5/pk	12-9997
Trays for 8000 Dissolution Sampling Station	
Sampling tray, open tube, 16x100 mm	17-1000
Sampling tray, HPLC, 12x32 mm	17-1050
Acrylic rinse tray, 6 vessels, 3x3, for 7000/7010	17-1300
Acrylic rinse tray, 7-8 vessels, for 7000/7010	17-1310
Sample tubing rinse kit	17-1341
Acrylic rinse tray, for 708-DS	17-1351
•	





Acrylic rinse trays

Accessories for 8000 Dissolution Sampling Station

Description	Part No.	
Tubes, Vials and Needles for 8000 Dissolution Sampling Station		
Glass tubes, 16x100 mm, 250/pk	17-5001	
EaseAlign vessel, low actinic - red, 1L	12-5010	
Glass vials, 12x32 mm, w/ cap (PTFE/Silicon), 100/pk	17-5020	
Glass vial, clear, with PTFE/silicon cap, 15x45, 100/pk	17-5030	
Glass vial, low actinic - red, with PTFE/silicon cap, 15x45, 100/pk	17-5035	
Calibration tubes, 10 mL, 8/pk	17-5040	
Replacement needle kit, 8/pk (4 long, 4 short)	K1002-00477	
Replacement valve kit, long needle	17-6200	
Replacement valve kit, short needle	17-6210	
Replacement Tubing for 810 Peristaltic Pump		
Purple/white Marprene replacement tubing, 8/pk	17-6000	
Purple/white Viton replacement tubing, 8/pk	17-6005	
White silicone replacement tubing, 8/pk	17-6010	



HPLC septum-capped vials (left) and glass tubes (right)

Accessories for 8000 Dissolution Sampling Station

Description	Part No.
Color-coded Clear Tubing for 8000 Dissolution Sampling Station	
Sample manifold tubing/cannulas, sampling, 1L, 4x4 configuration	1005-1670
Sample manifold tubing/cannulas, return, 1L, 4x4 configuration	1005-1671
Sample tubing, from 8000 valves, 8-position	1005-1672
Sample tubing, to 8000 valves, 8-position	1005-1673
Sample tubing, syringe pump or filter changer to 8000, 8-position	1005-1674
Sample manifold tubing/cannulas, sampling, 1L, 3x3 configuration	1005-1687
Sample manifold tubing/cannulas, return, 1L, 3x3 configuration	1005-1688
Sample manifold tubing/cannulas, sampling, 1L, 4x2 configuration	1005-1692
Sample manifold tubing/cannulas, return, 1L, 4x2 configuration	1005-1693
Sample tubing, from 8000 valves, 6-position	1005-1694
Sample tubing, to 8000 valves, 6-position	1005-1695
Sample tubing, syringe pump or filter changer to 8000, 6-position	1005-1696
Sample tubing, syringe pump to filter changer, 6-position	1005-1722
Sample tubing, syringe pump to filter changer, 8-position	1005-1729
Sample manifold tubing/cannulas, sampling, 2L, 4x2 configuration	1005-1778
Sample manifold tubing/cannulas, return, 2L, 4x2 configuration	1005-1779
Sample manifold tubing/cannulas, sampling, 2L, 4x4 configuration	1005-1780
Sample manifold tubing/cannulas, return, 2L, 4x4 configuration	1005-1784
Sample manifold tubing/cannulas, return, online UV, 4x4 configuration	1005-1785
Sample tubing/cannulas, sampling/return, 8-position, V-Series	1005-1786
Sample tubing/cannulas, sampling/return, 6-position, V-Series	1005-1787
Tubing assembly, male lure for 810 Peristaltic Pump, 12x12, for BIO-DIS	1005-1791
Tubing assembly, barbed fitting, 12x12, for BIO-DIS	1005-1793

Accessories for 8000 Dissolution Sampling Station

Description	Part No.	
Replacement Tubing for 8000 Dissolution Sampling Station		
Tubing assembly, 8 flared, male to female, 72 in.	1005-1891	
Tubing assembly, 6 flared, male to female, 72 in.	1005-1892	
Tubing assembly, 8 double flared, male to male, 72 in.	1005-1893	
Tubing assembly, 6 double flared, male to male, 72 in.	1005-1894	
Tubing assembly, for 1L 708-DS, sample and return cannulas, 6-position	1005-1920	
Tubing assembly, for 1L 708-DS, sample and return cannulas, 8-position	1005-1921	
Tubing assembly, for 2L 708-DS, sample and return cannulas, 6-position	1005-1922	
Tubing assembly, for 2L 708-DS, sample and return cannulas, 8-position	1005-1923	
Tubing assembly, female/lure to sample cannula, 8-valve, for BIO-DIS	1005-1952	
Tubing assembly, male/lure to male 1/4-28, 8-valve, for BIO-DIS	1005-1953	
Tubing assembly, female ¼-28 to return cannula, 8-valve, for BIO-DIS	1005-1954	

806 Syringe Pump Accessories

Description	Part No.
Replacement syringe, for 806 Syringe Pump	K1002-00437

810 Peristaltic Pump Accessories

Description	Part No.
Peristaltic Replacement Tubing	
Purple/white Marprene replacement tubing, 8/pk	17-6000
Purple/white Viton replacement tubing, 8/pk	17-6005
White silicone replacement tubing, 8/pk	17-6010

Rotating Bottle Apparatus



Rotating Bottle Apparatus

Rotating Bottle Accessories

Description	Part No.
Conversion Kits	
Conversion kit, low actinic - red, 200 mL	32-0110
Conversion kit, 4 in. center shaft extensions, 16x100 mm tubes	32-0120
Bottle Caps	
Cap, with Viton liner, for 100 mL	32-1101
Cap, with Viton liner, for 200 mL	32-1105
Decanting cap, with 40-mesh screen, for 100 mL	32-1121
Decanting cap, with 40-mesh screen, for 200 mL	32-1125
Screens and Liners	
Viton liner, for 200 mL	32-1205
Replacement screen, for decanting cap, 40-mesh, for 200 mL	32-1225
Clips	
Bottle clips, for 100 mL	32-1300
Bottle clips, for 16x100 mm tubes	32-1301
Bottle clips, for 28x98 mm (40 mL) tubes	32-1302
Bottle clips, for 200 mL	32-1305
Bottles	
Bottle, with cap, 100 mL	32-5001
Bottle, with cap, low actinic - red, 100 mL	32-5021
Bottle, with cap, low actinic - red, 200 mL	32-5030
Bottle only, low actinic - red, 100 mL	32-5521
Bottle only, 100 mL	32-5530

200 Hardness Tester



Agilent 200 Tablet Hardness Tester

200 Tablet Hardness Tester and Accessories

Description	Part No.
Hardness/fragment safety shield	42-2010
Hardness/fragment brush	42-2030
Tablet thickness gauge, handheld, dial gauge, 0-10 mm	42-6105
Tablet thickness gauge, handheld, digital gauge, 0-10 mm	42-6110
RS232 serial port, retrofit	42-0250
Thickness gauge option	42-0300
Battery for Mitutoyo gauge	42-0355
Printer, 115V/230V	42-0120
Jaw plate, 1/16 radius	42-1015
Jaw plate, 1/4 radius	42-1020
Jaw plate, 1/8 radius	42-1025
Jaw plate, bolus type	42-1030
Jaw plate, 3/16 radius	42-1035
Jaw plate, flat face	42-1040
Jaw plate, adjustable	42-1050
Printer paper, 10 rolls/pk	12-9995
Printer paper, 100 rolls/pk	12-9996
Ribbon cartridge, dot matrix, black	12-9993
Ribbon cartridge, dot matrix, purple	12-9998

200 Tablet Hardness Tester Calibration Tools

Description	Part No.
Calibration fixture	42-2000
Trim pot tool	42-2005
Hardness/calibration weight hanger	42-2020
Calibration weight, 200 gm, with certificate	42-1200
Calibration weight, 500 gm, with certificate	42-1205
Calibration weight, 1kg, with certificate	42-1210
Calibration weight, 2 kg, with certificate	42-1215
Calibration weight, 5 kg, with certificate	42-1220
Calibration weight, 10 kg, with certificate	42-1225
Calibration weight, 20 kg, with certificate	42-1230

200 Tablet Hardness Tester Jaw Plates

Description	Part No.
Jaw plate, standard	42-1000
Jaw plate, shelf type	42-1005
Jaw plate, 1/8 x 60 degree	42-1010
Jaw plate, 1/16 radius	42-1015
Jaw plate, 1/4 radius	42-1020
Jaw plate, 1/8 radius	42-1025
Jaw plate, bolus type	42-1030
Jaw plate, 3/16 radius	42-1035
Jaw plate, flat face	42-1040
Jaw plate, adjustable	42-1050



Jaw plates (top row, L to R) standard, 1/8x60 degree, 1/8 radius, flat face (bottom row, L to R) shelf, 1/16 radius, bolus, adjustable

250 Friability Tester

250 Friability Tester Accessories

Description	Part No.
Dual-chamber drum, clockwise rotation	47-1000
Dual-chamber drum, clockwise rotation, with certificate	47-1000V
Dual-chamber drum, counterclockwise rotation	47-1005
Dual-chamber drum, counterclockwise rotation, with certificate	47-1005V
Single-chamber drum, clockwise rotation	47-1010
Single-chamber drum, clockwise rotation, with certificate	47-1010V
Single-chamber drum, counterclockwise rotation	47-1015
Single-chamber drum, counterclockwise rotation, with certificate	47-1015V
Abrasion drum	47-1020
10-degree lift (wedge)	47-1030
Printer, 115V/230V, retrofit	47-0153



Agilent 250 Friability Tester with two dual-chamber drums

350 Tapped Density Tester



350 Tapped Density Tester, dual-platform in the specially designed acoustic cabinet

350 Tapped Density Tester Accessories

Description	Part No.
Tapped Density Platforms	
Platform, 10 mL, 14 mm drop, USP	52-1000
Platform, 25 and 50 mL, 14 mm drop, USP	52-1010
Platform, 100 mL, 14 mm drop, USP	52-1020
Platform, 250 mL, 14 mm drop, USP	52-1030
Platform, 500 mL, 14 mm drop, USP	52-1040
Platform, 10 mL, 3 mm drop, USP or ASTM	52-1050
Platform, 25 and 50 mL, 3 mm drop, USP or ASTM	52-1060
Platform, 100 mL, 3 mm drop, USP or ASTM	52-1070
Platform, 250 mL, 3 mm drop, USP or ASTM	52-1080
Graduated Cylinders	
Graduated cylinder, funnel top, hexagonal base, 10 mL	52-5000
Graduated cylinder, funnel top, hexagonal base, 100 mL	52-5010
Graduated cylinder, funnel top, hexagonal base, 250 mL	52-5020
Graduated cylinder, standard top, hexagonal base, 25 mL	52-5040
Graduated cylinder, standard top, hexagonal base, 50 mL	52-5050
Graduated cylinder, standard top, hexagonal base, 500 mL	52-5060
Acoustic Cabinet	
Acoustic cabinet	52-2010
Printer	
Printer, retrofit, 115V/230V	52-0153



Service and Qualification



Agilent Services and Support: Your Laboratory Partner



Agilent offers you a variety of comprehensive qualification and service options for your dissolution apparatus and analytical instruments. Focus on what you do best and let Agilent provide you with installation and familiarization, hardware and software training, and complete qualification services.

Our service organization has the experience, education and training to ensure your dissolution equipment is properly installed and qualified, not only at the time of purchase, but throughout the life of the instrument. Our engineers and chemists are cGMP-trained and receive extensive ongoing training to ensure they have the requisite knowledge.

We can work with you to develop a service offering that meets your specific needs for:

- · Instrument maintenance and repair
- · Regulatory compliance
- · Software and data systems
- · Training and educational services

We can help optimize your productivity by quickly resolving problems, maximizing your equipment uptime, adhering to agreed-upon service and qualification schedules, minimizing your compliance risk and reducing your administrative burdens.





Preventive Maintenance and Repair Service

Keeping your dissolution apparatus in top condition is critical to meeting current USP Performance Verification Test (PVT) requirements, as well as the recent enhanced Mechanical Qualification (MQ) specifications put forth by the FDA and ASTM. It is even more important that your apparatus are routinely serviced.

We offer a number of repair contract options that cover maintenance, repair and qualification services. For Agilent's Service Center Repair information, visit **www.agilent.com/lifesciences/dissolutionrepair**



Qualification Documentation

Maintaining the proper instrument and qualification documentation is essential. To ensure you meet the cGMP requirements, Agilent provides qualification services and documentation for all our dissolution instrumentation. Our qualification protocols include installation qualification (IQ), operational qualification (OQ), and in the case of Apparatus 1 and 2, a performance qualification (PQ) based on the USP Performance Verification Test (PVT). A mechanical qualification (MQ) procedure is also available. Our PQ procedure contains current USP practices for qualification with current acceptance criteria. Similarly, the MQ protocol accurately reflects the current specifications and tolerances for physical parameters contained in, for example, the ASTM process. Our dedicated compliance group strives to ensure this documentation remains current according to the ever-changing industry regulations.



Compliance Services

Our laboratory services group provides a cost-effective alternative to performing these qualification services. You can be assured the job will be performed correctly. In fact, Agilent is ranked #1 in compliance by lab professionals worldwide.

Our service group is trained to perform the PQ for Apparatus 1 and 2. We offer these services for our own equipment, as well as for all other brands of dissolution apparatus. We will work with you or your metrology department to establish a schedule to ensure your equipment remains qualified. When performing a PQ, our services include a verification of the critical physical parameters and the chemical qualification using your USP prednisone tablets with either the single- or two-stage procedure for paddles and/or baskets.

For customers who choose to perform the MQ procedure, we provide this service as well. Our engineers are equipped with our electronic qualification tools to measure all the relevant physical parameters. Our protocols include the specifications as outlined in the USP, as well as the FDA and ASTM recommendations.

Training and Educational Services

Agilent offers training on the proper operation of all its equipment. This service can be ordered at the time of instrument purchase. We also offer a variety of other educational programs that can be delivered in a wide range of methods to best suit your needs.

Contact your Agilent representative for more information or to set up a time to discuss your specific requirements.

DID YOU KNOW?

A wide variety of preventive maintenance and service agreements are available for all of Agilent's dissolution and physical testing instruments. Contact your local Agilent representative to find the solution that best fits your laboratory's needs.

Enterprise Edition (EE) Compliance Services (IQ/OQ/PQ/MQ)

Description	Part No.
708-DS Dissolution Apparatus	
EE IQ Service for 708-DS	SYS-DI-708 R26N091
EE OQ Service for 708	SYS-DI-708 R26J091
EE PQ Service for 708	SYS-DI-708 R26P091
EE MQ Service for 708	SYS-DI-708 R26M091
EE IQ/OQ Service for 708	SYS-DI-708 R26H091
EE IQ/OQ/MQ Service for 708	SYS-DI-708 R26T091
EE IQ/OQ/PQ Service for 708	SYS-DI-708 R26U091
BIO-DIS Reciprocating Cylinder Apparatus	
EE IO Service for BIO-DIS Apparatus 3 Reciprocating Cylinder	SYS-DI-BIO R26N091
EE OQ Service for Bio-Dis Apparatus 3 Reciprocating Cylinder	SYS-DI-BIO R26J091
Reciprocating Holder Apparatus 7	
EE IQ Service for Apparatus 7 Reciprocating Holder	SYS-DI-APP7 R26N091
EE OQ Service for Apparatus 7 Reciprocating Holder	SYS-DI-APP7 R26J091
400-DS Apparatus 7	
IQ Service for 400-DS (Small Volume Apparatus 7)	SYS-DI-400 R26N091
OQ Service for 400-DS (Small Volume Apparatus 7)	SYS-DI-400 R26J091
IQ/OQ Service for 400-DS (Small Volume Apparatus 7)	SYS-DI-400 R26H091
100 Automated Disintegration Apparatus	
IQ Service for 100 Automated Disintegration	SYS-ZZ-OTHER2
OQ Service for 100 Automated Disintegration	SYS-ZZ-OTHER2
850-DS Dissolution Sampling Station	
850-DS Dissolution Sampling Station IQ* (for use with 708-DS, Bio-Dis, Apparatus 7)	Add "-E" to SYS-DI-XXX
850-DS Dissolution Sampling Station 00* (for use with 708-DS, Bio-Dis, Apparatus 7)	Add "-E" to SYS-DI-XXX

Enterprise Edition (EE) Compliance Services (IQ/OQ/PQ/MQ)

Description	Part No.
UV Dissolution Hardware and Software	
Cary 60 with UV-Vis Spectrophotometer, multicell or fiber optic, IQ	SYS-UV-60 R26N091
Cary 60 with UV-Vis Spectrophotometer, multicell or fiber optic, IQ/OQ	SYS-UV-60 R26J091
Cary 60 with UV-Vis Spectrophotometer, multicell or fiber optic, IQ/OQ	SYS-UV-60 R26H091
Cary 8454 UV-Vis Spectrophotometer, IQ	SYS-UV-VIS R26N091
Cary 8454 UV-Vis Spectrophotometer, OQ	SYS-UV-VIS R26J091
Cary 8454 UV-Vis Spectrophotometer, IQ/OQ	SYS-UV-VIS R26H091
UV Dissolution Software, Cary 60 or 8454, IQ	SYS-SW-CS-E R26N091
UV Dissolution Software, Cary 60 or 8454, OQ	SYS-SW-CS-E R26J091
Workstation Software	
IQ Service for Dissolution Workstation Software	SYS-SW-CS R26N091
00 Service for Dissolution Workstation Software	SYS-SW-CS R26J091
280-DS Mechanical Qualification System	
IQ/OQ Service for 280-DS Mechanical Qualification System	SYS-ZZ-OTHER2



Educational Services and Industry Support

Dissolution Seminar Series

Agilent Dissolution Systems offers educational seminars that are specifically designed to provide the latest in theory, techniques and hands-on training for those involved with dissolution testing. Our instructors include Agilent employees, as well as prominent scientists from academia and the dissolution industry.

What makes these courses unique? The courses are not disguised sales presentations, with all course materials being vendor-neutral and designed to provide a solid base of knowledge. Also, course materials are relevant to a GMP environment. Our chemists understand the latest regulations and what it takes to comply.

These courses are offered at various locations around the world and can also be scheduled on site at your facility. For a complete list of seminar dates and locations, please check our web site at **www.agilent.com**.



Fundamentals of Dissolution

This comprehensive two-day course is designed for new and emerging dissolution analysts. The course places emphasis on basic dissolution fundamentals and theory, along with focused discussions on current compendial dissolution testing apparatus, USP physical parameter requirements and the current USP calibration procedure. Hands-on workshops provide participants with experience preparing for and executing a dissolution test. This course will benefit novice, as well as experienced, dissolution analysts and those in quality control and assurance, calibration, and metrology. This course also serves as a refresher for those individuals with limited or intermediate dissolution experience. The hands-on workshops include dissolution apparatus familiarization, performing the dissolution test, and physical suitability testing.

Topics:

- · Evolution of dissolution testing
- · Dissolution fundamentals and theory
- · Compendial dissolution testing
- Calibration of USP Apparatus 1 and 2
- · Critical physical parameters
- · Compendial and noncompendial drug release apparatus
- · Methods of sample analysis
- · Dissolution technique
- · Regulatory issues

Upon successful completion of this course, the attendee should be able to:

- Describe basic principles of dissolution theory and compendial Apparatus 1 through 7
- · Perform proper dissolution techniques to conform with USP guidelines
- · List critical physical parameters associated with Apparatus 1 and 2
- Describe essentials in USP and enhanced mechanical qualification of Apparatus 1 and 2, as well as regulatory issues associated with dissolution and GMP guidelines



Dissolution Method Development and Validation

Designed for experienced R&D, method development, or QC chemists interested in the development and validation of discriminating in vitro dissolution methods, this highly intensive two-day course offers an interactive approach to the selection of a discriminating method, including discussion of biorelevant media and test conditions and an examination of appropriate testing equipment. New advancements in noncompendial apparatus and automated equipment (including fiber optics) in regards to innovative method development are also explored. The Biopharmaceutics Classification System will be an integral part of the method development aspects.

Accompanying these topics are presentations of regulatory guidelines for concise method validation and instructional exercises designed to enhance the student's learning experience. Participants will be encouraged to share their method development experiences and problems. This course is designed for individuals involved with research and development, quality control/quality assurance, and pharmacokinetics.

Topics:

- · Overview of in vitro method dissolution
- · Goals for dissolution method development
- · Selection of test conditions
- · Discrimination challenges
- · Specification setting
- · Test method generation
- · Validation of the dissolution method
- · Method transfer

Upon successful completion of this course the attendee should be able to:

- Develop a dissolution method according to current regulatory guidelines
- · Assess the discriminatory power of your dissolution method
- Determine sources of error associated with the proposed method
- Perform thorough validation of all manual and automated methods
- Explore all aspects of method transfer



Correlating Dissolution and Bioavailability: Understanding IVIVC

This two-day course is designed for advanced dissolution analysts and individuals involved with analytical method development and validation, as well as quality control/assurance, formulations, stability, pharmacology, pharmacokinetics and regulatory affairs. In vitro dissolution tests seem to be the most reliable predictors of in vitro availability. While the bioavailability of drug substances and drug products in humans can provide evidence of a potential relationship between dissolution and physiological availability, it is often impractical to perform extensive and expensive human testing. The goal of the course is to learn how to assess and develop methods of correlating in vitro and in vivo performance parameters.

Topics:

- · Fundamentals of correlation
- · Bioavailability assessment
- · Dissolution and bioavailability
- Basics of in vitro / in vivo correlation
- · Characterization of dissolution data
- IVIVC parameters

Upon successful completion of this course the attendee should be able to:

- · Discuss relevant aspects of dissolution and bioavailability
- Describe essentials of bioavailability assessment regarding various dosage forms
- · Outline fundamentals of interpretation of dissolution profiling and data
- Explain regulatory perspective of IVIVC and SUPAC guidelines
- · Characterize dissolution data
- · Reduce, analyze, and interpret IVIVC data



In Vitro Dissolution of Ointments, Creams, and Transdermals

Designed for academic researchers and industry scientists with interests in evaluating drug release from topical preparations, the goal of the two-day course is for the participant to learn the application of current dissolution testing techniques and equipment in the evaluation of drug release from semisolids and transdermal drug delivery systems (both immediate and controlled release). Discussion includes the use of this technology in product development and quality control. This course is designed for individuals involved in the development, manufacturing, or quality control of topical products.

Topics:

- · Compendial testing with Apparatus 5, 6, and 7
- New compendial chapters on diffusion cell technology
- · Method validation
- · Noncompendial testing
- · Aspects of membrane selection
- Proposed calibration methodology
- · SUPAC guidance
- Use of the Enhancer Cell and Franz Cell
- · Method development
- · World community regulatory requirements

The hands-on workshop includes:

- Use of the Enhancer Cell and Franz Cell
- · Data analysis
- · Method development
- Demonstration of Apparatus 5, 6, and 7

Upon successful completion of this course the attendee should be able to:

- Describe basics of compendial dissolution testing with USP Apparatus 5, 6, and 7
- Outline uses and restrictions of non-compendial testing and apparatus
- Explain uses of the Enhancer Cell and Franz Cell
- Describe ointment, cream, and transdermal method development and validation techniques
- Describe SUPAC guidelines for topicals
- Explain regulatory requirements with perspective on the world community



Dissolution and Bioequivalence of Generic Pharmaceuticals

This intensive two-day course is designed for the advanced dissolution analyst, as well as those involved in drug metabolism, drug disposition, generics, pharmacokinetics, and analytical method development. Participants involved with research and development, quality control/quality assurance, and pharmacokinetics learn how to demonstrate bioavailability and bioequivalence of pharmaceutical formulations without designing and executing time consuming and expensive clinical trials in humans. Two pharmaceutical formulations are considered bioequivalent (BE) when their respective rate and extent of bioavailability (BA) following administration of a unit dose under standard clinical experimental conditions are substantially similar. In vitro testing is an ideal surrogate for predicting BA or BE of pharmaceutical formulations. This course presents the fundamental considerations necessary to understand BA or BE and the utility of in vitro dissolution testing in the prediction of BA or BE.

Topics:

- · Biopharmaceutics Classification System (BCS)
- Dissolution method development for generic formulations
- · Characterization/computation of dissolution parameters
- f, and f, equations
- · IVIVC relevant to generics
- · Computation of PK parameters for BA/BE
- Worldwide regulatory requirements for demonstration of BE, design of a clinical protocol

Upon successful completion of this course the attendee should be able to:

- · Understand BCS and dissolution testing
- Develop dissolution test method development for generic formulations
- Use f₁ and f₂ expressions in generic drug development
- · Comprehend IVIVC relevant to generic pharmaceuticals
- · Compute PK parameters for BA and BE
- · Design basic clinical protocol

Dissolution Seminar Series

For more information on dissolution seminars, contact us at **dissolution.hotline.agilent.com**.

For more information regarding on-site courses, contact your local Agilent representative.

Dissolution Exchange

Learn, Solve, Discuss.

The Agilent Dissolution Exchange is a free and interactive resource to learn about dissolution testing, solve laboratory testing challenges and discuss topics related to the dissolution industry. It offers an expansive set of resources in the learn, solve and discuss areas of the program. These resources include:

- Dissolution 1-on-1 self-paced dissolution tutorial developed by knowledgeable Agilent chemists
- · Recorded webinars and presentations
- · Dissolution Discussion Group
- · White papers, posters, newsletters, etc.
- Contact resources for dissolution-related questions, including instrument selection, qualification, method development and more

For more information, visit http://dissolution.chem.agilent.com



Be a part of the Dissolution Exchange

Dissolution 1-on-1

Standardize your laboratory training with Agilent's selfpaced course

To make it easier for analysts to get up-to-date dissolution training, Agilent recently launched a newly updated version of Dissolution 1-on-1, its industry-leading, self-paced training course on the Dissolution Exchange. This comprehensive online course is free and can serve as a training resource for new analysts or as a refresher for experienced dissolution chemists, technicians, reviewers, and metrologists.

Agilent has partnered with CoAcS, Ltd. to produce a comprehensive assessment package that you can purchase to test analysts on the course material. This testing package allows you to identify managers by site or department that can in turn identify those that need training and assessment. The training package offers up to three opportunities for successful completion, at which time the user and associated manager receive confirmation of satisfactory completion. Training packages are managed and tracked online for your convenience.

Dissolution 1-on-1

DID YOU KNOW?

Dissolution 1-on-1

Now available in Chinese and Spanish.

Dissolution 1-on-1 includes the latest industry changes regarding dissolution apparatus qualification, plus an introduction to dissolution testing.

The course covers:

- The Dissolution Apparatus Anatomy
- · Critical Physical Parameters
- · Performing the Dissolution Test
- Dissolution Apparatus Qualification
- · Dissolution and Automation



Dissolution 1-on1 Self-paced Training Course



Video Training

Labcast: Live from the Agilent Global Broadcast Studio

What is Labcast?

In simple terms, Labcast is a way for Agilent to communicate through video directly to your PC, tablet or phone. Video broadcasting from our studios in Cary, NC allows instantaneous conferencing, training and services to all points around the globe. Agilent trainers can televisit you and your employees to explore the latest methods and techniques for effective dissolution testing. Keep your lab personnel updated on new practices with ongoing education programs and even link with other locations for standardized training sessions. All this without leaving home. Contact our team at **dissolution.hotline@agilent.com** to learn more!

Dissolution Apparatus Qualification; PVT versus MQ, What is Right For Your Laboratory

60-minute module

Agilent's Laboratory Services has prepared a one-hour seminar on the qualification of USP Apparatus 1 and 2. Significant changes have occurred in dissolution apparatus qualification during the last several years. The USP Performance Verification Test (PVT) migrated from a range test to a much more definitive test which focuses greatly on accuracy and variability of the dissolution apparatus through new acceptance criteria highlighting the geometric mean and %CV. Likewise, the alternative approach towards apparatus qualification, enhanced Mechanical Qualification (MQ) will also be highlighted and discussed in detail.

The module addresses the following topics:

- · Overview of the Dissolution Performance Verification Test
- Background of Performance Qualification (PQ) and Analytical Instrument Qualification (AIQ)
- Dissolution Mechanical Qualification (MQ) standards, requirements, specifications and tolerances
- PVT and MQ: finding the right test for your laboratory
- Evaluation of why laboratories are using the MQ test



Dissolution Aberrant Data Investigation

60-minute module

Lack of proper failure investigation and documentation generally leads the list of problems in FDA observations of analytical laboratories. Many standard operating procedures for handling out-of-specification data do not properly deal with dissolution data. Join our chemists for a live seminar on the proper procedures for investigating and documenting out-of-specification dissolution test results in your lab.

The module addresses the following topics:

- Detailed procedures for properly investigating and documenting out-of-specification results
- Ideas about how rudimentary investigations may uncover calculation or standard preparation errors proceeding to additional testing
- Discussion on how proper investigation and reporting can limit the possibility that an analyst will repeat an error in a second test
- Review of actual FDA observations

Apparatus 3

60-minute module

The reciprocating cylinder, or Apparatus 3, became an official method in the USP XXII, Fifth Supplement. Given the increasing introduction of modified and extended release products, this valuable tool is growing in usage. This one-hour presentation covers the historical development as well as the principles of the operation and is designed for anyone interested in learning how the instrument operates.

The module addresses the following topics:

- Evolution of Apparatus 3 from previous dissolution apparatus
- Principles of operation
- Demonstration of Apparatus 3
- · When to consider Apparatus 3 in method development
- · Calibration requirements
- · Automation of the sampling process
- · Options / accessories for unique dosage forms

Dissolution Discussion Group

Tap into the knowledge-base from dissolution users around the world!

The Agilent-sponsored DDG is a vendor-neutral online forum designed to host discussions on industry research, best practices, regulatory issues, R&D challenges and more, all in an open environment that is free from regulatory oversight. Search the database of questions and answers going back to 1999. Discussions are anonymous and supported by fellow analysts and chemists in QC, R&D, stability and academia.



www.dissolution.com



Practical Solutions Newsletter

You can have this dissolution-specific newsletter delivered right to your inbox! With the latest on our dissolution products, services and the ever-evolving regulatory environment, Practical Solutions is your resource to stay informed.

To receive your copy, register at

www.agilent.com/en-us/promotions/practical-solutions

Dissolution Hotline

Agilent's dissolution chemists are always available to assist with questions about finding the instrument that best supports your laboratory, method development and regulatory support.

Contact our team at dissolution.hotline@agilent.com

Index

ALPHABETICAL INDEX

1	Apparatus 29, 17, 19-20, 24-25, 82,	Return30, 102, 112, 14
100 Automated Disintegration	171, 178	Sample/Return149
Apparatus 62, 137, 167	Apparatus 39, 82, 65, 67, 94, 171	Sampling 21, 30-31, 48-49, 51
100 mL Conversion Kit 43-44, 145	Apparatus 59, 17, 19-20, 54-56, 82,	
10-degree Lift (Wedge)161	94, 171	Cap
1220 Infinity II LC System133	Apparatus 6 9, 17, 19-20, 54-56, 82-83,	Decanting158
1260 Infinity II LC System133	94, 171	Upper and Lower64
1290 Infinity II System132	Apparatus 79, 54-56, 70-74, 76-79,	Viton Liner
	82, 94, 155, 167, 171	Capsule
2	Autocalibration	Carryover114, 128
200 mL Conversion Kit	Automated Sampling, Autosampling,	Cartridge, Peristaltic Pump154, 15
21 CFR Part 1182, 86, 96, 100,	Autosampler	Cary 60 UV Dissolution
	72, 93, 155	System94, 120-121, 123
250 Friability Tester — Legacy instrument,	Automated UV Dissolution Systems 95	Cary 60 UV-visible Spectrophoto-
accessories available161	AutoTemp In-vessel Temperature	meter 97-99, 115-116, 122-123
280-DS Mechanical Qualification	Measurement16-17, 19-20,	Cary 8454 UV Dissolution System or
System84-85, 87, 168	47-49, 94	Spectrophotometer
3ystem04-03, 07, 100	В	Cary WinUV Dissolution
3	Barbed Angle Adapter62	Software117-120, 123
350 Tapped Density Tester — Legacy	Barbed Fitting149	Cell Changer122
instrument, accessories available 162	Baskets	Centering
A	Bolus141	Ring
4	Gold-plated	Tool
400-DS Apparatus 7 75-80, 167	Mesh 25, 33, 36, 77-79, 137, 154-155	Certificate of Conformance
	Mini	(COC)24-30, 33, 35-39, 42
5,6	PTFE-coated9, 25, 33, 36, 142, 154	
500 mL Sampling Kit	Sinker	ChemStation UV-visible Software
	Stainless Steel, Electropolished 25,	Chinese Pharmacopeia (CP)29, 42, 44
7		Clamp, Tubing
708-DS Dissolution Apparatus 17, 19-20,	Suppository24, 32, 36	Collet
94, 167	Verified (with Certificate)25	Color-coded Tubing
	Basket Shaft	Compendial
8, 9	32, 36-38, 141-142	Compliance Services
810 Peristaltic Pump — Legacy instrument,	Battery159	Connector
accessories available, see	Bent Cannula	Contact Lens77-79
850-DS Dissolution Sampling Station91	BIO-DIS Reciprocating	Content Uniformity12
850-DS Dissolution Sampling	Cylinder9, 65-68, 94, 167	Controlled Release
Station66, 72, 93, 167	BIO-DIS Reciprocating Cylinder	Conventional Filter Tip
Λ	Caps 67	Conversion Kit27-29, 43-44
Abvasion Drum	Conversion Kit 65	
Abrasion Drum	Outer Media Tube64	Converter123
Acoustic Cabinet	Screen64, 68	Correlating Dissolution and Bioavailability:
Acrylic Water Bath	Tubes64, 67	Understanding IVIVC Seminar 173
Adjustment Tool	Vessel Carrier64, 67	Cover, Evaporation 16, 19-21, 27-31
Alignment Tool	Brush, Tablet Fragment159	
American Society of Testing and Materials	-	Cream
(ASTM)	C	Cup, Suspension
Analytical Instrument Qualification	Cabinet, Acoustic	Cuprophan58
(AIQ)	Calibration	Cuvette Holder123
Apparatus 1	Cannula Extension 147	Cylinder, Graduated162
	EXTENSION 17/17	5, 102

D	Drug Release75, 171	Reciprocating9, 54, 65, 70-73
Decanting Cap158	Drum, Friability161	Sample25, 72
Disintegration	Dual-chamber Friability Drum161	Spring71-73
100 Automated Disintegration	DVH (Direct Vessel Heating)144	Stent70, 77
Apparatus62, 135, 137-138, 163-166	E	Transdermal54, 70
Basket 136-137	_	Weighted56
Beaker136,137	EaseAlign Vessels/	HPLC132-133
Fluted Disks136,138	Centering Ring	1
Disk, Plastic137	Educational Seminars	•
Dissolution 1-on-1 Training Course 177	Enhancer Cell	Implants
Dissolution and Bioequivalence of	Evaporation Cover16-17, 19-21,27-31, 42-44, 53, 150	Interchangeable
Generic Pharmaceuticals Seminar 175	Evaporation Plug21, 31, 53	Paddle/Basket Shafts 24-25, 34, 38-39
Dissolution Apparatus	Extended Release 8-9, 69, 73, 75, 94, 127	Intrinsic Dissolution Apparatus60, 151
400-DS11, 76-79,	Extended Helease 0-3, 03, 73, 73, 34, 127	In Vitro / In Vivo Correlation
708-DS9, 11, 17-21, 94	F	(IVIVC)172, 175
Apparatus 112-13, 15-25, 32-33,	Fiber Optic Online UV Dissolution	In Vitro Dissolution of Ointments,
36-38, 58, 66, 72, 82-83, 93-94,	System122-123	Creams and Transdermals
141-142, 153, 166, 171, 178	Fiber Optic Probe	Seminar174
Apparatus 212-13, 15-25, 32, 36-38,	Filter	
58, 66, 72, 82-83, 141-142,	Conventional Filter Tip91	J
153, 166, 171, 178	Full Flow Filter91	Japanese Pharmacopeia (JP) 46
Apparatus 3 65-68, 72-73, 82-83, 167, 171	Fitting, Water Bath62	Japanese Sinker Basket46
Apparatus 512-13, 15-23, 55-56,	Float-A-Lyzer Holder37	1
66, 72, 82-83, 171	Floating Dosage Form9	Labcast178
Apparatus 612-13, 15-23, 55-56,	Flow Cell	Legacy Instruments -
66, 72, 82-83, 171	Content Uniformity126-130	Accessories and Parts139
Apparatus 755-56, 65-67, 70-73,	UV,96, 104, 120-121	Luer Lock Type Cannula47-49
76-77, 82-83, 167, 171	Fluted Disk136	Edel Lock Type Gainfald
BIO-DIS 65-68, 94	Food and Drug Administration	M
Paddle Over Disk9, 55	(FDA)5, 8, 13, 42, 165	Manifold17, 19-21, 27-32, 42-44,
Reciprocating Cylinder 9, 65-68,	Franz Cell57, 174	47-49, 97, 102-105, 109-110,
73-74, 94, 151	Fundamentals of Dissolution171	112-116, 147-149
Reciprocating Holder 9, 71-74, 94	G	Manual Sampling17-20, 30-32,
Rotating Basket9		47-49, 94, 147
Rotating Cylinder 9, 20, 54, 94, 151	Gel	MCT (Multicell Transport)96
Rotating Paddle9	Graduated Cylinder162	Media Replacement 76, 91, 112, 154
Dissolution Discussion Group	Н	Mesh 9, 24-25, 32-33, 36-38, 46, 55-56,
(DDG)	Heater/Circulator16-17, 19, 30,	65-68, 73-74, 77-79, 137, 158
Dissolution Exchange	64, 70, 136	Microparticle9
Dissolution Hotline	Height Gauge153	Modified Release 9
Dissolution Method Development and	High Performance Liquid Chromatography	Motorized Sampling Manifold47-49
Validation Seminar	(HPLC)132-133	Multicell Changer97, 123
Dissolution Sampling Station,	Holder	Multicell Transport (MCT)96
Automated	Acrylic Pointed Rod70	Multicell UV Dissolution
Dissolution Workstation Software	Angled Disks70	System94, 97, 120-121
Dosage/dosage form9, 33, 41, 46,	Cuvette123	Multicomponent Analysis 96, 98-99, 101
64, 94, 126, 179	Filter49	Multiplexer97, 115-116, 122-123
Dosage Delivery Module	Float-A-Lyzer25, 32, 36-38,	N
(DDM)16-19,	141-142, 154	NIST98
30-31, 48, 150	Intrinsic60	TVIO190
Drug-eluting Stent (DES)9		

ALPHABETICAL INDEX

Offline UV Dissolution 106-107 Ointment 9, 57, 170 Online UV Dissolution 100 Osmotic Pump 9, 69, 94
P
Paddle Over Disk
Electropolished 25, 34, 39, 142 Mega 25, 34, 39, 142 Mini 25, 34, 39, 142 PEEK 25, 34, 39, 142 PTFE-coated 25, 34, 39, 142 Stainless Steel 25, 34, 39, 142 Storage Rack 33, 38, 58, 142 Verified (with Certificate) 25, 29, 38-39
Paper, Printer
(PVT)
Pharmacopeia
Plastic Disk
Ribbon 152 Thermal 32
Frobe Fiber Optic97, 115-116, 122-123 Temperature17, 19-20, 76-77,84, 87, 138
PTFE Cell
Q OA/OC
R Reciprocating Disk

Replacement Screens
S Sample Tray17, 20, 66, 73, 120, 123 Sample Tubes64, 67-68 Sampling
Autosampling
Seminar Correlating Dissolution and Bioavailability: Understanding IVIVC
Services
Cary 60 Dissolution Software120-121, 123
Cary WinUV Dissolution Software
Stent
T Thickness Gauge

U
UHPLC 132-133
Upgrade21, 30, 122, 145
USP (United States Pharmacopeia)
<1087>
<1704> Semisolid Drug Products 57
General Chapter <724>54
V
Valve28-30, 42, 44, 58, 62, 105, 108-110, 149
Verification Tool
Verticality26-29, 41, 86, 145
Vessels
100 mL26-30, 42, 44, 57, 143, 145
1L26-30, 42, 44, 57, 143, 145
200 mL 28-30, 42, 44, 57, 143
2L
300 mL65-68,
EaseAlign 41, 143, 145
Low actinic - red 16-17, 19, 26-30,
42, 44, 58, 94, 143
TruAlign 28-30, 41-42, 44
TruCenter28-30, 41-42, 44, 144
Verified (with Certificate) 28-30,
42, 44, 143
W. X. Y. Z
Water Bath62, 151
Weight
Wire45

1005-1670	1/18 156	11-1301	121	12-1503	144	12-3200	10
1005-1671			121		37	12-3210	
1005-1672			121		37	12-3215	
1005-1673			121		37	12-3216	
1005-1674			121		37	12-3210	
1005-1687	•		121		37	12-3217	
1005-1688			121		25, 38, 142	12-3219	
1005-1692			123		142	12-3220	
1005-1693			123		25, 36	12-3221	
1005-1694			123		25, 36	12-3222	
1005-1695	.,		123		25, 36	12-3223	
1005-1696			123		36	12-3230	
					36		
1005-1722			123			12-4001	
1005-1729			123 21, 31, 53		36 36	12-4002	
1005-1778					36	12-4015	
1005-1779			148			12-4020	
1005-1780			148		36	12-4021	
1005-1782			145		36	12-4022	
1005-1783			146		36	12-4050	
1005-1784			145		36	12-4055	
1005-1785			146		37	12-4060	
1005-1786			146		37	12-4100	
1005-1787			146		37	12-4101	
1005-1791			145		37	12-4105	
1005-1793			145, 153		37	12-4110	
1005-1808			145, 153		37	12-4111	
1005-1891			150		37	12-4120	
1005-1892			150		37	12-4130	
1005-1893			123		37	12-4140	
1005-1894			84, 87		37	12-4150	
1005-18972			32		37	12-4200	
1005-1898			142		37	12-4200V	
1005-1920			142		46	12-4201	
1005-1921			32, 38		46	12-4209	
1005-1922		12-1352	32, 38		46	12-4210	
1005-1923	30, 157		151		46	12-4211	55
1005-1952	157	12-1360V	151		46	12-4230	55
1005-1953	157		58	12-3062	46	12-4231	55
1005-1954	157	12-1371	55	12-3063	46	12-4232	55
11-1011	123	12-1371V	55	12-3064	46	12-4300	55
11-1012	123	12-1372	55	12-3065	46	12-4310	55
11-1014	123	12-1450	29, 42, 44	12-3066	46	12-4320	55
11-1125	123	12-1451	29, 42, 44	12-3067	46	12-4330	55
11-1141	123	12-1452	42	12-3068	46	12-4400	55
11-1226	121	12-1501	29, 42	12-3070	46	12-4410	55
11-1300	121	12-1502	143	12-3072	46	12-5000	143-144

PART NUMBER INDEX

12-5010V	12-5000\/	1/13_1//	12-6062	149	12-7335	55, 61	1/1_3603	25, 38
12-8010V								•
12.5033								
12-5034								
12-5035								
12-5035V								•
12-5039								
12-5039V								
12-5040								
12-5041								
12-5050								
12-5051								
12-5055 143 12-6326 150 12-9998 159 17-1340 32 12-5070 143 12-6327 150 13-0010 29, 42 17-1341 32, 154 12-5070 143 12-6328 150 13-0020 143 17-1345 32 12-5075 143 12-6329 150 13-0020 144 17-1340 32, 154 12-5080 143 12-6330 150 13-3589 142 17-1400 154 12-5120 144 12-6350 150 13-3590 142 17-1400 164 12-5120V 144 12-6353 150 13-3591 142 17-3100 148 12-5120V 144 12-6358 150 13-3591 142 17-3100 148 12-5146 28, 42 12-6370 31, 53 13-3594 39, 142 17-3107 148 12-5146 28, 42 12-6370 31, 53 13-3596 39, 142 17-3151 32				•				
12-5070 143 12-6327 150 13-0010 29, 42 17-1341 32, 154 12-5070V 143 12-6328 150 13-0020 143 17-1345 32 12-5075 143 12-6329 150 13-0030 144 17-1351 32, 154 12-5080 143 12-6320 150 13-3589 142 17-1400 154 12-5120 144 12-6350 150 13-3591 142 17-1500 154 12-5120V 144 12-6353 150 13-3591 142 17-3100 148 12-5120 144 12-6353 150 13-3593 142 17-3102 148 12-5130 144 12-6368 29, 42, 44, 58 13-3594 39, 142 17-3116 148 12-5146 28, 42 12-6388 29, 42, 44, 58 13-3597 39, 142 17-3150 49, 147 12-5148 28, 42 12-7200 153 13-3597 39, 142 17								
12-5070V. 143 12-6328 150 13-0020 143 17-1345 32 12-5075 143 12-6329 150 13-030. 144 17-1351 32, 154 12-5080 143 12-6350 150 13-3589 142 17-1400 154 12-5120 144 12-6350 150 13-3590 142 17-1500 154 12-5120 144 12-6352 150 13-3590 142 17-3100 148 12-5125 144 12-6353 150 13-3593 142 17-3102 148 12-5130 144 12-6358 150 13-3594 39, 142 17-3107 148 12-5145 28, 42 12-6370 31, 53 13-3595 39, 142 17-3116 148 12-5146 28, 42 12-7200 153 13-3597 39, 142 17-3156 32, 49 12-5148 28, 42 12-7200 153 13-3599 39, 142 17-300 <t< td=""><td></td><td></td><td></td><td></td><td></td><td></td><td></td><td></td></t<>								
12-5075 .143 12-6329 .150 13-0030 .144 17-1351 .32, 154 12-5080 .143 12-6330 .150 13-3589 .142 17-1400 .154 12-5120V .144 12-6352 .150 13-3590 .142 17-1500 .148 12-5120V .144 12-6352 .150 13-3591 .142 17-3100 .148 12-5120 .144 12-6358 .150 13-3591 .142 17-3102 .148 12-5130 .144 12-6358 .150 13-3594 .39, 142 17-3107 .148 12-5146 .28, 42 12-6368 .29, 42, 44, 58 13-3595 .39, 142 17-3160 .49 12-5146 .28, 42 12-7200 .153 13-3596 .39, 142 17-3150 .49, 147 12-5149 .28, 42 12-7200 .153 13-3598 .39, 142 17-3150 .24, 99 12-5149 .28, 42 12-7200 .153 13-3599								
12-5080 143 12-6330 150 13-3589 142 17-1400 154 12-5120 144 12-6350 150 13-3590 142 17-1500 154 12-5120 144 12-6352 150 13-3591 142 17-3100 148 12-5125 144 12-6358 150 13-3593 142 17-3107 148 12-5130 144 12-6368 150 13-3594 39, 142 17-3107 148 12-5145 28, 42 12-6368 29, 42, 44, 58 13-3595 39, 142 17-3116 148 12-5146 28, 42 12-6370 31, 53 13-3596 39, 142 17-3150 49, 147 12-5149 28, 42 12-7200 153 13-3597 39, 142 17-3150 49, 147 12-5149 28, 42 12-7220 153 13-3599 39, 142 17-3300 147 12-5149 28, 42 12-7220 153 31-3599 39, 142 <								
12-5120 144 12-6350 150 13-3590 142 17-1500 154 12-5120V 144 12-6352 150 13-3591 142 17-3100 148 12-5125 144 12-6358 150 13-3593 142 17-3107 148 12-5130 144 12-6358 150 13-3594 39, 142 17-3107 148 12-5145 28, 42 12-6368 29, 42, 44, 58 13-3595 39, 142 17-3116 148 12-5146 28, 42 12-6370 31, 53 13-3596 39, 142 17-3150 49, 147 12-5147 28-29, 42 12-7200 153 13-3598 39, 142 17-3150 49, 147 12-5149 28, 42 12-7210 153 13-3599 39, 142 17-3150 32, 49 12-5149 28, 42 12-7220 153 13-3599 39, 142 17-3305 147 12-5152 28, 42 12-7233 61 13-3600 39, 142 </td <td></td> <td></td> <td></td> <td></td> <td></td> <td></td> <td></td> <td>•</td>								•
12-5120V 144 12-6352 150 13-3591 142 17-3100 148 12-5125 144 12-6353 150 13-3593 142 17-3102 148 12-5130 144 12-6358 150 13-3594 39, 142 17-3107 148 12-5145 28, 42 12-6368 29, 42, 44, 58 13-3595 39, 142 17-3116 148 12-5146 28, 42 12-6370 31, 53 13-3597 39, 142 17-3150 49, 147 12-5147 28-29, 42 12-7200 153 13-3597 39, 142 17-3151 32, 49 12-5148 28, 42 12-7210 153 13-3598 39, 142 17-3152 32, 49 12-5149 28, 42 12-7220 153 13-3599 39, 142 17-3300 147 12-5152 28, 42 12-7220 61 13-3600 39, 142 17-3306 147 12-5152 28, 42 12-7240 61 13-3601 39,								
12-5125 144 12-6353 150 13-3593 142 17-3102 148 12-5130 144 12-6358 150 13-3594 39, 142 17-3107 148 12-5145 28, 42 12-6368 29, 42, 44, 58 13-3595 39, 142 17-3116 148 12-5146 28, 42 12-6370 31, 53 13-3596 39, 142 17-3150 49, 147 12-5147 28-29, 42 12-7200 153 13-3597 39, 142 17-3151 32, 49 12-5148 28, 42 12-7210 153 13-3598 39, 142 17-3152 32, 49 12-5149 28, 42 12-7220 153 13-3599 39, 142 17-3305 147 12-5149 28, 42 12-7220 61 13-3600 39, 142 17-3306 147 12-5152 28, 42 12-7240 61 13-3601 39, 142 17-3306 147 12-5152 28, 42 12-7250 61 13-3604 <td< td=""><td></td><td></td><td></td><td></td><td></td><td></td><td></td><td></td></td<>								
12-5130. 144 12-6358. 150 13-3594 39, 142 17-3107. 148 12-5145. 28, 42 12-6368. 29, 42, 44, 58 13-3595. 39, 142 17-3116. 148 12-5146. 28, 42 12-6370. 31, 53 13-3596. 39, 142 17-3150. 49, 147 12-5147. 28-29, 42 12-7200. 153 13-3597. 39, 142 17-3151. 32, 49 12-5148. 28, 42 12-7210. 153 13-3599. 39, 142 17-3152. 32, 49 12-5149. 28, 42 12-7220. 153 13-3599. 39, 142 17-3300. 147 12-5149. 28, 42 12-7220. 61 13-3600. 39, 142 17-3305. 147 12-5152. 28, 42 12-7240. 61 13-3601. 39, 142 17-3306. 147 12-5152. 28, 42 12-7250. 61 13-3604. 25, 38 17-3307. 147 12-5153. 28, 42 12-7260. 61								
12-5145. 28, 42 12-6368 29, 42, 44, 58 13-3595 39, 142 17-3116 148 12-5146 28, 42 12-6370 31, 53 13-3596 39, 142 17-3150 49, 147 12-5147. 28-29, 42 12-7200 153 13-3597 39, 142 17-3151 32, 49 12-5148 28, 42 12-7210 153 13-3598 39, 142 17-3300 147 12-5149 28, 42 12-7220 153 13-3599 39, 142 17-3300 147 12-5149V. 28, 42 12-7230 61 13-3600 39, 142 17-3306 147 12-5152V. 28, 42 12-7240 61 13-3601 39, 142 17-3306 147 12-5152V. 28, 42 12-7250 61 13-3604 25, 38 17-3307 147 12-5152V. 28, 42 12-7250V 61 13-3606 25, 38 17-3311 147 12-5152V. 28, 42 12-7260V 61 13-3606								
12-5146 28, 42 12-6370 31, 53 13-3596 39, 142 17-3150 49, 147 12-5147 28-29, 42 12-7200 153 13-3597 39, 142 17-3151 32, 49 12-5148 28, 42 12-7210 153 13-3598 39, 142 17-3152 32, 49 12-5149 28, 42 12-7220 153 13-3599 39, 142 17-3300 147 12-5149V 28, 42 12-7220 61 13-3600 39, 142 17-3305 147 12-5152 28, 42 12-7240 61 13-3601 39, 142 17-3306 147 12-5152 28, 42 12-7250 61 13-3604 25, 38 17-3307 147 12-5153 28, 42 12-7250 61 13-3606 25, 38 17-3309 147 12-5153 28, 42 12-7260 61 13-3606 25, 38 17-3311 147 12-5157 28, 42 12-7270 61 13-3607 25, 3						•		
12-5147 28-29, 42 12-7200 153 13-3597 39, 142 17-3151 32, 49 12-5148 28, 42 12-7210 153 13-3598 39, 142 17-3152 32, 49 12-5149 28, 42 12-7220 153 13-3599 39, 142 17-3300 147 12-5149V 28, 42 12-7230 61 13-3600 39, 142 17-3305 147 12-5152 28, 42 12-7240 61 13-3601 39, 142 17-3306 147 12-5152V 28, 42 12-7250 61 13-3604 25, 38 17-3307 147 12-5153 28, 42 12-7260 61 13-3606 25, 38 17-3319 147 12-5154 28, 42 12-7260 61 13-3606 25, 38 17-3312 147 12-5157 28, 42 12-7270 61 13-3607 25, 38 17-3312 147 12-5158V 28, 42 12-7280 61 13-3612 38						•		
12-5148 28, 42 12-7210 153 13-3598 39, 142 17-3152 32, 49 12-5149 28, 42 12-7220 153 13-3599 39, 142 17-3300 147 12-5149V 28, 42 12-7230 61 13-3600 39, 142 17-3305 147 12-5152 28, 42 12-7240 61 13-3601 39, 142 17-3306 147 12-5152V 28, 42 12-7250 61 13-3604 25, 38 17-3307 147 12-5153 28, 42 12-7250V 61 13-3605 25, 38 17-3309 147 12-5153 28, 42 12-7260V 61 13-3606 25, 38 17-3311 147 12-5154 28, 42 12-7260V 61 13-3607 25, 38 17-3312 147 12-5157 28, 42 12-7270V 61 13-3608 25, 29, 38, 58 17-3313 147 12-5158V 28, 42 12-7270V 61 13-3612 38				,				
12-5149 28, 42 12-7220 153 13-3599 39, 142 17-3300 147 12-5149V 28, 42 12-7230 61 13-3600 39, 142 17-3305 147 12-5152 28, 42 12-7240 61 13-3601 39, 142 17-3306 147 12-5152V 28, 42 12-7250 61 13-3604 25, 38 17-3307 147 12-5153 28, 42 12-7250V 61 13-3605 25, 38 17-3309 147 12-5153V 28, 42 12-7260V 61 13-3606 25, 38 17-3311 147 12-5154 28, 42 12-7260V 61 13-3607 25, 38 17-3312 147 12-5157 28, 42 12-7270V 61 13-3608 25, 29, 38, 58 17-3313 147 12-5158V 28, 42 12-7270V 61 13-3612 38 17-3314 147 12-5158V 28, 42 12-7280V 61 13-3614 38						,		
12-5149V 28, 42 12-7230 61 13-3600 39, 142 17-3305 147 12-5152 28, 42 12-7240 61 13-3601 39, 142 17-3306 147 12-5152V 28, 42 12-7250 61 13-3604 25, 38 17-3307 147 12-5153 28, 42 12-7250V 61 13-3605 25, 38 17-3309 147 12-5153V 28, 42 12-7260 61 13-3606 25, 38 17-3311 147 12-5154 28, 42 12-7260V 61 13-3607 25, 38 17-3312 147 12-5157 28, 42 12-7270V 61 13-3608 25, 29, 38, 58 17-3313 147 12-5158V 28, 42 12-7270V 61 13-3612 38 17-3314 147 12-5158V 28, 42 12-7280V 61 13-3614 38 17-3317 147 12-5159 28, 42 12-7300V 61 13-3620 36, 141		•						,
12-5152 28, 42 12-7240 61 13-3601 39, 142 17-3306 147 12-5152V 28, 42 12-7250 61 13-3604 25, 38 17-3307 147 12-5153 28, 42 12-7250V 61 13-3605 25, 38 17-3309 147 12-5153V 28, 42 12-7260 61 13-3606 25, 38 17-3311 147 12-5154 28, 42 12-7260V 61 13-3607 25, 38 17-3312 147 12-5157 28, 42 12-7270V 61 13-3608 25, 29, 38, 58 17-3313 147 12-5158V 28, 42 12-7270V 61 13-3612 38 17-3314 147 12-5158V 28, 42 12-7280V 61 13-3612 38 17-3317 147 12-5158V 28, 42 12-7280V 61 13-3615 141 17-3320 147 12-5159 28, 42 12-7300 61 13-3620 36, 141 17-3330 48 12-5170 28, 42, 58 12-7300V 61		•						
12-5152V 28, 42 12-7250 61 13-3604 25, 38 17-3307 147 12-5153 28, 42 12-7250V 61 13-3605 25, 38 17-3309 147 12-5153V 28, 42 12-7260V 61 13-3606 25, 38 17-3311 147 12-5154 28, 42 12-7260V 61 13-3607 25, 38 17-3312 147 12-5157 28, 42 12-7270V 61 13-3608 25, 29, 38, 58 17-3313 147 12-5157V 28, 42 12-7270V 61 13-3612 38 17-3313 147 12-5158V 28, 42 12-7280V 61 13-3614 38 17-3317 147 12-5158V 28, 42 12-7280V 61 13-3615 141 17-3320 147 12-5159 28, 42 12-7300V 61 13-3620 36, 141 17-3330 48 12-5170 28, 42, 58 12-7300V 61 13-3622 36, 141		•	12-7230	61		•	17-3305	147
12-5153 28, 42 12-7250V 61 13-3605 25, 38 17-3309 147 12-5153V 28, 42 12-7260 61 13-3606 25, 38 17-3311 147 12-5154 28, 42 12-7260V 61 13-3607 25, 38 17-3312 147 12-5157 28, 42 12-7270 61 13-3608 25, 29, 38, 58 17-3313 147 12-5157V 28, 42 12-7270V 61 13-3612 38 17-3314 147 12-5158 28, 42 12-7280 61 13-3614 38 17-3317 147 12-5158V 28, 42 12-7280V 61 13-3615 141 17-3320 147 12-5159 28, 42 12-7300 61 13-3620 36, 141 17-3330 48 12-5170 28, 42, 58 12-7300V 61 13-3621 36, 141 17-3000 51 12-5200V 143 12-7301V 61 13-3622 36, 141 <td< td=""><td></td><td></td><td></td><td></td><td></td><td></td><td></td><td></td></td<>								
12-5153V .28, 42 12-7260 .61 13-3606 .25, 38 17-3311 .147 12-5154 .28, 42 12-7260V .61 13-3607 .25, 38 17-3312 .147 12-5157 .28, 42 12-7270 .61 13-3608 .25, 29, 38, 58 17-3313 .147 12-5158V .28, 42 12-7270V .61 13-3612 .38 17-3314 .147 12-5158 .28, 42 12-7280 .61 13-3614 .38 17-3317 .147 12-5158V .28, 42 12-7280V .61 13-3615 .141 17-3320 .147 12-5159 .28, 42 12-7300 .61 13-3620 .36, 141 17-3330 .48 12-5170 .28, 42, 58 12-7300V .61 13-3621 .36, 141 17-3335 .48 12-5200V .143 12-7301V .61 13-3622 .36, 141 17-4000 .51 12-5500 .143 12-7310V .61 13-3630 .36, 141 17-4001 .51 12-5500V .143 12-731	12-5152V	28, 42	12-7250	61				
12-5154 28, 42 12-7260V 61 13-3607 25, 38 17-3312 147 12-5157 28, 42 12-7270 61 13-3608 25, 29, 38, 58 17-3313 147 12-5157V 28, 42 12-7270V 61 13-3612 38 17-3314 147 12-5158 28, 42 12-7280 61 13-3614 38 17-3317 147 12-5158V 28, 42 12-7280V 61 13-3615 141 17-3320 147 12-5159 28, 42 12-7300 61 13-3620 36, 141 17-3330 48 12-5170 28, 42, 58 12-7300V 61 13-3621 36, 141 17-3335 48 12-5200 143 12-7300V 61 13-3622 36, 141 17-4000 51 12-5200V 143 12-7301V 61 13-3629 36, 141 17-4001 51 12-5500 143 12-7310V 153 13-3630 36, 141 17-4001 51 12-5500V 143 12-7310V 153 13-363	12-5153	28, 42						
12-5157 28, 42 12-7270 61 13-3608 25, 29, 38, 58 17-3313 147 12-5157V 28, 42 12-7270V 61 13-3612 38 17-3314 147 12-5158 28, 42 12-7280 61 13-3614 38 17-3317 147 12-5158V 28, 42 12-7280V 61 13-3615 141 17-3320 147 12-5159 28, 42 12-7300 61 13-3620 36, 141 17-3330 48 12-5170 28, 42, 58 12-7300V 61 13-3621 36, 141 17-3335 48 12-5200 143 12-7301 61 13-3622 36, 141 17-4000 51 12-5200V 143 12-7301V 61 13-3629 36, 141 17-4001 51 12-5500 143 12-7310 153 13-3630 36, 141 17-4001 51 12-5500V 143 12-7310V 153 13-3632 25, 38 17-4004 51 12-5500S 143 12-7325 61 13-3634	12-5153V	28, 42				•	17-3311	147
12-5157V .28, 42 12-7270V 61 13-3612 .38 17-3314 .147 12-5158 .28, 42 12-7280 61 13-3614 .38 17-3317 .147 12-5158V .28, 42 12-7280V .61 13-3615 .141 17-3320 .147 12-5159 .28, 42 12-7300 .61 13-3620 .36, 141 17-3330 .48 12-5170 .28, 42, 58 12-7300V .61 13-3621 .36, 141 17-3335 .48 12-5200 .143 12-7301 .61 13-3622 .36, 141 17-4000 .51 12-5200V .143 12-7301V .61 13-3629 .36, 141 17-4001 .51 12-5500V .143 12-7310V .61 13-3630 .36, 141 17-4003 .51 12-5505 .143 12-7325 .61 13-3634 .25, 38 17-4004 .51 12-6050 .149 12-7330 .61 13-3636 .25, 38 17-4010 .51	12-5154	28, 42	12-7260V	61			17-3312	147
12-5158 28, 42 12-7280 61 13-3614 38 17-3317 147 12-5158V 28, 42 12-7280V 61 13-3615 141 17-3320 147 12-5159 28, 42 12-7300 61 13-3620 36, 141 17-3330 48 12-5170 28, 42, 58 12-7300V 61 13-3621 36, 141 17-3335 48 12-5200 143 12-7301 61 13-3622 36, 141 17-4000 51 12-5200V 143 12-7301V 61 13-3629 36, 141 17-4001 51 12-5500 143 12-7310 153 13-3630 36, 141 17-4003 51 12-5500V 143 12-7310V 153 13-3632 25, 38 17-4004 51 12-5505 143 12-7325 61 13-3634 25, 38 17-4005 51 12-6050 149 12-7330 61 13-3636 25, 38 17-4010 51	12-5157	28, 42	12-7270	61	13-3608	25, 29, 38, 58	17-3313	147
12-5158V 28, 42 12-7280V 61 13-3615 141 17-3320 147 12-5159 28, 42 12-7300 61 13-3620 36, 141 17-3330 48 12-5170 28, 42, 58 12-7300V 61 13-3621 36, 141 17-3335 48 12-5200 143 12-7301 61 13-3622 36, 141 17-4000 51 12-5200V 143 12-7301V 61 13-3629 36, 141 17-4001 51 12-5500 143 12-7310 153 13-3630 36, 141 17-4003 51 12-5500V 143 12-7310V 153 13-3632 25, 38 17-4004 51 12-5505 143 12-7325 61 13-3634 25, 38 17-4005 51 12-6050 149 12-7330 61 13-3636 25, 38 17-4010 51	12-5157V	28, 42	12-7270V	61	13-3612	38	17-3314	147
12-5159 28, 42 12-7300 61 13-3620 36, 141 17-3330 48 12-5170 28, 42, 58 12-7300V 61 13-3621 36, 141 17-3335 48 12-5200 143 12-7301 61 13-3622 36, 141 17-4000 51 12-5200V 143 12-7301V 61 13-3629 36, 141 17-4001 51 12-5500 143 12-7310 153 13-3630 36, 141 17-4003 51 12-5500V 143 12-7310V 153 13-3632 25, 38 17-4004 51 12-5505 143 12-7325 61 13-3634 25, 38 17-4005 51 12-6050 149 12-7330 61 13-3636 25, 38 17-4010 51	12-5158	28, 42	12-7280	61	13-3614	38	17-3317	147
12-5170 28, 42, 58 12-7300V 61 13-3621 36, 141 17-3335 48 12-5200 143 12-7301 61 13-3622 36, 141 17-4000 51 12-5200V 143 12-7301V 61 13-3629 36, 141 17-4001 51 12-5500 143 12-7310 153 13-3630 36, 141 17-4003 51 12-5500V 143 12-7310V 153 13-3632 25, 38 17-4004 51 12-5505 143 12-7325 61 13-3634 25, 38 17-4005 51 12-6050 149 12-7330 61 13-3636 25, 38 17-4010 51	12-5158V	28, 42	12-7280V	61	13-3615	141	17-3320	147
12-5200 143 12-7301 61 13-3622 36, 141 17-4000 51 12-5200V 143 12-7301V 61 13-3629 36, 141 17-4001 51 12-5500 143 12-7310 153 13-3630 36, 141 17-4003 51 12-5500V 143 12-7310V 153 13-3632 25, 38 17-4004 51 12-5505 143 12-7325 61 13-3634 25, 38 17-4005 51 12-6050 149 12-7330 61 13-3636 25, 38 17-4010 51	12-5159	28, 42	12-7300	61	13-3620	36, 141	17-3330	48
12-5200V 143 12-7301V 61 13-3629 36, 141 17-4001 51 12-5500 143 12-7310 153 13-3630 36, 141 17-4003 51 12-5500V 143 12-7310V 153 13-3632 25, 38 17-4004 51 12-5505 143 12-7325 61 13-3634 25, 38 17-4005 51 12-6050 149 12-7330 61 13-3636 25, 38 17-4010 51	12-5170	28, 42, 58	12-7300V	61	13-3621	36, 141	17-3335	48
12-5500 143 12-7310 153 13-3630 36, 141 17-4003 51 12-5500V 143 12-7310V 153 13-3632 25, 38 17-4004 51 12-5505 143 12-7325 61 13-3634 25, 38 17-4005 51 12-6050 149 12-7330 61 13-3636 25, 38 17-4010 51	12-5200	143	12-7301	61	13-3622	36, 141	17-4000	51
12-5500V 143 12-7310V 153 13-3632 25, 38 17-4004 51 12-5505 143 12-7325 61 13-3634 25, 38 17-4005 51 12-6050 149 12-7330 61 13-3636 25, 38 17-4010 51	12-5200V	143	12-7301V	61	13-3629	36, 141	17-4001	51
12-5500V 143 12-7310V 153 13-3632 25, 38 17-4004 51 12-5505 143 12-7325 61 13-3634 25, 38 17-4005 51 12-6050 149 12-7330 61 13-3636 25, 38 17-4010 51	12-5500	143	12-7310	153	13-3630	36, 141	17-4003	51
12-5505 143 12-7325 61 13-3634 25, 38 17-4005 51 12-6050 149 12-7330 61 13-3636 25, 38 17-4010 51	12-5500V	143	12-7310V	153			17-4004	51
12-6050	12-5505	143	12-7325	61			17-4005	51
	12-6050	149	12-7330	61			17-4010	51
	12-6060	149	12-7330V	61	14-3602	25, 38	17-4011	51

17-4015 51	27-2007	68	27-8035	73	33-9049	79
17-402051	27-2010	68	27-8036	73	33-9050	79
17-4021 51	27-2015	68	27-8600	73	33-9051	79
17-402551	27-2099	68	27-8620	73	33-9052	79
17-404051	27-2100	68	27-8621	73	33-9053	
17-404551	27-2103		27-8622	73	37-0200	138
17-405051	27-2105	68	3081-0004	51	37-1040	138
17-405551	27-2110	68	3090-0159	149	37-2100	138
17-410051	27-2115	68	3090-0160	149	37-2105	138
17-411051	27-2120		32-0110	158	37-2110	138
17-412051	27-2125	68	32-0120	158	37-2200	138
17-500193, 155	27-2200	68	32-1101	158	37-2205	138
17-502093, 155	27-2205	68	32-1105	158	37-2210	138
17-503078, 155			32-1121	158	37-3001	137
17-5035155		68	32-1125	158	37-3001V	137
17-5040155		68	32-1205	158	37-3010	
17-5100154			32-1225		37-3020	
17-6000155, 157	27-2310		32-1300		37-3030	
17-6005155, 157	27-2315		32-1301	158	37-3030V	
17-6010155, 157	27-2320		32-1302		37-3040	
17-6050154			32-1305	158	37-3050	
17-6070154	27-2401	68	32-5001	158	37-4000	138
17-6200155			32-5021	158	37-4000V	
17-6210 155		73	32-5030	158	37-4010	
27-010073			32-5521	158	37-4020	
27-010173			32-5530	158	37-4100	
27-010273	27-5010	67	33-0105	78	37-4110	138
27-010373		67	33-0505	78	37-4120	138
27-010473	27-5110	67	33-9000	78	37-5000	138
27-010573	27-5120	67	33-9001	78	37-5000V	138
27-010673	27-5130	73	33-9002	78	37-5005	138
27-0107 73	27-5135	73	33-9005	78	37-5010	138
27-010873	27-5160	73	33-9006	78	37-5200	138
27-010973	27-6000	67	33-9007	78	37-5305	138
27-0126 67, 73	27-6005	67	33-9009	78	37-5305V	138
27-0127 67, 73	27-6010	67	33-9010	78	37-9000	138
27-100067	27-6100	65	33-9012	79	42-0120	159
27-101067	27-6105	65	33-9013	78	42-0250	159
27-102067	27-6201	65	33-9022	79	42-0300	159
27-103067	27-6203	65	33-9025	79	42-0355	159
27-105067	27-6205	65	33-9029	79	42-1000	160
27-150067	27-8005	73	33-9041	79	42-1005	
27-151067	27-8010	73	33-9042		42-1010	160
27-152067	27-8015	73	33-9046	79	42-1015	159-160
27-200068	27-8020	73	33-9047		42-1020	159-160
27-200568	27-8025	73	33-9048	79	42-1025	

PART NUMBER INDEX

42-1030 159-160 52-2010	108
	94, 108
	#205109
	94, 120
	#105120
	#110 120
	#120120
	#125120
	#126120
	#127120
	#140120
	#145120
	#200120
	#200 120 #205120
	#205 120 #210 120
	#211120
	#212120
	#213120
	#300 120
	#301120
	#302120
	#303120
	#304 120
	#305120
	#44K 121
	#44L121
	#880 121
	#881121
	#900 121
	#920 121
	122
	#105122
	#110 122
	#120122
	#125122
	#126122
	#127 122
	#140122
52-1010	#145122
	#300122
52-1030	#301122
	#302122
52-1050	#303122
52-1060	#304122
52-1070	#44K122
52-1080	#44L122

G7927A #880	100	G7972A #128	71	G7978A #122	70	K1001-011952	1 21 40
G7927A #880 G7927A #900		G7972A #120		G7978A #123		K1001-011952	
G7927A #900 G7927A #920		G7972A #129		G7978A #124		K1001-01190	
G792xA#44K		G7972A #130		G7978A #125		K1001-01202	
G792xA#44K		G7972A #131		G7978A #126		K1001-01203 K1001-01204	
G792xA#44L		G7972A #132		G7978A #120		K1001-01204 K1002-00437	
		G7972A #133 G7972A #134		G7978A #127 G7978A #128			
G792xA#890				G7978A #128 G7978A #129		K1002-00477	
G792xA#900		G7972A #44K				K1002-02045	
G7930A		G7972A #44L		G7978A #130		K1005-01568	
G7930A #210		G7973A #120		G7978A #131		K1005-02019	
G7930A #211		G7975A		G7978A #132		K1005-02024	
G7930A #212		G7975A #105		G7978A #133		K1005-02066	
G7930A #213		G7975A #110		G7978A #134		K1005-05160	
G7930A #220		G7975A #120		G7978A #150		K1005-05212	
G7930A #44K		G7975A #121		G7978A #210		K1005-05218	
G7930A #44L		G7975A #122		G7978A #211		K1005-05225	
G7930A #880		G7975A #123		G7978A #212		K1200-00855	
G7931A		G7975A #124		G7978A #213		K1400-00210	
G7962A		G7975A #125		G7978A #220		K4040-00495	
G7962A #110		G7975A #126		G7978A #44K		K5075-00871	
G7962A #111		G7975A #127		G7978A #44L		SYS-DI-400 R26H091	
G7962A #112		G7975A #128		G7978A #880		SYS-DI-400 R26J091	
G7962A #113		G7975A #129		G7980AA		SYS-DI-400 R26N091	
G7962A #114		G7975A #130		G7980AA #100		SYS-DI-708 R26H091	
G7962A #115		G7975A #131		G7980AA #105		SYS-DI-708 R26J091	
G7962A #116		G7975A #44K		G7980AA #44K		SYS-DI-708 R26M091	167
G7962A #880		G7975A #44L		G7980AA #44L		SYS-DI-708 R26N091	167
G7970A		G7977A		G7980AA #650		SYS-DI-708 R26P091	
G7970A #100		G7977A #100		G7986A		SYS-DI-708 R26T091	
G7970A #105		G7977A #105		G7986A #100		SYS-DI-708 R26U091	167
G7970A #110	65	G7977A #110		G7986A #101		SYS-DI-APP7 R26J091.	167
G7970A #115		G7977A #115	66	G7988A		SYS-DI-APP7 R26N091	167
G7970A #44K	65	G7977A #150	66	G7988A#100	22	SYS-DI-BIO R26J091	167
G7970A #44L	65	G7977A #210	66	G7988A#120		SYS-DI-BIO R26N091	167
G7972A	71	G7977A #211	66	G7988A#44K	22	SYS-SW-CS-E R26J091	168
G7972A #100	71	G7977A #212	66	G7988A#44L	22	SYS-SW-CS-E R26N091	168
G7972A #105	71	G7977A #213	66	G9261AA	121	SYS-SW-CS R26J091	168
G7972A #110	71	G7977A #220	66	G9262AA	122	SYS-SW-CS R26N091	168
G7972A #115	71	G7977A #44K	66	G9263AA	78	SYS-UV-60 R26H091	168
G7972A #120	71	G7977A #44L	66	G9264AA	84	SYS-UV-60 R26J091	168
G7972A #121	71	G7977A #880	66	K1001-01172	21, 30	SYS-UV-60 R26N091	168
G7972A #123	71	G7978A	72, 94	K1001-01176	21, 30	SYS-UV-VIS R26H091	168
G7972A #124	71	G7978A #100	72	K1001-01184	21, 30	SYS-UV-VIS R26J091	168
G7972A #125	71	G7978A #105	72	K1001-01188	21, 30	SYS-UV-VIS R26N091	168
G7972A #126	71	G7978A #110	72	K1001-01193			
G7972A #127		G7978A #121	72	K1001-01194	21, 31, 48		

PRACTICAL SOLUTIONS NEWSLETTER

REGULATORY UPDATES, WORKFLOW INNOVATIONS, AND PRACTICAL ADVICE





Whether you are new to the pharmaceutical industry or a seasoned veteran, keeping up with dissolution methodology can be a challenge. Agilent makes it easy with our PRACTICAL SOLUTIONS NEWSLETTER, which delivers comprehensive content, straight to your e-mail inbox every quarter. Subscribe at:

www.agilent.com/en-us/promotions/practical-solutions

Learn more

www.agilent.com/lifesciences/dissolution

Buy online

www.chem.agilent.com/store

Find an Agilent customer center in your country

www.agilent.com/chem/contactus

U.S. and Canada

1-800-227-9770 agilent_inquiries@agilent.com

Europe

info_agilent@agilent.com

Asia Pacific

inquiry lsca@agilent.com

This information is subject to change without notice.

© Agilent Technologies, Inc. 2011-2017 5991-7981EN







+33 4 70 03 88 55



+33 4 70 03 73 09

















