

CONNECT AND PROTECT

Do you want nVent CADDY with that?

A Quick Reference Guide for Building Your Order



Do you want nVent CADDY with that?

A QUICK REFERENCE GUIDE FOR BUILDING YOUR ORDER


nVent CADDY is making your job easier than ever! Just refer to this handy guide during the order process to ensure you have the appropriate corresponding nVent CADDY products to help complete your order.

In addition to highly innovative designs, nVent CADDY products are recognized for their time-saving and cost-effective features. These state-of-the-art products are considered standard hardware and accessories in most fastening applications.

















4BRT32



DO YOU HAVE THE NECESSARY PRODUCTS TO SUPPORT LOW-VOLTAGE OR HIGH-PERFORMANCE CABLES?

CATXXHP

PKM



DO YOU HAVE THE PRODUCTS TO PROTECT CABLE WITHIN WOOD OR METAL STUDS?



Continuous Support

nVent CADDY WBT

WBTDxWS

Performance Cable Tray

PSF10C

CS812 & CS812D


HOW WILL YOU SUPPORT THE CONDUIT?

Roof Deck nVent CADDY Pyramid nVent CADDY Pyramid











HOW WILL THE MC/AC CABLE BE ATTACHED?

Wall

Support Bracket MCS50 & MCS100 & MCS101 (supports up to 9 runs of cable)



MC/AC Cable Support with Nail Gun Bracket MCS100GBSF



Cable Hanger ΚX

Cable Support from Drop Wire PCS1



Cable Hanger WMX3 & WMX6 (up to 6 runs of cable)



Cable Support CER4



Cable Support CJ6



Snap-In Support MAC2



"Push-On" Cable Support 449

HOW WILL THE ELECTRICAL BOXES BE SUPPORTED?

T-Grid

T-Grid Box Hanger 512HD

Fixture Mount Stabilizer Clip FMSBC1



Telescoping Ceiling Bracket **TCB**



Floor Mount Box Support FMBS1824 & A1FF1G





Mounting Bracket **TEB23 &** A1SF1G

Mounting Bracket C23

Screw Gun **Box Brackets** TSGB1624 & TSGB1624S

Glider Electrical Box Attachment TSGLDR2



Heavy Duty Rigid Box Support RBS16HD & RBS24HD


Heavy Duty Telescoping Bracket and Mounting Plates TB1624HD, **TB45P, TB45PK**


Snap-to-Stud Bracket STS2346





ARE YOU HANGING BASKET TRAY, PLEXIGLASS, WIRELESS ACCESS POINT OR LIGHT FIXTURES?







DO YOU HAVE THE NECESSARY SUPPORTS FOR LAY-IN LIGHT FIXTURES?







DO YOU HAVE THE NECESSARY PRODUCTS TO SUPPORT SECURITY CAMERAS?





DO YOU HAVE PRODUCTS TO MOUNT KEYPADS, ALARMS, SIGNS, ETC.?

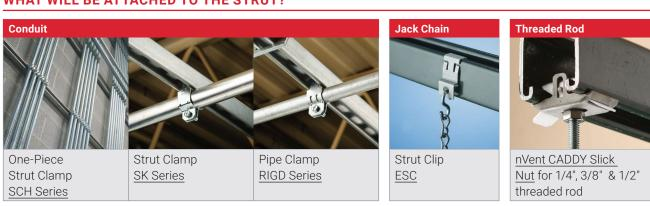




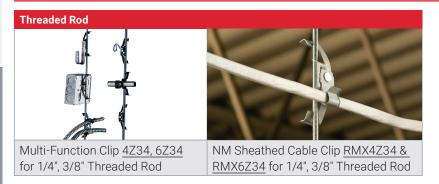
HOW ARE YOU INSTALLING STRUT?



WHAT WILL BE ATTACHED TO THE STRUT?



TO WHAT SIZE THREADED ROD ARE YOU ATTACHING YOUR FASTENER?



HOW WILL YOU HANG THREADED ROD?



Multi-Flange Rod Hanger PHSW4 for 1/4" Rod and the PH6 for 3/8" Rod (swivels available for sloped ceilings)



nVent CADDY Beam Clamp SBC037 Rod Lock Beam Clamp



nVent CADDY Rod Lock Bar Joist Hanger and Truss-T Hangers CTH037TC & CTH037BC



nVent CADDY nVent CADDY Rod Lock Slick Nut Channel Nut

Warning nVent products shall be installed and used only as indicated in nVent's product instruction sheets and training materials. Instruction sheets are available at www.erico.com and from your nVent customer service representative. Improper installation, misuse, misapplication or other failure to completely follow nVent's instructions and warnings may cause product malfunction, property damage, serious bodily injury and death and/or void your warranty. Warranty and Limitation of Liability details can be found here: https://www.nVent.com/us/en/terms/erico-na



CADDY ERICO HOFFMAN RAYCHEM SCHROFF TRACER

