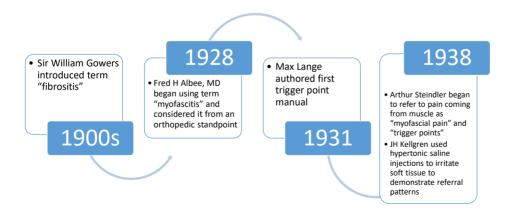
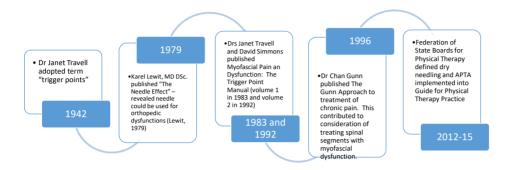
# Dry Needling

Rachel Ideus, PT, DPT

# History of Dry Needling



### History of Dry Needling



# Definition of Dry Needling

 A skilled technique performed by a physical therapist using filiform needles to penetrate the skin and/or underlying tissue to affect change in body structures and functions for the evaluation and management of neuromusculoskeletal conditions, pain, movement impairments and disability. (Federation of State Boards of Physical Therapy, 2015)

### Definition of Acupuncture

• Method of treatment, derived from a Chinese medicine model 2200 years ago, in which the therapeutic effect is achieved by inserting a sharp, thin needle into acu-points in the body. Application methods are based on the Meridian System and applied accordingly to achieve balanced Qi (pronounced chee). (Evidence Based Acupuncture)

# Myofascial Trigger Point (MTrP)

- Active MTrP
  - Hyperirritable spots, taut band of skeletal muscle, and pain with compression
- Satellite MTrP
  - Develop in a zone of reference of the key trigger point (synergist, antagonist, neural link or referral zone)
  - Induced neurologically or mechanically by activity of the key trigger point
- Latent MTrP
  - Painful upon palpation, sensations not recognizable

Dry needling an active MTrP will reduce activity of satellite MTrP in zone of pain referral (Hsieh, et al, 2007)


# Dry Needling vs Cortisone Injection

- Greater Trochanteric Pain Syndrome (GTPS)
  - Cortisone injections for GTPS did not provide greater pain relief or reduction in functional limitations than dry needling. (Brennan, et al, 2017)

# Dry Needling vs Cortisone Injection

#### • Lateral Epicondylitis

• DN-treated patients indicated significantly greater improvement than the CS-treated patients at both day 20 and month 6 (Uygur, et al, 2021)



#### Contraindications

- Inadequate practical knowledge
- Consent denied by patient
- 1st trimester of pregnancy
- · Scalp area of infants
- · Nipples, umbilicus and external genitalia
- · Uncontrolled anticoagulant use
- Compromised immune system
- · Local infection or active tumor
- Occipital region of patient with Arnold Chiari Malformation
- Area over pacemaker
- Areas over ribcage or thoracic spine without advanced training

### Relative Contraindications

- Controlled anticoagulants
- Post surgical (always communicating with surgeon prior to treatment)
  - 12 weeks at surgical site
  - 6 weeks for adjacent areas with shared vascular/lymphatics to surgical site
- Autoimmune diseases
- History of lymphedema (depends on presence of lymphedema and oncologist clearance)
- Respiratory Illness

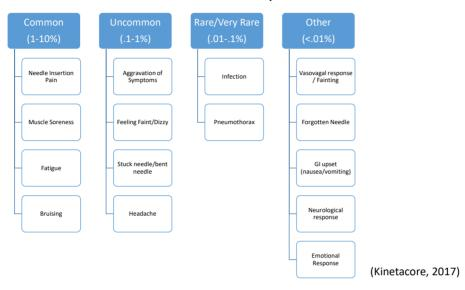
#### **Precautions**

- · Needle aversion or phobia
- · Significant cognitive impairment
- · Communication barrier
- History of traumatic or spontaneous pneumothorax
- Severe hyperalgesia or allodynia
- Metal allergy
- Abnormal bleeding tendency
- · Vascular disease
- · Area of breast implant or spinal simulator
- · Area of laminectomy
- Scoliosis
- Severe osteoporosis
- · Post-surgical protocols

# Physiologic Effects of Dry Needling

- Increased Blood Flow (Skorupska et al, 2015)
- Decreased nociceptive sensitizing agents (Shah, et al, 2008)
  - Substance P
  - Calcitonin Gene Related Peptide (CGRP)
- Decreased Banding (Hsieh, et al, 2012)
  - Restore normal length/tension ratio and sarcomere length
- Spontaneous Electrical Activity (SEA) reduced (Chen, et al, 2001)
- CNS Changes
  - Activating central inhibitory pathways (Dommerholt, 2011)
  - Decrease Substance P at dorsal root ganglion (Hsieh, et al, 2012)

# **Potential Complications**



### Examination

- Pain
- ROM / Strength
- Functional impairments / disability
- Myotomes
  - Segmental component?
- Neural exam
- Palpation

#### Treatment Plan

- Examination
  - Identify impairment / disability
  - pain
- Electrical stimulation / moist heat (optional)
- Dry Needling
- Manual Therapy (Kheradmandi, et al)
  - · Mobilization, manipulation, PNF stretching
- Exercise
  - static/dynamic stretching, aerobic activity, mild-moderate strengthening/stabilization
  - \*\*hold on ice 2-3 hours to allow blood flow to remain in treated area.

### **Common Treatments**

- TMJ
  - · Masseter, pterygoid, temporalis
- Cervicalgia / Headaches
  - Sternocleidomastoid, levator scapulae, upper trapezius, rectus capitus posterior major, superior obliquus capitus, multifidus, splenius capitus, semi-spinalis cervicis, semispinalis capitus
- Shoulder pain
  - Deltoid, pectoralis minor/major, rotator cuff (supraspinatus, infraspinatus, subscapularis and teres minor, biceps, triceps, latissimus dorsi
    - Scapular muscles: Trapezius (upper, middle and lower), rhomboids and serratus anterior
- Elbow pain
  - · Wrist extensors, wrist flexors, supinator, pronator, brachioradialis

#### Common Treatments

- Thoracic pain
  - Multifidi, erectors
- Lumbar pain
  - Multifidi, erectors, quadratus lumborum, Latissimus dorsi
- Posterior Hip/Glute pain
  - Gluteus medius, gluteus minimus, piriformis, superior and inferior gemelli, quadratus femoris
- Anterior Hip pain
  - Psoas, iliacus, rectus femoris, tensor fascia latae, adductor longus/brevis, adductor magnus

#### Common Treatments

- Knee pain
  - rectus femoris, vastus lateralis, vastus intermedialis and vastus medialis, semimembranosis, semitendinosis
- Shin/Ankle/Foot pain
  - Gastrocnemius, soleus, posterior tibialis, quadratus plantae, peroneus longus and brevis

# Expectations

- Increased ROM, improved function
- Reduced pain
- Possible needle site soreness for 3-6 hours post treatment

### References

- Lewit K. The needle effect in the relief of myofascial pain. Pain. 1979 Feb;6(1):83-90.
- 2. 6 Aug 2021. The Federation of State Boards of Physical Therapy. Dry Needling Compentencies. 2015. https://www.fsbpt.org/Free-Resources/Regulatory-Resources/Dry-Needling-Competencies
- 3. 6 Aug 2021. Evidence Based Acupuncture: History of Acupuncture. https://www.evidencebasedacupuncture.org/staging/acupuncture/historia-akupunktury
- 4. Hisleh YL, Kao MJ, Kuan TS, Chen SM, Chen JT, Hong CZ. Dry needling to a key myofascial trigger point may reduce the irritability of satellite MTrPs. Am J Phys Med Rehabil. 2007 May;86(5):397-403
- 5. Brennan KL, Allen BC, Maldonado YM. Dry Needling Versus Cortisone Injection in the Treatment of Greater Trochanteric Pain Syndrome: A Noninferiority Randomized Clinical Trial. J Orthop Sports Phys Ther. 2017 Apr;47(4):232-239
- Uygur E, Aktaş B, Yilmazoglu EG. The use of dry needling vs. corticosteroid injection to treat lateral epicondylitis: a prospective, randomized, controlled study. J Shoulder Elbow Surg. 2021 Jan;30(1):134-139.
- 7. Skorupska E, Rychlik M, Samborski W. Intensive vasodilatation in the sciatic pain area after dry needling. BMC Complement Altern Med. 2015 Mar 20;15:72
- Shah JP, Danoff JV, Desai MJ, Parikh S, Nakamura IV, Phillips TM, Georber LH. Biochemicals associated with pain and inflammation are elevated in sites near to and remote from active myofascial trigger points. Arch Phys Med Rehabil. 2008 Jangs(91):16-26.
- 9. Hsieh YL, Yang SA, Yang CC, Chou LW. Dry needling at myofascial trigger spots of rabbit skeletal muscles modulates the biochemicals associated with pain, inflammation, and hypoxia. Evid Based Complement Alternat Med. 2012;2012:342165.
- 10. Chen JT, Chung KC, Hou CR, Kuan TS, Chen SM, Hong CZ. Inhibitory effect of dry needling on the spontaneous electrical activity recorded from myofascial trigger spots of rabbit skeletal muscle. Am J Phys Med Rehabil. 2001 Oct;80(10):729-35.
- 11. Dommerholt J. Dry needling: peripheral and central considerations. J Manual Manipul Ther. 2011;19:223–237.
- 12. Hsieh YL, Yang SA, Yang CC, Chou LW. Dry needling at myofascial trigger spots of rabbit skeletal muscles modulates the biochemicals associated with pain, inflammation, and hypoxia. Evid Based Complement Alternat Med. 2012;30:12:342165.
- 13. 6 Aug 2021. Kinetacore Physical Therapy Education Lab Manual. Jan 2017.
- 14. Kheradmandi A, Kamali F, Ebrahimian M, Abbasi L Comparison between dry needling plus manual therapy with manual therapy alone on pain and function in overhead athletes with scapular dyskinesia: A randomized clinical trial. J Bodyw Mov Ther. 2021 Apr;26:339-346.