

INTRODUCTION

This guide is provided to help facilitate use and placement of DuPont™ Corian® lavatories per ADA guidelines. This guide is not intended to replace the Design Professional's review and understanding of the Americans with Disabilities Act (ADA) regulations as it relates to the installation of sinks and lavatories. These guidelines are provided as general reference for the installation of DuPont™ Corian® lavatories. It is the responsibility of the Design Professional to assure each installation complies with ADA requirements. These guidelines are based on ADA regulations in effect as of 2010. See ADA Standards for Accessible Design at http://www.usdoj.gov/crt/ada/stdspdf.htm.

A. DUPONT™ CORIAN® LAVORATORY OVERVIEW

The table below provides an overview of the DuPont™

Corian® lavatories most often specified for use in an installation where ADA Compliance is desired.

The following points were drawn from the ADA to develop these placement guidelines.

- 34" maximum counter height,
- 27" minimum under counter (knee) clearance height,
- 8" minimum under counter (knee) clearance depth,
- 9" minimum (toe) clearance height and
- 17"-25" toe clearance depth under the counter. Any space extending greater than 6" beyond the knee clearance at 9" above the floor is not included in toe clearance calculations.

Unless noted, $4^{1/2}$ " clearance was allowed between the back of the bowl and the front of the 1/2" thick backsplash.

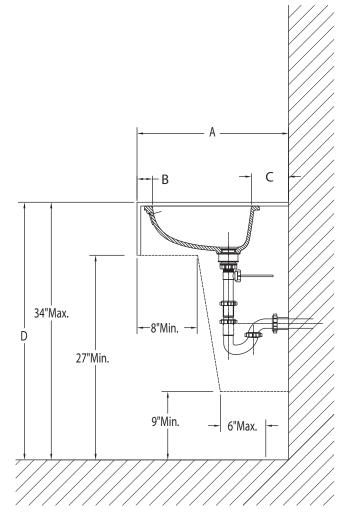


Figure A-1: Illustration of ADA Guidelines Used

B. BOWL DETAILS

Table B-1: Bowl Selection And Positioning Guide Based On Counter Height

				Range of Bowl	Positioning Option	ns (no skirt)	Range of Bow	l Positioning Op	otions (skirt)
"D"	"A"				ont of counter to ge of bowl		Inches from from		
Countertop Height	Counter Width	Bowl Style	Overflow Location	"B"	"B" Maximum	"C" Faucet Deck	"B"	"B" Maximum	"C" Faucet Deck
Height	Treight Witth			Minimum Forward Bowl	Rear Bowl	Depth*	Minimum Forward Bowl	Rear Bowl	Depth*
				Position	Position		Position	Position	
			Front	2.0	5.9	5.0	5.3	5.9	5.0
		810	Offset	2.0	5.9	5.0	3.4	5.9	5.0
			Back/Side/None	2.0	5.9	5.0	2.0	5.9	5.0
		810P	Front	2.0	5.9	5.0	4.8	5.9	5.0
			Front	2.0	4.6	5.0	6.0	6.0	3.6
		815	Offset	2.0	4.6	5.0	5.0	5.0	4.6
			Side/None	2.0	4.6	5.0	3.8	4.6	5.0
			Front	3.0	8.3	5.0	5.7	8.3	5.0
	24"	816	Offset	3.0	8.3	5.0	4.3	8.3	5.0
			Side/None	3.0	8.3	5.0	3.5	8.3	5.0
			Front	3.0	8.5	5.0	6.0	8.5	5.0
		820	Offset	3.0	8.5	5.0	4.4	8.5	5.0
			Side/None	3.0	8.5	5.0	3.5	8.5	5.0
		830	Front	2.5	5.2	5.0	7.7	7.7	2.5
		831	Front	2.0	5.6	5.0	3.3	5.6	5.0
		8252	Side/None	2.0	5.1	5.0	2.0	5.1	5.0
2 ("		8254	Front/None	2.0	6.3	5.0	3.0	6.3	5.0
34"		810	Front	2.0	3.9	5.0	5.3	5.3	3.6
			Offset	2.0	3.9	5.0	3.4	3.9	5.0
			Back/Side/None	2.0	3.9	5.0	2.0	3.9	5.0
		810P	Front	2.0	3.9	5.0	4.8	4.8	4.2
			Front	2.0	2.6	5.0			
		815	Offset	2.0	2.6	5.0	5.0	5.0	2.6
			Side/None	2.0	2.6	5.0	3.8	3.8	3.8
			Front	3.0	6.3	5.0	5.7	6.3	5.0
	22"	816	Offset	3.0	6.3	5.0	4.3	6.3	5.0
			Side/None	3.0	6.3	5.0	3.5	6.3	5.0
			Front	3.0	6.5	5.0	6.0	6.5	5.0
		820	Offset	3.0	6.5	5.0	4.4	6.5	5.0
			Side/None	3.0	6.5	5.0	3.5	6.5	5.0
		830	Front	2.5	3.2	5.0			
		831	Front	2.0	3.6	5.0	3.3	3.6	5.0
		8252	Side/None	2.0	3.1	5.0	2.0	3.1	5.0
		8254	Front/None	2.0	4.3	5.0	3.0	4.3	5.0

^{*} Faucet deck depths of less than 5" may require offset or wall mounted faucets. Depth is to wall, a backsplash will reduce area for faucets.

				Range of Bowl Positioning Options (no skirt)		ns (no skirt)	Range of Bow	l Positioning O _I	otions (skirt)
"D"	"A"	Bowl Style			ont of counter to ge of bowl		Inches from from		
Countertop	Counter		Overflow Location	"B"	"B"	"C" Faucet Deck	"B"	"B"	"C" Faucet Deck
Height	Height Width			Minimum	Maximum	Depth*	Minimum	Maximum	Depth*
				Forward Bowl Position	Rear Bowl Position	-	Forward Bowl Position	Rear Bowl Position	
			Front	2.0	2.9	5.0	5.3	5.3	2.6
		810	Offset	2.0	2.9	5.0	3.4	3.4	4.6
			Back/Side/None	2.0	2.9	5.0	2.0	2.9	5.0
		810P	Front	2.0	2.9	5.0	4.8	4.8	3.2
			Front	2.0	2.0	4.6			
		815	Offset	2.0	2.0	4.6			
			Side/None	2.0	2.0	4.6	3.8	3.8	2.8
			Front	3.0	5.3	5.0	5.7	5.4	4.6
	21"	816	Offset	3.0	5.3	5.0	4.3	5.3	5.0
			Side/None	3.0	5.3	5.0	3.5	5.3	5.0
		820	Front	3.0	5.5	5.0	6.0	6.0	4.5
			Offset	3.0	5.5	5.0	4.4	5.5	5.0
			Side/None	3.0	5.5	5.0	3.5	5.5	5.0
		830	Front	2.5	2.5	4.7			
		831	Front	2.0	2.6	5.0	3.3	3.3	4.3
		8252	Side/None	2.0	2.1	5.0	2.0	2.1	5.0
2/"		8254	Front/None	2.0	3.3	5.0	3.0	3.3	5.0
34"		810	Front	2.0	2.0	4.9			
			Offset	2.0	2.0	4.9	3.4	3.4	3.6
			Back/Side/None	2.0	2.0	4.9	2.0	2.0	4.9
		810P	Front	2.0	2.0	4.9	4.8	4.8	2.2
			Front	2.0	2.0	3.6			
		815	Offset	2.0	2.0	3.6			
			Side/None	2.0	2.0	3.6			
			Front	3.0	4.3	5.0	5.7	5.7	3.6
	20	816	Offset	3.0	4.3	5.0	4.3	4.3	5.0
			Side/None	3.0	4.3	5.0	3.5	4.3	5.0
			Front	3.0	4.5	5.0	6.0	6.0	3.5
		820	Offset	3.0	4.5	5.0	4.4	4.5	5.0
			Side/None	3.0	4.5	5.0	3.5	4.5	5.0
		830	Front	2.5	2.5	3.7			
		831	Front	2.0	2.0	4.6	3.3	3.3	3.3
		8252	Side/None	2.0	2.0	4.2	2.0	2.0	4.1
		8254	Front/None	2.0	2.3	5.0	3.0	3.0	4.3

 $^{^*}$ Faucet deck depths of less than 5" may require offset or wall mounted faucets. Depth is to wall, a backsplash will reduce area for faucets.

				Range of Bowl	Positioning Option	ns (no skirt)	Range of Bow	l Positioning Op	otions (skirt)
"D"	"A"		Overflow		ont of counter to ge of bowl		Inches from from		
Countertop Height	Counter Width	Bowl Style	Location	"B" Minimum	"B" Maximum	"C" Faucet Deck Depth*	"B" Minimum	"B" Maximum	"C" Faucet Deck Depth*
				Forward Bowl Position	Rear Bowl Position	Бери	Forward Bowl Position	Rear Bowl Position	
			Front	2.0	2.0	3.9			
		810	Offset	2.0	2.0	3.9	3.4	3.4	2.6
			Back/Side/None	2.0	2.0	3.9	2.0	2.0	3.9
		810P	Front	2.0	2.0	3.9			
			Front	2.0	2.0	2.6			
		815	Offset	2.0	2.0	2.6			
			Side/None	2.0	2.0	2.6			
			Front	3.0	3.3	5.0	5.7	5.7	2.6
	19"	816	Offset	3.0	3.3	5.0	4.3	4.3	4.0
			Side/None	3.0	3.3	5.0	3.5	3.5	4.2
		820	Front	3.0	3.5	5.0	6.0	6.0	2.5
			Offset	3.0	3.5	5.0	4.4	4.4	4.1
			Side/None	3.0	3.5	5.0	3.5	3.5	5.0
		830	Front	2.5	2.5	2.7			
34"		831	Front	2.0	2.0	3.6	3.3	3.3	2.3
34		8252	Side/None	2.0	2.0	3.2	2.0	2.0	3.1
		8254	Front/None	2.0	2.0	3.5	3.0	3.0	3.3
			Front	2.0	2.0	2.9			
		810	Offset	2.0	2.0	2.9			
			Back/Side/None	2.0	2.0	2.9	2.0	2.0	2.9
		810P	Front	2.0	2.0	2.9			
			Front	3.0	3.0	4.3			
		816	Offset	3.0	3.0	4.3	4.3	4.3	3.0
	18"		Side/None	3.0	3.0	4.3	3.5	3.5	3.2
			Front	3.0	3.0	4.5			
		820	Offset	3.0	3.0	4.5	4.4	4.4	3.1
			Side/None	3.0	3.0	4.5	3.5	3.5	4.0
		831	Front	2.0	2.0	2.6			
		8252	Side/None	2.0	2.0	2.2	2.0	2.0	2.1
		8254	Front/None	2.0	2.0	3.3	3.0	3.0	2.3

 $^{^*}$ Faucet deck depths of less than 5" may require offset or wall mounted faucets. Depth is to wall, a backsplash will reduce area for faucets.

				Range of Bowl Positioning Options (no skirt)		ns (no skirt)	Range of Bow	l Positioning O _I	otions (skirt)
"D"	"A"				ont of counter to ge of bowl		Inches from from		
Countertop		Bowl Style	Overflow Location	"B"	"B"	"C"	"B"	"B"	"C"
Height	Width	Style	Location	Minimum	Maximum	Faucet Deck Depth*	Minimum	Maximum	Faucet Deck Depth*
				Forward Bowl Position	Rear Bowl Position	•	Forward Bowl Position	Rear Bowl Position	
			Front	3.0	5.9	5.0	7.4	7.4	3.6
		810	Offset	3.0	5.9	5.0	6.4	6.4	4.5
			Back/Side/None	3.0	5.9	5.0	5.2	5.9	5.0
		810P	Front	3.0	5.9	5.0	7.1	7.1	3.9
			Front	4.5	4.6	5.0	7.4	7.4	2.2
		815	Offset	4.5	4.6	5.0	6.6	6.6	3.0
			Side/None	4.5	4.6	5.0	5.7	5.7	3.8
			Front	4.0	8.3	5.0	7.2	8.3	5.0
	24"	816	Offset	4.0	8.3	5.0	6.3	8.3	5.0
			Side/None	4.0	8.3	5.0	5.4	8.3	5.0
		820	Front	4.0	8.5	5.0	7.7	8.5	5.0
			Offset	4.0	8.5	5.0	6.9	8.5	5.0
			Side/None	4.0	8.5	5.0	5.8	8.5	5.0
		830 831 8252	Front	4.8	5.2	5.0			
			Front	4.2	5.6	5.0	5.6	5.6	4.9
			Side/None	2.0	5.1	5.0	2.0	5.1	5.0
33"		8254	Front/None	2.0	6.3	5.0	6.0	6.3	5.0
33		810	Front	3.0	3.9	5.0			
			Offset	3.0	3.9	5.0	6.4	6.4	2.5
			Back/Side/None	3.0	3.9	5.0	5.2	5.2	3.7
		810P	Front	3.0	3.9	5.0			
			Front	4.5	4.5	3.1			
		815	Offset	4.5	4.5	3.1			
			Side/None	4.5	4.5	3.1			
			Front	4.0	6.3	5.0	7.2	7.2	4.1
	22"	816	Offset	4.0	6.3	5.0	6.3	6.3	4.9
			Side/None	4.0	6.3	5.0	5.4	6.3	5.0
			Front	4.0	6.5	5.0	7.7	7.7	3.8
		820	Offset	4.0	6.5	5.0	6.9	6.9	4.6
			Side/None	4.0	6.5	5.0	5.8	5.8	5.0
		830	Front	4.8	4.8	3.4			
		831	Front	4.2	4.2	4.4	5.6	5.6	2.9
		8252	Side/None	2.0	3.1	5.0	2.0	3.1	5.0
		8254	Front/None	2.0	4.3	5.0	6.0	6.0	3.3

 $^{^*}$ Faucet deck depths of less than 5" may require offset or wall mounted faucets. Depth is to wall, a backsplash will reduce area for faucets.

				Range of Bowl	Positioning Optio	ns (no skirt)	Range of Bow	l Positioning O _I	otions (skirt)
"D"	"A"	Bowl	Overflow		ont of counter to ge of bowl		Inches from from		"C" Faucet Deck Depth*
Countertop Height	Counter Width	Style	Location	"B" Minimum	"B" Maximum	"C" Faucet Deck Depth*	"B" Minimum	"B" Maximum	
				Forward Bowl Position	Rear Bowl Position	2 Sp.iii	Forward Bowl Position	Rear Bowl Position	
			Front	3.0	3.0	4.9			
		810	Offset	3.0	3.0	4.9			
			Back/Side/None	3.0	3.0	4.9	5.2	5.2	2.7
		810P	Front	3.0	3.0	4.9			
			Front	4.5	4.5	2.1			
		815	Offset	4.5	4.5	2.1			
			Side/None	4.5	4.5	2.1			
			Front	4.0	5.3	5.0	7.2	7.2	3.1
	21"	816	Offset	4.0	5.3	5.0	6.3	6.3	3.9
			Side/None	4.0	5.3	5.0	5.4	5.4	4.9
			Front	4.0	5.5	5.0	7.7	7.7	2.8
		820	Offset	4.0	5.5	5.0	6.9	6.9	3.6
			Side/None	4.0	5.5	5.0	5.8	5.8	4.7
		830	Front	4.8	4.8	2.4			
22"		831	Front	4.2	4.2	3.4			
33"		8252	Side/None	2.0	2.1	5.0	2.0	2.1	5.0
		8254	Front/None	2.0	3.3	5.0	6.0	3.3	2.3
			Front	3.0	3.0	3.9			
		810	Offset	3.0	3.0	3.9			
			Back/Side/None	3.0	3.0	3.9			
		810P	Front	3.0	3.0	3.9			
			Front	4.0	4.3	5.0	7.2	7.2	2.1
		816	Offset	4.0	4.3	5.0	6.3	6.3	2.9
	20"		Side/None	4.0	4.3	5.0	5.4	5.4	3.9
			Front	4.0	4.5	5.0			
		820	Offset	4.0	4.5	5.0	6.9	6.9	2.6
			Side/None	4.0	4.5	5.0	5.8	5.8	3.7
		831	Front	4.2	4.2	2.4			
		8252	Side/None	2.0	2.0	4.1	2.0	2.0	4.1
		8254	Front/None	2.0	2.3	5.0			

 $^{^*}$ Faucet deck depths of less than 5" may require offset or wall mounted faucets. Depth is to wall, a backsplash will reduce area for faucets.

				Range of Bowl	Positioning Optio	ns (no skirt)	Range of Bow	l Positioning O _I	otions (skirt)
"D"	"A"	Bowl	Overflow Location		ont of counter to ge of bowl	// mu	Inches from from inside edge		// - 1
Countertop Height	Counter Width	Style		"B" Minimum	"B" Maximum	"C" Faucet Deck Depth*	"B" Minimum	"B" Maximum	"C" Faucet Deck Depth*
				Forward Bowl Position	Rear Bowl Position	Deptii	Forward Bowl Position	Rear Bowl Position	Deptii
			Front	3.0	3.0	2.9			
		810	Offset	3.0	3.0	2.9			
			Back/Side/None	3.0	3.0	2.9			
		810P	Front	3.0	3.0	2.9			
		816	Front	4.0	4.0	4.3			
	19"		Offset	4.0	4.0	4.3			
	19		Side/None	4.0	4.0	4.3	5.4	5.4	2.9
			Front	4.0	4.0	4.5			
		820	Offset	4.0	4.0	4.5			
33"			Side/None	4.0	4.0	4.5	5.8	5.8	2.7
33		8252	Side/None	2.0	2.0	3.1	2.0	2.0	3.1
		8254	Front/None	2.0	2.0	4.3			
			Front	4.0	4.0	3.3			
		816	Offset	4.0	4.0	3.3			
			Side/None	4.0	4.0	3.3			
	18"		Front	4.0	4.0	3.5			
	10	820	Offset	4.0	4.0	3.5			
			Side/None	4.0	4.0	3.5			
		8252	Side/None	2.0	2.0	2.1	2.0	2.0	2.1
		8254	Front/None	2.0	2.0	3.3			

 $^{^*}$ Faucet deck depths of less than 5" may require offset or wall mounted faucets. Depth is to wall, a backsplash will reduce area for faucets.

		Bowl		Range of Bowl	Positioning Optio	ns (no skirt)	Range of Bow	l Positioning Op	otions (skirt)
"D"	"A"		Overflow		ont of counter to ge of bowl	// mu	Inches from from		<i>«</i>
Countertop Height	Counter Width	Style	Location	"B" Minimum	"B" Maximum	"C" Faucet Deck Depth*	"B" Minimum	"B" Maximum	"C" Faucet Deck Depth*
				Forward Bowl Position	Rear Bowl Position		Forward Bowl Position	Rear Bowl Position	- ·F ···
			Front	5.9	5.9	5.0	8.4	8.4	2.5
		810	Offset	5.9	5.9	5.0	7.8	7.8	3.2
			Side/None	5.9	5.9	5.0	7.0	7.0	3.9
		810P	Front	7.3	7.3	3.6	8.2	8.2	2.7
			Front	6.0	6.0	3.6			
		815	Offset	6.0	6.0	3.6			
			Side/None	6.0	6.0	3.6	7.0	7.0	2.5
			Front	5.8	8.3	5.0	8.1	8.3	5.0
		816	Offset	5.8	8.3	5.0	7.5	8.3	5.0
	24"		Side/None	5.8	8.3	5.0	6.8	8.3	5.0
		820	Front	6.3	8.5	5.0	8.6	8.6	4.9
			Offset	6.3	8.5	5.0	8.0	8.5	5.0
			Side/None	6.3	8.5	5.0	7.3	8.5	5.0
		830	Front	6.8	6.8	3.4			
		831	Front	6.0	6.0	4.6	7.0	7.0	3.6
		0252	Front	2.0	5.1	5.0	2.5	5.1	5.0
32"		8252	Side	2.0	5.1	5.0	2.5	5.1	5.0
		8254	Front	4.1	6.3	5.0	8.1	8.1	3.2
			Side	4.1	6.3	5.0	8.1	8.1	3.2
			Front	5.9	5.9	3.0			
		810	Offset	5.9	5.9	3.0			
			Side/None	5.9	5.9	3.0			
			Front	5.8	6.3	5.0	8.1	8.1	3.1
		816	Offset	5.8	6.3	5.0	7.5	7.5	3.8
			Side/None	5.8	6.3	5.0	6.8	6.8	4.5
	22"		Front	6.3	6.5	5.0	8.6	8.6	2.9
	22"	820	Offset	6.3	6.5	5.0	8.0	8.0	3.5
			Side/None	6.3	6.5	5.0	7.3	7.3	4.2
		831	Front	6.0	6.0	2.6			
		0255	Front	2.0	3.1	5.0	2.5	3.1	5.0
		8252	Side	2.0	3.1	5.0	2.5	3.1	5.0
		225/	Front	4.1	4.3	5.0			
		8254	Side	4.1	4.3	5.0			

 $^{^*}$ Faucet deck depths of less than 5" may require offset or wall mounted faucets. Depth is to wall, a backsplash will reduce area for faucets.

				Range of Bowl	Positioning Option	ns (no skirt)	Range of Bow	l Positioning O _I	otions (skirt)
"D"	"A"				ont of counter to ge of bowl		Inches from from		
Countertop	Countertop Counter	Bowl Style	Overflow Location	"B"	"B"	"C"	"B"	"B"	"C"
Height	Width	Style	Location	Minimum	Maximum	Faucet Deck Depth*	Minimum	Maximum	Faucet Deck Depth*
				Forward Bowl Position	Rear Bowl Position	•	Forward Bowl Position	Rear Bowl Position	·
			Front	5.9	5.9	2.0			
		810	Offset	5.9	5.9	2.0			
			Side/None	5.9	5.9	2.0			
			Front	5.8	5.8	4.5	8.1	8.1	2.1
		816	Offset	5.8	5.8	4.5	7.5	7.5	2.8
			Side/None	5.8	5.8	4.5	6.8	6.8	3.5
	21"		Front	6.3	6.3	4.2			
		820	Offset	6.3	6.3	4.2	8.0	8.0	2.5
			Side/None	6.3	6.3	4.2	7.3	7.3	3.2
		0252	Front	2.0	2.1	5.0	2.5	2.5	4.7
		8252	Side	2.0	2.1	5.0	2.5	2.5	4.7
		025 /	Front	4.1	4.1	4.2			
		8254	Side	4.1	4.1	4.2			
			Front	5.8	5.8	3.5			
		816	Offset	5.8	5.8	3.5			
			Side/None	5.8	5.8	3.5	6.8	6.8	2.5
		820	Front	6.3	6.3	3.2			
32"	20"		Offset	6.3	6.3	3.2			
	20		Side/None	6.3	6.3	3.2	7.3	7.3	2.2
		8252	Front	2.0	2.0	4.1	2.5	2.5	3.7
			Side	2.0	2.0	4.1	2.5	2.5	3.7
		8254	Front	4.1	4.1	3.2			
		8234	Side	4.1	4.1	3.2			
			Front	5.8	5.8	2.5			
		816	Offset	5.8	5.8	2.5			
			Side/None	5.8	5.8	2.5			
			Front	6.3	6.3	2.2			
	19"	820	Offset	6.3	6.3	2.2			
			Side/None	6.3	6.3	2.2			
		8252	Front	2.0	2.0	3.1	2.5	2.5	2.7
		04)4	Side	2.0	2.0	3.1	2.5	2.5	2.7
		8254	Front	4.1	4.1	2.2			
		04)4	Side	4.1	4.1	2.2			
	18"	8252	Front	2.0	2.0	2.1			
	10	0272	Side	2.0	2.0	2.1			

 $^{^*}$ Faucet deck depths of less than 5" may require offset or wall mounted faucets. Depth is to wall, a backsplash will reduce area for faucets.

C. DUPONT™ CORIAN® LAVATORY DIMENSION AND COLOR TABLE

Table C-1: Acrylic Solid Surface

DuPont	Model	810	815	816
Description		Well shaped smaller bowl that is still deep enough for user convenience. Enjoy the simple, timeless style of this proven performer.	This large-capacity oval bowl brings elegance and performance to any bathroom design.	Aesthetically pleasing bowl with reduced front-to-back dimension.
	Side-to-side	16.5" (418 mm)	20.5" (520 mm)	17.7" (450 mm)
Interior Bowl Dimensions	Front-to-back	13.1" (332 mm)	14.4" (367 mm)	10.9" (277 mm)
Difficusions	Depth	5.4" (138 mm)	6.2" (158 mm)	5.5" (140 mm)
	Side-to-side	18.5" (469 mm)	22.5" (570 mm)	19.6" (499 mm)
Exterior Bowl Dimensions	Front-to-back	15.1" (383 mm)	16.4" (418 mm)	12.8" (324 mm)
Depth		7.4" (187 mm)	8.2" (208 mm)	7.5" (191 mm)
Overflow Location (Special Order)		Front (Back, None, Offset, Side)	Front (None, Offset, Side)	Front (None, Offset, Side)

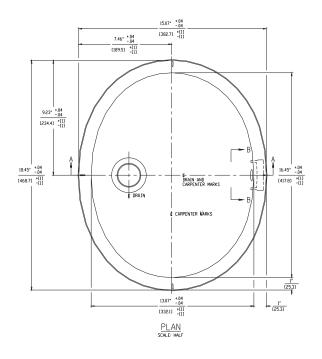
Table C-2: Acrylic Solid Surface (Continued)

DuPont	Model	820	830	831
Description		Smallest. Retains aesthetically pleasing shape and user friendly depth.	Enjoy beauty and practicality at home or work with this spacious bowl.	This stylish and roomy bowl is a great additionto both residential and commercial settings.
	Side-to-side	14.7" (374 mm)	18.9" (480 mm)	20" (508 mm)
Interior Bowl Dimensions	Front-to-back	10.5" (267 mm)	13.6" (345 mm)	13.4" (340 mm)
Difficusions	Depth	5.5" (139 mm)	5.9" (150 mm)	6.0" (153 mm)
	Side-to-side	16.7" (424 mm)	20.8" (527 mm)	22.0" (559 mm)
Exterior Bowl Dimensions	Front-to-back	12.5" (316 mm)	15.6" (396 mm)	15.3" (388 mm)
Difficilsions	Depth	7.4" (188 mm)	7.7" (196 mm)	8.1" (205 mm)
Overflow	Location	Front (None, Offset, Side)	Front	Front

Table C-3: Acrylic Modified Polyester

DuPont	Model	810P	8252	8254
Descri	ption	DuPont™ Corian® 810P Lavatory Sinks feature an integral overflow that is virtually seamless, for a smooth, graceful look.	DuPont™ Corian® 8252 Lavatory Sinks coordinate with Corian® Vanity tops for a seamless, easy-to-clean surface.	DuPont™ Corian® 8254 Lavatory Sinks coordinate with Corian® Vanity tops for a seamless, easy-to-clean surface.
	Side-to-side	16.5" (418 mm)	15.2" (386 mm)	18.0" (457 mm)
Interior Bowl Dimensions	Front-to-back	13.1" (332 mm)	13.9" (353 mm)	12.7" (323 mm)
Dimensions	Depth	5.4" (138 mm)	5.2" (132 mm)	5.0" (127 mm)
	Side-to-side	18.2" (462 mm)	17.4" (441 mm)	19.5" (495 mm)
Exterior Bowl Dimensions	Front-to-back	14.8" (376 mm)	15.4" (391 mm)	14.3" (363 mm)
Difficusions	Depth	7.4" (189 mm)	7.0" (178 mm)	6.8" (173 mm)
Overflow	Location	Front	Front	Front

D. DUPONT™ CORIAN® 810



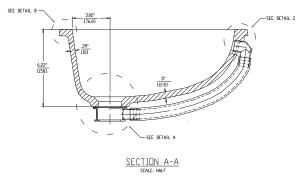
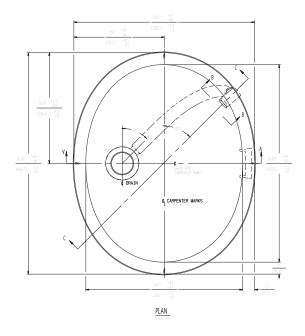


Figure D-1: DuPont™ Corian® 810 with Front Overflow



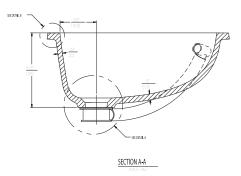
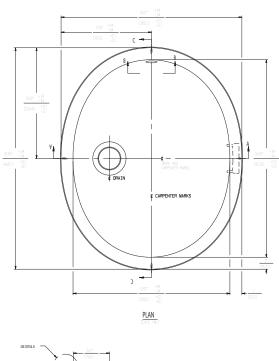


Figure D-2: DuPont™ Corian® 810 with Offset Overflow



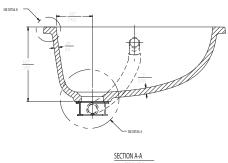
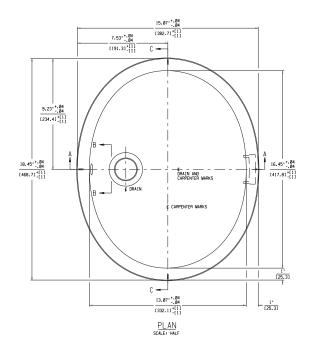


Figure D-3: DuPont™ Corian® 810 with Side Overflow



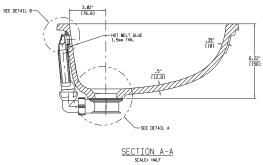


Figure D-4: DuPont™ Corian® 810 with Rear Overflow

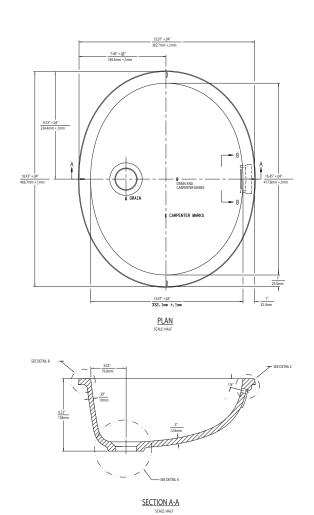


Figure D-5: DuPont™ Corian® 810 with No Overflow

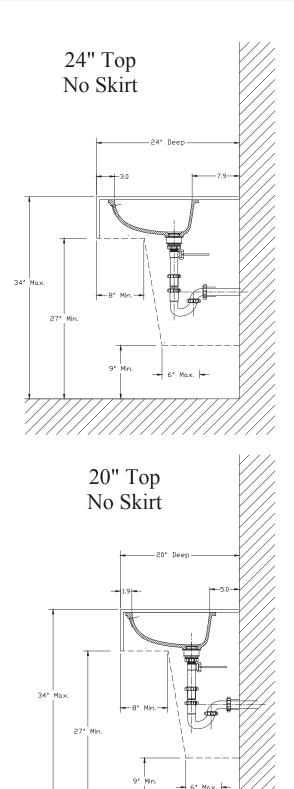
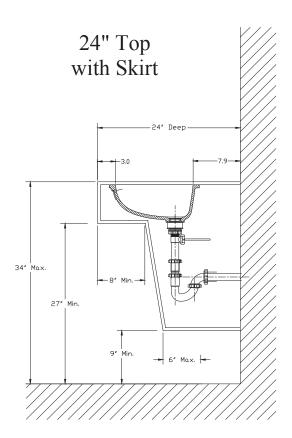


Figure D-6: DuPont™ Corian® 810 installation without Skirt



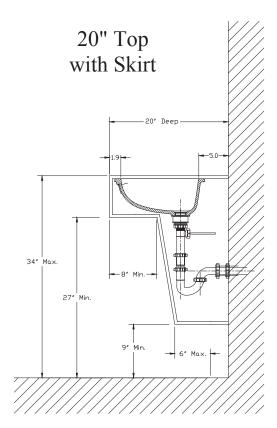
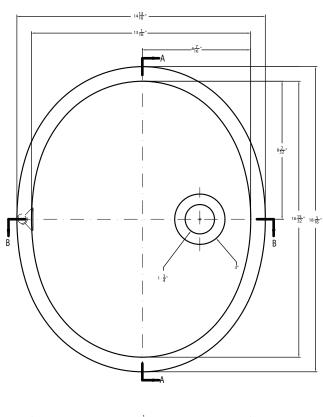


Figure D-7: DuPont™ Corian® 810 installation with Skirt

E. DUPONT™ CORIAN® 810P



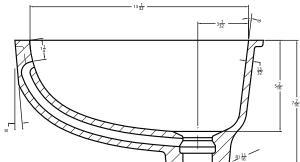
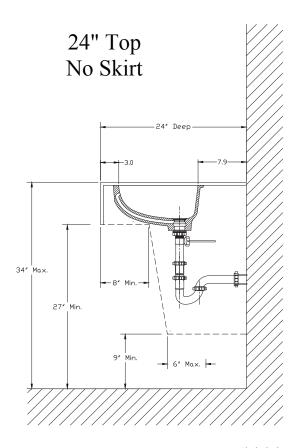


Figure E-1: DuPont™ Corian® 810P with Front or No Overflow



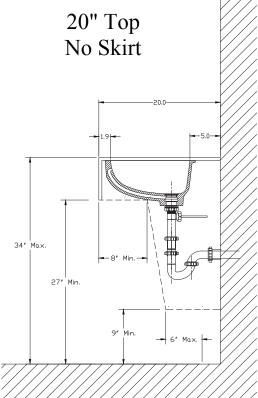
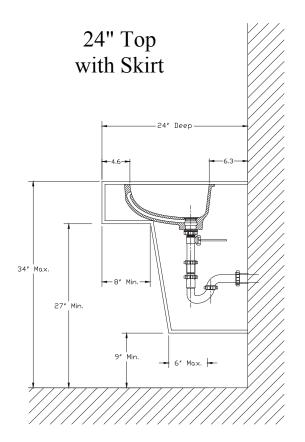


Figure E-2: DuPont™ Corian® 810P installation without Skirt



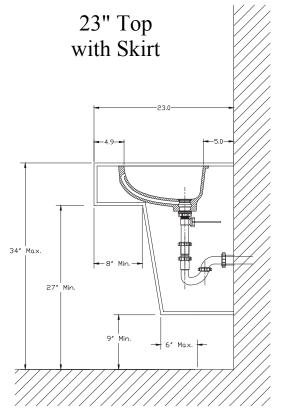


Figure E-3: DuPont™ Corian® 810P installation with Skirt

F. DUPONT™ CORIAN® 815

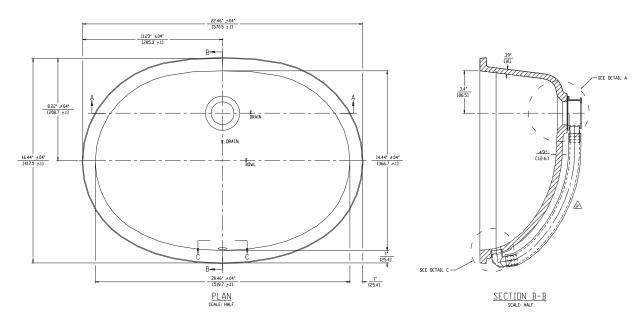


Figure F-1: DuPont™ Corian® 815 with Front Overflow

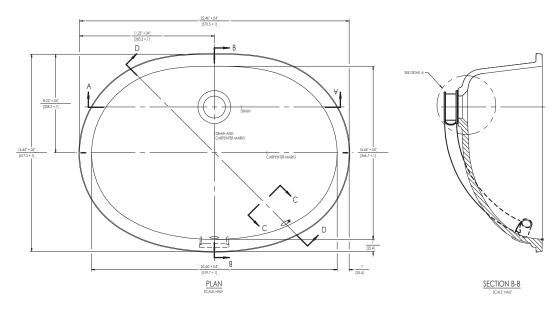


Figure F-2: DuPont™ Corian® 815 with Offset Overflow

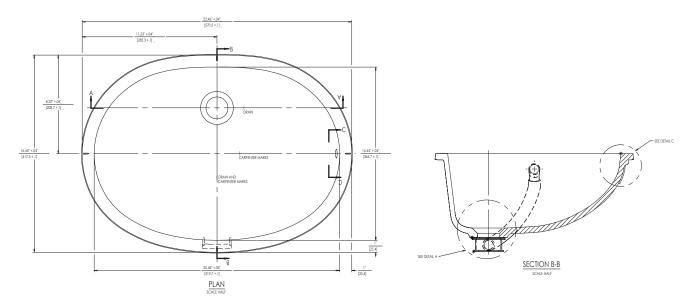


Figure F-3: DuPont™ Corian® 815 with Side Overflow

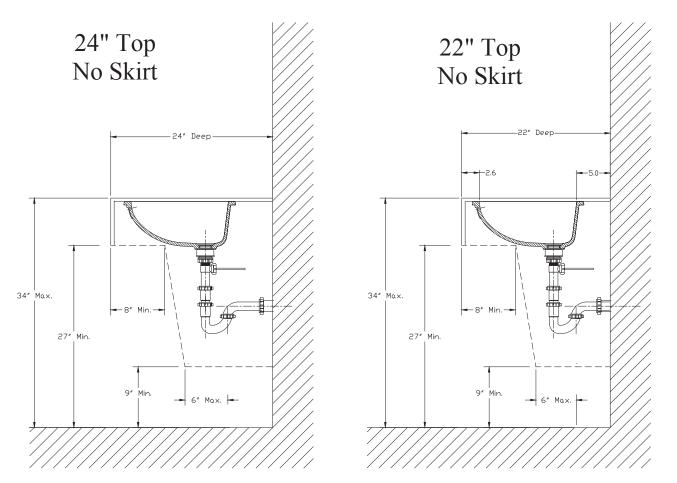
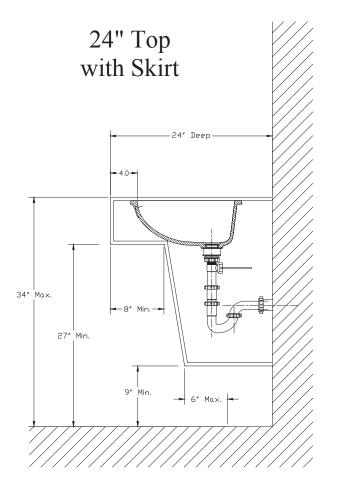


Figure F-4: DuPont™ Corian® 815 installation without Skirt



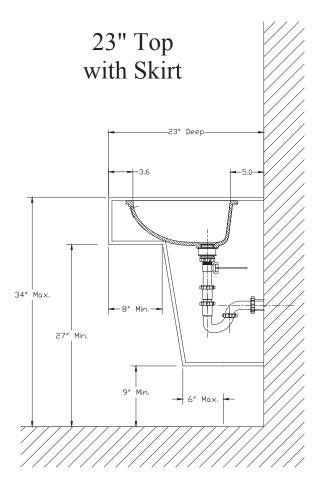


Figure F-5: DuPont™ Corian® 815 installation with Skirt

G. DUPONT™ CORIAN® 816

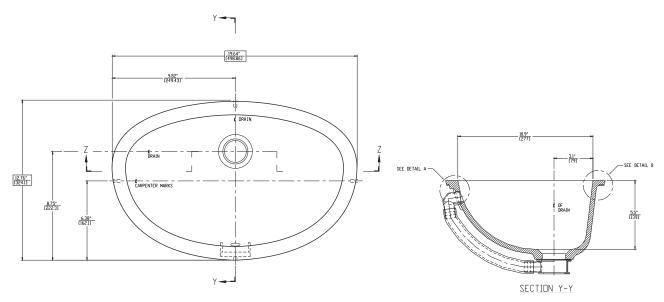
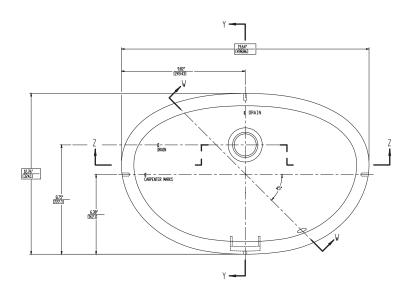


Figure G-1: DuPont™ Corian® 816 with Front Overflow



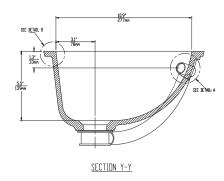
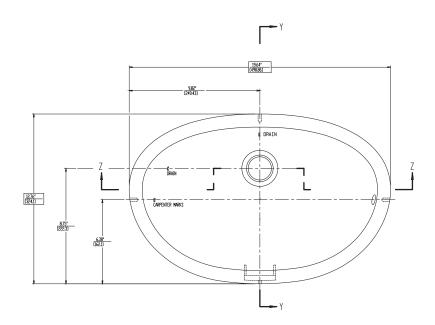


Figure G-2: DuPont™ Corian® 816 with Offset Overflow



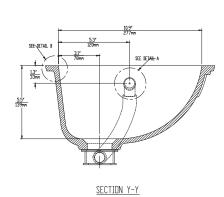
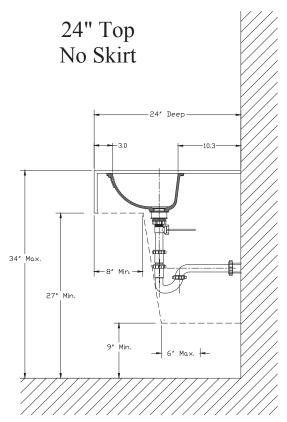


Figure G-3: DuPont™ Corian® 816 with Side Overflow



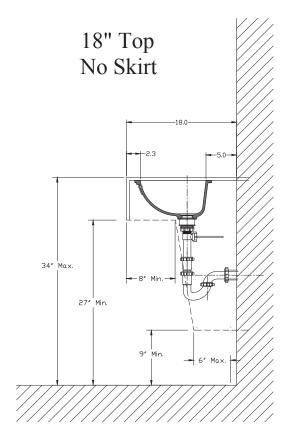
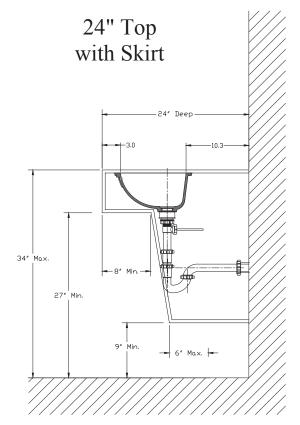


Figure G-4: DuPont™ Corian® 816 installation without Skirt



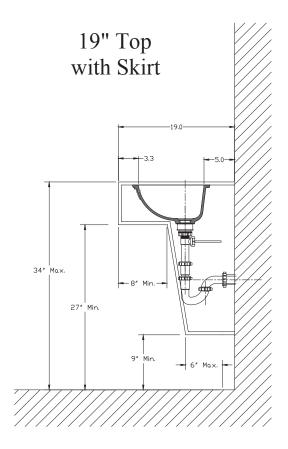


Figure G-5: DuPont™ Corian® 816 installation with Skirt

H. DUPONT™ CORIAN® 820

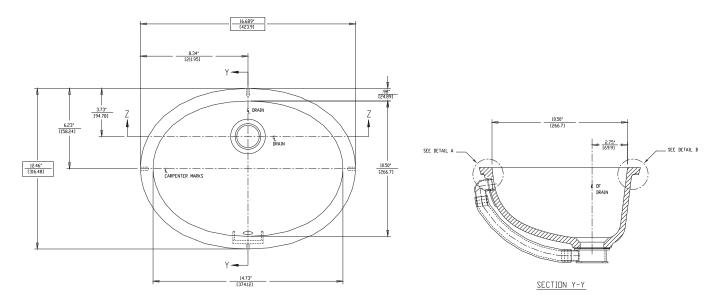


Figure H-1: DuPont™ Corian® 820 Front Overflow

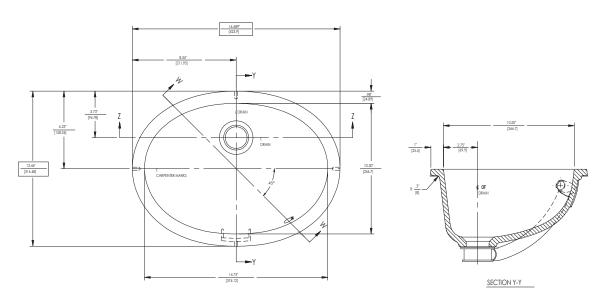


Figure H-2 DuPont™ Corian® 820 Offset Overflow

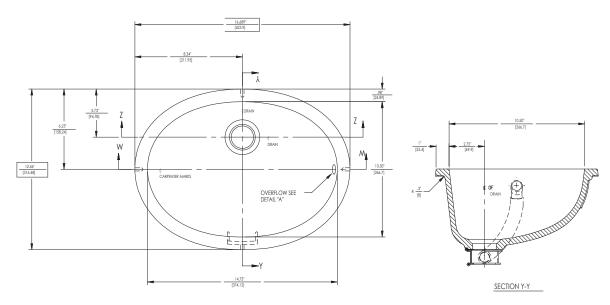


Figure H-3: DuPont™ Corian® 820 Side Overflow

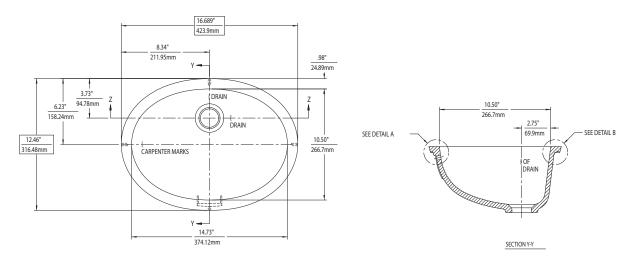
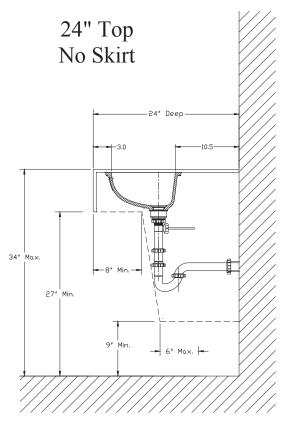


Figure H-4: DuPont™ Corian® 820 No Overflow



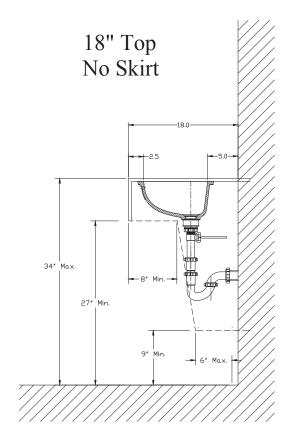
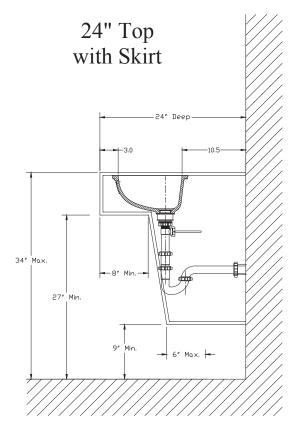


Figure H-5: DuPont™ Corian® 820 installation without Skirt



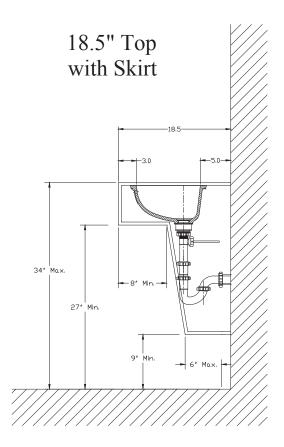


Figure H-6: DuPont™ Corian® 820 installation with Skirt

I. DUPONT™ CORIAN® 830

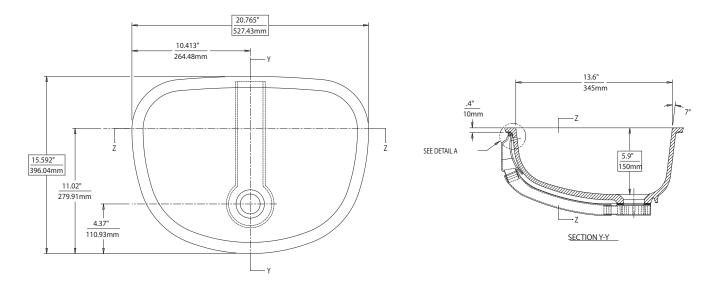


Figure I-1: DuPont™ Corian® 830 with Front Overflow

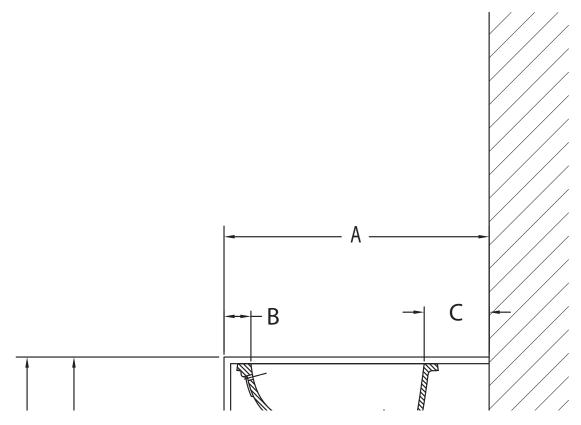


Figure I-2: DuPont™ Corian® 830 installation without Skirt

J. DUPONT™ CORIAN® 831

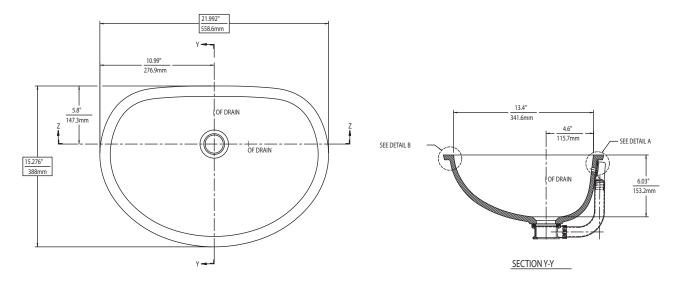


Figure J-1: DuPont™ Corian® 831 with Front Overflow

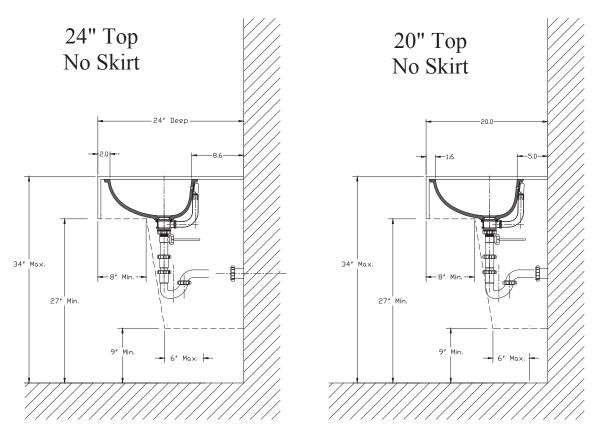
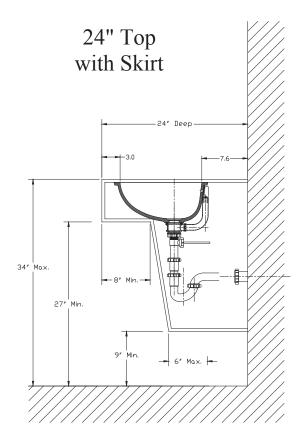


Figure J-2: DuPont™ Corian® 831 installation without Skirt



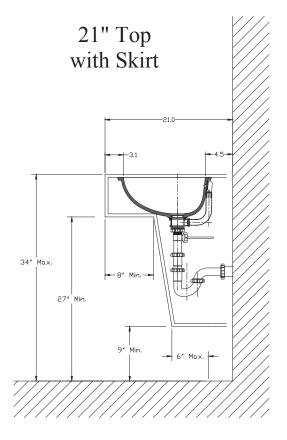
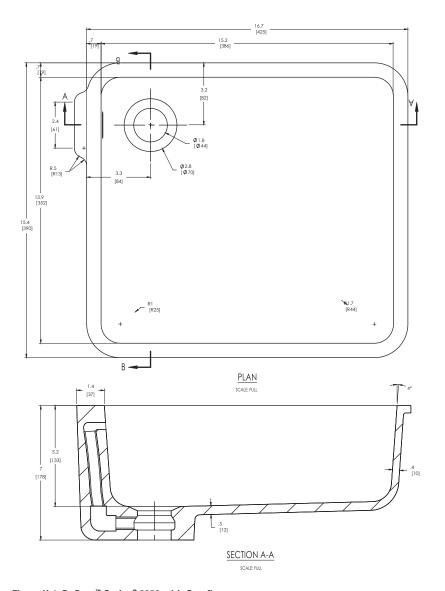


Figure J-3: DuPont™ Corian® 831 installation with Skirt

K. DUPONT™ CORIAN® 8252



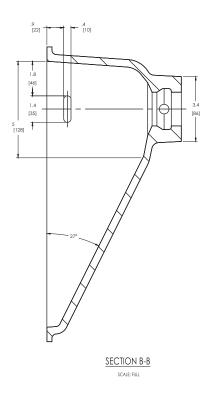
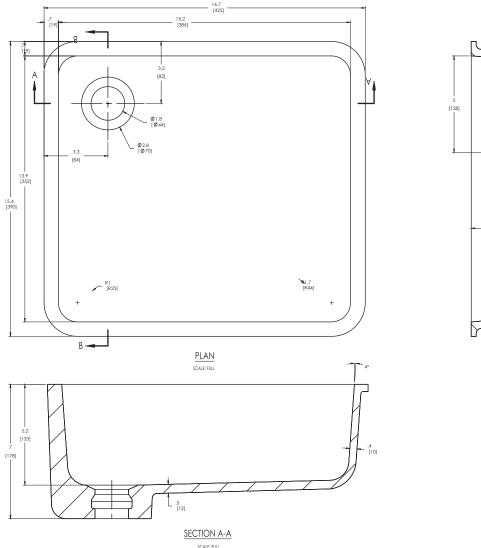
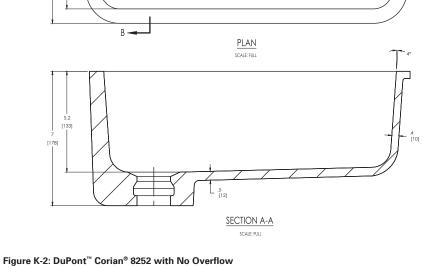
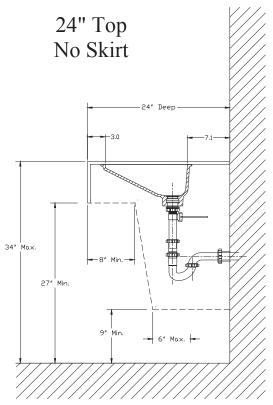


Figure K-1: DuPont™ Corian® 8252 with Overflow





SECTION B-B SCALE: FULL



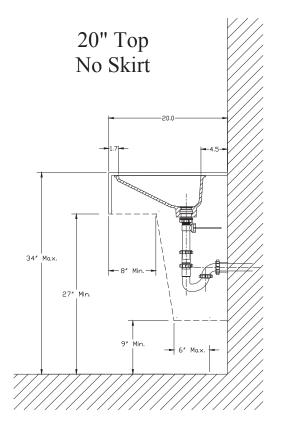
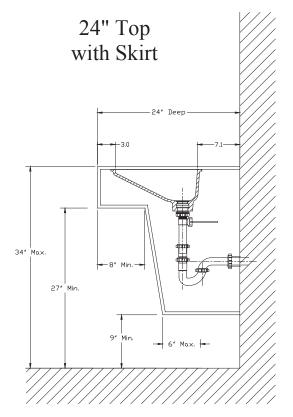


Figure K-3: DuPont™ Corian® 8252 installation without Skirt



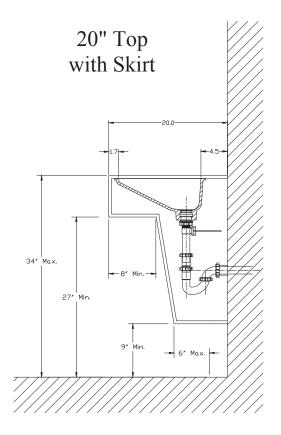


Figure K-4: DuPont™ Corian® 8252 installation with Skirt

L. DUPONT™ CORIAN® 8254

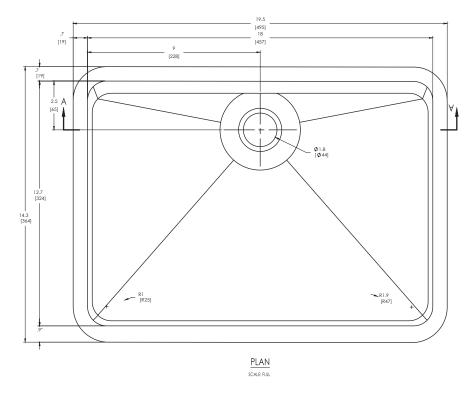


Figure L-1: DuPont™ Corian® 8254 with Integrated Front Overflow

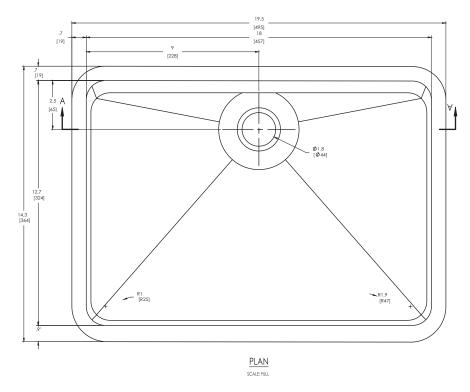
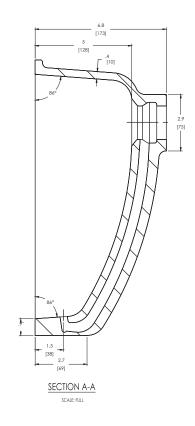
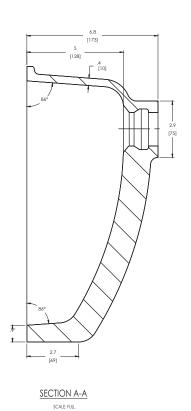
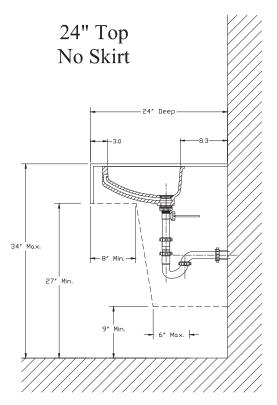


Figure L-2: DuPont™ Corian® 8254 with No Overflow







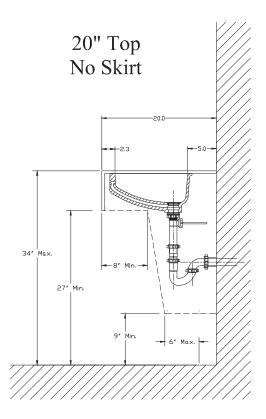
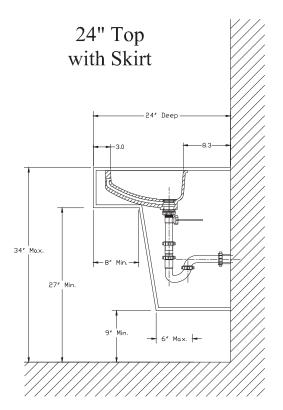


Figure L-3: DuPont™ Corian® 8254 installation without Skirt



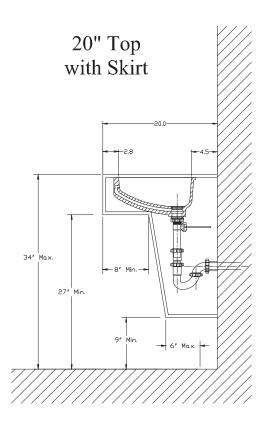


Figure L-4: DuPont™ Corian® 8254 installation with Skirt



REFERENCED DOCUMENT

2010 Americans with Disabilities Act (ADA) Standards for Accessible Design, Department of Justice. http://www.ada.gov/2010ADAstandards_index.htm

This information is based on technical data that E.l. du Pont de Nemours and Company and its affiliates ("DuPont") believe to be reliable, and is intended for use by persons having technical skill and at their own discretion and risk. DuPont cannot and does not warrant that this information is absolutely current or accurate, although every effort is made to ensure that it is kept as current and accurate as possible. Because conditions of use are outside DuPont's control, DuPont makes no representations or warranties, express or implied, with respect to the information, or any part thereof, including any warranties of title, non-infringement of copyright or patent rights of others, merchantability, or fitness or suitability for any purpose and assumes no liability or responsibility for the accuracy, completeness, or usefulness of any information. This information should not be relied upon to create specifications, designs, or installation guidelines. The persons responsible for the use and handling of the product are responsible for ensuring the design, fabrication, or installation methods and process present no health or safety hazards. Do not attempt to perform specification, design, fabrication, or installation work without proper training or without the proper personal protection equipment. Nothing herein is to be taken as a license to operate under or a recommendation to infringe any patents. DuPont shall have no liability for the use of or results obtained from such information, whether or not based on DuPont's negligence. DuPont shall not be liable for (i) any damages, including claims relating to the specification, design, fabrication, installation, or combination of this product with any other product(s), and (ii) special, direct, indirect or consequential damages. DuPont reserves the right to make changes to this information and this disclaimer periodically for any updates or changes. Your continued access or use of this information shall be deemed your acceptance of this disclaimer and any changes and

© E.I. du Pont de Nemours and Company 2014. All rights reserved.

The DuPont Oval, DuPont™ and Corian® are trademarks or registered trademarks of E.I. du Pont de Nemours and Company ("DuPont") or its affiliates. K-27499 10/14