Jazz improvisation 1 Handbook



Jazz Improvisation 1 Handbook

TABLE OF CONTENTS

1	How to	o Practice	Jazz
---	--------	------------	------

- 3 Major Scales and Arpeggios
- 4 Mixolydian and Dorian Scales
- 5 Melodic Minor Scales and Arpeggios
- 6 The Blues
- 7 Blues Heads
- 8 Blues Piano Comping
- 9 Blues Bass Lines
- 10 Blues Scales
- 11 Modes of the Major Scale
- 12 Modes of the Melodic Minor Scale
- 13 Herbie Hancock -- Cantaloupe Island
- 14 Cantaloupe Island Piano and Bass
- 15 Tools for Improvisation
- 16 Pentatonic Scales
- 17 Miles Davis -- Milestones
- 18 The ii-**V**7-**l**
- 19 ii-V7-I Licks and Patterns
- 20 ii-V7-I Progressions
- 21 Digital Patterns
- 22 John Coltrane's Solo on Giant Steps
- 23 Minor ii-V7-l's
- 24 Diminished and Augmented Scales
- 25 Dealing with Complicated Chords
- 26 Circle of 4ths
- 27 How to Read Chord Symbols
- 28 How to Learn Tunes
- 29 How to Transcribe from a Recording
- 30 Most Significant Jazz Recordings
- 31 Important Jazz Musicians
- 32 Tunes to Know
- 33 Internet Resources

How to Learn Jazz

Contrary to what many people believe, learning to play jazz is not a mystical or unusually complicated process. Like any other art form, it can be reduced to a few simple, structured guidelines to focus your mind and body, and let your creative spirit soar where it may. The four steps for learning to play jazz are:

- 1. Practice Fundamentals
- 2. Technical Practice
- 3. Play Music!
- 4. Listen
- **1. Fundamentals.** This is the bread and butter of your practice routine, and is the first thing that you practice every day. Listen to almost all great jazz players (especially those of the modern era) and you will notice one thing in common they all play their instrument *extremely* well. I cannot over-stress the importance of this part of your practice, particularly in the early stages of your musical development.

This is the time where you learn how to use your tools and perfect your technique. Anything that you might ever need to play creative and inspiring jazz must be worked on here, including sound, pitch, time, range, dynamics, breath control, finger dexterity, extended techniques, and anything else that you will help you excel on your instrument.

2. **Technical Work.** This type of work is where you develop your vocabulary and is encompasses most of our work in a jazz improvisation class. Stick to mostly jazz-related practicing here, including scales, arpeggios, modes, patterns, licks, and anything else that you can think of that will give you a more complete "toolbox." There are literally hundreds of books full of examples of this sort of thing (find them in the Jamey Aebersold catalog at www.jazzbooks.com). A couple of the best are Jerry Coker's *Patterns for Jazz* and David Baker's *Modern Concepts in Jazz Improvisation*

It is especially important for you to be creative in this type of practice. It is extremely easy to get bored playing nothing but scales and patterns all day, which is the last thing you would want. Anything that you can do to create interest in this type of practice will greatly help you. Play scales forwards and backwards, in different intervals, and starting on each note. Practice technique with play-along records. Trade off scales and patterns with a friend. Make up games to challenge yourself. Work on soloing over songs using only *one* specific technique at a time.

3. Play! At this point, you're just working on music, so turn your brain off and leave all the technical work in the practice room. If you've worked on it enough, you'll have the licks when you need them. Fundamentally, jazz is about making a creative musical statement and sounding different than anyone else, which is hard to do if you're simply combining different patterns in a practiced or calculated way. Try to say something emotional with your music. Tell a story!

Again, there are many different ways to work on music so mix it up and keep yourself interested. Play with play-alongs (the best being the 100+ volumes in the Aebersold series) and computer programs like *Band-in-a-Box*. Perform along with actual recordings—use headphones or turn the volume up enough so that it sounds like you're actually in the band. Even better, play live with other people. Put together jam sessions. Grab a piano player and play tunes together. Find any opportunity to actually play music, and the more talented the other players, the more you will learn. Remember, all the technique in the world matters little if you can't make music.

4. Listen Actively. Jazz is one of the few forms of music where not only is it okay to imitate others, it is often considered an honor. If a picture is worth a thousand words, a recording is worth a thousand textbooks in terms of the sheer amount that you can learn. Your jazz collection should be constantly expanding, so look to sources such as used-CD stores and *Ebay* for cheap recordings. It is generally not enough to just have music going while you are in the car or otherwise occupied—set aside actual time for dedicated listening. Better yet, listen with a friend and discuss what you hear.

Included with this is transcription. Learn solos and melodies both by writing them down and by learning by ear and playing on your instrument. When transcribing, try to learn *everything* that the artist is doing, not just notes and rhythms. Some of the most inspiring moments I have ever had were during live performances, so seek these out any chance you get. From local groups at clubs and coffee shops to major artists performing in concert halls, there is constantly jazz going on around you. Listen!

Remember, jazz is <u>FUN</u>! Practice hard, practice smart, and play **MUSICALLY!**

Major Scales and Arpeggios



Practice Orders

Circle of 4ths
$$C - F - Bb - Eb - Ab - Db - Gb - B - E - A - D - G$$

Half Steps $C - Db - D - Eb - E - F - Gb - G - Ab - A - Bb - B$


Whole Steps $C - D - E - Gb - Ab - Bb$
 $Db - Eb - F - G - A - B$

Major Thirds $C - Eb - Gb - A$
 $Db - E - Gb - A$
 $Db - E - Gb - Bb$
 $D - Gb - Bb$


Mixolydian Scales



Melodic Minor Scales and Arpeggios



The Blues



Blues Heads



Blues Piano "Comping"



Mix and vary these rhythms and chord voicings to create your own blues comping. Don't limit yourself to the options here -- listen to recordings to find new possibilities. Some things to notice:

- → The left hand almost always plays scale degrees **3 and 7**. Generally avoid the root when playing with a bass player.
- → Notice how each chord "flows" into the next without having to move your hand too much. Try to always look for smooth voice-leading when constructing your chords.
- → More advanced players will often anticipate the chord change instead of following it (see pickup to bar 2 below)



Blues Bass Lines



Rules for creating bass lines:

- → Always play the root of the chord on the downbeat
- \rightarrow Try to put a chord tone (1,3,5,7) on the third (strong) beat
- → Be careful about jumping away from a non-chord tone--stepwise motion is better



Ways of making interesting bass lines:

- → Mix up using chord tones and passing (chromatic) notes
- → Try to use the full range of the instrument -- don't be afraid of the higher notes!
- → Look for an interesting mix of steps and leaps
- → Don't only be restricted to quarter notes -- an occasional eighth or half note goes a long way




Blues Scales



The Blues Scale can be a dangerous weapon. Do not overuse it! Remember that the Blues Scale can be used with surprisingly excellent results on tunes that do not follow the blues form, particularly rock and funk songs.





Modes of the Major Scale



Modes of the Melodic Minor Scale




Modal Jazz -- Cantaloupe Island

Herbie Hancock

Medium Rock



Modal jazz tunes have very few chords, but unlike the blues, there rarely is one chord or scale that works over the entire form. Learn each scale carefully and always stay aware of the form so that you make the chord changes at the right time. Modal tunes can be tricky because it is easy to lose track of the form. Try to look for certain notes that work over multiple chord changes -- they can be used as a bridge between chords.



Cantaloupe Island Piano and Bass

Medium Rock



Like all jazz tunes, these piano compings and bass lines can be varied during the course of the piece, particularly during improvised solos. However, be careful of taking too free an approach, as you would in a swing tune. One of the most cohesive elements of a rock song is the rhythmic groove, and any variation on the standard pattern should not disturb the fundamental groove. Start simple!



Tools for Improvisation (add your own)

<u>Notes</u>	
Notes Rhythms Dynamics	
Dynamics	
	

Pentatonic Scales



Although a **PENTATONIC** scale can mean any scale with five notes, it usually refers to the scale made up of the first, second, third, fifth, and sixth degrees of the major scale. Get used to thinking of pentatonics of a collection of notes rather than a scale to be played from top to bottom. Look below at the modes of the pentatonic scale:



Practice pentatonics in modes using exercises like the one below. Make sure to transpose into all 12 keys.




What pentatonic scales work over which chords:

- →Over Major chords, use the pentatonics built on the **1 and 5** (2, 6, and 7 for altered sounds) scale degrees
- \rightarrow Over Dominant chords, use the pentatonics built on the 1, \flat 3, and 4 (\flat 7 for altered sounds) scale degrees
- \rightarrow Over Minor chords, use the pentatonics built on the $\[\]$ 3, 4, and $\[\]$ 7 scale degrees

Pentatonics work great on the blues! Look at the similarities between the minor pentatonic and the blues scales:




Medium-Up Swing



The ii-V7-I Progression

Found more often than any other type of progression in jazz (in almost every standard and over 80% of tunes) is the ii-V7-I progression. It is called this because it is made up of the chords built on the **2nd scale degree**, **the 5th degree and the root**. The **ii** chord is always **minor**, the **V7** chord is always dominant, and the I chord is always major. The progression can also exist in smaller pieces, such as a ii-V7 or a V7-I. Take a look at some samples below:




Try to figure out all of the possible ii-V7-I's. The Circle of 4ths can be very helpful here, but try to commit them to memory as soon as possible. Playing on ii-V7-I's is easier than you might think. Remember that we play the **Dorian** mode on minor seventh chords, the **Mixolydian** mode on dominant seventh chords, and the **Ionian** mode on major chords. With that in mind, look at the collection of notes used to play a simple ii-V7-I in the key of C:



All of the scales are the same! This works for any ii-V7-I progression. All of the notes that work over the entire progression come from the major scale in the key of the ii-V7-I. However, while you can use the same collection of notes, it is still extremely important to practice scales, arpeggios, and patterns for each chord in the ii-V7-I. After all, if you play the arpeggio **C-E-G-B** over a **G7** chord, it will not have the correct G dominant seventh sound, even though the notes are technically correct.

Remember that the most important notes of the chord are the 3rd and the 7th. Notice that in the ii-V7-I progression, the 7th of the ii chord resolves smoothly to the 3rd of the V7 chord, which then becomes the 7th of the I chord. This is called the **7th-3rd resolution** and is extremely important in learning to effectively play ii-V7-I's.

Try to play lines like the second example where the 7th-3rd resolution is built into your musical line. Smooth voice-leading is an important part of constructing an exciting and intelligent jazz solo. Notice how chord tones almost always fall on strong beats (1 and 3) and the passing tones that are not part of the chord are usually on offbeats.




ii-V7-I Licks

Licks will be given in two keys. As always, make sure to learn them in all twelve. Use the progressions sheet on the next page to help.



ii-V7-I Chord Progressions









ii-V7 Chord Progressions





Practice all **ii-V7-I** and **ii-V7** voicings over these sets of chord changes. Once you get more comfortable with the patterns, start mixing up the progressions. You can play these chord progressions from top to bottom or right to left as well as a completely random order.

Also, find tunes with lots of **ii-V7-I**'s and **ii-V7**'s to practice these voicings over. Good examples include **Satin Doll**, **Afternoon in Paris**, **Just Friends**, and **Recordame**.

Digital Patterns



Permutations of 1-2-3-5

1-2-3-5	2-1-3-5	3-1-2-5	5-1-2-3
1-2-5-3	2-1-5-3	3-1-5-2	5-1-3-2
1-3-2-5	2-3-1-5	3-2-1-5	5-2-1-3
1-3-5-2	2-3-5-1	3-2-5-1	5-2-3-1
1-5-2-3	2-5-1-3	3-5-1-2	5-3-1-2
1-5-3-2	2-5-3-1	3-5-2-1	5-3-2-1



Other Useful Patterns

1	^	1 1
-1	-2-	I – Z

1-2-3-1

1-3-5-7

1-7-6-5


etc.....

These patterns can be adapted to whatever chord symbol you are presented with. For example, the pattern **1-3-5-7** over a Major Seventh Chord can be adapted to **1-3-5-b7** for a Dominant Seventh, **1-b3-5-b7** for a Minor Seventh, and **1-b3-b5-b7** for a Diminished Seventh Chord.

This is an excellent way to learn the chord changes to new tunes. Pick one pattern and repeat it over the entire tune until you feel comfortable, and then change the pattern. Remember, John Coltrane's impressive solo on *Giant Steps* is almost entirely built off of scales, and the two patterns 1-2-3-5 and 1-3-5-7.

John Coltrane's Solo on Giant Steps **Fast swing** E₂ A[♭]Maj⁷ F^{\sharp_7} B^7 EMaj⁷ G^7 CMaj⁷ B^7 B♭_7 <u>3</u> $A^{\flat}Maj^{7}$ $E^{\flat 7}$ D-7 G^7 G^7 EMaj⁷ CMaj⁷ <u>3</u> <u>1</u> $F^{\sharp}m^7$ CMaj⁷ \mathbf{B}^7 B[♭]-7 $E^{\flat 7}$ EMaj⁷ <u>2</u> <u>3</u> D-7 B^b-7 -3 CMaj⁷ A^bMaj⁷ G^7 $A^{\frac{2}{b}}Maj^7 B^7$ $F^{\#_{-}7}$ \mathbf{B}^7 EMaj⁷ CMaj⁷ G^7 A[♭]Maj⁷ $E^{\flat 7}$ CMaj⁷ D-7 G^7 G^7 EMaj⁷ B[♭]-⁷ $E^{\flat 7}$ F#_7 EMaj⁷ CMaj⁷





The Minor ii-V7-I Progression

The Minor ii-V7-I progression is similar to the ii-V7-I that you are familiar with, except that its target chord is minor instead of major. While the scale degrees for the chords are the same (II, V, and I), the qualities are somewhat different. The ii chord is always **half-diminished**, the V7 chord is always **altered**, and the I chord is **minor**. Here are some examples of a minor ii-V7-I progression:




Sometimes, the ii chord is written as a $-7(\flat 5)$, which is essentially the same as half-diminished. The V7 chord also sometimes has the alterations spelled out. And occasionally, the I chord can be major instead of minor. Here are a few more examples of minor ii-V7-I progressions that you might see:



Unfortunately, all of these different chords cannot be accommodated with the same set of notes, as is the case with the major ii-V7-I progression. Instead, you must use different modes of the melodic minor scale. The ii chord is played by the melodic minor scale a **minor third higher**. The V7 chord is played by the melodic minor scale **one half-step higher**. And finally, over the one chord you can use its own melodic minor scale. Here are some examples (the arrows indicate which melodic minor scale it is):



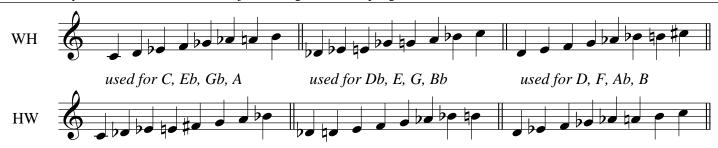
Here are a few licks that will work over a standard minor ii-V7 progression. Make sure to transpose them into all twelve keys and also practice them ending up on the minor and major I chords. Good tunes to start working on minor ii-V7-I's include *Stella by Starlight, What is This Thing Called Love, Autumn Leaves,* and *I'll Remember April.*




Diminished and Whole-Tone Scales

The term "symmetrical scales" refers to scales that, instead of coming from any particular key, are artificially created by a regular repeating pattern of whole and half steps. The most commonly used of these are the diminished and whole-tone scales, each of which are used often in modern jazz.

There are two forms of diminished scale, one that uses the pattern WHWHWHWH, and one that is HWHWHWHW. In either case, because the pattern is so repetitious, it means that there are really only 3 diminished scales as the same one can be used for 4 different keys. Try playing the C diminished scale starting on Eb, Gb, and A. Notice how the pattern is exactly the same. Also notice how the Db WH scale is exactly the same as the C HW scale, just starting one half-step higher. Even less to learn!




The WH diminished scale gets played over diminished-7th chords. There are no "avoid" notes in diminished scales, so almost everything you can play will sound good. The HW diminished scale can be played over 7(\$\delta 9\$) chords, although you can also use it for chords with more alterations, such as a \$\psi 9\$ and a \$\pm 11\$. Because the scale is so repetitive, there are endless licks that can be made up. Here are some possibilities using the scale in the key of C. Be sure to transpose to the other keys:




The whole-tone scale is the other commonly used symmetrical scale. As its name implies, the scale is made up completely of whole steps. As with the diminished scale, its repeating pattern allows the same scale to be used over different keys -- in this case, there are only two whole-tone scales that you need to learn.

The whole-tone scale can be used over 7(\$\$5\$) chords, 7+ or 7aug (which means augmented) chords, or as a chromatic alteration to a standard dominant-7th chord. There are no avoid notes with this scale, everything sounds equally correct. Because there is so little contrast between the intervals, the sound of the whole tone scale can be a bit outdated, and it is recommended that you use it in small doses to avoid boredom. Here are the two whole-tone scales and a few licks to practice (again, remember to transpose):




Dealing with Complicated Chords

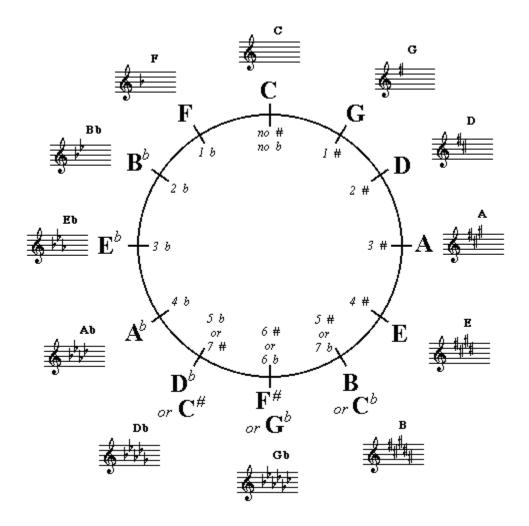
For most younger improvisers, chords with alterations present more of a challenge than they are used to handling. Usually what ends up happening is the alteration gets skipped entirely and some form of major scale is played, which, of course, leads to clashes with the rhythm section and "wrong" notes. Here is some simple formulas for playing the correct alterations on 6 of the most common complicated chord types. In each case, the notes include the 3rd and 7th (the two most important notes in any chord) and a major triad in a different key. This triad will cover all of the correct altered notes in each chord.



You can create your own exercises based on these triads to practice playing over altered chords. I recommend that you try to commit the chart above to memory as soon as possible to avoid depending too much on written music. A few possibilities for an exercise are shown below:




Circle of 4ths



The Circle of 4ths is useful in practicing jazz because it uses the most common chord movement: by 4ths. This can be found in the movement from the dominant to the tonic, and is the basic movement of the ii-V7-I. Memorize this progression as soon as possible as you will see it time and time again, both in jazz education and in many standards and other songs.

Practice scales, arpeggios, patterns, and anything else you can think of around the Circle of 4ths. Try practicing major scales and arpeggios by only looking at the Circle and the number of accidentals in each key instead of the notes of the scale itself

How to Read Chord Symbols



How to Learn Tunes

- 1. Listen to the song! Listen until you have the major details memorized. Try to not only pay attention to the melody line (or your own instrument) but spend some time focusing on each member of the rhythm section. Can you hear the chord changes? Can you find the form? If you can, find multiple recordings.
- 2. Learn the melody, by memory if possible. Play along with your recording. If the melody has a verse at the beginning, learn that too. Even better than reading the head out of a fake book is learning it by ear from a recording.
- 3. Determine the form of the tune. Is it blues? AABA? ABAC? How many bars is it? If it falls into one of these standard types, it will make your job much easier.
- 4. Learn the chord changes. Use a fake book if necessary, but be careful to find one that is reliable. The Jamey Aebersold series of books is usually very accurate.
- 5. Work over the chord changes. Play scales, arpeggios, and digital patterns. Hold the 3rds and 7ths. Use a play-along record or a metronome to help you keep good time. Can you *say* the 3rds and 7ths in time with the metronome?
- 6. Find the connections between the chord changes. Is there a section that is repeated in a different key? Is there a series of dominant seventh chords descending in whole steps? Where are the ii-V7-I's?
- 7. If there are chords or sequences of chords that you find difficult, isolate them and practice them individually. Use a play-along, computer software, or just play with a metronome. Don't be afraid to write in ideas in your music. Jazz masters such as John Coltrane and Clifford Brown would spend hours practicing the exact licks that they would later perform.
- 8. Improvise on the chord changes. Again, use a play-along, computer, metronome, or find a friend to comp on piano. Play at a variety of tempos and styles. As soon as you are able, play from memory. Don't forget to utilize your "tools" don't just play a boring stream of eighth notes!
- 9. Learn the tune in a different key. Particularly if you have to play with singers, songs may not always be in the expected key. Plus, it's great ear training and you might be surprised at how much differently you improvise in Db than C.
- 10. Are there lyrics? Learn them it will make a difference how you approach both the melody and the improvisation.
- 11. Finally, have fun! Learning jazz is serious work, but performing it is a thrill that you are lucky to have experienced!

How to Transcribe from a Recording

Transcription can be one of the most valuable ways to learn jazz. All of the book learning you can ever do will never compare to the amount of information you can get from a single recording. While there are many books of transcribed solos available, the real value is in doing the work, and you will not learn nearly as much by playing off of someone else's transcription. Here are some basic steps to follow:

- 1. Listen to the tune! Before ever picking up a pencil or your horn, you should be intricately familiar with the tune and the solo you are about to work on. Listen not just to the notes and rhythms, but also to dynamics, articulation, inflection, and what the rhythm section is doing.
- 2. Plot out the form of the tune. How many choruses does the soloist play? How many bars in each chorus? Is the form AABA? ABAC? Blues? Rhythm Changes? Sketch out empty space in your manuscript book that shows the form, drawing double bars often to delineate new sections. Make sure to leave enough space to fill in the solo.
- 3. If you can get the chord changes, it will be extremely helpful. For more advanced transcribers, try to figure them out by ear. If you are having a difficult time, look up the changes to the tune in a fake book. Beware of inaccuracies—use a reliable source!
- 4. I recommend working in sections from here, 8 or 16 bars at a time. That will allow you to focus on smaller parts of the form while still seeing quick results.
- 5. Figure out the rhythm of the solo. You might want to sketch it into your transcription or make notation on some scrap paper. If it helps, tap your hand or your foot. Saying the beats out lead also helps in more complicated solos.
- 6. Figure out the pitches for the rhythms you just identified. You may need to play the recording a number of times to hear them. A quick trigger finger on the "Pause" button will help considerably. You will probably need your horn or a piano to help here. If you are having trouble, look to the chord changes for guidance. Does what you're hearing fit?
- 7. Add dynamics, articulations, and inflections. Be thorough and specific, adding word descriptions such as "Lay back" when necessary. Try to capture as much of the artist's sound in your transcription as possible.
- 8. Play your work with and without the recording. Memorize it. Analyze it. Borrow licks and use them in your own solos. Learn them in all 12 keys. You will be amazed at how much you can get out of each transcribed solo!

Most Significant Jazz Recordings

Cannonball Adderley - Cannonball & Coltrane

Cannonball Adderley - Somethin' Else

Gene Ammons - Boss Tenors

Louis Armstrong - Genius of Louis Armstrong

Louis Armstrong - Hot Fives and Hot Sevens

Chet Baker - Playboys

Count Basie - & Joe Williams

Count Basie - The Best of Count Basie Big Band

Sidney Bechet - Louis Armstrong & Sidney Bechet

Bix Beiderbecke - The Bix Beiderbecke Story

Art Blakey - A Night at Birdland, Vol. 1&2

Art Blakey - Moanin'

Art Blakey - Ugetsu

Clifford Brown - Brown/Roach Inc.

Clifford Brown - More Study in Brown

Clifford Brown - Study in Brown

Ray Brown - Don't Forget the Blues

Dave Brubeck - Time Out

Kenny Burrell - & John Coltrane

Paul Chambers - Chambers Music

June Christy - The Misty Miss Christy

June Christy - Something Cool

Sonny Clark - Leapin' and Lopin'

Ornette Coleman - Free Jazz

Ornette Coleman - The Shape of Jazz to Come

John Coltrane - & Johnny Hartman

John Coltrane - A Love Supreme

John Coltrane - Ballads

John Coltrane - Blue Train

John Coltrane - Giant Steps

John Coltrane - My Favorite Things

Chick Corea - Light as a Feather

Chick Corea - Now he Sings, Now he Sobs

Miles Davis - Bitches Brew

Miles Davis - Cookin'

Miles Davis - Kind of Blue

Miles Davis - Milestones
Miles Davis - Miles Smiles

Miles Davis - My Funny Valentine

Miles Davis - Relaxin'

Miles Davis - 'Round About Midnight

Miles Davis - Seven Steps to Heaven

Miles Davis - Steamin'

Eric Dolphy - Out to Lunch

Kenny Dorham - Una Mas

Duke Ellington - Hi-Fi Ellington Uptown

Duke Ellington - Money Jungle

Bill Evans - Intermodulation

Bill Evans - Sunday at the Village Vanguard

Bill Evans - Undercurrent

Bill Evans - Waltz for Debby

Art Farmer - Modern Art

Ella Fitzgerald - Jazz Masters 6

Carl Fontana - 5 Star Ed.

Carl Fontana - The Great Fontanaa

Red Garland - Groovy

Erroll Garner - Concert by the Sea

Stan Getz - For Musicians Only

Stan Getz - Stan Getz and Bill Evans

Joao Gilberto - Stan Getz and Astrud Gilberto

Dizzy Gillespie - Duets

Dizzy Gillespie - Groovin' High

Dizzy Gillespie - Jazz at Massey Hall

Dizzy Gillespie - Sonny Side Up

Benny Goodman - Carnegie Hall Concert - 1938

Dexter Gordon - Ballads

Grant Green - Born to be Blue

Grant Green - Feelin' the Spirit

Grant Green - Idle Moments

Johnny Griffin - A Blowin' Session

Johnny Griffin - Introducing

Slide Hampton - World of Trombones

Herbie Hancock - Empyrean Isles

Herbie Hancock - Maiden Voyage Herbie Hancock - The Prisoner

Johnny Hartman - I Just Dropped By to Say Hello

Coleman Hawkins - Body and Soul

Joe Henderson - In 'N Out

Joe Henderson - Inner Urge Joe Henderson - Mode for Joe

Joe Henderson - Lush Life

Joe Henderson - Page One

Woody Herman - Keeper of the Flame

Earl Hines - Louis Armstrong and Earl Hines

Billie Holiday - The Billie Holiday Story

Freddie Hubbard - Hub Tones

Freddie Hubbard - Open Sesame

Freddie Hubbard - Ready for Freddie

Freddie Hubbard - Red Clay

Bobby Hutcherson - Oblique

Milt Jackson - Bags Meets Wes

J.J. Johnson - The Eminent, Vol. 1

Stan Kenton - Duet

Lee Konitz - Subconscious-Lee

Wynton Marsalis - J Mood

Pat Metheny - Road to You

Charles Mingus - Mingus Ah Um

Blue Mitchell - The Thing to Do

Hank Mobley - Soul Station

Hank Mobley - The Turnaround!

Modern Jazz Quartet - European Concert

Thelonious Monk - Brilliant Corners

Thelonious Monk - With John Coltrane

Wes Montgomery - Full House

Wes Montgomery - Incredible Jazz Guitar

Wes Montgomery - Smokin at the Half Note

Lee Morgan - Cornbread

Lee Morgan - The Sidewinder

Jelly Roll Morton - The King of New Orleans Jazz

Gerry Mulligan - Walkin' Shoes

Oliver Nelson - Blues and the Abstract Truth

Charlie Parker - Bird & Diz

Charlie Parker - Now's the Time

Charlie Parker - The Dial Sessions

Oscar Peterson - Plays Count Basie

Bud Powell - The Amazing, Vol. 1

Bud Powell - The Genius Of Sonny Rollins - Newk's Time

Sonny Rollins - Plus Four

Sonny Rollins - Saxophone Colossus

Sonny Rollins - Tenor Madness

Frank Rosolino - Free for All

Trank Rosolino - Free for All

Wayne Shorter - Speak No Evil

Horace Silver - Blowin' the Blues Away

Horace Silver - Cape Verdean Blues Horace Silver - Song for My Father

Bessie Smith - Nobody's Blues but Mine

Jimmy Smith - Back at the Chicken Shack

Johnny Smith - Moonlight in Vermont Sonny Stitt - Constellation

Art Tatum - The Tatum Solo Masterpieces

Stanley Turrentine - Sugar

McCoy Tyner - The Real McCoy

Sarah Vaughan - Live in Japan

Nancy Wilson - With Cannonball Adderley

Larry Young - Unity

Lester Young - The Pres. Plays w/ Oscan Peterson

Important Jazz Musicians

TRUMPET

Nat Adderley, Louis Armstrong, Chet Baker, Bix Beiderbecke, Wayne Bergeron, Terrance Blanchard, Randy Brecker, Clifford Brown, Don Cherry, Miles Davis, Kenny Dorham, Dave Douglas, Harry "Sweets" Edison, Roy Eldridge, Jon Faddis, Maynard Ferguson, Dizzy Gillespie, Tim Hagans, Roy Hargrove, Tom Harrell, Freddie Hubbard, Ingrid Jensen, Thad Jones, Wynton Marsalis, Lee Morgan, Michael Phillip Mossman, Fats Navarro, Joe "King" Oliver, Nicholas Payton, Claudio Roditi, Red Rodney, Arturo Sandoval, Woody Shaw, Bobby Shew, Marvin Stamm, Byron Stripling, Clark Terry, Cootie Williams

TROMBONE

Bob Brookmeyer, David Baker, Robin Eubanks, John Fedchock, Carl Fontana, Curtis Fuller, Urbie Green, Slide Hampton, Conrad Herwig, J.J. Johnson, Albert Mangelsdorf, Grachan Moncur III, "Tricky Sam" Nanton, Edward "Kid Ory", Bill Reichenbach, Frank Rosolino, Jack Teagarden, Juan Tizol, Steve Turre, Bill Watrous, Phil Wilson, Kai Winding

TUBA

Bill Barber, Howard Johnson, Rich Matteson

ALTO SAXOPHONE

Cannonball Adderley, Benny Carter, Ornette Coleman, Hank Crawford, Paquito D'Rivera, Paul Desmond, Eric Dolphy, Lou Donaldson, Gary Foster, Kenny Garrett, Bunky Green, Johnny Hodges, Lee Konitz, Eric Marienthal, Jackie McLean, Roscoe Mitchell, Lanny Morgan, Oliver Nelson, Greg Osby, Charlie Parker, Art Pepper, David Sanborn, Sonny Stitt, Bobby Watson, Phil Woods

TENOR SAXOPHONE

Eric Alexander, Gene Ammons, Bob Berg, Michael Brecker, Don Byas, Ed Calle, George Coleman, John Coltrane, Eddie "Lockjaw" Davis, Joe Farrell, Frank Foster, Von Freeman, Stan Getz, Benny Golson, Dexter Gordon, Johnny Griffin, Steve Grossman, Billy Harper, Coleman Hawkins, Jimmy Heath, Joe Henderson, Clifford Jordan, Harold Land, Dave Liebman, Charles Lloyd, Joe Lovano, Branford Marsalis, Don Menza, Bob Mintzer, Hank Mobley, James Moody, Chris Potter, Joshua Redman, Sonny Rollins, David Sanchez, Pharoah Sanders, Archie Shepp, Wayne Shorter, Zoot Sims, Sonny Stitt, Stanley Turrentine, Ben Webster, Walt Weiskopf, Lester Young

BARITONE SAXOPHONE

Pepper Adams, Nick Brignola, Harry Carney, James Carter, Serge Chaloff, Ronny Cuber, Gerry Mulligan, Gary Smulyan

SOPRANO SAXOPHONE

Sidney Bechet, Jane Ira Bloom, John Coltrane, Jan Gabarek, Kenny Garrett, Steve Lacy, Dave Liebman, Branford Marsalis, Wayne Shorter, Grover Washington

CLARINET

Paquito D'Rivera, Eddie Daniels, Buddy DeFranco, Johnny Dodds, Eric Dolphy (bass clarinet), Pete Fountain, Benny Goodman, Jimmy Guiffre, Woody Herman Pee Wee Russell, Artie Shaw, Tony Scott

FLUTE

Joe Farrell, Raashan Roland Kirk, Yusef Lateef, Hubert Laws, Dave Liebman, Herbie Mann, James Moody, James Newton, Joaquim Oliveros, Lew Tabakin, Dave Valentin, Frank Wess

GUITAR

John Abercrombie, George Benson, Kenny Burrell, Charlie Byrd, Charlie Christian, Larry Coryell, Al DiMeola, Herb Ellis, Tal Farlow, Freddie Green, Grant Green, Jim Hall, Stanley Jordan, Barney Kessel, Earl Klugh, Russell Malone, Pat Martino, John McLaughlin, Pat Metheny, Wes Montgomery, Mary Osborne, Joe Pass, Bucky Pizzarelli, John Pizzarelli, Jimmy Raney, Django Reinhardt, John Scofield, Mike Stern

PIANO

Toshiko Akiyoshi, Monty Alexander, Kenny Barron, Count Basie, Shelly Berg, Paul Bley, Joann Brackeen, Dave Brubeck, Nat "King" Cole, Chick Corea, Dorothy Donnegan, Kenny Drew, George Duke, Duke Ellington, Bill Evans, Victor Feldman, Tommy Flanagan, Hal Galper, Red Garland, Benny Green, Herbie Hancock, Lil Hardin-Armstrong, Barry Harris, Hampton Hawes, Earl Hines, Ahmad Jamal, Bob James, Keith Jarrett, Hank Jones, Wynton Kelly, Kenny Kirkland, John Lewis, Ramsey Lewis, Jim McNeely, Marian McPartland, Brad Meldau, Mulgrew Miller, Thelonious Monk, Phineas Newborn, Danilo Perez, Oscar Peterson, Michel Petrucciani, Bud Powell, Marcus Roberts, Ellen Rowe, George Shearing, Horace Silver, Art Tatum, Billy Taylor, Bobby Timmons, Lennie Tristano, McCoy Tyner, Chucho Valdez, Fats Waller, Cedar Walton, Kenny Werner, Mary Lou Williams, Teddy Wilson, Joe Zawinul

ORGAN

Joey DeFrancesco, Charles Earland, Larry Goldings, Richard "Groove" Holmes, Hank Marr, Jack McDuff, Jimmy McGriff, Jimmy Smith, Lonnie Smith, Larry Young

BÁSS

Jimmy Blanton, Ray Brown, Ron Carter, Paul Chambers, Stanley Clarke, John Clayton, Bob Cranshaw, Richard Davis, Jimmy Garrison, Eddie Gomez, Larry Grenadier, Charlie Haden, Percy Heath, Milt Hinton, Dave Holland, Marc Johnson, Sam Jones, Scott LaFaro, Cecil McBee, Christian McBride, Marcus Miller, Charles Mingus, George Mraz, Walter Page, Jaco Pastorius, John Patitucci, Gary Peacock, Heils Henning, Orsted Pedersen, Oscar Pettiford, Rufus Reid, Slam Stewart, Steve Swallow, Miroslav Vitous, Buster Williams, Victor Wooten

DRUMS

Louie Bellson, Ignacio Berroa, Cindy Blackman, Ed Blackwell, Art Blakey, Terry Lynn Carrington, Sid Catlett, Joe Chambers, Kenny Clarke, Jimmy Cobb, Billy Cobham, Steve Davis, Jack DeJohnette, Baby Dodds, Peter Erskine, Al Foster, Steve Gadd, Sonny Greer, Louis Haynes, Roy Haynes, Albert Heath, Billy Higgins, Steve Houghton, Elvin Jones, Jo Jones, Connie Kay, Gene Krupa, Mel Lewis, Victor Lewis, Shelly Manne, Joe Morello, Paul Motian, Adam Nussbaum, Sonny Payne, Buddy Rich, Danny Richmond, Max Roach, Zutty Singleton, Ed Soph, Grady Tate, Ed Thigpen, Peter Washington, Chick Webb, Dave Weckl, Lenny White, Tony Williams, Sam Woodyard

VIBRAPHONE

Gary Burton, Terry Gibbs, Lionel Hampton, Bobby Hutcherson, Milt Jackson, Mike Mainieri, Steve Nelson, Red Norvo, Tito Puente, Cal Tjador

PERCUSSION

Alex Acuna, Don Alias, Ray Barretto, Candido Camero, Luis Conte, Paulino de Costa, Giovanni Hidalgo, Airto Moreira, Tito Puente, Bobby Sanabria, Mongo Santamaria

VIOLIN

Regina Carter, Stephane Grappelli, Ray Nance, Jean Luc Ponty, Randy Sabine, Stuff Smith, Joe Venuti,

MALE VOCALISTS

Ernie Andrews, Louis Armstrong, Chet Baker, Tony Bennett, George Benson, Ray Charles, Freddy Cole, Nat "King" Cole, Harry Connick Jr, Bob Dorough, Billy Eckstine, Kurt Elling, Giacomo Gates, Joao Gilberto, Miles Griffith, Johnny Hartman, Jon Hendricks, Al Jarreau, Eddie Jefferson, Kevin Mahogany, Bobby McFerrin, Mark Murphy, Lou Rawls, Frank Sinatra, Clark Terry, Mel Torme, Joe Williams

FEMALE VOCALISTS

Karrin Allyson, Leny Andrade, Carmen Bradford, Dee Dee Bridgewater, Betty Carter, June Christy, Rosemary Clooney, Natalie Cole, Madeline Eastman, Ella Fitzgerald, Nnenna Freelon, Astrud Gilberto, Billie Holliday, Shirley Horn, Nancy King, Diana Krall, Cleo Laine, Peggy Lee, Abbey Lincoln, Carmen McRae, Jane Monheit, Anita O'Day, Dianne Reeves, Vanesa Rubin, Diane Schuur, Janis Segal, Bessie Smith, Sarah Vaughan, Dinah Washington, Cassandra Wilson, Nancy Wilson

VOCAL GROUPS

The Bobs, Boca Livre, The Four Freshman, The Hi-Lo's, Ladysmith Black Mambazo, Lambert, Hendricks, & Ross, Les Doubles Six, M-Pact, Manhattan Transfer, New York Voices, Rare Silk, The Ritz, Singers Unlimited, The Swingle Singers, Vocal Sampling, Voice Trek, Take 6, Toxic Audio, Vox One, Zap Mama

BIG BANDS

Toshiko Akiyoshi/Lew Tabackin Big Band, Count Basie, Bob Brookmeyer, Cab Calloway, Carnegie Hall Jazz Orchestra, Benny Carter, Clayton-Hamilton Jazz Orchestra, Jimmy Dorsey, Tommy Dorsey, Billy Eckstine, Duke Ellington, Gil Evans, Maynard Ferguson, Dizzy Gillespie, Benny Goodman, Gordon Goodwin's Big Phat Band, Fletcher Henderson, Woody Herman, Bill Holman, Harry James, Quincy Jones, Thad Jones/Mel Lewis, Stan Kenton, Gene Krupa, Lincoln Center Jazz Orchestra, Rob McConnell's Boss Brass, Glenn Miller, Bob Mintzer, Benny Moten, Sammy Nestico, Rob Parton, Don Redman, Buddy Rich, Doc Severinsen, Artie Shaw, Maria Schneider, Claude Thornhill, U.S. Air Force Airmen of Note, U.S. Army Blues, U.S. Army Jazz Ambassadors, U.S. Navy Commodores, Paul Whiteman,

Important Tunes to Know

BLUES STANDARDS LATIN

"C" Jam Blues A Fine Romance Corcovado Afro Blue All of Me Girl from Ipanema All Blues All of You Desafinado Au Privave All the Things You Are Blue Bossa Bessie's Blues Beautiful Love How Insensitive Billie's Bounce Days of Wine and Roses One Note Samba Don't Get Around Much Anymore Blue Trane Have You Met Miss Jones Recordame

Here's that Rainy Day Footprints How High the Moon Song for My Father Freddie Freeloader II Love You Ceora

Mr. P.C. I'll Remember April April in Paris Now's the Time Straight, No Chaser In a Mellow Tone Work Song It Don't Mean a Thing

Blues for Alice

Just Friends "RHYTHM" CHANGES Out of Nowhere

Someday My Prince Will Come Anthropology

Cottontail Stella by Starlight I Got Rhythm Stompin' At The Savoy Lester Leaps In Take the A Train

Oleo There is no Greater Love There Will Never be Another You Rhythm-A-Ning Webb City What is this Thing Called Love

Green Dolphin Street **BEBOP** Sweet Georgia Brown

A Night in Tunisia Satin Doll Cherokee Night and Day My Romance

Four In Your Own Sweet Way

Well You Needn't

BALLADS Groovin' High Take Five Joy Spring Angel Eyes Witch Hunt Moment's Notice **But Beautiful** Speak Low Scrapple from the Apple Chelsea Bridge

Solar God Bless the Child Hot House I Can't Get Started In a Sentimental Mood Donna Lee Nardis I Remember Clifford

Giant Steps Countdown Misty

Ko-Ko My Funny Valentine

Ornithology Naima

Perdido Round Midnight Afternoon In Paris Solitude

When I Fall in Love I Mean You Lady Bird Body and Soul Woody 'N You Mood Indigo

MODAL

Sugar

So What Impressions Maiden Voyage Cantaloupe Island My Favorite Things

OTHER

Speak No Evil Jordu

Waltz for Debby

Airegin Doxy Dolphin Dance

E.S.P. Nefertiti Pent-Up House

Seven Steps to Heaven

Sidewinder

Softly As in a Morning Sunrise

Manteca

Mercy, Mercy, Mercy Love for Sale Good Bait

JAZZ INTERNET RESOURCES

INFORMATION SITES

A Jazz Improvisation Primer: http://outsideshore.com/primer/primer

All About Jazz: http://www.allaboutjazz.com
AMG All Music Guide: http://www.allmusic.com

International Association of Jazz Educators: http://www.iaje.org

Jazz at Lincoln Center: http://www.jalc.org
Jazz Resource Center: http://www.jazzcenter.org

Jazz Roots: http://www.jass.com

Jazz Transcriptions: http://www.jazztranscriptions.com
Jazz Trumpet Solos: http://www.jazztrumpetsolos.com

JustJazz: http://www.justjazz.com

Music and Musicians Forums: http://www.sputnikmusic.com/forums

Smithsonian Jazz: http://www.smithsonianjazz.org

PUBLICATIONS

Down Beat Magazine: http://www.downbeat.com
Jazz Improv Magazine: http://www.jazzimprov.com

Jazz Times: http://www.jazztimes.com

SHOPPING

Double Time Records: http://www.doubletimejazz.com
Free Sheet Music: http://www.freesheetmusic.net

EJazzLines: http://www.ejazzlines.com

Jamey Aebersold Jazz: http://www.jazzbooks.com
Jazz Record Mart: http://www.jazzrecordmart.com
PG Music (Band-In-A-Box): http://www.pgmusic.com

Sher Music: http://www.shermusic.com
Sibelius: http://www.sibelius.com

INSTRUMENT SPECIFIC

International Association of Bassists: http://www.instituteofbass.com

International Trombone Association: http://www.ita-web.org
International Trumpet Guild: http://www.trumpetguild.org
Jazz Guitar Discussion Group: http://www.jazzguitargroup.com

Jazz Guitar Online: http://www.jazzguitar.be Learn Jazz Piano: http://www.learnjazzpiano.com

Online Drum Lessons: http://www.onlinedrumlessons.com

Sax on the Web: http://www.saxontheweb.net
Trumpet Herald: http://www.trumpetherald.com

Play-a-long CD Track Listing

- 1. Blues in (concert) Bb Medium
- 2. Blues in Bb Fast
- 3. Blues in Bb Bossa
- 4. Blues in Eb Medium
- 5. Blues in Eb Fast
- 6. Blues in F Medium
- 7. Blues in F Funk
- 8. Cantaloupe Island
- 9. So What
- 10. Impressions
- 11. Milestones
- 12. ii-V7-I Patterns
- 13. ii-V7 Patterns
- 14. Recordame
- 15. Ladybird
- 16. Just Friends