Education and Young People's Services

Young People Not in Education, Employment or Training (NEET)

Monthly Report - February 2016

Produced by: Management Information, KCC

Publication Date: 21 March 2016

The figures are based on the monthly submission made to DfE via NCCIS for Kent County Council . Academic age is the age of the young person on 31st August (i.e.: prior to the start of the academic year). The figures include all 16 -18 year olds based on academic age with a Kent County Council area postcode as their primary address.



Executive Summary

NEETs as a percentage of the 16-18 academic age group (Year 12, 13 and 14)

The NEET percentage includes an adjustment factor which assumes that 8% of currency expired not knowns are assumed to be NEET.

Dec-14	4.56	Dec-15	4.99
Jan-15	5.25	Jan-16	4.97
Feb-15	5.34	Feb-16	5.23

Not Knowns as a percentage of the 16-18 academic age group (Year 12, 13 and 14)

Dec-14	15.21	Dec-15	10.47
Jan-15	11.22	Jan-16	8.27
Feb-15	10.54	Feb-16	7.44

16-18 year old NEET by													
Vulnerable Group	Feb-16	Jan-16	Dec-15	Nov-15		Sep-15	Aug-15	Jul-15	Jun-15			Mar-15	
Children in Care	104	102	131	117	113	106	131	127	121	116	114	107	98
subset CIC resp. not known	0	0	3	3	3	3	3	4					
subset CIC KCC responsibility	84	84	106	98	92	88	103	98					
subset CIC OOC responsibility	20	18	22	16	18	15	25	25					
Caring for own child	211	196	180	154	131	124	292	290	281	267	253	237	230
Asylum seeker	4	2	4	3	7	3	4	4	4	4	4	4	4
Carer not own child	29	25	22	19	14	16	31	31	32	31	30	28	25
Substance Misuse	13	11	14	15	12	14	16	16	16	16	14	14	11
Care Leaver	46	43	8	9	8	9	41	40	38	38	38	38	37
subset CL resp. not known	0	0	0	0	0	1	0	0					
subset CL KCC responsibility	41	39	5	6	5	5	37	36					
subset CL OOC responsibility	5	4	3	3	3	3	4	4					
Supervised by YOT	65	50	47	38	82	89	91	91	87	89	83	83	77
Pregnancy	122	114	107	94	91	89	166	168	171	164	153	148	136
Parent not caring for own child	3	3	3	3	3	3	8	7	7	7	7	7	8
SEND (16-18 year olds)	261	244	206	186	163	173	221	212	194	198	191	193	174
SEND (19+ year olds)	49	65	74	79	84	91	841	839	849	841	836	837	833
Total 16-18 NEET with at least one vulnerable group	745	682	617	550	519	516	858	857	816	796	761	733	680

16-18 year old Not													
Knowns by Vulnerable Group	Feb-16	Jan-16	Dec-15	Nov-15	Oct-15	Sep-15	Aug-15	Jul-15	Jun-15	May-15	Apr-15	Mar-15	Feb-15
Children in Care	22	33	171	209	299	460	360	311	121	115	107	97	99
subset CIC resp. not known	0	0	0	0	0	1	1	1					
subset CIC KCC responsibility	11	18	97	121	176	253	204	177					
subset CIC OOC responsibility	11	15	74	88	123	206	155	133					
Caring for own child	22	20	23	28	36	36	84	75	48	45	45	38	38
Asylum seeker	6	7	9	19	7	13	30	25	13	12	12	9	10
Carer not own child	8	11	13	16	19	37	40	38	15	16	14	10	9
Substance Misuse	7	10	12	15	18	30	35	32	19	16	15	12	12
Care Leaver	31	42	5	5	4	5	37	35	21	19	18	18	16
subset CL resp. not known	0	0	0	0	0	0	0	0					
subset CL KCC responsibility	27	37	3	3	3	3	34	32					
subset CL OOC responsibility	4	5	2	2	1	2	3	3					
Supervised by YOT	11	11	30	34	90	109	91	76	37	26	15	12	5
Pregnancy	18	17	21	27	33	37	50	45	25	21	20	14	14
Parent not caring for own child	2	2	3	2	2	3	6	7	3	4	3	1	0
SEND (16-18 year olds)	118	167	337	429	642	1333	1011	954	330	314	298	279	284
SEND (19+ year olds)	197	236	262	292	349	504	2912	2886	2700	2693	2655	2548	2552
Total not known with at least one vulnerable group	221	283	522	657	976	1812	1531	1407	543	509	478	428	429

Please note the values in the above tables which show the breakdown of the Children In Care and Care Leaver sections - this is also replicated on the individual pages for each of the districts

Executive Summary - continued

Young People Not in Education, Employment or Training

Monthly Report – February 2016

1. Context

The data for February indicates that there has been both a numerical and a small percentage increase in the NEET population within the county during the last three months. The position for the Vulnerable Groups during the previous six months, between September 2015 and February 2016, reveals significant changes for the number of NEETs and Not Knowns. The number of:

- (i) NEETs has increased from 516 to 745 (+44.3%)
- (ii) Not Knowns has fallen, month on month, from 1812 to 221 (-87.8%)

The number of individuals becoming NEET increased during February amongst all three age groups, with the largest being amongst the 18 year old age group (+156). The number of those leaving the NEET group was also greatest amongst the 18 years age group (+107) with 16 year olds having the lowest number (+61).

Leavers / Joiners	16 Years	17 Years	18 Years	Total
Leavers	61	72	107	240
Joiners	94	134	156	384
Joiners> Leavers	-33	-62	-49	-144

The district data indicates there are five Districts with 200+ young people recorded as NEET. The partnership will continue to focus on specific activities:

Swale	340	7.0%
Canterbury	261	5.9%
Thanet	250	5.9%
Maidstone	246	4.9%
Gravesend	237	6.6%

2. Partnership Activities Undertaken to Support Delivery of the Strategy

Activities include:

Improving the KentChoices4U website to facilitate ease of access for young people and for professionals, the work has been led by Skills & Employability. The new site has an interactive map of the county which will enable the identification and contact details for all EET opportunities available to young people. This will enhance significantly the current publications of the "Kent District Offer".

The development of District Strategies for the NEET Reduction. The purpose of the Strategy is to provide a set of benchmarks to provide collaborative approaches between partners to deliver effective preventative interventions and support for those who have become NEET. Workshops have been delivered in Canterbury and in Thanet and a further one is scheduled for Swale towards the end of March

Identify the young people in Year 11, as part of the planning for the September Guarantee, who have yet to record an intended destination on the IYSS database. The plan is to make contact with all these young people, including those who are being educated at home, so that their support requirements can be assessed with a view to enabling them to make a successful transition and provide additional support

Events for young people, organised by Skills & Employability and Youth Hub Delivery Managers, to facilitate opportunities for them to meet EET opportunities for those in Year 12

Executive Summary - continued

Considerable progress being made to track young people recorded on IYSS as Not Known status and the outcomes are reflected in the data reported

Plans to strengthen and clarify the role of the Participation Pathways Operational Group are underway to ensure that there is representation from services responsible for each of the vulnerable groups. Representatives responsible for Youth Justice, Pupil Referral Units and Attendance and for those with special needs aged 18+ years will be invited to these meetings

Ongoing training of staff from different services on IYSS with the expectation that a higher number of users will lead to data being more readily entered and as a result its quality increasing

3. Management Information

Ongoing data processing work continues to be undertaken by the MIU (Education & Young People's Directorate) in the last month includes:

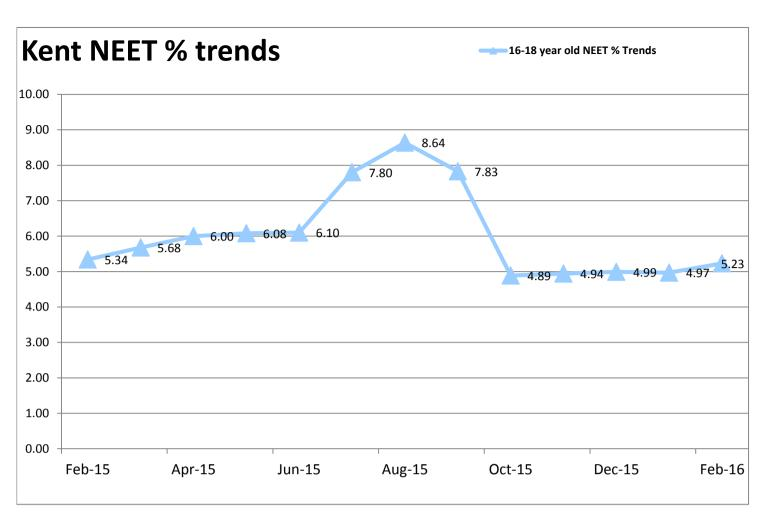
- (i) processing monthly updates from schools on joiners and leavers and colleges on joiners
- (ii) processing monthly updates from National Apprenticeship Service
- (iii) identifying possible not known matches with other CCIS databases nationally to agree the lead LA
- (iv) monitoring data quality and issues addressed with users to ensure records are updated

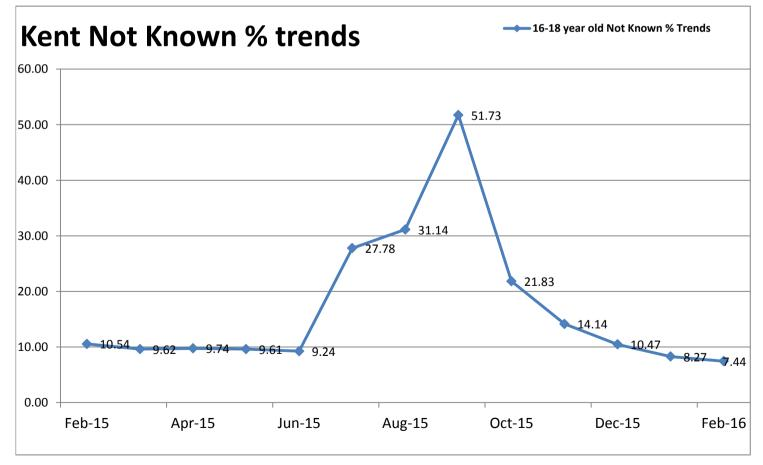
Education and Young People's Services Performance Management NEET Monthly Report - Kent

				NEET	ĺ						Not known	s	
16-18 year old NEET Summary	Total Cohort 16-18	No. NEET 16-18	% NEET 16-18	Target 16-18 Jan 2017	Diff from target	% NEET Age 16	% NEET Age 17	% NEET Age 18	Acad age 16	Acad age 17	Acad age 18	Total	% of cohort
Kent	53,190	2,531	5.23%	1.00%	4.23%	2.81%	4.78%	8.20%	429	1,236	2,290	3,955	7.44%
Ashford	4,747	184	4.33%	0.84%	3.49%	2.22%	3.81%	7.14%	31	98	205	334	7.04%
Canterbury	4,887	261	5.87%	0.82%	5.05%	4.11%	5.48%	8.04%	44	91	194	329	6.73%
Dartford	3,584	160	4.91%	1.02%	3.89%	2.36%	5.31%	7.20%	38	87	162	287	8.01%
Dover	3,933	156	4.36%	1.12%	3.24%	1.89%	4.59%	6.61%	31	94	174	299	7.60%
Gravesham	3,972	237	6.58%	1.01%	5.57%	4.01%	4.76%	11.04%	25	92	191	308	7.75%
Maidstone	5,446	246	4.93%	1.00%	3.93%	3.08%	4.53%	7.42%	41	128	216	385	7.07%
Sevenoaks	3,591	146	4.49%	0.66%	3.83%	1.58%	3.83%	8.58%	39	102	159	300	8.35%
Shepway	3,869	174	4.91%	1.21%	3.70%	2.43%	5.28%	6.98%	30	79	144	253	6.54%
Swale	5,369	340	6.97%	1.22%	5.75%	4.12%	6.22%	10.56%	44	139	266	449	8.36%
Thanet	5,298	250	5.21%	1.40%	3.81%	2.87%	4.96%	7.86%	50	134	271	455	8.59%
Tonbridge & Malling	4,498	183	4.42%	0.67%	3.75%	2.23%	3.88%	7.32%	33	101	177	311	6.91%
Tunbridge Wells	3,996	194	5.27%	0.66%	4.61%	2.03%	4.48%	9.49%	23	91	131	245	6.13%
16-18 year old NEET %													
Trends	Feb-16	Jan-16	Dec-15	Nov-15	Oct-15	Sep-15	Aug-15	Jul-15	Jun-15	May-15	Apr-15	Mar-15	Feb-15
Kent	5.23	4.97	4.99	4.94	4.89	7.83	8.64	7.80	6.10	6.08	6.00	5.68	5.34
Ashford	4.33	3.95	3.91	3.82	3.65	5.78	7.45	6.52	5.75	5.99	5.93	5.55	4.99
Canterbury	5.87	5.64	5.34	5.51	5.41	7.73	9.29	8.29	6.30	6.38	6.17	5.74	5.20
Dartford	4.91	4.55	4.70	4.55	4.44	7.90	8.13	7.15	4.97	5.09	5.40	5.27	5.12
Dover	4.36	3.93	4.43	4.22	4.28	7.85	9.27	8.07	6.02	6.00	5.85	5.67	5.19
Gravesham	6.58	6.46	6.36	6.50	6.93	11.30	10.23	9.57	6.97	6.80	6.44	6.00	5.82
Maidstone	4.93	4.88	4.97	4.61	4.47	6.59	7.85	7.19	5.73	5.60	5.46	5.07	4.70
Sevenoaks	4.49	4.18	4.27	4.23	4.26	6.26	5.58	5.18	4.33	4.26	4.14	4.01	3.66
Shepway	4.91	4.68	4.34	4.34	4.74	7.38	9.13	8.28	6.75	6.61	6.99	6.89	6.53
Swale	6.97	6.34	6.31	6.14	5.73	9.25	11.08	9.97	7.78	7.67	7.55	7.33	7.22
Thanet	5.21	5.35	5.31	5.54	5.37	10.31	11.81	10.59	7.55	7.46	7.34	6.77	6.77
Tonbridge & Malling	4.42	4.22	4.36	4.36	4.30	7.14	7.27	6.64	5.19	5.21	4.99	4.72	4.35
Tunbridge Wells	5.27	4.93	5.08	5.14	4.98	7.15	6.05	5.58	4.70	4.81	4.80	4.37	3.63
Tunbridge Wells 16-18 year old Not Known % Trends	5.27	4.93	5.08	5.14	4.98	7.15	6.05	5.58	4.70	4.81	4.80	4.37	3.63

16-18 year old Not Known % Trends	Feb-16	Jan-16	Dec-15	Nov-15	Oct-15	Sep-15	Aug-15	Jul-15	Jun-15	May-15	Apr-15	Mar-15	Feb-15
Kent	7.44	8.27	10.47	14.14	21.83	51.73	-	27.78	9.24		9.74	9.62	10.54
Ashford	7.04	7.92	10.19	13.13	19.94	46.41	25.99	22.43	9.97	10.28	10.08	9.89	9.89
Canterbury	6.73	7.37	9.17	12.02	19.23	49.22	33.31	28.20	8.56	9.15	8.97	8.36	9.22
Dartford	8.01	9.03	10.33	19.08	26.20	57.63	33.59	32.32	8.08	8.30	8.82	9.52	10.73
Dover	7.60	8.56	10.87	13.26	21.56	55.29	35.70	31.00	9.98	10.21	10.50	10.02	10.67
Gravesham	7.75	8.62	11.38	18.55	25.53	58.16	33.46	33.07	9.16	9.54	9.61	10.16	11.57
Maidstone	7.07	7.71	9.31	11.74	19.43	50.64	28.56	24.87	7.88	8.39	8.64	8.84	10.14
Sevenoaks	8.35	8.93	11.10	16.31	23.66	50.77	29.20	26.23	10.82	11.41	11.24	11.43	12.01
Shepway	6.54	7.35	10.26	12.16	20.00	46.57	28.18	25.10	10.00	10.13	9.92	9.64	10.28
Swale	8.36	9.35	11.32	13.57	20.43	49.92	32.70	28.47	9.20	9.54	9.48	9.03	10.76
Thanet	8.59	9.48	12.06	15.74	25.70	57.11	40.04	35.98	10.92	11.34	11.74	11.25	12.09
Tonbridge & Malling	6.91	7.91	10.14	12.93	21.00	52.63	28.13	24.98	8.42	8.86	9.29	8.86	10.05
Tunbridge Wells	6.13	6.77	9.52	13.22	21.02	47.37	23.14	20.39	8.02	8.28	8.68	8.98	9.34

NEETs based on length	of time in N					Equivalen		-	-	
		7-13	14-26	27-52	52+		7-13	14-26	27-52	52+
	0-6 weeks	weeks	weeks	weeks	weeks	0-6 weeks	weeks	weeks	weeks	weeks
Kent	140	270	498	842	781	99	295	763	464	875
Ashford	14	30	42	56	42	10	36	66	34	59
Canterbury	8	40	59	74	80	17	24	64	45	75
Dartford	6	11	24	73	46	3	16	45	30	63
Dover	14	18	35	31	58	7	23	51	37	63
Gravesham	17	20	43	90	67	5	19	54	50	76
Maidstone	10	27	46	90	73	7	23	60	46	91
Sevenoaks	3	11	33	52	47	2	12	37	26	31
Shepway	9	21	43	43	58	13	24	72	44	73
Swale	22	41	61	118	98	21	39	101	69	117
Thanet	20	25	52	63	90	8	40	112	38	116
Tonbridge & Malling	7	11	30	69	66	3	20	60	24	66
Tunbridge Wells	10	15	30	83	56	3	19	41	21	45





Education and Young People's Services Performance Management NEET Monthly Report - Kent

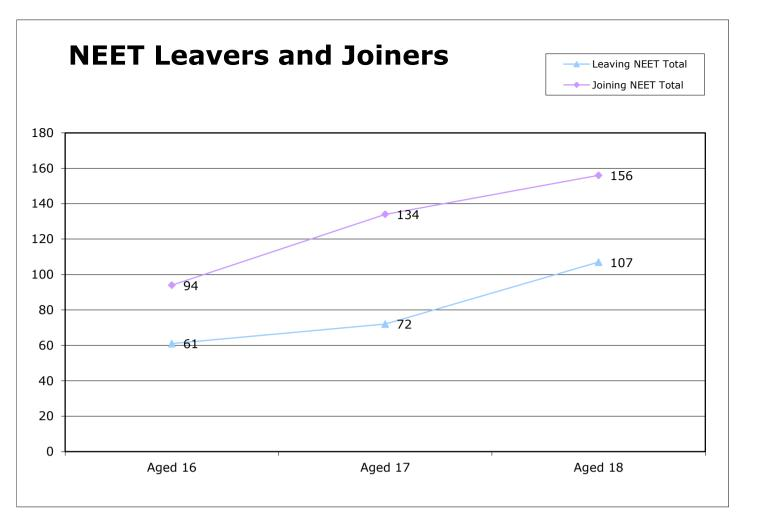
16-18 year old cohort by													
Vulnerable Group	Feb-16	Jan-16	Dec-15	Nov-15	Oct-15	Sep-15	Aug-15	Jul-15	Jun-15	May-15	Apr-15	Mar-15	Feb-15
Children in Care (CIC)	1048	991	1150	1128	712	708	693	695	699	668	667	666	672
subset CIC resp. not known	0	0	5	5	4	4	4	5					
subset CIC KCC responsibility	840	782	881	858	440	438	446	446					
subset CIC OOC responsibility	208	209	264	265	268	266	243	244					
Caring for own child	276	260	239	214	188	175	406	399	389	373	356	340	336
Asylum seeker	492	456	452	433	47	19	40	40	40	40	40	40	40
Carer not own child	77	74	73	70	66	66	89	88	88	88	87	83	79
Substance Misuse	62	61	61	62	59	59	74	74	73	73	72	72	72
Care Leaver (CL)	187	185	18	18	17	17	87	87	85	85	84	84	81
subset CL resp. not known	1	1	1	1	1	1	0	0					
subset CL KCC responsibility	175	173	11	11	10	10	79	79					
subset CL OOC responsibility	11	11	6	6	6	6	8	8					
Supervised by YOT	176	132	130	108	239	239	241	241	243	242	239	237	236
Pregnancy	167	153	148	139	141	137	235	238	240	210	195	188	177
Parent not caring for own child	8	8	7	7	7	7	16	16	16	16	16	16	16
SEND (16-18 year olds)	2209	2220	2224	2224	2232	2232	2071	2078	2079	2083	2082	2082	2088
SEND (19+ year olds)	413	467	512	541	595	627	3867	3895	3895	3895	3895	3895	3898
Total 16-18 cohort with at least one vulnerable group	3846	3737	3675	3608	3275	3228	3487	3482	3479	3418	3381	3356	3339

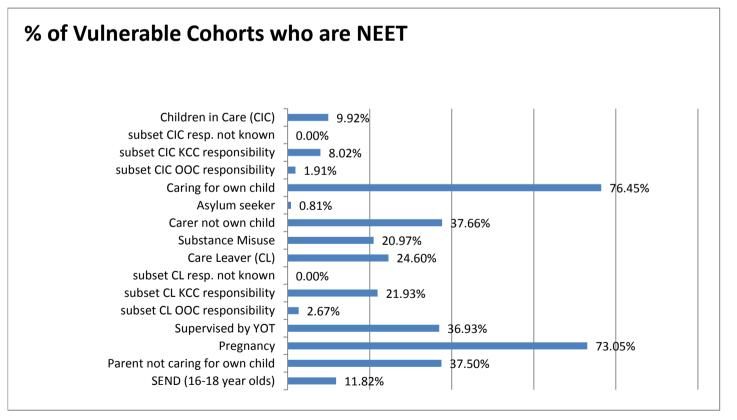
16-18 year old NEET by													
Vulnerable Group	Feb-16	Jan-16	Dec-15	Nov-15	Oct-15	Sep-15	Aug-15	Jul-15	Jun-15	May-15	Apr-15	Mar-15	Feb-15
Children in Care (CIC)	104	102	131	117	113	106	131	127	121	116	114	107	98
subset CIC resp. not known	0	0	3	3	3	3	3	4					
subset CIC KCC responsibility	84	84	106	98	92	88	103	98					
subset CIC OOC responsibility	20	18	22	16	18	15	25	25					
Caring for own child	211	196	180	154	131	124	292	290	281	267	253	237	230
Asylum seeker	4	2	4	3	7	3	4	4	4	4	4	4	4
Carer not own child	29	25	22	19	14	16	31	31	32	31	30	28	25
Substance Misuse	13	11	14	15	12	14	16	16	16	16	14	14	11
Care Leaver (CL)	46	43	8	9	8	9	41	40	38	38	38	38	37
subset CL resp. not known	0	0	0	0	0	1	0	0					
subset CL KCC responsibility	41	39	5	6	5	6	37	36					
subset CL OOC responsibility	5	4	3	3	3	2	4	4					
Supervised by YOT	65	50	47	38	82	89	91	91	87	89	83	83	77
Pregnancy	122	114	107	94	91	89	166	168	171	164	153	148	136
Parent not caring for own child	3	3	3	3	3	3	8	7	7	7	7	7	8
SEND (16-18 year olds)	261	244	206	186	163	173	221	212	194	198	191	193	174
SEND (19+ year olds)	49	65	74	79	84	91	841	857	849	841	836	837	833
Total 16-18 NEET with at least one vulnerable group	745	682	617	550	519	516	858	839	816	796	761	733	680

16-18 year old Not													
Knowns by Vulnerable													
Group	Feb-16	Jan-16	Dec-15	Nov-15	Oct-15	Sep-15	Aug-15	Jul-15	Jun-15	May-15	Apr-15	Mar-15	Feb-15
Children in Care (CIC)	22	33	171	209	299	460	360	311	121	115	107	97	99
subset CIC resp. not known	0	0	0	0	0	1	1	1					
subset CIC KCC responsibility	11	18	97	121	176	253	204	177					
subset CIC OOC responsibility	11	15	74	88	123	206	155	133					
Caring for own child	22	20	23	28	36	36	84	75	48	45	45	38	38
Asylum seeker	6	7	9	19	7	13	30	25	13	12	12	9	10
Carer not own child	8	11	13	16	19	37	40	38	15	16	14	10	9
Substance Misuse	7	10	12	15	18	30	35	32	19	16	15	12	12
Care Leaver (CL)	31	42	5	5	4	5	37	35	21	19	18	18	16
subset CL resp. not known	0	0	0	0	0	0	0	0					
subset CL KCC responsibility	27	37	3	3	3	3	34	32					
subset CL OOC responsibility	4	5	2	2	1	2	3	3					
Supervised by YOT	11	11	30	34	90	109	91	76	37	26	15	12	5
Pregnancy	18	17	21	27	33	37	50	45	25	21	20	14	14
Parent not caring for own child	2	2	3	2	2	3	6	7	3	4	3	1	0
SEND (16-18 year olds)	118	167	337	429	642	1333	1011	954	330	314	298	279	284
SEND (19+ year olds)	197	236	262	292	349	504	2912	2886	2700	2693	2655	2548	2552
Total 16-18 not known with at least one vulnerable group	221	283	522	657	976	1812	1531	1407	543	509	478	428	429

16-18 Year old NEET				16-18	
Leavers & Joiners Leaving NEET Total		Aged 17	-	Total	Aged 19
5	61	72	107	240	117
Education	3	11	4	18	3
Employment	16	34	67	117	1
Government supported training	38	22	18	78	2
Re-engagement Provision	1	0	0	1	0
Transfer to another LA	3	0	3	6	1
Age reached where no active record required	0	0	0	0	110
Left England so no longer active record	0	0	1	1	0
Found to be a duplicate record	0	0	0	0	0
Deceased	0	1	0	1	0
Custodial Sentence	0	0	0	0	0
Cannot Be Contacted	0	2	3	5	0
Refused to disclose activity	0	0	0	0	0
Unknown Activity	0	0	0	0	0
Other Reason	0	2	11	13	0
Joining NEET Total	94	134	156	384	5
Education	39	28	5	72	3
Employment	4	26	30	60	0
Training	13	13	5	31	1
Re-engagement Provision	0	0	0	0	0
From other area	0	0	0	0	0
Other (inc custodial sentence)	38	67	116	221	1
Joiners>Leavers	-33	-62	-49	-144	112

16-18 Year Old NEET Labour Market Summary	No	%
Available:		
Working not for reward	50	2.44%
Not yet ready for work or learning	119	5.80%
Start Date agreed (other)	17	0.83%
Start Date agreed (RPA compliant)	22	1.07%
Seeking EET	1844	89.86%
Available Total	2052	100%
Unavailable:		
Young carers	17	3.55%
Teenage parents	167	34.86%
Illness	212	44.26%
Pregnancy	75	15.66%
Religious grounds	0	0.00%
Unlikely to be economically active	8	1.67%
Other reason	0	0.00%
Unavailable Total	479	100%





Education and Young People's Services Performance Management NEET Monthly Report - Ashford

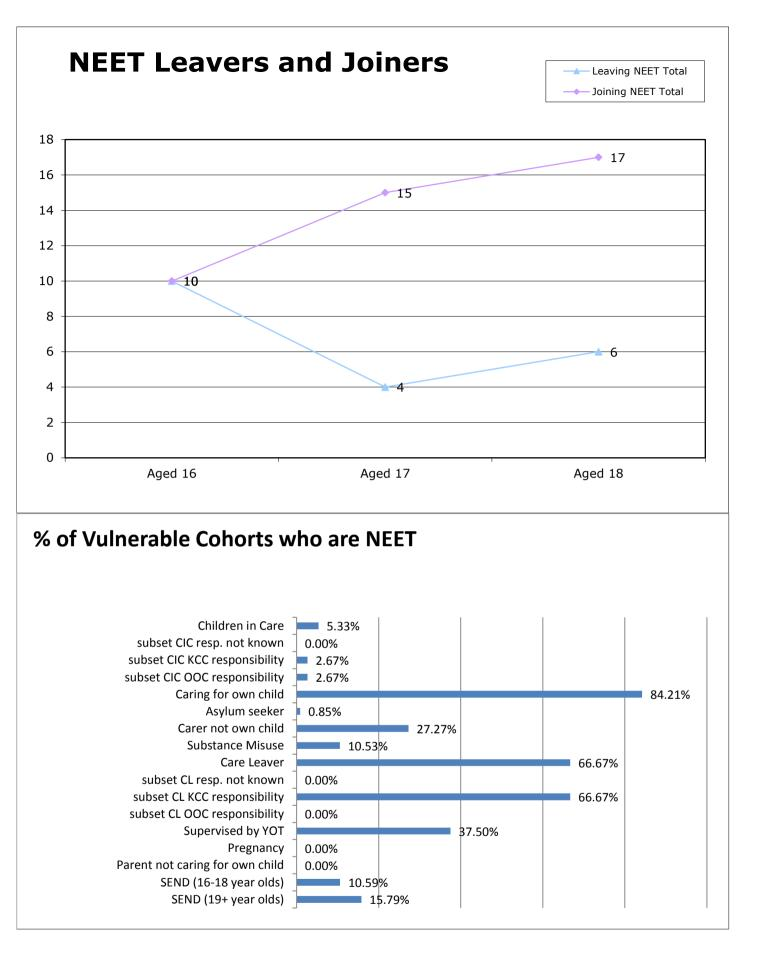
16-18 year old cohort by													
Vulnerable Group	Feb-16	Jan-16	Dec-15	Nov-15	Oct-15	Sep-15	Aug-15	Jul-15	Jun-15	May-15	Apr-15	Mar-15	Feb-15
Children in Care	150	137	198	194	61	69	61	61	60	55	56	56	55
subset CIC resp. not known	0	0	0	0	0	0	0	0					
subset CIC KCC responsibility	135	122	175	171	38	41	37	37					
subset CIC OOC responsibility	15	15	23	23	23	28	24	24					
Caring for own child	19	19	18	14	12	11	29	28	28	26	23	23	23
Asylum seeker	118	104	142	137	16	2	4	4	4	4	4	4	4
Carer not own child	11	10	10	9	9	9	10	10	10	10	10	10	10
Substance Misuse	5	4	6	5	5	5	7	7	7	7	7	7	7
Care Leaver	19	18	2	2	1	1	6	6	6	5	5	5	5
subset CL resp. not known	0	0	0	0	0	0	0	0					
subset CL KCC responsibility	18	17	2	2	1	1	6	6					
subset CL OOC responsibility	1	1	0	0	0	0	0	0					
Supervised by YOT	6	6	6	6	10	10	13	13	13	13	13	13	13
Pregnancy	8	7	7	8	8	7	15	16	16	14	13	12	11
Parent not caring for own child	0	0	0	0	0	0	0	0	0	0	0	0	0
SEND (16-18 year olds)	170	173	174	177	177	189	154	154	154	154	153	153	153
SEND (19+ year olds)	38	39	41	42	44	44	316	319	319	319	319	319	319
Total 16-18 cohort with at least one vulnerable group	367	354	392	387	266	264	263	262	262	254	251	250	248

16-18 year old NEET by													
Vulnerable Group	Feb-16	Jan-16	Dec-15	Nov-15	Oct-15	Sep-15	Aug-15	Jul-15	Jun-15	May-15	Apr-15	Mar-15	Feb-15
Children in Care	8	9	15	13	12	13	14	12	13	13	14	14	12
subset CIC resp. not known	0	0	0	0	0	0	0	0					
subset CIC KCC responsibility	4	5	11	10	10	11	14	12					
subset CIC OOC responsibility	4	4	4	3	2	2	0	0					
Caring for own child	16	16	16	12	10	8	22	21	21	20	17	17	16
Asylum seeker	1	0	0	0	1	0	0	0	0	0	0	0	0
Carer not own child	3	2	2	1	1	2	1	1	1	1	1	1	1
Substance Misuse	2	1	3	2	3	3	4	4	4	4	4	4	3
Care Leaver	4	4	1	2	1	1	4	4	4	3	3	3	3
subset CL resp. not known	0	0	0	0	0	0	0	0					
subset CL KCC responsibility	4	4	1	2	1	1	4	4					
subset CL OOC responsibility	0	0	0	0	0	0	0	0					
Supervised by YOT	3	4	3	2	3	4	5	5	5	5	5	5	5
Pregnancy	6	6	5	6	6	5	9	10	11	10	10	8	7
Parent not caring for own child	0	0	0	0	0	0	0	0	0	0	0	0	0
SEND (16-18 year olds)	18	17	15	12	12	13	15	13	12	14	12	10	10
SEND (19+ year olds)	6	6	5	6	8	8	40	41	41	40	40	39	40
Total 16-18 NEET with at least one vulnerable group	53	51	47	42	41	40	59	56	57	56	53	48	44

16-18 year old Not													
Knowns by Vulnerable													
Group	Feb-16	Jan-16	Dec-15	Nov-15	Oct-15	Sep-15	Aug-15	Jul-15	Jun-15	May-15	Apr-15	Mar-15	Feb-15
Children in Care	1	2	15	24	26	43	33	31	15	12	12	11	8
subset CIC resp. not known	0	0	0	0	0	0	0	0					
subset CIC KCC responsibility	1	2	7	14	13	22	15	14					
subset CIC OOC responsibility	0	0	8	10	13	21	18	17					
Caring for own child	2	2	1	1	1	1	4	4	4	4	4	2	2
Asylum seeker	1	2	2	7	2	2	4	3	2	2	2	0	0
Carer not own child	1	1	2	2	2	5	6	6	3	3	2	1	1
Substance Misuse	0	0	0	0	0	2	1	1	1	1	1	1	0
Care Leaver	2	2	0	0	0	0	1	1	2	2	2	2	2
subset CL resp. not known	0	0	0	0	0	0	0	0					
subset CL KCC responsibility	1	1	0	0	0	0	1	1					
subset CL OOC responsibility	1	1	0	0	0	0	0	0					
Supervised by YOT	0	1	2	2	3	3	3	3	4	3	1	1	1
Pregnancy	1	1	2	2	2	2	5	5	4	4	3	3	2
Parent not caring for own child	0	0	0	0	0	0	0	0	0	0	0	0	0
SEND (16-18 year olds)	11	13	26	35	54	113	63	55	26	23	22	21	20
SEND (19+ year olds)	23	23	25	26	26	34	263	266	254	247	244	233	234
Total not known with at least one vulnerable group	18	22	43	58	77	147	104	94	51	47	44	38	34

16-18 Year old NEET				16-18	
Leavers & Joiners	Aged 16	Aged 17	Aged 18	Total	Aged 19
Leaving NEET Total	10	4	6	20	14
Education	0	0	1	1	1
Employment	1	1	3	5	0
Government supported training	9	3	1	13	0
Re-engagement Provision	0	0	0	0	0
Transfer to another LA	0	0	0	0	0
Age reached where no active record required	0	0	0	0	13
Left England so no longer active record	0	0	0	0	0
Found to be a duplicate record	0	0	0	0	0
Deceased	0	0	0	0	0
Custodial Sentence	0	0	0	0	0
Cannot Be Contacted	0	0	0	0	0
Refused to disclose activity	0	0	0	0	0
Unknown Activity	0	0	0	0	0
Other Reason	0	0	1	1	0
Joining NEET Total	10	15	17	42	0
Education	6	4	1	11	0
Employment	2	3	3	8	0
Training	0	2	0	2	0
Re-engagement Provision	0	0	0	0	0
From other area	0	0	0	0	0
Other (inc custodial sentence)	2	6	13	21	0
Joiners>Leavers	0	-11	-11	-22	14

16-18 Year Old NEET		
Labour Market Summary	No	%
Available:		
Working not for reward	6	4.26%
Not yet ready for work or learning	12	8.51%
Start Date agreed (other)	1	0.71%
Start Date agreed (RPA compliant)	2	1.42%
Seeking EET	120	85.11%
Available Total	141	100%
Unavailable:		
Young carers	2	4.65%
Teenage parents	14	32.56%
Illness	24	55.81%
Pregnancy	3	6.98%
Religious grounds	0	0.00%
Unlikely to be economically active	0	0.00%
Other reason	0	0.00%
Unavailable Total	43	100%



Education and Young People's Services Performance Management NEET Monthly Report - Canterbury

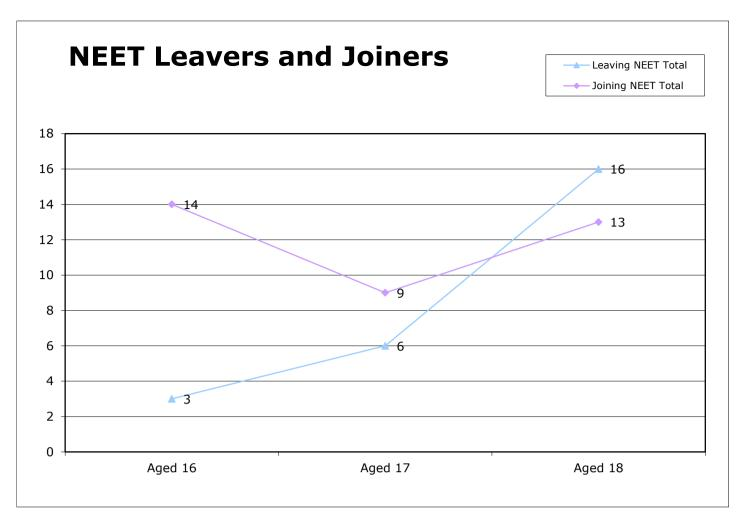
16-18 year old cohort by													
Vulnerable Group	Feb-16	Jan-16	Dec-15	Nov-15	Oct-15	Sep-15	Aug-15	Jul-15	Jun-15	May-15	Apr-15	Mar-15	Feb-15
Children in Care	184	174	180	176	85	80	85	85	85	81	80	80	81
subset CIC resp. not known	0	0	2	2	2	2	2	2					
subset CIC KCC responsibility	142	132	132	128	38	36	43	43					
subset CIC OOC responsibility	42	42	46	46	45	42	40	40					
Caring for own child	29	26	22	18	16	14	36	35	35	33	33	31	32
Asylum seeker	104	99	91	89	5	1	7	7	7	7	7	7	7
Carer not own child	7	7	6	6	6	6	4	4	4	4	4	4	4
Substance Misuse	9	9	9	9	9	9	9	9	9	9	9	9	9
Care Leaver	34	34	0	0	0	0	6	6	6	6	6	6	6
subset CL resp. not known	0	0	0	0	0	0	0	0					
subset CL KCC responsibility	33	33	0	0	0	0	6	6					
subset CL OOC responsibility	1	1	0	0	0	0	0	0					
Supervised by YOT	12	6	6	7	27	28	20	20	20	20	19	19	19
Pregnancy	17	17	17	16	15	14	24	24	24	20	20	20	18
Parent not caring for own child	0	0	0	0	0	0	0	0	0	0	0	0	1
SEND (16-18 year olds)	244	244	245	244	242	226	221	222	223	224	223	223	224
SEND (19+ year olds)	44	52	54	53	57	59	343	345	345	345	345	345	346
Total 16-18 cohort with at least one vulnerable group	488	472	440	434	357	332	357	356	357	349	348	346	345

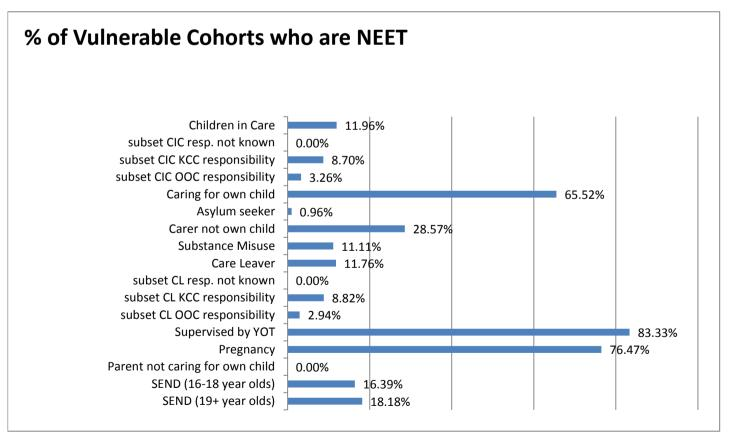
16-18 year old NEET by													
Vulnerable Group	Feb-16	Jan-16	Dec-15	Nov-15	Oct-15	Sep-15	Aug-15	Jul-15	Jun-15	May-15	Apr-15	Mar-15	Feb-15
Children in Care	22	22	18	12	13	11	14	14	14	14	12	11	11
subset CIC resp. not known	0	0	1	1	2	1	1	1					
subset CIC KCC responsibility	16	16	10	7	7	7	8	8					
subset CIC OOC responsibility	6	6	7	4	5	3	5	5					
Caring for own child	19	17	13	10	9	7	22	22	22	20	20	18	18
Asylum seeker	1	1	0	0	1	0	1	1	1	1	1	1	1
Carer not own child	2	2	1	1	0	0	0	0	0	0	0	0	0
Substance Misuse	1	1	1	1	1	1	2	2	2	1	1	1	1
Care Leaver	4	5	0	0	0	0	5	5	5	5	5	5	5
subset CL resp. not known	0	0	0	0	0	0	0	0					
subset CL KCC responsibility	3	4	0	0	0	0	5	5					
subset CL OOC responsibility	1	1	0	0	0	0	0	0					
Supervised by YOT	10	4	4	5	7	8	7	7	8	8	7	7	6
Pregnancy	13	15	15	14	14	12	19	19	19	19	19	19	17
Parent not caring for own child	0	0	0	0	0	0	0	0	0	0	0	0	1
SEND (16-18 year olds)	40	37	30	24	21	22	27	26	25	25	23	25	23
SEND (19+ year olds)	8	8	9	8	9	9	78	78	77	77	77	77	77
Total 16-18 NEET with at least one vulnerable group	96	89	68	58	56	51	82	80	80	77	74	73	67

16-18 year old Not													
Knowns by Vulnerable													
Group	Feb-16	Jan-16	Dec-15	Nov-15	Oct-15	Sep-15	Aug-15	Jul-15	Jun-15	May-15	Apr-15	Mar-15	Feb-15
Children in Care	3	3	18	21	30	55	47	44	12	11	11	9	11
subset CIC resp. not known	0	0	0	0	0	1	1	1					
subset CIC KCC responsibility	1	1	12	14	20	25	19	19					
subset CIC OOC responsibility	2	2	6	7	10	29	27	24					
Caring for own child	4	4	5	6	6	7	11	9	6	6	6	5	5
Asylum seeker	1	1	1	2	1	1	6	6	4	3	3	2	2
Carer not own child	2	2	3	3	4	5	2	2	0	0	0	0	0
Substance Misuse	1	1	1	2	2	5	4	4	2	2	2	2	2
Care Leaver	3	4	0	0	0	0	1	1	0	0	0	0	0
subset CL resp. not known	0	0	0	0	0	0	0	0					
subset CL KCC responsibility	3	4	0	0	0	0	1	1					
subset CL OOC responsibility	0	0	0	0	0	0	0	0					
Supervised by YOT	1	1	0	1	11	15	9	8	1	0	0	0	0
Pregnancy	1	1	1	1	1	2	3	3	2	0	0	0	0
Parent not caring for own child	0	0	0	0	0	0	0	0	0	0	0	0	0
SEND (16-18 year olds)	16	19	36	46	72	131	116	112	32	31	29	27	30
SEND (19+ year olds)	24	34	34	35	38	48	259	260	218	218	216	208	210
Total not known with at least one vulnerable group	29	33	56	71	111	193	170	160	52	47	45	40	44

16-18 Year old NEET				16-18	
Leavers & Joiners		Aged 17	Aged 18	Total	Aged 19
Leaving NEET Total	3	6	16	25	13
Education	1	2	1	4	0
Employment	2	2	12	16	0
Government supported training	0	1	1	2	0
Re-engagement Provision	0	0	0	0	0
Transfer to another LA	0	0	1	1	0
Age reached where no active record required	0	0	0	0	13
Left England so no longer active record	0	0	0	0	0
Found to be a duplicate record	0	0	0	0	0
Deceased	0	0	0	0	0
Custodial Sentence	0	0	0	0	0
Cannot Be Contacted	0	0	0	0	0
Refused to disclose activity	0	0	0	0	0
Unknown Activity	0	0	0	0	0
Other Reason	0	1	1	2	0
Joining NEET Total	14	9	13	36	0
Education	8	3	1	12	0
Employment	0	1	2	3	0
Training	0	1	0	1	0
Re-engagement Provision	0	0	0	0	0
From other area	0	0	0	0	0
Other (inc custodial sentence)	6	4	10	20	0
Joiners>Leavers	-11	-3	3	-11	13

16-18 Year Old NEET Labour Market Summary	No	%
Available:		
Working not for reward	2	0.98%
Not yet ready for work or learning	20	9.80%
Start Date agreed (other)	1	0.49%
Start Date agreed (RPA compliant)	0	0.00%
Seeking EET	181	88.73%
Available Total	204	100%
Unavailable:		
Young carers	1	1.75%
Teenage parents	14	24.56%
Illness	32	56.14%
Pregnancy	8	14.04%
Religious grounds	0	0.00%
Unlikely to be economically active	2	3.51%
Other reason	0	0.00%
Unavailable Total	57	100%





Education and Young People's Services Performance Management NEET Monthly Report - Dartford

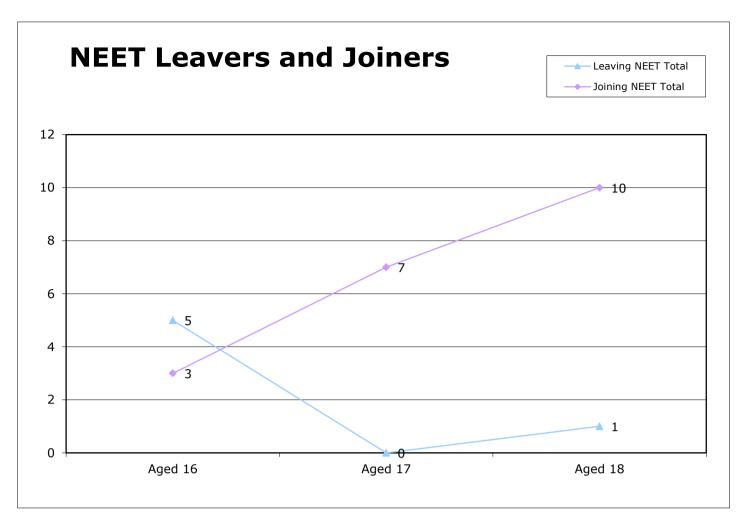
16-18 year old cohort by													
Vulnerable Group	Feb-16	Jan-16	Dec-15	Nov-15	Oct-15	Sep-15	Aug-15	Jul-15	Jun-15	May-15	Apr-15	Mar-15	Feb-15
Children in Care	32	30	37	37	31	27	31	29	28	25	24	25	26
subset CIC resp. not known	0	0	1	1	1	1	1	1					
subset CIC KCC responsibility	23	22	25	25	19	16	19	17					
subset CIC OOC responsibility	9	8	11	11	11	10	11	11					
Caring for own child	13	13	14	10	6	4	16	16	14	14	14	14	14
Asylum seeker	10	9	3	3	0	0	1	1	1	1	1	1	1
Carer not own child	2	2	2	2	2	1	5	5	5	5	5	5	5
Substance Misuse	1	1	1	1	1	1	2	1	1	1	1	1	1
Care Leaver	11	11	0	0	0	0	2	2	2	2	2	2	2
subset CL resp. not known	0	0	0	0	0	0	0	0					
subset CL KCC responsibility	11	11	0	0	0	0	2	2					
subset CL OOC responsibility	0	0	0	0	0	0	0	0					
Supervised by YOT	8	7	6	6	11	10	11	10	9	9	9	9	10
Pregnancy	7	7	6	2	2	3	7	6	6	3	3	3	3
Parent not caring for own child	0	0	0	0	0	0	1	1	1	1	1	1	1
SEND (16-18 year olds)	113	112	112	111	112	120	114	114	113	113	113	114	114
SEND (19+ year olds)	24	27	30	34	36	37	248	248	248	248	248	248	248
Total 16-18 cohort with at least one vulnerable group	171	168	163	154	150	153	175	172	170	164	163	165	166

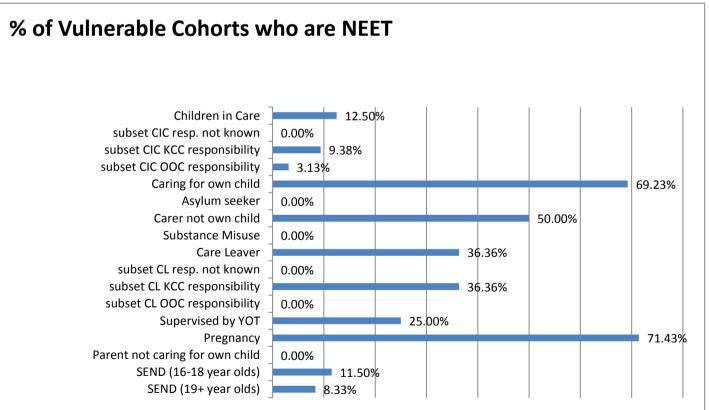
16-18 year old NEET by													
Vulnerable Group	Feb-16	Jan-16	Dec-15	Nov-15	Oct-15	Sep-15	Aug-15	Jul-15	Jun-15	May-15	Apr-15	Mar-15	Feb-15
Children in Care	4	2	6	7	8	7	10	8	6	5	5	5	5
subset CIC resp. not known	0	0	1	1	1	1	1	1					
subset CIC KCC responsibility	3	2	4	5	6	5	7	5					
subset CIC OOC responsibility	1	0	1	1	1	1	2	2					
Caring for own child	9	10	12	8	5	4	15	15	13	13	13	13	13
Asylum seeker	0	0	0	0	0	0	1	1	1	1	1	1	1
Carer not own child	1	0	0	0	0	0	1	1	1	1	1	1	1
Substance Misuse	0	0	0	0	0	0	0	0	0	0	0	0	0
Care Leaver	4	4	0	0	0	0	0	0	0	0	0	0	0
subset CL resp. not known	0	0	0	0	0	0	0	0					
subset CL KCC responsibility	4	4	0	0	0	0	0	0					
subset CL OOC responsibility	0	0	0	0	0	0	0	0					
Supervised by YOT	2	1	1	2	4	4	3	4	3	3	2	2	4
Pregnancy	5	5	5	1	1	2	4	3	3	2	2	2	2
Parent not caring for own child	0	0	0	0	0	0	1	1	1	1	1	1	1
SEND (16-18 year olds)	13	11	11	8	5	7	7	6	4	5	4	5	4
SEND (19+ year olds)	2	2	2	4	5	4	42	42	41	40	40	40	40
Total 16-18 NEET with at least one vulnerable group	35	31	33	23	20	20	35	32	28	27	25	26	26

16-18 year old Not													
Knowns by Vulnerable													
Group	Feb-16	Jan-16	Dec-15	Nov-15	Oct-15	Sep-15	Aug-15	Jul-15	Jun-15	May-15	Apr-15	Mar-15	Feb-15
Children in Care	2	3	8	9	13	16	14	12	8	6	6	6	5
subset CIC resp. not known	0	0	0	0	0	0	0	0					
subset CIC KCC responsibility	1	2	4	4	7	8	7	7					
subset CIC OOC responsibility	1	1	4	5	6	8	7	5					
Caring for own child	0	0	0	0	0	0	1	1	1	1	1	1	1
Asylum seeker	0	0	0	0	0	0	0	0	0	0	0	0	0
Carer not own child	0	1	1	1	1	1	3	3	2	2	2	2	2
Substance Misuse	1	1	1	0	0	0	1	1	1	1	1	1	1
Care Leaver	1	2	0	0	0	0	2	2	2	2	2	2	2
subset CL resp. not known	0	0	0	0	0	0	0	0					
subset CL KCC responsibility	1	2	0	0	0	0	2	2					
subset CL OOC responsibility	0	0	0	0	0	0	0	0					
Supervised by YOT	0	0	3	2	3	4	6	3	1	1	1	1	0
Pregnancy	1	1	1	1	1	1	3	3	1	1	1	1	1
Parent not caring for own child	0	0	0	0	0	0	0	0	0	0	0	0	0
SEND (16-18 year olds)	6	9	17	29	39	68	52	48	15	14	13	12	13
SEND (19+ year olds)	11	13	15	17	18	31	201	194	185	185	185	182	182
Total not known with at least one vulnerable group	10	14	26	38	52	84	78	70	28	25	24	23	23

16-18 Year old NEET				16-18	
Leavers & Joiners	Aged 16	Aged 17	Aged 18	Total	Aged 19
Leaving NEET Total	5	0	1	6	4
Education	0	0	0	0	0
Employment	2	0	0	2	0
Government supported training	3	0	1	4	0
Re-engagement Provision	0	0	0	0	0
Transfer to another LA	0	0	0	0	0
Age reached where no active record required	0	0	0	0	4
Left England so no longer active record	0	0	0	0	0
Found to be a duplicate record	0	0	0	0	0
Deceased	0	0	0	0	0
Custodial Sentence	0	0	0	0	0
Cannot Be Contacted	0	0	0	0	0
Refused to disclose activity	0	0	0	0	0
Unknown Activity	0	0	0	0	0
Other Reason	0	0	0	0	0
Joining NEET Total	3	7	10	20	0
Education	1	0	0	1	0
Employment	0	1	4	5	0
Training	1	1	0	2	0
Re-engagement Provision	0	0	0	0	0
From other area	0	0	0	0	0
Other (inc custodial sentence)	1	5	6	12	0
Joiners>Leavers	2	-7	-9	-14	4

16-18 Year Old NEET Labour Market Summary	No	%
Available:		
Working not for reward	1	0.76%
Not yet ready for work or learning	3	2.27%
Start Date agreed (other)	1	0.76%
Start Date agreed (RPA compliant)	3	2.27%
Seeking EET	124	93.94%
Available Total	132	100%
Unavailable:		
Young carers	0	0.00%
Teenage parents	9	32.14%
Illness	13	46.43%
Pregnancy	5	17.86%
Religious grounds	0	0.00%
Unlikely to be economically active	1	3.57%
Other reason	0	0.00%
Unavailable Total	28	100%





Education and Young People's Services Performance Management NEET Monthly Report - Dover

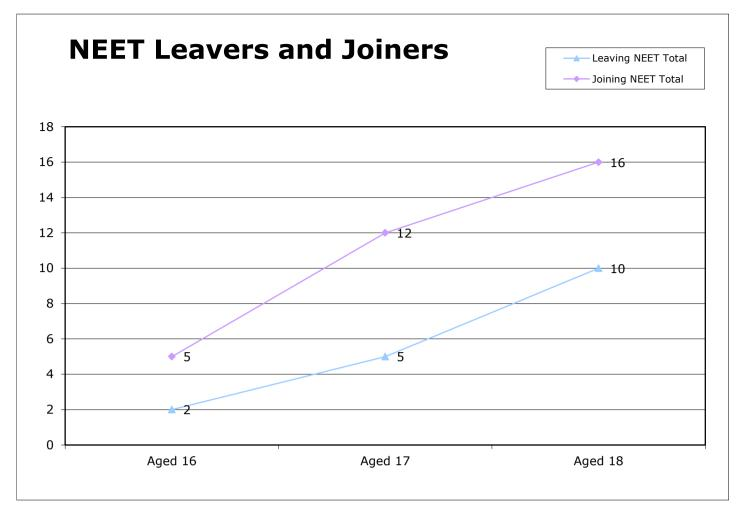
16-18 year old cohort by													
Vulnerable Group	Feb-16	Jan-16	Dec-15	Nov-15	Oct-15	Sep-15	Aug-15	Jul-15	Jun-15	May-15	Apr-15	Mar-15	Feb-15
Children in Care	60	55	58	61	55	60	55	55	55	52	54	54	56
subset CIC resp. not known	0	0	0	0	0	0	0	0					
subset CIC KCC responsibility	52	47	46	49	40	44	40	40					
subset CIC OOC responsibility	8	8	12	12	15	16	15	15					
Caring for own child	26	24	24	18	17	16	43	42	41	41	39	36	34
Asylum seeker	22	20	10	10	3	2	4	4	4	4	4	4	4
Carer not own child	6	6	6	6	6	6	6	6	6	6	6	6	6
Substance Misuse	13	14	14	14	13	13	16	16	16	16	15	15	15
Care Leaver	7	7	1	1	1	1	10	9	9	10	10	10	10
subset CL resp. not known	0	0	0	0	0	0	0	0					
subset CL KCC responsibility	7	7	1	1	1	1	10	9					
subset CL OOC responsibility	0	0	0	0	0	0	0	0					
Supervised by YOT	21	22	15	16	30	30	27	28	28	29	30	31	31
Pregnancy	22	19	19	19	16	16	21	21	22	22	22	23	20
Parent not caring for own child	1	1	1	1	1	1	2	2	2	2	2	2	2
SEND (16-18 year olds)	170	174	178	180	190	193	173	175	175	177	179	179	180
SEND (19+ year olds)	37	41	48	52	60	63	341	341	341	341	341	341	341
Total 16-18 cohort with at least one vulnerable group	302	297	286	284	288	290	310	309	309	311	310	309	306

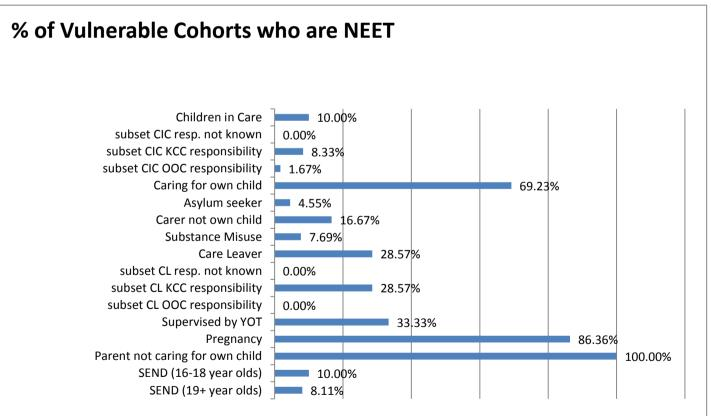
16-18 year old NEET by													
Vulnerable Group	Feb-16	Jan-16	Dec-15	Nov-15	Oct-15	Sep-15	Aug-15	Jul-15	Jun-15	May-15	Apr-15	Mar-15	Feb-15
Children in Care	6	6	13	10	9	8	14	12	11	10	10	11	7
subset CIC resp. not known	0	0	0	0	0	0	0	0					
subset CIC KCC responsibility	5	5	12	10	9	8	12	10					
subset CIC OOC responsibility	1	1	1	0	0	0	2	2					
Caring for own child	18	17	17	11	11	11	26	25	24	23	23	20	19
Asylum seeker	1	0	1	0	0	0	0	0	0	0	0	0	0
Carer not own child	1	1	1	1	2	2	2	2	2	2	2	2	2
Substance Misuse	1	1	3	2	2	1	2	2	3	3	2	2	2
Care Leaver	2	1	0	0	0	0	7	6	6	7	7	7	7
subset CL resp. not known	0	0	0	0	0	0	0	0					
subset CL KCC responsibility	2	1	0	0	0	0	7	6					
subset CL OOC responsibility	0	0	0	0	0	0	0	0					
Supervised by YOT	7	8	5	5	7	9	11	10	9	10	9	11	10
Pregnancy	19	16	17	16	12	12	17	16	17	17	18	19	16
Parent not caring for own child	1	1	1	1	1	1	2	1	1	1	1	1	1
SEND (16-18 year olds)	17	15	15	15	13	14	20	17	17	18	17	19	15
SEND (19+ year olds)	3	3	5	5	7	9	96	96	96	95	94	95	95
Total 16-18 NEET with at least one vulnerable group	62	56	60	51	46	47	83	75	75	76	75	75	65

Feb-16												
Tob-16												
Len-10	Jan-16	Dec-15	Nov-15	Oct-15	Sep-15	Aug-15	Jul-15	Jun-15	May-15	Apr-15	Mar-15	Feb-15
1	3	13	17	29	41	25	17	6	7	7	9	10
0	0	0	0	0	0	0	0					
1	3	9	12	19	27	16	11					
0	0	4	5	10	14	9	6					
3	3	3	3	4	4	15	12	7	7	7	6	6
1	1	1	2	2	2	4	3	3	3	3	3	3
1	1	1	2	2	2	4	4	3	3	3	2	1
1	2	2	3	5	8	8	6	3	3	2	1	1
3	3	0	0	0	0	3	3	2	2	2	2	2
0	0	0	0	0	0	0	0					
3	3	0	0	0	0	3	3					
0	0	0	0	0	0	0	0					
2	2	3	4	13	15	9	7	3	0	0	0	0
1	1	1	2	2	3	3	4	4	4	4	4	4
0	0	0	0	0	0	0	1	0	0	0	0	0
9	15	30	37	63	130	97	92	32	32	32	30	32
25	28	33	37	41	51	234	231	220	221	218	208	208
19	25	44	57	03	173	148	132	55	54	53	40	50
	1 0 1 3 1 1 1 1 3 0 0 3 3 0 0 2 1 1 0 9 9	1 3 0 0 1 3 0 0 3 3 1 1 1 1 1 2 3 3 0 0 3 3 0 0 2 2 1 1 0 0 2 2 1 1 0 0 9 15 25 28	$\begin{array}{c ccccccccccccccccccccccccccccccccccc$									

16-18 Year old NEET				16-18	
Leavers & Joiners		Aged 17		Total	Aged 19
Leaving NEET Total	2	5	10	17	9
Education	0	0	0	0	1
Employment	1	3	6	10	0
Government supported training	1	2	4	7	0
Re-engagement Provision	0	0	0	0	0
Transfer to another LA	0	0	0	0	0
Age reached where no active record required	0	0	0	0	8
Left England so no longer active record	0	0	0	0	0
Found to be a duplicate record	0	0	0	0	0
Deceased	0	0	0	0	0
Custodial Sentence	0	0	0	0	0
Cannot Be Contacted	0	0	0	0	0
Refused to disclose activity	0	0	0	0	0
Unknown Activity	0	0	0	0	0
Other Reason	0	0	0	0	0
Joining NEET Total	5	12	16	33	0
Education	2	3	0	5	0
Employment	0	2	1	3	0
Training	2	0	2	4	0
Re-engagement Provision	0	0	0	0	0
From other area	0	0	0	0	0
Other (inc custodial sentence)	1	7	13	21	0
Joiners>Leavers	-3	-7	-6	-16	9

16-18 Year Old NEET Labour Market Summary	No	%
Available:		
Working not for reward	3	2.46%
Not yet ready for work or learning	15	12.30%
Start Date agreed (other)	1	0.82%
Start Date agreed (RPA compliant)	0	0.00%
Seeking EET	103	84.43%
Available Total	122	100%
Unavailable:		
Young carers	1	2.94%
Teenage parents	15	44.12%
Illness	8	23.53%
Pregnancy	10	29.41%
Religious grounds	0	0.00%
Unlikely to be economically active	0	0.00%
Other reason	0	0.00%
Unavailable Total	34	100%





Education and Young People's Services Performance Management NEET Monthly Report - Gravesham

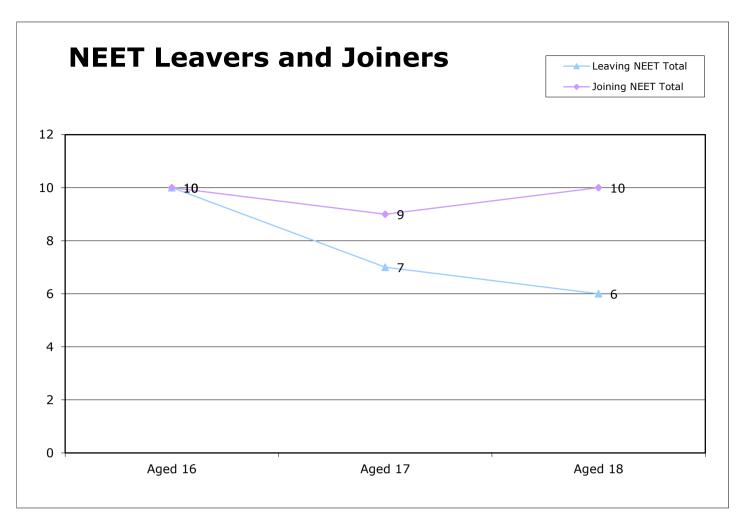
16-18 year old cohort by													
Vulnerable Group	Feb-16	Jan-16	Dec-15	Nov-15	Oct-15	Sep-15	Aug-15	Jul-15	Jun-15	May-15	Apr-15	Mar-15	Feb-15
Children in Care	88	85	94	92	52	48	40	42	45	42	45	42	43
subset CIC resp. not known	0	0	1	1	1	1	1	1					
subset CIC KCC responsibility	74	71	75	73	35	34	25	27					
subset CIC OOC responsibility	14	14	18	18	16	13	14	14					
Caring for own child	29	27	23	22	18	17	27	24	22	22	20	17	17
Asylum seeker	51	47	36	36	3	3	4	4	4	4	4	4	4
Carer not own child	5	5	5	4	4	5	7	7	7	8	7	7	7
Substance Misuse	3	3	3	3	3	3	3	4	4	3	3	3	3
Care Leaver	16	16	1	1	1	1	6	6	6	6	6	6	6
subset CL resp. not known	0	0	0	0	0	0	0	0					
subset CL KCC responsibility	16	16	1	1	1	1	6	6					
subset CL OOC responsibility	0	0	0	0	0	0	0	0					
Supervised by YOT	14	5	6	5	17	17	20	21	24	23	22	20	19
Pregnancy	12	12	12	13	16	16	27	31	31	20	18	18	18
Parent not caring for own child	0	0	0	0	0	0	1	1	1	1	1	1	1
SEND (16-18 year olds)	163	166	166	165	165	156	153	153	155	156	156	156	156
SEND (19+ year olds)	32	34	39	41	42	43	296	297	297	297	297	297	297
Total 16-18 cohort with at least one vulnerable group	303	294	283	279	248	237	255	257	259	247	244	240	240

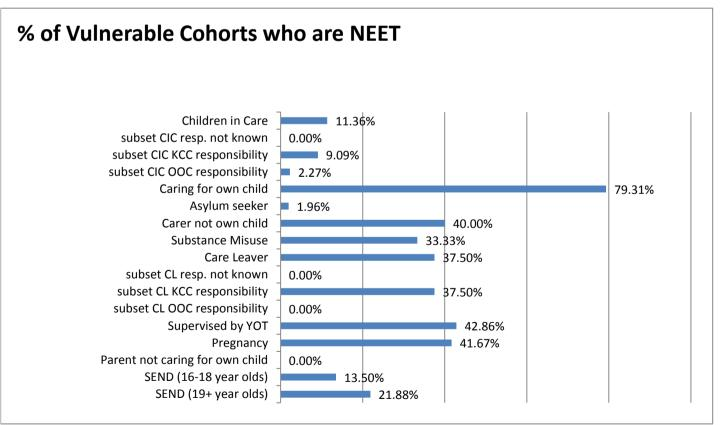
16-18 year old NEET by													
Vulnerable Group	Feb-16	Jan-16	Dec-15	Nov-15	Oct-15	Sep-15	Aug-15	Jul-15	Jun-15	May-15	Apr-15	Mar-15	Feb-15
Children in Care	10	11	20	17	16	13	15	14	14	13	16	11	11
subset CIC resp. not known	0	0	1	1	1	1	1	1					
subset CIC KCC responsibility	8	9	17	14	13	11	10	9					
subset CIC OOC responsibility	2	2	2	2	2	1	4	4					
Caring for own child	23	21	17	17	13	13	20	19	17	17	15	12	11
Asylum seeker	1	1	1	1	2	2	1	1	1	1	1	1	1
Carer not own child	2	2	2	1	1	1	3	3	2	2	2	2	2
Substance Misuse	1	1	1	1	1	1	2	2	2	1	0	0	0
Care Leaver	6	6	0	0	0	0	1	1	1	1	1	1	1
subset CL resp. not known	0	0	0	0	0	0	0	0					
subset CL KCC responsibility	6	6	0	0	0	0	1	1					
subset CL OOC responsibility	0	0	0	0	0	0	0	0					
Supervised by YOT	6	2	3	2	9	9	9	11	13	11	10	9	8
Pregnancy	5	5	5	5	6	6	16	20	20	17	15	15	15
Parent not caring for own child	0	0	0	0	0	0	1	1	1	1	1	1	1
SEND (16-18 year olds)	22	25	21	21	19	16	22	20	19	20	18	18	18
SEND (19+ year olds)	7	8	9	9	8	8	64	65	65	65	65	64	64
Total 16-18 NEET with at least one vulnerable group	63	61	58	54	55	50	76	78	76	70	64	60	57

16-18 year old Not													
Knowns by Vulnerable													
Group	Feb-16	Jan-16	Dec-15	Nov-15	Oct-15	Sep-15	Aug-15	Jul-15	Jun-15	May-15	Apr-15	Mar-15	Feb-15
Children in Care	1	2	8	10	15	26	16	16	8	5	5	5	6
subset CIC resp. not known	0	0	0	0	0	0	0	0					
subset CIC KCC responsibility	1	2	3	4	9	15	8	9					
subset CIC OOC responsibility	0	0	5	6	6	11	8	7					
Caring for own child	3	2	2	2	2	2	5	5	3	3	3	3	3
Asylum seeker	0	0	0	0	0	1	3	2	1	1	1	1	2
Carer not own child	1	1	1	2	2	3	3	3	1	2	2	2	2
Substance Misuse	0	0	0	1	1	1	1	2	1	0	0	0	0
Care Leaver	1	1	1	1	1	1	5	5	3	2	2	3	3
subset CL resp. not known	0	0	0	0	0	0	0	0					
subset CL KCC responsibility	1	1	1	1	1	1	5	5					
subset CL OOC responsibility	0	0	0	0	0	0	0	0					
Supervised by YOT	0	0	2	2	5	4	6	8	6	3	0	1	1
Pregnancy	4	3	4	5	6	8	7	8	1	0	0	0	0
Parent not caring for own child	0	0	0	0	0	0	0	0	0	0	0	0	0
SEND (16-18 year olds)	9	10	30	38	47	77	63	63	19	18	15	16	16
SEND (19+ year olds)	12	14	19	23	26	35	221	219	213	213	209	207	206
Total not known with at least one													
vulnerable group	17	17	43	55	69	108	94	97	34	31	26	28	29

16-18 Year old NEET				16-18	
Leavers & Joiners	Aged 16	Aged 17	Aged 18	Total	Aged 19
Leaving NEET Total	10	7	6	23	4
Education	0	1	0	1	0
Employment	1	1	5	7	0
Government supported training	7	5	0	12	0
Re-engagement Provision	0	0	0	0	0
Transfer to another LA	2	0	1	3	0
Age reached where no active record required	0	0	0	0	4
Left England so no longer active record	0	0	0	0	0
Found to be a duplicate record	0	0	0	0	0
Deceased	0	0	0	0	0
Custodial Sentence	0	0	0	0	0
Cannot Be Contacted	0	0	0	0	0
Refused to disclose activity	0	0	0	0	0
Unknown Activity	0	0	0	0	0
Other Reason	0	0	0	0	0
Joining NEET Total	10	9	10	29	1
Education	2	1	0	3	1
Employment	1	2	4	7	0
Training	1	2	0	3	0
Re-engagement Provision	0	0	0	0	0
From other area	0	0	0	0	0
Other (inc custodial sentence)	6	4	6	16	0
Joiners>Leavers	0	-2	-4	-6	3

16-18 Year Old NEET Labour Market Summary	No	%
Available:		
Working not for reward	3	1.49%
Not yet ready for work or learning	11	5.45%
Start Date agreed (other)	1	0.50%
Start Date agreed (RPA compliant)	2	0.99%
Seeking EET	185	91.58%
Available Total	202	100%
Unavailable:		
Young carers	2	5.71%
Teenage parents	18	51.43%
Illness	13	37.14%
Pregnancy	2	5.71%
Religious grounds	0	0.00%
Unlikely to be economically active	0	0.00%
Other reason	0	0.00%
Unavailable Total	35	100%





Education and Young People's Services Performance Management NEET Monthly Report - Maidstone

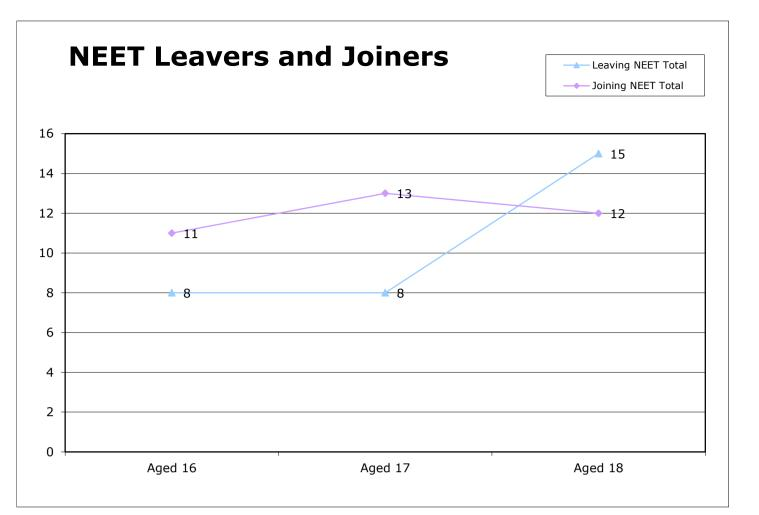
16-18 year old cohort by													
Vulnerable Group	Feb-16	Jan-16	Dec-15	Nov-15	Oct-15	Sep-15	Aug-15	Jul-15	Jun-15	May-15	Apr-15	Mar-15	Feb-15
Children in Care	63	60	71	69	39	38	43	41	39	39	37	37	39
subset CIC resp. not known	0	0	0	0	0	0	0	0					
subset CIC KCC responsibility	57	54	62	60	30	31	35	33					
subset CIC OOC responsibility	6	6	9	9	9	7	8	8					
Caring for own child	22	22	19	18	14	12	35	35	35	34	33	30	30
Asylum seeker	37	36	33	32	3	2	4	4	4	4	4	4	4
Carer not own child	4	4	4	4	4	4	7	7	7	7	7	7	7
Substance Misuse	8	7	5	7	5	5	7	7	6	6	6	6	7
Care Leaver	15	14	2	2	2	2	8	8	7	7	7	7	7
subset CL resp. not known	0	0	0	0	0	0	0	0					
subset CL KCC responsibility	14	13	1	1	1	1	6	6					
subset CL OOC responsibility	1	1	1	1	1	1	2	2					
Supervised by YOT	17	18	18	9	15	16	14	14	14	14	14	14	14
Pregnancy	12	9	9	9	10	9	17	17	17	15	13	13	12
Parent not caring for own child	0	0	0	0	0	0	1	1	1	1	1	1	1
SEND (16-18 year olds)	214	214	214	214	216	217	208	208	208	208	207	206	206
SEND (19+ year olds)	47	52	56	56	67	72	430	436	436	436	436	436	437
Total 16-18 cohort with at least one vulnerable group	330	323	318	311	282	280	314	312	309	306	302	298	297

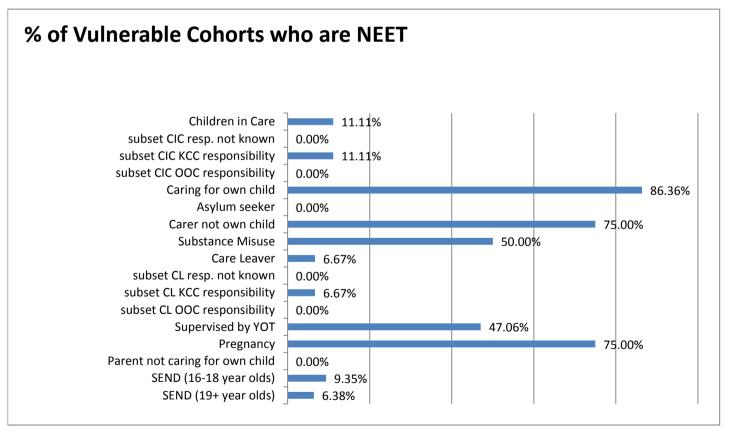
16-18 year old NEET by													
Vulnerable Group	Feb-16	Jan-16	Dec-15	Nov-15	Oct-15	Sep-15	Aug-15	Jul-15	Jun-15	May-15	Apr-15	Mar-15	Feb-15
Children in Care	7	9	12	9	8	9	10	11	9	9	8	9	9
subset CIC resp. not known	0	0	0	0	0	0	0	0					
subset CIC KCC responsibility	7	9	12	9	8	9	9	10					
subset CIC OOC responsibility	0	0	0	0	0	0	1	1					
Caring for own child	19	18	16	15	11	9	26	26	26	25	24	21	21
Asylum seeker	0	0	0	0	0	0	0	0	0	0	0	0	0
Carer not own child	3	3	3	3	2	2	4	4	4	4	4	4	4
Substance Misuse	4	4	2	4	0	2	0	0	0	0	0	1	1
Care Leaver	1	2	1	1	1	1	4	4	3	3	3	3	3
subset CL resp. not known	0	0	0	0	0	0	0	0					
subset CL KCC responsibility	1	2	1	1	1	1	4	4					
subset CL OOC responsibility	0	0	0	0	0	0	0	0					
Supervised by YOT	8	11	9	6	10	11	6	7	7	8	8	9	8
Pregnancy	9	6	4	4	6	5	14	14	14	14	13	13	12
Parent not caring for own child	0	0	0	0	0	0	0	0	0	0	0	0	0
SEND (16-18 year olds)	20	16	11	10	11	12	16	17	15	14	16	18	16
SEND (19+ year olds)	3	5	6	6	8	11	98	101	101	101	101	102	100
Total 16-18 NEET with at least one vulnerable group	64	58	49	43	38	38	69	69	66	65	65	65	61

16-18 year old Not													
Knowns by Vulnerable													
Group	Feb-16	Jan-16	Dec-15	Nov-15	Oct-15	Sep-15	Aug-15	Jul-15	Jun-15	May-15	Apr-15	Mar-15	Feb-15
Children in Care	0	0	9	10	13	20	20	17	8	9	7	6	7
subset CIC resp. not known	0	0	0	0	0	0	0	0					
subset CIC KCC responsibility	0	0	6	6	9	15	15	12					
subset CIC OOC responsibility	0	0	3	4	4	5	5	5					
Caring for own child	1	1	1	1	2	2	6	5	4	3	4	3	3
Asylum seeker	0	0	0	1	0	2	3	3	1	1	1	1	1
Carer not own child	0	0	0	0	1	2	2	2	0	0	0	0	0
Substance Misuse	1	1	1	1	1	2	4	4	3	3	3	3	3
Care Leaver	4	4	1	1	0	0	2	1	1	1	1	1	1
subset CL resp. not known	0	0	0	0	0	0	0	0					
subset CL KCC responsibility	3	3	0	0	0	0	1	0					
subset CL OOC responsibility	1	1	1	1	0	0	1	1					
Supervised by YOT	0	0	1	1	2	4	4	4	3	3	1	1	0
Pregnancy	2	2	2	2	1	1	0	0	0	0	0	0	0
Parent not caring for own child	0	0	0	0	0	0	0	0	0	0	0	0	0
SEND (16-18 year olds)	13	19	42	45	59	127	104	101	44	41	37	34	36
SEND (19+ year olds)	13	15	16	19	31	57	323	321	292	291	281	269	272
Total not known with at least one vulnerable group	19	25	51	56	74	151	137	129	60	56	50	46	47

16-18 Year old NEET				16-18	
Leavers & Joiners Leaving NEET Total		Aged 17		Total	Aged 19
-	8	8	15	31	9
Education	0	0	1	1	0
Employment	3	6	13	22	0
Government supported training	5	2	1	8	0
Re-engagement Provision	0	0	0	0	0
Transfer to another LA	0	0	0	0	1
Age reached where no active record required	0	0	0	0	8
Left England so no longer active record	0	0	0	0	0
Found to be a duplicate record	0	0	0	0	0
Deceased	0	0	0	0	0
Custodial Sentence	0	0	0	0	0
Cannot Be Contacted	0	0	0	0	0
Refused to disclose activity	0	0	0	0	0
Unknown Activity	0	0	0	0	0
Other Reason	0	0	0	0	0
Joining NEET Total	11	13	12	36	0
Education	4	1	0	5	0
Employment	0	3	1	4	0
Training	3	0	1	4	0
Re-engagement Provision	0	0	0	0	0
From other area	0	0	0	0	0
Other (inc custodial sentence)	4	9	10	23	0
Joiners>Leavers	-3	-5	3	-5	9

16-18 Year Old NEET Labour Market Summary	No	%
Available:		
Working not for reward	4	1.90%
Not yet ready for work or learning	9	4.27%
Start Date agreed (other)	2	0.95%
Start Date agreed (RPA compliant)	2	0.95%
Seeking EET	194	91.94%
Available Total	211	100%
Unavailable:		
Young carers	0	0.00%
Teenage parents	14	40.00%
Illness	14	40.00%
Pregnancy	5	14.29%
Religious grounds	0	0.00%
Unlikely to be economically active	2	5.71%
Other reason	0	0.00%
Unavailable Total	35	100%





Education and Young People's Services Performance Management NEET Monthly Report - Sevenoaks

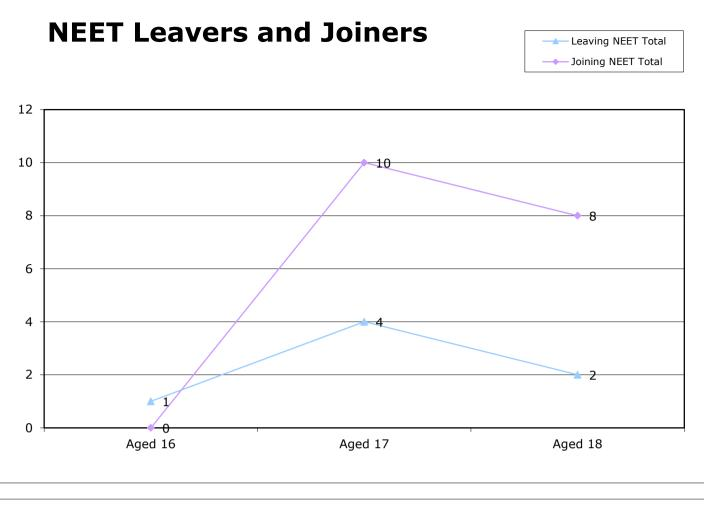
16-18 year old cohort by													
Vulnerable Group	Feb-16	Jan-16	Dec-15	Nov-15	Oct-15	Sep-15	Aug-15	Jul-15	Jun-15	May-15	Apr-15	Mar-15	Feb-15
Children in Care	22	22	23	22	21	23	16	17	17	14	14	14	14
subset CIC resp. not known	0	0	0	0	0	0	0	0					
subset CIC KCC responsibility	6	6	7	7	6	6	4	5					
subset CIC OOC responsibility	16	16	16	15	15	17	12	12					
Caring for own child	7	7	6	6	6	5	13	13	13	12	11	11	11
Asylum seeker	1	1	1	1	0	0	0	0	0	0	0	0	0
Carer not own child	4	4	4	4	3	3	4	4	4	4	4	3	3
Substance Misuse	2	2	2	2	2	2	4	4	4	5	5	5	5
Care Leaver	1	1	0	0	0	0	0	0	0	0	0	0	0
subset CL resp. not known	0	0	0	0	0	0	0	0					
subset CL KCC responsibility	1	1	0	0	0	0	0	0					
subset CL OOC responsibility	0	0	0	0	0	0	0	0					
Supervised by YOT	18	11	9	7	13	14	17	18	18	18	18	18	18
Pregnancy	4	4	4	5	4	4	9	9	9	8	8	8	5
Parent not caring for own child	0	0	0	0	0	0	0	0	0	0	0	0	0
SEND (16-18 year olds)	128	129	128	129	130	135	114	115	115	115	115	115	115
SEND (19+ year olds)	24	29	32	33	35	37	230	232	232	232	232	232	232
Total 16-18 cohort with at least one vulnerable group	172	165	162	162	165	170	162	164	164	161	160	159	156

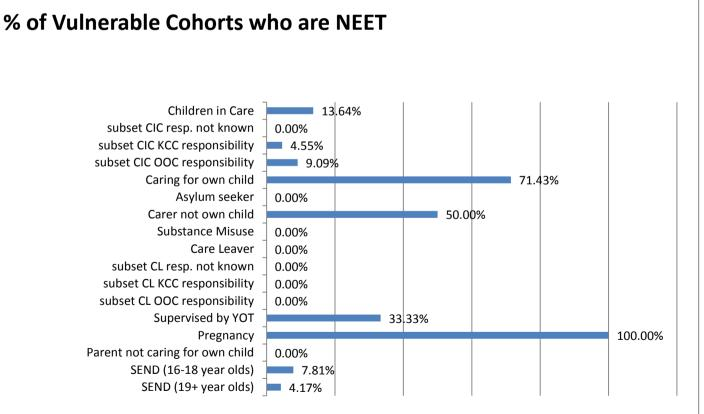
16-18 year old NEET by													
Vulnerable Group	Feb-16	Jan-16	Dec-15	Nov-15	Oct-15	Sep-15	Aug-15	Jul-15	Jun-15	May-15	Apr-15	Mar-15	Feb-15
Children in Care	3	3	2	1	1	1	1	1	1	1	1	1	1
subset CIC resp. not known	0	0	0	0	0	0	0	0					
subset CIC KCC responsibility	1	1	1	1	1	1	0	0					
subset CIC OOC responsibility	2	2	1	0	0	0	1	1					
Caring for own child	5	5	4	3	3	2	8	8	8	7	7	7	7
Asylum seeker	0	0	0	0	0	0	0	0	0	0	0	0	0
Carer not own child	2	2	1	1	0	0	1	1	1	1	1	0	0
Substance Misuse	0	0	0	0	0	1	1	1	1	2	2	1	1
Care Leaver	0	0	0	0	0	0	0	0	0	0	0	0	0
subset CL resp. not known	0	0	0	0	0	0	0	0					
subset CL KCC responsibility	0	0	0	0	0	0	0	0					
subset CL OOC responsibility	0	0	0	0	0	0	0	0					
Supervised by YOT	6	2	4	2	3	4	3	3	3	2	2	2	2
Pregnancy	4	4	4	5	4	4	7	7	7	6	6	6	3
Parent not caring for own child	0	0	0	0	0	0	0	0	0	0	0	0	0
SEND (16-18 year olds)	10	9	8	6	5	4	4	4	4	4	4	4	3
SEND (19+ year olds)	1	3	3	3	2	2	30	32	31	32	31	31	31
Total 16-18 NEET with at least one vulnerable group	26	21	19	16	14	14	23	23	23	21	21	19	15

16-18 year old Not													
Knowns by Vulnerable													
Group	Feb-16	Jan-16	Dec-15	Nov-15	Oct-15	Sep-15	Aug-15	Jul-15	Jun-15	May-15	Apr-15	Mar-15	Feb-15
Children in Care	2	2	7	8	9	16	8	7	4	3	3	3	3
subset CIC resp. not known	0	0	0	0	0	0	0	0					
subset CIC KCC responsibility	0	0	2	2	2	2	1	2					
subset CIC OOC responsibility	2	2	5	6	7	14	7	5					
Caring for own child	0	0	0	2	2	1	2	2	1	0	0	0	0
Asylum seeker	0	0	0	0	0	0	0	0	0	0	0	0	0
Carer not own child	1	1	2	2	2	3	2	2	2	2	2	1	1
Substance Misuse	0	0	0	0	0	0	2	2	2	1	1	1	1
Care Leaver	1	1	0	0	0	0	0	0	0	0	0	0	0
subset CL resp. not known	0	0	0	0	0	0	0	0					
subset CL KCC responsibility	1	1	0	0	0	0	0	0					
subset CL OOC responsibility	0	0	0	0	0	0	0	0					
Supervised by YOT	2	2	2	2	5	8	7	4	2	1	1	2	0
Pregnancy	0	0	0	0	0	0	2	2	1	1	1	0	0
Parent not caring for own child	0	0	0	0	0	0	0	0	0	0	0	0	0
SEND (16-18 year olds)	6	7	14	20	36	77	44	41	17	12	11	10	9
SEND (19+ year olds)	14	17	19	20	23	32	190	188	187	186	183	173	173
Total not known with at least one vulnerable group	11	12	22	30	48	94	60	55	25	18	17	15	13

16-18 Year old NEET				16-18	
Leavers & Joiners	Aged 16	Aged 17	Aged 18	Total	Aged 19
Leaving NEET Total	1	4	2	7	6
Education	0	0	0	0	0
Employment	1	3	2	6	0
Government supported training	0	0	0	0	0
Re-engagement Provision	0	0	0	0	0
Transfer to another LA	0	0	0	0	0
Age reached where no active record required	0	0	0	0	6
Left England so no longer active record	0	0	0	0	0
Found to be a duplicate record	0	0	0	0	0
Deceased	0	1	0	1	0
Custodial Sentence	0	0	0	0	0
Cannot Be Contacted	0	0	0	0	0
Refused to disclose activity	0	0	0	0	0
Unknown Activity	0	0	0	0	0
Other Reason	0	0	0	0	0
Joining NEET Total	0	10	8	18	0
Education	0	2	0	2	0
Employment	0	1	3	4	0
Training	0	1	0	1	0
Re-engagement Provision	0	0	0	0	0
From other area	0	0	0	0	0
Other (inc custodial sentence)	0	6	5	11	0
Joiners>Leavers	1	-6	-6	-11	6

16-18 Year Old NEET Labour Market Summary	No	%
Available:		
Working not for reward	6	4.65%
Not yet ready for work or learning	5	3.88%
Start Date agreed (other)	0	0.00%
Start Date agreed (RPA compliant)	1	0.78%
Seeking EET	117	90.70%
Available Total	129	100%
Unavailable:		
Young carers	1	5.88%
Teenage parents	3	17.65%
Illness	10	58.82%
Pregnancy	3	17.65%
Religious grounds	0	0.00%
Unlikely to be economically active	0	0.00%
Other reason	0	0.00%
Unavailable Total	17	100%





Education and Young People's Services Performance Management NEET Monthly Report - Shepway

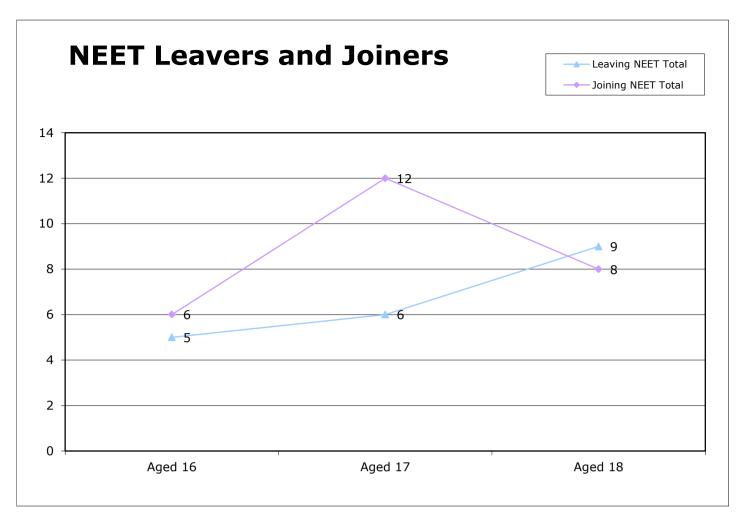
16-18 year old cohort by													
Vulnerable Group	Feb-16	Jan-16	Dec-15	Nov-15	Oct-15	Sep-15	Aug-15	Jul-15	Jun-15	May-15	Apr-15	Mar-15	Feb-15
Children in Care	108	105	112	110	76	70	60	61	62	62	59	59	61
subset CIC resp. not known	0	0	1	1	0	0	0	0					
subset CIC KCC responsibility	93	90	96	93	59	54	50	51					
subset CIC OOC responsibility	15	15	15	16	17	16	10	10					
Caring for own child	24	21	18	17	18	17	48	48	47	41	38	34	34
Asylum seeker	44	44	39	38	5	2	2	2	2	2	2	2	2
Carer not own child	2	2	2	2	1	1	4	4	4	4	4	4	3
Substance Misuse	6	6	5	5	5	5	9	9	9	9	9	9	9
Care Leaver	16	17	4	4	4	4	17	18	18	18	18	18	16
subset CL resp. not known	0	0	0	0	0	0	0	0					
subset CL KCC responsibility	16	17	4	4	4	4	17	18					
subset CL OOC responsibility	0	0	0	0	0	0	0	0					
Supervised by YOT	14	12	6	6	25	25	27	26	26	27	26	25	25
Pregnancy	16	15	13	12	13	13	23	21	21	19	17	15	15
Parent not caring for own child	2	2	2	2	2	2	4	4	4	4	4	4	4
SEND (16-18 year olds)	166	164	162	163	162	152	154	154	154	153	153	153	153
SEND (19+ year olds)	31	38	43	45	51	54	285	286	286	286	286	286	287
Total 16-18 cohort with at least one vulnerable group	318	309	289	288	272	258	307	306	305	300	292	286	285

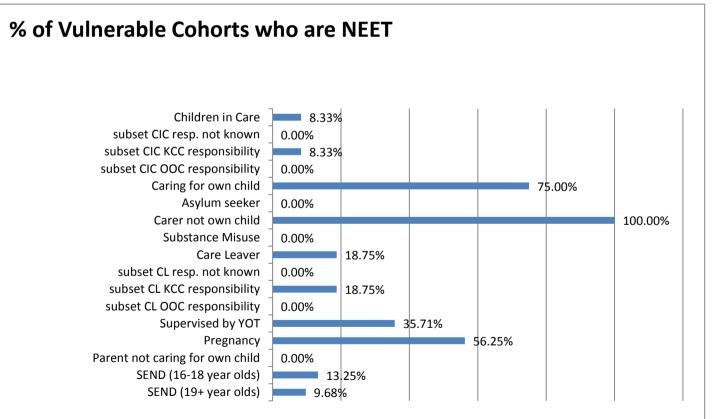
16-18 year old NEET by													
Vulnerable Group	Feb-16	Jan-16	Dec-15	Nov-15	Oct-15	Sep-15	Aug-15	Jul-15	Jun-15	May-15	Apr-15	Mar-15	Feb-15
Children in Care	9	9	11	10	10	9	11	11	11	11	10	11	10
subset CIC resp. not known	0	0	0	0	0	0	0	0					
subset CIC KCC responsibility	9	9	11	10	9	8	10	10					
subset CIC OOC responsibility	0	0	0	0	1	1	1	1					
Caring for own child	18	16	13	12	12	12	34	34	34	28	26	22	22
Asylum seeker	0	0	1	1	2	1	1	1	1	1	1	1	1
Carer not own child	2	2	2	2	1	1	3	3	3	3	3	3	2
Substance Misuse	0	0	0	0	0	0	1	1	1	1	1	1	1
Care Leaver	3	2	1	1	1	1	7	7	7	7	6	6	6
subset CL resp. not known	0	0	0	0	0	0	0	0					
subset CL KCC responsibility	3	2	1	1	1	1	7	7					
subset CL OOC responsibility	0	0	0	0	0	0	0	0					
Supervised by YOT	5	3	0	0	5	6	9	8	8	9	7	6	5
Pregnancy	9	9	7	6	7	7	15	13	13	14	13	11	11
Parent not caring for own child	0	0	0	0	0	0	1	1	1	1	1	1	1
SEND (16-18 year olds)	22	20	13	15	13	13	18	16	15	14	15	17	15
SEND (19+ year olds)	3	8	9	9	10	12	77	77	77	77	76	77	75
Total 16-18 NEET with at least one vulnerable group	61	53	43	42	44	44	88	83	82	79	74	70	66

16-18 year old Not													
Knowns by Vulnerable													
Group	Feb-16	Jan-16	Dec-15	Nov-15	Oct-15	Sep-15	Aug-15	Jul-15	Jun-15	May-15	Apr-15	Mar-15	Feb-15
Children in Care	4	5	15	20	26	34	27	21	10	10	6	5	4
subset CIC resp. not known	0	0	0	0	0	0	0	0					
subset CIC KCC responsibility	2	3	13	17	21	26	23	17					
subset CIC OOC responsibility	2	2	2	3	5	8	4	4					
Caring for own child	3	3	3	3	4	3	9	9	6	6	7	6	6
Asylum seeker	1	1	3	4	0	0	0	0	0	0	0	0	0
Carer not own child	0	0	0	0	0	0	1	1	1	1	0	0	0
Substance Misuse	1	1	2	2	2	3	4	5	3	2	2	1	1
Care Leaver	2	5	2	2	2	2	7	7	4	4	3	3	2
subset CL resp. not known	0	0	0	0	0	0	0	0					
subset CL KCC responsibility	2	5	2	2	2	2	7	7					
subset CL OOC responsibility	0	0	0	0	0	0	0	0					
Supervised by YOT	1	2	2	3	13	12	12	12	6	6	4	1	0
Pregnancy	3	3	4	4	4	4	4	3	2	1	1	1	1
Parent not caring for own child	1	1	2	2	2	2	3	3	2	2	2	1	0
SEND (16-18 year olds)	4	6	23	27	35	76	74	72	30	27	24	19	17
SEND (19+ year olds)	20	23	25	26	33	38	198	195	184	184	178	165	161
Total not known with at least one vulnerable group	15	20	42	51	75	122	125	116	54	49	42	31	27

16-18 Year old NEET				16-18	
Leavers & Joiners	-	Aged 17		Total	Aged 19
Leaving NEET Total	5	6	9	20	10
Education	0	0	0	0	0
Employment	0	3	8	11	0
Government supported training	4	3	1	8	0
Re-engagement Provision	1	0	0	1	0
Transfer to another LA	0	0	0	0	0
Age reached where no active record required	0	0	0	0	10
Left England so no longer active record	0	0	0	0	0
Found to be a duplicate record	0	0	0	0	0
Deceased	0	0	0	0	0
Custodial Sentence	0	0	0	0	0
Cannot Be Contacted	0	0	0	0	0
Refused to disclose activity	0	0	0	0	0
Unknown Activity	0	0	0	0	0
Other Reason	0	0	0	0	0
Joining NEET Total	6	12	8	26	0
Education	5	2	1	8	0
Employment	0	5	1	6	0
Training	0	1	0	1	0
Re-engagement Provision	0	0	0	0	0
From other area	0	0	0	0	0
Other (inc custodial sentence)	1	4	6	11	0
Joiners>Leavers	-1	-6	1	-6	10

16-18 Year Old NEET Labour Market Summary	No	%
Available:		
Working not for reward	4	2.94%
Not yet ready for work or learning	10	7.35%
Start Date agreed (other)	1	0.74%
Start Date agreed (RPA compliant)	1	0.74%
Seeking EET	120	88.24%
Available Total	136	100%
Unavailable:		
Young carers	2	5.26%
Teenage parents	14	36.84%
Illness	16	42.11%
Pregnancy	6	15.79%
Religious grounds	0	0.00%
Unlikely to be economically active	0	0.00%
Other reason	0	0.00%
Unavailable Total	38	100%





Education and Young People's Services Performance Management NEET Monthly Report - Swale

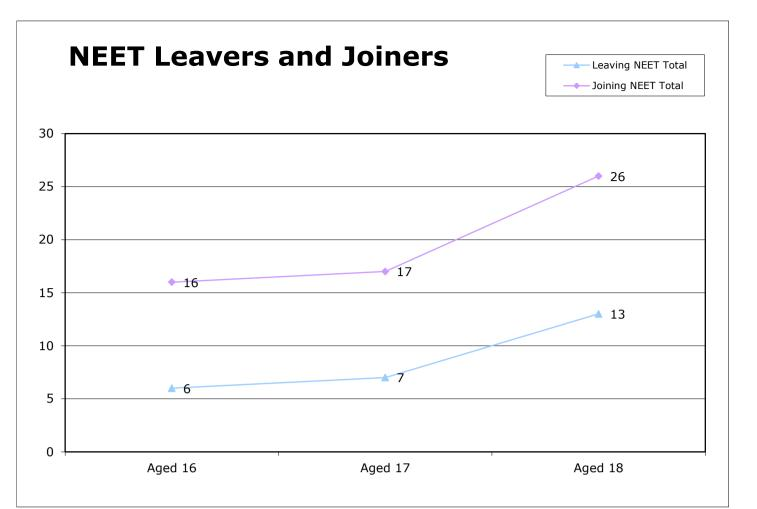
16-18 year old cohort by													
Vulnerable Group	Feb-16	Jan-16	Dec-15	Nov-15	Oct-15	Sep-15	Aug-15	Jul-15	Jun-15	May-15	Apr-15	Mar-15	Feb-15
Children in Care	101	94	106	105	97	98	91	94	97	93	94	94	94
subset CIC resp. not known	0	0	0	0	0	0	0	1					
subset CIC KCC responsibility	62	54	53	52	41	41	46	47					
subset CIC OOC responsibility	39	40	53	53	56	57	45	46					
Caring for own child	36	32	29	27	24	23	45	44	44	43	38	37	37
Asylum seeker	29	26	14	13	2	2	5	5	5	5	5	5	5
Carer not own child	11	9	9	8	7	7	12	12	12	12	12	10	10
Substance Misuse	2	2	2	2	2	2	3	3	3	3	3	3	3
Care Leaver	23	23	3	3	3	3	8	8	8	8	7	7	7
subset CL resp. not known	1	1	1	1	1	1	0	0					
subset CL KCC responsibility	18	18	0	0	0	0	6	6					
subset CL OOC responsibility	4	4	2	2	2	2	2	2					
Supervised by YOT	17	10	12	12	21	20	20	20	20	18	18	18	18
Pregnancy	28	26	25	22	24	23	37	38	37	34	30	26	23
Parent not caring for own child	1	1	1	1	1	1	2	2	2	2	2	2	2
SEND (16-18 year olds)	252	254	253	252	250	243	227	228	227	227	227	228	228
SEND (19+ year olds)	42	48	53	60	64	69	427	430	430	430	430	430	430
Total 16-18 cohort with at least one vulnerable group	422	407	389	381	374	364	401	403	404	396	387	382	378

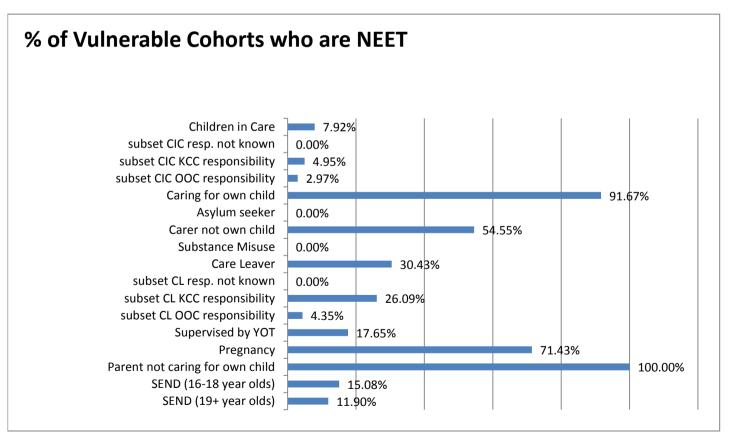
16-18 year old NEET by													
Vulnerable Group	Feb-16	Jan-16	Dec-15	Nov-15	Oct-15	Sep-15	Aug-15	Jul-15	Jun-15	May-15	Apr-15	Mar-15	Feb-15
Children in Care	8	8	10	10	11	8	12	14	12	12	13	12	12
subset CIC resp. not known	0	0	0	0	0	0	0	1					
subset CIC KCC responsibility	5	6	6	6	6	5	7	8					
subset CIC OOC responsibility	3	2	4	4	5	3	5	5					
Caring for own child	33	27	26	23	21	19	39	39	39	38	33	34	34
Asylum seeker	0	0	0	0	0	0	0	0	0	0	0	0	0
Carer not own child	6	4	4	3	2	2	6	6	7	7	6	5	5
Substance Misuse	0	0	0	0	0	0	0	0	0	0	0	0	0
Care Leaver	7	4	1	1	1	2	1	1	1	1	1	1	1
subset CL resp. not known	0	0	0	0	0	1	0	0					
subset CL KCC responsibility	6	3	0	0	1	0	0	0					
subset CL OOC responsibility	1	1	1	1	0	1	1	1					
Supervised by YOT	3	3	5	5	6	5	6	6	4	4	3	3	5
Pregnancy	20	19	17	13	13	13	26	27	26	25	20	18	15
Parent not caring for own child	1	1	1	1	1	1	1	1	1	0	0	0	1
SEND (16-18 year olds)	38	33	30	29	25	26	35	36	30	31	33	30	27
SEND (19+ year olds)	5	6	8	11	11	11	115	118	117	113	112	112	111
Total 16-18 NEET with at least one vulnerable group	104	91	85	76	69	66	116	118	111	110	101	96	92

16-18 year old Not													
Knowns by Vulnerable													
Group	Feb-16	Jan-16	Dec-15	Nov-15	Oct-15	Sep-15	Aug-15	Jul-15	Jun-15	May-15	Apr-15	Mar-15	Feb-15
Children in Care	5	7	30	30	48	73	51	41	16	17	14	10	11
subset CIC resp. not known	0	0	0	0	0	0	0	0					
subset CIC KCC responsibility	2	2	14	14	20	27	25	20					
subset CIC OOC responsibility	3	5	16	16	28	46	26	21					
Caring for own child	1	1	1	2	2	2	4	4	3	3	2	2	2
Asylum seeker	1	1	1	1	1	1	4	3	0	0	0	0	0
Carer not own child	0	0	0	0	1	3	5	5	1	1	1	1	1
Substance Misuse	1	2	2	2	2	1	2	2	1	1	1	1	1
Care Leaver	4	8	0	0	0	1	6	6	3	2	2	2	2
subset CL resp. not known	0	0	0	0	0	0	0	0					
subset CL KCC responsibility	3	7	0	0	0	0	5	5					
subset CL OOC responsibility	1	1	0	0	0	1	1	1					
Supervised by YOT	2	2	2	3	11	12	11	9	5	3	3	1	1
Pregnancy	5	5	6	7	10	9	10	8	6	6	6	3	3
Parent not caring for own child	0	0	0	0	0	0	1	1	0	1	0	0	0
SEND (16-18 year olds)	17	25	37	41	66	139	116	107	33	32	32	28	29
SEND (19+ year olds)	18	22	25	26	29	54	301	297	262	262	262	256	257
Total not known with at least one vulnerable group	32	45	65	72	116	202	184	163	59	56	52	41	42

16-18 Year old NEET				16-18	
Leavers & Joiners	Aged 16	Aged 17	Aged 18	Total	Aged 19
Leaving NEET Total	6	7	13	26	16
Education	2	2	0	4	0
Employment	1	4	2	7	1
Government supported training	3	1	4	8	0
Re-engagement Provision	0	0	0	0	0
Transfer to another LA	0	0	0	0	0
Age reached where no active record required	0	0	0	0	15
Left England so no longer active record	0	0	0	0	0
Found to be a duplicate record	0	0	0	0	0
Deceased	0	0	0	0	0
Custodial Sentence	0	0	0	0	0
Cannot Be Contacted	0	0	0	0	0
Refused to disclose activity	0	0	0	0	0
Unknown Activity	0	0	0	0	0
Other Reason	0	0	7	7	0
Joining NEET Total	16	17	26	59	1
Education	6	7	0	13	0
Employment	1	2	5	8	0
Training	3	2	2	7	1
Re-engagement Provision	0	0	0	0	0
From other area	0	0	0	0	0
Other (inc custodial sentence)	6	6	19	31	0
Joiners>Leavers	-10	-10	-13	-33	15

16-18 Year Old NEET Labour Market Summary	No	%
Available:		
Working not for reward	10	3.82%
Not yet ready for work or learning	7	2.67%
Start Date agreed (other)	3	1.15%
Start Date agreed (RPA compliant)	5	1.91%
Seeking EET	237	90.46%
Available Total	262	100%
Unavailable:		
Young carers	5	6.41%
Teenage parents	27	34.62%
Illness	28	35.90%
Pregnancy	17	21.79%
Religious grounds	0	0.00%
Unlikely to be economically active	1	1.28%
Other reason	0	0.00%
Unavailable Total	78	100%





Education and Young People's Services Performance Management NEET Monthly Report - Thanet

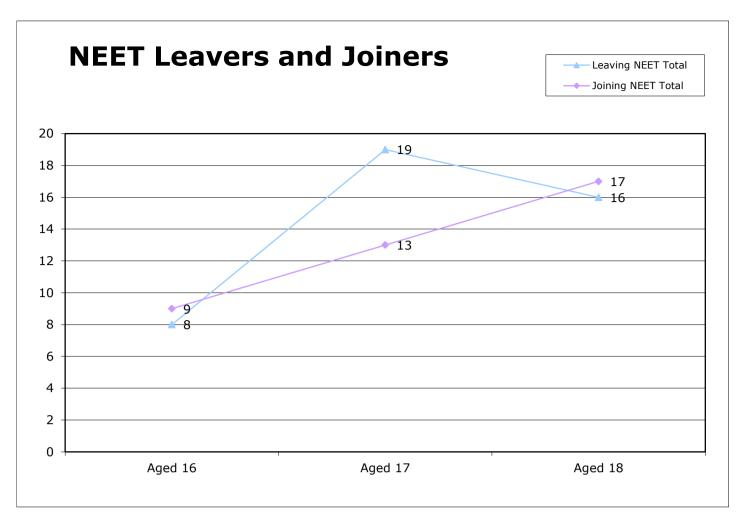
16-18 year old cohort by													
Vulnerable Group	Feb-16	Jan-16	Dec-15	Nov-15	Oct-15	Sep-15	Aug-15	Jul-15	Jun-15	May-15	Apr-15	Mar-15	Feb-15
Children in Care	153	153	167	166	146	144	157	157	158	154	154	155	154
subset CIC resp. not known	0	0	0	0	0	0	0	0					
subset CIC KCC responsibility	115	114	118	116	99	99	105	105					
subset CIC OOC responsibility	38	39	49	50	47	45	52	52					
Caring for own child	49	48	47	45	40	39	69	69	66	65	66	66	67
Asylum seeker	26	26	24	23	5	5	5	5	5	5	5	5	5
Carer not own child	10	10	10	10	10	10	13	12	12	12	12	11	10
Substance Misuse	8	8	8	8	8	8	6	6	6	6	6	6	6
Care Leaver	34	33	3	3	3	3	18	18	17	17	17	17	17
subset CL resp. not known	0	0	0	0	0	0	0	0					
subset CL KCC responsibility	32	31	1	1	1	1	16	16					
subset CL OOC responsibility	2	2	2	2	2	2	2	2					
Supervised by YOT	30	16	26	26	44	43	42	42	42	42	43	43	43
Pregnancy	24	22	21	19	20	20	35	35	36	34	31	31	30
Parent not caring for own child	2	2	1	1	1	1	2	2	2	2	2	2	1
SEND (16-18 year olds)	286	289	290	291	290	308	276	277	277	278	279	280	281
SEND (19+ year olds)	44	50	54	58	61	66	453	461	461	461	461	461	461
Total 16-18 cohort with at least one vulnerable group	518	506	496	492	475	492	525	524	523	519	517	517	517

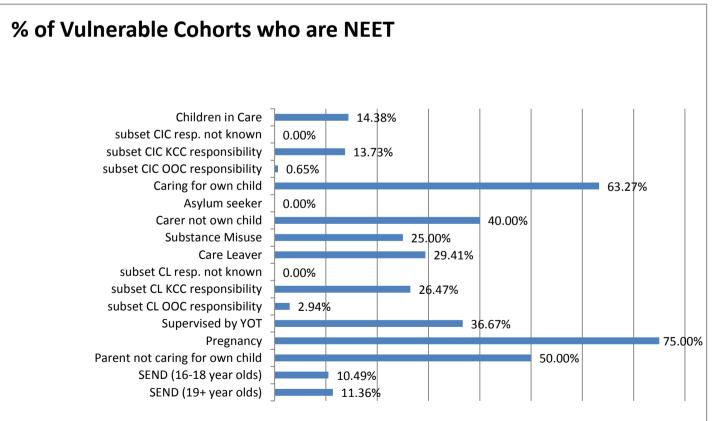
16-18 year old NEET by													
Vulnerable Group	Feb-16	Jan-16	Dec-15	Nov-15	Oct-15	Sep-15	Aug-15	Jul-15	Jun-15	May-15	Apr-15	Mar-15	Feb-15
Children in Care	22	19	19	21	18	20	22	22	24	24	23	20	20
subset CIC resp. not known	0	0	0	0	0	0	0	0					
subset CIC KCC responsibility	21	18	18	20	17	17	19	19					
subset CIC OOC responsibility	1	1	1	1	1	3	3	3					
Caring for own child	31	30	29	26	21	23	43	44	41	41	41	39	39
Asylum seeker	0	0	1	1	1	0	0	0	0	0	0	0	0
Carer not own child	4	4	3	3	3	4	6	5	5	5	6	5	4
Substance Misuse	2	1	2	3	3	3	2	2	1	1	1	1	1
Care Leaver	10	12	2	2	2	2	7	7	6	6	7	7	7
subset CL resp. not known	0	0	0	0	0	0	0	0					
subset CL KCC responsibility	9	11	1	1	1	1	6	6					
subset CL OOC responsibility	1	1	1	1	1	1	1	1					
Supervised by YOT	11	7	8	8	18	18	17	17	15	16	19	18	18
Pregnancy	18	16	15	12	12	14	24	24	25	24	21	21	20
Parent not caring for own child	1	1	1	1	1	1	2	2	2	2	2	2	1
SEND (16-18 year olds)	30	32	26	26	22	25	31	32	29	29	30	29	26
SEND (19+ year olds)	5	8	9	10	8	9	116	122	121	120	120	120	121
Total 16-18 NEET with at least one vulnerable group	102	99	87	85	80	85	130	130	125	124	123	117	114

16-18 year old Not													
Knowns by Vulnerable													
Group	Feb-16	Jan-16	Dec-15	Nov-15	Oct-15	Sep-15	Aug-15	Jul-15	Jun-15	May-15	Apr-15	Mar-15	Feb-15
Children in Care	2	5	33	42	66	99	90	80	24	24	24	23	24
subset CIC resp. not known	0	0	0	0	0	0	0	0					
subset CIC KCC responsibility	2	3	19	23	42	63	55	48					
subset CIC OOC responsibility	0	2	14	19	24	36	35	32					
Caring for own child	5	4	7	8	12	13	20	19	10	9	9	9	9
Asylum seeker	1	1	1	1	1	4	4	3	2	2	2	2	2
Carer not own child	1	1	1	1	1	5	6	5	1	1	1	1	1
Substance Misuse	1	2	2	2	3	5	3	2	0	0	0	0	1
Care Leaver	9	9	1	1	1	1	9	8	3	3	3	3	2
subset CL resp. not known	0	0	0	0	0	0	0	0					
subset CL KCC responsibility	8	8	0	0	0	0	8	7					
subset CL OOC responsibility	1	1	1	1	1	1	1	1					
Supervised by YOT	1	0	9	11	17	21	15	11	4	4	2	3	2
Pregnancy	0	0	0	2	3	4	10	8	4	4	4	2	3
Parent not caring for own child	0	0	0	0	0	0	0	0	0	0	0	0	0
SEND (16-18 year olds)	12	25	46	63	100	223	169	158	45	46	46	46	45
SEND (19+ year olds)	23	26	28	34	41	53	330	327	306	307	303	295	295
Total not known with at least one													
vulnerable group	30	42	79	104	163	320	271	246	74	74	75	72	75

16-18 Year old NEET				16-18	
Leavers & Joiners	Aged 16	Aged 17	Aged 18	Total	Aged 19
Leaving NEET Total	8	19	16	43	15
Education	0	5	1	6	0
Employment	1	6	6	13	0
Government supported training	6	5	5	16	2
Re-engagement Provision	0	0	0	0	0
Transfer to another LA	1	0	0	1	0
Age reached where no active record required	0	0	0	0	13
Left England so no longer active record	0	0	0	0	0
Found to be a duplicate record	0	0	0	0	0
Deceased	0	0	0	0	0
Custodial Sentence	0	0	0	0	0
Cannot Be Contacted	0	2	3	5	0
Refused to disclose activity	0	0	0	0	0
Unknown Activity	0	0	0	0	0
Other Reason	0	1	1	2	0
Joining NEET Total	9	13	17	39	0
Education	3	1	0	4	0
Employment	0	3	2	5	0
Training	0	1	0	1	0
Re-engagement Provision	0	0	0	0	0
From other area	0	0	0	0	0
Other (inc custodial sentence)	6	8	15	29	0
Joiners>Leavers	-1	6	-1	4	15

16-18 Year Old NEET Labour Market Summary	No	%
Available:		
Working not for reward	3	1.60%
Not yet ready for work or learning	14	7.49%
Start Date agreed (other)	1	0.53%
Start Date agreed (RPA compliant)	3	1.60%
Seeking EET	166	88.77%
Available Total	187	100%
Unavailable:		
Young carers	3	4.76%
Teenage parents	26	41.27%
Illness	27	42.86%
Pregnancy	7	11.11%
Religious grounds	0	0.00%
Unlikely to be economically active	0	0.00%
Other reason	0	0.00%
Unavailable Total	63	100%





Education and Young People's Services Performance Management NEET Monthly Report - Tonbridge & Malling

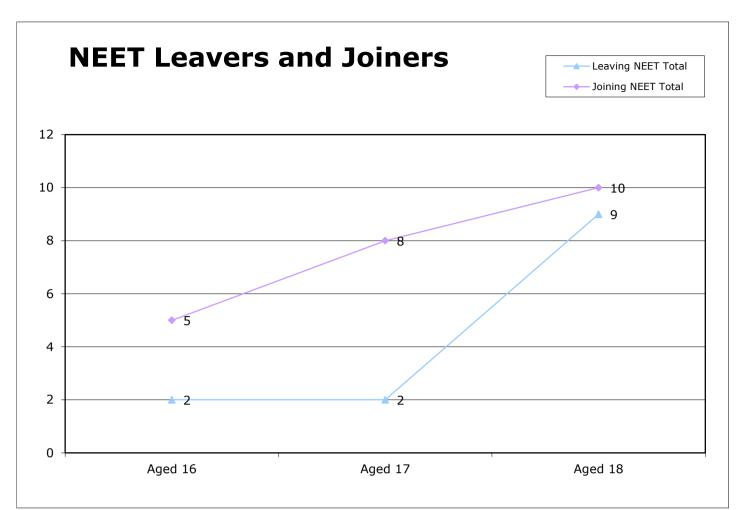
16-18 year old cohort by													
Vulnerable Group	Feb-16	Jan-16	Dec-15	Nov-15	Oct-15	Sep-15	Aug-15	Jul-15	Jun-15	May-15	Apr-15	Mar-15	Feb-15
Children in Care	29	24	32	33	35	37	34	34	34	32	32	32	31
subset CIC resp. not known	0	0	0	0	0	0	0	0					
subset CIC KCC responsibility	23	18	22	23	23	25	24	24					
subset CIC OOC responsibility	6	6	10	10	12	12	10	10					
Caring for own child	9	9	9	9	9	9	26	26	25	25	25	26	23
Asylum seeker	1	1	1	1	0	0	0	0	0	0	0	0	0
Carer not own child	9	9	9	9	8	9	11	11	11	11	11	11	10
Substance Misuse	3	3	3	3	3	3	4	4	4	4	4	4	3
Care Leaver	5	5	0	0	0	0	0	0	0	0	0	0	0
subset CL resp. not known	0	0	0	0	0	0	0	0					
subset CL KCC responsibility	4	4	0	0	0	0	0	0					
subset CL OOC responsibility	1	1	0	0	0	0	0	0					
Supervised by YOT	13	11	12	4	11	11	13	13	13	13	11	11	10
Pregnancy	8	7	7	7	5	5	10	10	11	11	11	11	12
Parent not caring for own child	1	1	1	1	1	1	1	1	1	1	1	1	1
SEND (16-18 year olds)	170	169	170	170	165	164	138	138	138	139	139	139	141
SEND (19+ year olds)	26	29	31	33	39	40	273	273	273	273	273	273	273
Total 16-18 cohort with at least one vulnerable group	231	225	228	223	218	219	214	214	214	212	211	212	210

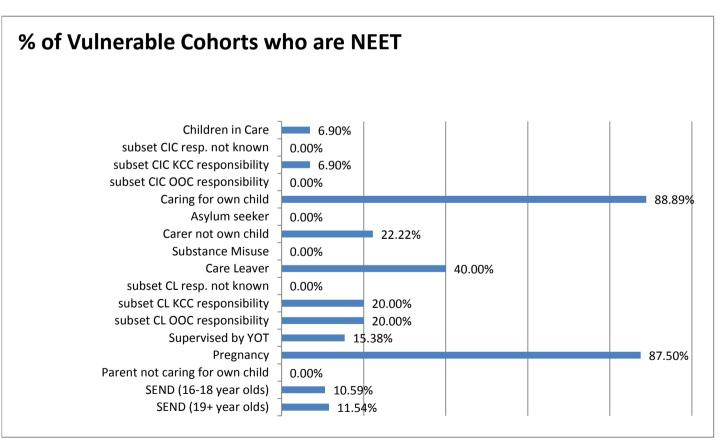
16-18 year old NEET by													
Vulnerable Group	Feb-16	Jan-16	Dec-15	Nov-15	Oct-15	Sep-15	Aug-15	Jul-15	Jun-15	May-15	Apr-15	Mar-15	Feb-15
Children in Care	2	1	1	2	2	3	4	5	4	2	1	1	0
subset CIC resp. not known	0	0	0	0	0	0	0	0					
subset CIC KCC responsibility	2	1	1	2	2	3	4	5					
subset CIC OOC responsibility	0	0	0	0	0	0	0	0					
Caring for own child	8	8	8	8	8	9	21	21	20	20	20	21	18
Asylum seeker	0	0	0	0	0	0	0	0	0	0	0	0	0
Carer not own child	2	2	2	2	1	1	3	4	4	4	3	3	3
Substance Misuse	0	0	0	0	0	0	0	0	0	1	1	1	0
Care Leaver	2	0	0	0	0	0	0	0	0	0	0	0	0
subset CL resp. not known	0	0	0	0	0	0	0	0					
subset CL KCC responsibility	1	0	0	0	0	0	0	0					
subset CL OOC responsibility	1	0	0	0	0	0	0	0					
Supervised by YOT	2	1	1	0	4	5	7	6	6	7	6	6	3
Pregnancy	7	6	6	6	5	5	9	9	10	10	10	10	11
Parent not caring for own child	0	0	0	0	0	0	0	0	0	1	1	1	1
SEND (16-18 year olds)	18	17	16	12	8	11	14	13	13	12	11	11	11
SEND (19+ year olds)	3	4	5	4	4	4	52	51	49	48	48	48	48
Total 16-18 NEET with at least one vulnerable group	39	33	32	29	26	32	52	52	51	50	48	49	43

16-18 year old Not													
Knowns by Vulnerable													
Group	Feb-16	Jan-16	Dec-15	Nov-15	Oct-15	Sep-15	Aug-15	Jul-15	Jun-15	May-15	Apr-15	Mar-15	Feb-15
Children in Care	1	1	11	13	19	27	21	18	8	9	10	8	7
subset CIC resp. not known	0	0	0	0	0	0	0	0					
subset CIC KCC responsibility	0	0	5	7	10	15	13	11					
subset CIC OOC responsibility	1	1	6	6	9	12	8	7					
Caring for own child	0	0	0	0	0	0	5	3	2	2	1	1	1
Asylum seeker	0	0	0	0	0	0	0	0	0	0	0	0	0
Carer not own child	1	2	2	2	2	6	5	4	1	1	1	0	0
Substance Misuse	0	0	0	1	1	2	3	2	1	1	1	1	1
Care Leaver	1	3	0	0	0	0	0	0	0	0	0	0	0
subset CL resp. not known	0	0	0	0	0	0	0	0					
subset CL KCC responsibility	1	2	0	0	0	0	0	0					
subset CL OOC responsibility	0	1	0	0	0	0	0	0					
Supervised by YOT	2	1	3	2	2	3	3	2	1	0	0	0	0
Pregnancy	0	0	0	0	0	0	1	0	0	0	0	0	0
Parent not caring for own child	1	1	1	0	0	0	0	0	0	0	0	0	0
SEND (16-18 year olds)	7	11	18	26	35	92	62	55	16	17	18	16	18
SEND (19+ year olds)	5	10	11	15	23	35	209	207	197	197	197	187	188
Total not known with at least one vulnerable group	13	19	32	39	51	119	91	79	27	27	27	23	24

16-18 Year old NEET				16-18	
Leavers & Joiners		Aged 17	-	Total	Aged 19
Leaving NEET Total	2	2	9	13	8
Education	0	0	0	0	0
Employment	2	2	7	11	0
Government supported training	0	0	0	0	0
Re-engagement Provision	0	0	0	0	0
Transfer to another LA	0	0	1	1	0
Age reached where no active record required	0	0	0	0	8
Left England so no longer active record	0	0	0	0	0
Found to be a duplicate record	0	0	0	0	0
Deceased	0	0	0	0	0
Custodial Sentence	0	0	0	0	0
Cannot Be Contacted	0	0	0	0	0
Refused to disclose activity	0	0	0	0	0
Unknown Activity	0	0	0	0	0
Other Reason	0	0	1	1	0
Joining NEET Total	5	8	10	23	1
Education	2	0	0	2	0
Employment	0	2	0	2	0
Training	2	2	0	4	0
Re-engagement Provision	0	0	0	0	0
From other area	0	0	0	0	0
Other (inc custodial sentence)	1	4	10	15	1
Joiners>Leavers	-3	-6	-1	-10	7

16-18 Year Old NEET Labour Market Summary	No	%
Available:		
Working not for reward	3	1.96%
Not yet ready for work or learning	1	0.65%
Start Date agreed (other)	3	1.96%
Start Date agreed (RPA compliant)	2	1.31%
Seeking EET	144	94.12%
Available Total	153	100%
Unavailable:		
Young carers	0	0.00%
Teenage parents	7	23.33%
Illness	16	53.33%
Pregnancy	6	20.00%
Religious grounds	0	0.00%
Unlikely to be economically active	1	3.33%
Other reason	0	0.00%
Unavailable Total	30	100%





Education and Young People's Services Performance Management NEET Monthly Report - Tunbridge Wells

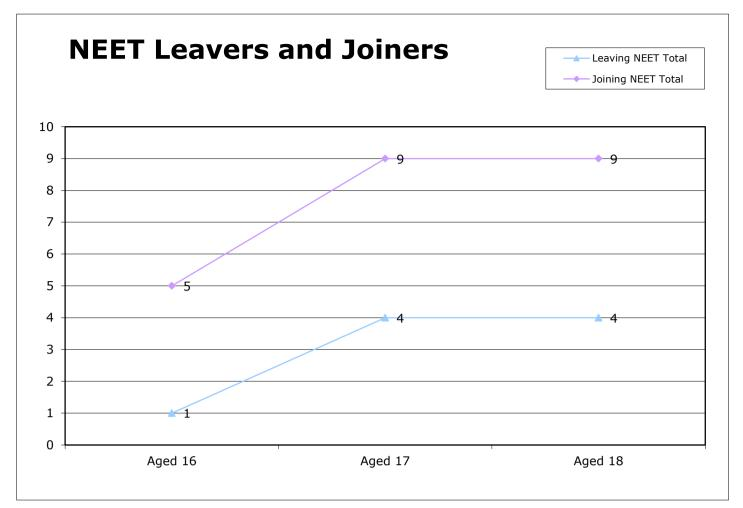
16-18 year old cohort by													
Vulnerable Group	Feb-16	Jan-16	Dec-15	Nov-15	Oct-15	Sep-15	Aug-15	Jul-15	Jun-15	May-15	Apr-15	Mar-15	Feb-15
Children in Care	58	52	72	63	14	14	20	19	19	19	18	18	18
subset CIC resp. not known	0	0	0	0	0	0	0	0					
subset CIC KCC responsibility	58	52	70	61	12	11	18	17					
subset CIC OOC responsibility	0	0	2	2	2	3	2	2					
Caring for own child	13	12	10	10	8	8	19	19	19	17	16	15	14
Asylum seeker	49	43	58	50	5	0	4	4	4	4	4	4	4
Carer not own child	6	6	6	6	6	5	6	6	6	5	5	5	4
Substance Misuse	2	2	3	3	3	3	4	4	4	4	4	4	4
Care Leaver	6	6	2	2	2	2	6	6	6	6	6	6	5
subset CL resp. not known	0	0	0	0	0	0	0	0					
subset CL KCC responsibility	5	5	1	1	1	1	4	4					
subset CL OOC responsibility	1	1	1	1	1	1	2	2					
Supervised by YOT	6	8	8	4	15	15	17	16	16	16	16	16	16
Pregnancy	9	8	8	7	8	7	10	10	10	10	9	8	10
Parent not caring for own child	1	1	1	1	1	1	2	2	2	2	2	2	2
SEND (16-18 year olds)	133	132	132	128	133	129	139	140	140	139	138	136	137
SEND (19+ year olds)	24	28	31	34	39	43	225	227	227	227	227	227	227
Total 16-18 cohort with at least one vulnerable group	224	217	229	213	180	169	204	203	203	199	196	192	191

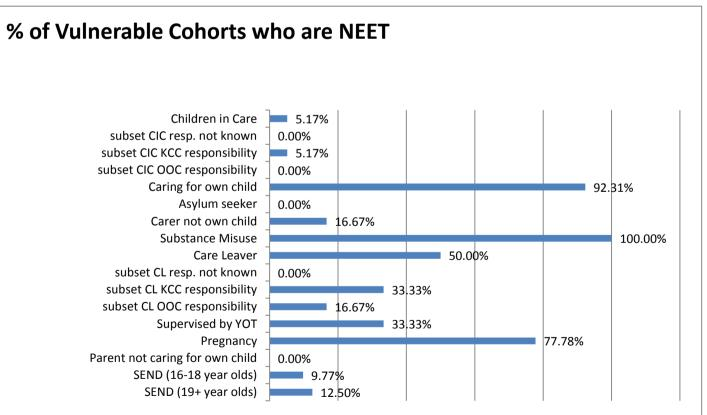
16-18 year old NEET by													
Vulnerable Group	Feb-16	Jan-16	Dec-15	Nov-15	Oct-15	Sep-15	Aug-15	Jul-15	Jun-15	May-15	Apr-15	Mar-15	Feb-15
Children in Care	3	3	4	5	5	4	4	3	2	3	1	1	0
subset CIC resp. not known	0	0	0	0	0	0	0	0					
subset CIC KCC responsibility	3	3	3	4	4	3	3	2					
subset CIC OOC responsibility	0	0	1	1	1	1	1	1					
Caring for own child	12	11	9	9	7	7	16	16	16	15	14	13	12
Asylum seeker	0	0	0	0	0	0	0	0	0	0	0	0	0
Carer not own child	1	1	1	1	1	1	1	1	2	1	1	2	1
Substance Misuse	2	0	2	2	2	2	2	2	2	2	2	2	1
Care Leaver	3	3	2	2	2	2	5	5	5	5	5	5	4
subset CL resp. not known	0	0	0	0	0	0	0	0					
subset CL KCC responsibility	2	2	1	1	1	1	3	3					
subset CL OOC responsibility	1	1	1	1	1	1	2	2					
Supervised by YOT	2	4	4	1	6	6	8	7	6	6	5	5	3
Pregnancy	7	7	7	6	5	4	6	6	6	6	6	6	7
Parent not caring for own child	0	0	0	0	0	0	0	0	0	0	0	0	0
SEND (16-18 year olds)	13	12	10	8	9	10	12	12	11	12	8	7	6
SEND (19+ year olds)	3	4	4	4	4	4	33	34	33	33	32	32	31
Total 16-18 NEET with at least one vulnerable group	40	39	36	31	30	29	45	43	42	41	38	35	30

16-18 year old Not													
Knowns by Vulnerable													
Group	Feb-16	Jan-16	Dec-15	Nov-15	Oct-15	Sep-15	Aug-15	Jul-15	Jun-15	May-15	Apr-15	Mar-15	Feb-15
Children in Care	0	0	4	5	5	10	8	7	2	2	2	2	3
subset CIC resp. not known	0	0	0	0	0	0	0	0					
subset CIC KCC responsibility	0	0	3	4	4	8	7	7					
subset CIC OOC responsibility	0	0	1	1	1	2	1	0					
Caring for own child	0	0	0	0	1	1	2	2	1	1	1	0	0
Asylum seeker	0	0	0	1	0	0	2	2	0	0	0	0	0
Carer not own child	0	1	0	1	1	2	1	1	0	0	0	0	0
Substance Misuse	0	0	1	1	1	1	2	1	1	1	1	0	0
Care Leaver	0	0	0	0	0	0	1	1	1	1	1	0	0
subset CL resp. not known	0	0	0	0	0	0	0	0					
subset CL KCC responsibility	0	0	0	0	0	0	1	1					
subset CL OOC responsibility	0	0	0	0	0	0	0	0					
Supervised by YOT	0	0	1	1	5	8	6	5	1	2	2	1	0
Pregnancy	0	0	0	1	3	3	2	1	0	0	0	0	0
Parent not caring for own child	0	0	0	0	0	1	2	2	1	1	1	0	0
SEND (16-18 year olds)	8	8	18	22	36	80	51	50	21	21	19	20	19
SEND (19+ year olds)	9	11	12	14	20	36	183	181	182	182	179	165	166
Total not known with at least one vulnerable group	8	9	19	26	47	99	69	66	24	25	23	22	21

16-18 Year old NEET				16-18	
Leavers & Joiners	Aged 16	Aged 17	Aged 18	Total	Aged 19
Leaving NEET Total	1	4	4	9	9
Education	0	1	0	1	1
Employment	1	3	3	7	0
Government supported training	0	0	0	0	0
Re-engagement Provision	0	0	0	0	0
Transfer to another LA	0	0	0	0	0
Age reached where no active record required	0	0	0	0	8
Left England so no longer active record	0	0	1	1	0
Found to be a duplicate record	0	0	0	0	0
Deceased	0	0	0	0	0
Custodial Sentence	0	0	0	0	0
Cannot Be Contacted	0	0	0	0	0
Refused to disclose activity	0	0	0	0	0
Unknown Activity	0	0	0	0	0
Other Reason	0	0	0	0	0
Joining NEET Total	5	9	9	23	0
Education	0	4	2	6	0
Employment	0	1	4	5	0
Training	1	0	0	1	0
Re-engagement Provision	0	0	0	0	0
From other area	0	0	0	0	0
Other (inc custodial sentence)	4	4	3	11	0
Joiners>Leavers	-4	-5	-5	-14	9

16-18 Year Old NEET Labour Market Summary	No	%
Available:		
Working not for reward	5	2.89%
Not yet ready for work or learning	12	6.94%
Start Date agreed (other)	2	1.16%
Start Date agreed (RPA compliant)	1	0.58%
Seeking EET	153	88.44%
Available Total	173	100%
Unavailable:		
Young carers	0	0.00%
Teenage parents	6	28.57%
Illness	11	52.38%
Pregnancy	3	14.29%
Religious grounds	0	0.00%
Unlikely to be economically active	1	4.76%
Other reason	0	0.00%
Unavailable Total	21	100%

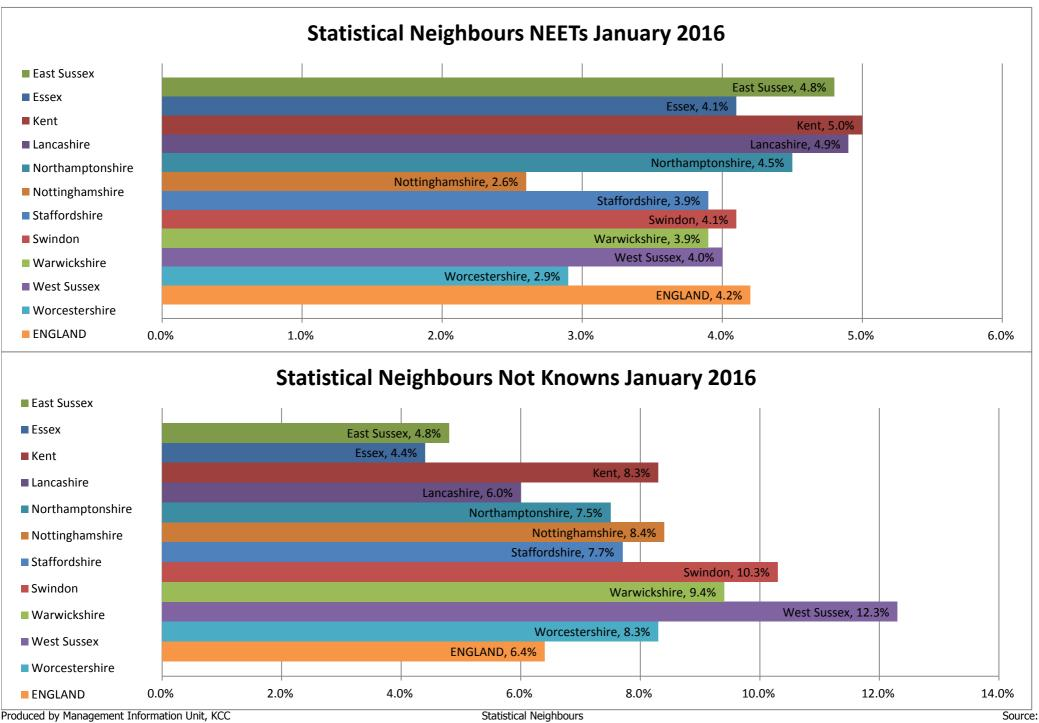




Education and Young People's Services Performance Management Kent/National/Statistical Neighbours AS AT 31st January 2016

	NE	ET	Not k	nown	In learning		
	% Academic % change		% Academic	% change	% Academic	% change	
	Age16-18s	over last 12	Age16-18s	over last 12	Age16-18s in	over last 12	
	NEET	months	NK	months	learning	months	
ENGLAND	4.2%	-10.6%	6.4%	-11.2%	83.9%	1.1%	

Name	NEET Ranked Position	Academic Age16 18 (Y12-Y14) NEET %	Y12 NEET%	Y13 NEET%	Y14 NEET%	N/K Ranked Position	Academic Age 16 - 18 (Y12-Y14) NK %	Y12 NK%	Y13 NK%	Y14 NK%	Academic Age 16 - 18 (Y12-14) In Learning %	Y12 In	Y13 In Learning %	Y14 In Learning %
Kent	11	5.0%	2.6%	4.4%	8.0%	6	8.3%	3.0%	7.8%	13.8%	78.0%	92.1%	83.0%	59.4%
East Sussex	9	4.8%	2.5%	4.4%	7.5%	2	4.8%	0.4%	3.3%	10.6%	81.7%	96.3%	88.3%	61.4%
Essex	6	4.1%	1.7%	3.5%	7.3%	1	4.4%	1.0%	3.7%	8.3%	82.0%	96.2%	88.1%	62.1%
Lancashire	10	4.9%	2.4%	4.3%	8.0%	3	6.0%	2.5%	4.7%	10.7%	84.3%	94.3%	88.4%	71.0%
Northamptonshire	8	4.5%	2.4%	4.5%	6.7%	4	7.5%	2.2%	6.4%	14.1%	81.0%	94.4%	85.0%	63.5%
Nottinghamshire	1	2.6%	1.3%	1.9%	4.6%	8	8.4%	0.9%	8.8%	14.9%	88.6%	97.4%	89.0%	79.8%
Staffordshire	3	3.9%	2.2%	3.5%	6.2%	5	7.7%	0.9%	4.8%	17.0%	82.0%	96.0%	87.9%	63.0%
Swindon	6	4.1%	1.6%	3.5%	7.8%	10	10.3%	2.5%	7.9%	20.3%	79.2%	94.8%	84.0%	59.1%
Warwickshire	3	3.9%	1.8%	3.3%	6.4%	9	9.4%	3.6%	4.8%	18.7%	84.1%	94.2%	90.1%	69.6%
West Sussex	5	4.0%	1.2%	2.9%	8.5%	11	12.3%	4.2%	11.6%	20.8%	79.0%	94.0%	83.7%	59.5%
Worcestershire	2	2.9%	1.9%	2.5%	4.4%	6	8.3%	0.5%	5.1%	18.6%	83.5%	96.7%	89.0%	65.7%
Mean Indicator for Statistical neighbours		4.0%	1.9%	3.4%	6.7%		7.9%	1.9%	6.1%	15.4%	82.5%	95.4%	87.3%	65.5%



Date: 06/04/201606/04/2016

Education and Young People's Services Performance Management NEET Monthly Report - Kent

Year 11 intended destinations summary	Cohort total	Total not yet recorded	Total undecided	%age of total
Kent	16760	2417	870	19.6%
Ashford	1385	276	42	23.0%
Canterbury	1563	93	64	10.0%
Dartford	1439	224	48	18.9%
Dover	1357	140	74	15.8%
Gravesham	1226	199	19	17.8%
Maidstone	1907	110	36	7.7%
Sevenoaks	458	83	54	29.9%
Shepway	1107	201	61	23.7%
Swale	1665	298	314	36.8%
Thanet	1626	169	84	15.6%
Tonbridge & Malling	1582	313	64	23.8%
Tunbridge Wells	1445	311	10	22.2%

9 schools still to provide their data