

EDUCATOR PERSPECTIVES ON THE IMPACT OF COVID-19 ON TEACHING AND LEARNING IN AUSTRALIA AND NEW ZEALAND

APRIL 2020



Clare Buckley Flack • Dr. Lyndon Walker Amanda Bickerstaff • Hester Earle • Cara Margetts



Suggested Citation

Flack, C. B., Walker, L., Bickerstaff, A., Earle, H., & Margetts, C. (2020). Educator perspectives on the impact of COVID-19 on teaching and learning in Australia and New Zealand. Melbourne, Australia: Pivot Professional Learning.

About Pivot

Pivot Professional Learning (Pivot) is a leading educational company that provides insights on teaching practice for teachers, school leaders and the sector. From our headquarters in Melbourne, we provide practical and evidence-based support to schools and educators across Australia and New Zealand. Our support programs and systems aim to enhance teaching - primarily by harnessing the power of students' voices. Our work is supported by international research and data from over 65,000 Australian classrooms.

Our flagship Student Perception Survey on Teaching Effectiveness provides teachers and schools with reliable, timely and detailed feedback to guide responsive teaching. Pivot's reports are clear, incisive and easy to digest. Our research-based insights support continuous improvement in classrooms across the country.

Over a number of years, Pivot has partnered with major educational organisations and agencies including

- Australian Association of Mathematics Teachers (AAMT)
- Bastow Institute for Educational Research, Victoria
- Professional Learning Communities Division, Department of Education and Training, Victoria
- Centre for Education Statistics and Evaluation (CESE), NSW

About Education Perfect ep



Education Perfect (EP) is a leading digital education platform, providing transformative online teaching and learning experiences for more than 1.2 million students in over 4000 schools across 80 different countries. We have offices in Australia, New Zealand and Singapore. The company has been supporting schools and teachers across the world during the disruption and closures due to the COVID-19 pandemic, and has joined Pivot in producing this research project to provide invaluable feedback to school and teaching communities.



Executive Summary

Between 9 and 13 April 2020, more than 3500 teachers in schools across Australia and New Zealand took part in a survey about the impact of the COVID-19 pandemic on teaching and learning. The survey captured valuable and current insights from teachers and other educators across all school sectors – primary and secondary, government and independent–about the new realities and unprecedented challenges of enforced distance teaching and learning.

Conducted by leading Australian education consultancy Pivot Professional Learning in partnership with online platform Education Perfect, the survey asked educators a series of questions about their experiences with online teaching during the COVID-19 schools shutdown, and sought their views about the impacts on school children and educational outcomes. The survey results provide revealing – and in some ways alarming – insights into the realities of distance education, both for teachers and home-bound students, as communities and governments continue to face difficult choices about education during this unprecedented crisis.

A total of 2373 educators in Australia and 1183 in New Zealand responded to the survey questions on issues related directly to current COVID-era experience and practice, including:

- The challenges of meeting student needs from a distance
- The use of educational technologies to support distance teaching
- Teacher well-being
- Teacher needs

Their responses revealed a profession under extraordinary pressure – dealing with unfamiliar technologies and teaching methods, struggling with additional demands for preparation, worrying about the lack of social contact with students and colleagues, and fearing for the educational and psychological welfare of students, particularly those in early primary school.

More than 95 percent of teachers who took part in the survey, both in Australia and New Zealand, had at that time either already moved to distance teaching, or were planning to do so shortly.

Findings and highlights

Meeting student needs from a distance

- Teachers were divided about the efficacy of online learning, with almost equal numbers responding they were 'confident' and 'not confident' about it. However, some 80 per cent believed students would need extra instructional support when they got back to school.
- When teachers were asked to pick their top three concerns about distance learning on students, the most common responses were: students' social isolation, a decrease in student well-being, and potential learning loss. Notably, educators ranked students' social needs above learning loss.
- Respondents expressed anxiety about a loss of social connection with their students and a decrease
 in the effectiveness of their teaching practice. "Distance teaching is a useful tool to support and
 differentiate in-class teaching, but cannot compensate for the loss of subtleties of social human
 interaction in the classroom," one wrote.
- The difficulty of engaging students who typically need one-on-one attention, especially the young, was a theme. "I think online learning is a good tool for the self-motivated students and for students to work at their own pace, but far more difficult for those who need more motivation and someone who is present in reality," wrote one teacher.
- Teachers struggled with how to best adapt their teaching methods for a digital environment. One



educator responded: "It is like being a beginner teacher all over again, as you don't know what works or doesn't work well. You have to transition into a new teaching format very quickly, which is stressful.

- A large minority of educators 39% in Australia and 42% in New Zealand reported being only "somewhat confident" or "not at all confident" in their school's ability to meet students' learning needs online. Primary educators were significantly less likely to report feeling confident than secondary educators.
- Respondents in remote, rural and lower socio-economic areas expressed concerns about students'
 lack of access to technology and reliable internet. Primary teachers also expressed worries that
 they were less able to meet the needs of their students in this regard.

Educational technologies

- Schools are using between 2-5 technologies to support distance learning. Teachers expressed
 mixed levels of satisfaction with four broad types of remote learning technologies and tools now
 in use across schools. Each technology platform type was rated by teachers according to various
 criteria. The responses ranged from just under 50 per cent satisfaction up to more than 80 per cent.
- Teachers reported widely differing levels of confidence in various technologies being used for teaching remotely. They rated platforms with integrated digital learning content (such as Education Perfect (EP)) as most sufficient for a range of teaching practices and expressed the highest levels of confidence in their usability. This may reflect a decrease in the planning and preparation time required when teachers select instead of build digital curricula, but additional research is needed.
- Those whose primary technology was collaboration-based (such as Zoom or Skype) were twice as
 likely to be "not at all confident" that the technology supported various aspects of their teaching
 practice. This may in part be due to these technologies being general collaborative tools that were
 not created specifically to support teaching and learning.

Teacher well-being

- Teachers reported significant increases in demands on their time under re0wmote learning. Across both countries, 70% of teachers said planning time had increased either "slightly" or "significantly."
 Written responses included references to an "exponential" workload increase, with one teacher writing: "We are exhausted."
- Respondents in blended environments felt burdened by having to simultaneously teach students
 in person at school (for those attending) and remotely. "It is extremely challenging to have to teach
 both face-to-face and online concurrently," wrote one.
- Teachers with children voiced additional concerns. As one shared, "There are NO accommodations being made for the fact that we are teaching up to 30 kids while trying to manage the learning (and care) needs of our own children in the background."
- Many teachers also revealed they felt socially isolated. One wrote: "Not only do we teachers miss
 the social connection with our students, we miss being with our colleagues and friends... teaching
 is successful when connection is strong."

What teachers need

School leaders and teachers, when asked what kind of feedback was most critical to support
distance teaching and learning, overwhelmingly nominated feedback from students as most
important. Educators valued student feedback not only around their perceptions of teaching and
learning online, but also with respect to their personal well-being.



Recommendations

- Prioritise Maslow's hierarchy over Bloom's taxonomy while students are learning from home:
 As we have found in this report, teachers are concerned for their students' emotional well-being.
 We suggest schools and governing bodies explicitly respond to these disruptions by making social emotional well-being for all stakeholders a key area of focus in distance learning and the transition back to the classroom.
- Prioritise instructional support for students once they get back to the classroom: 80% of teachers believe that students will need extra additional support when they get back to the physical classroom. This is an opportunity for systems and schools to identify strategies for providing these interventions and prepare in advance for their implementation.
- Provide interventions for high-need populations (including primary students): Based on both
 our study and existing research, students of low socioeconomic status, students with disabilities,
 indigenous populations and younger students are being impacted disproportionately by the shift
 to distance learning. We suggest that interventions for these groups be implemented where
 appropriate to ensure more equitable outcomes.
- Increase opportunities for relationship building: The results of the survey indicate that current
 relationships between students and teachers are at risk due to the shift to distance teaching. We
 suggest that schools increase their use of virtual strategies for reducing isolation and building
 relationships during distance learning.
- Implement a multi-platform approach that integrates curricular resources: Schools are purchasing and using multiple platforms to achieve the right mix of features to support distance teaching. There is no one-size-fits all platform, but learning environments with curricular supports rate the highest for teachers and leaders.
- Recognise and celebrate the work being done in schools across the region: The rapid shift to
 distance teaching has required an enormous effort by educators across Australia and New Zealand.
 While there are clear challenges, many have found ways to innovate like never before. It's time to
 recognise and celebrate the great work that is being done and ensure that educator and student
 voices are honored when designing new solutions and strategies.
- Prioritise student feedback: Student voice and agency often come last when prioritising education
 research and initiatives. It's clear from the analysis that teachers want feedback from students as
 it provides the best chance for responding to student needs effectively. While this is an educator
 survey, we recommend systems, schools and providers make a concerted effort to provide avenues
 for student voice and feedback. This is an ideal opportunity to find out what is working for the
 group that matters most: students.



Table of Contents

Introduction	6
Methods	9
Questionnaire details	9
Data analysis	9
Sample	10
Key Findings	13
The challenges of meeting student needs from a distance	13
Use of educational technologies to support distance teaching	22
Teacher Well-being	28
What educators need	32
Conclusion	70



Introduction

In late 2019, the novel coronavirus SARS-CoV-2 (now designated by the World Health Organization as COVID-19) emerged and rapidly spread throughout the globe. COVID-19 is estimated to be up to ten times as deadly as seasonal influenza (Willis, 2020). As of late April 2020, the WHO has recorded at least 2.6 million confirmed infections and over 200,000 deaths (WHO, 2020). With those numbers expected to rapidly rise, countries around the world have endeavoured to slow the rate of infection.

In Australia and New Zealand, as in countries worldwide, there has been a widespread shutdown of non-essential businesses and schools to encourage social distancing. Therefore, like 1.5 billion students across 165 countries, students in Australia and New Zealand have been either asked or required to stay home from school (UNESCO, 2020). Yet the two countries have differed in the pace, uniformity and severity of their guidelines. New Zealand's government mandated the closure of all schools in late March, bringing the school holidays forward and requiring approximately 800,000 students to transition to distance learning on 15 April (Gerritsen, 2020; Education Counts, 2019a). The New Zealand government has stated that the nation-wide school closure will last indefinitely (Collins, 2020). In contrast, Australian state and federal governments have mandated diverse guidelines and timelines for school closure. While the prevailing course of action is to keep students learning from home (if that is a viable option for the family), schools in many states remain open to students. Victoria, Queensland, Tasmania and the Australian Capital Territory are continuing with distance learning in term two; New South Wales is planning on progressively reopening schools from May 11; South Australia, Western Australia and the Northern Territory are encouraging parents to send their children to school for term two (Carey and Fowler, 2020; Karp, 2020). It remains unclear when the majority of Australian students will return to school.

Widespread school closures have already led to an abrupt and rapid shift to online modes of teaching and learning. By the second week of April, the vast majority of schools were on school holidays or holding pupil free days. Even so, two-thirds of all survey respondents' schools at the time of survey (April 9-13, 2020) had already moved to distance learning in response to COVID-19, including 65% of schools in Australia and 70% of schools in New Zealand (see Table 1). Another quarter of respondents stated that their school was preparing to move to distance learning. Less than 1% of respondents indicated that their schools had no plans to move to distance learning.

Table 1. State of the shift to distance learning across the ANZ region, April 2020

	Australia	New Zealand
My school is preparing to move to distance learning in response to COVID-19	28%	20%
My school has moved to distance learning in response to COVID-19	65%	70%
My school moved to distance learning before COVID-19	5%	8%
My school has no plans to move to distance/online learning	0.4%	1%
I am not sure if my school will move to distance learning in response to COVID-19	1%	1%

Note. Australia (n=2366), New Zealand (n=1180)



Even for teachers well-versed in using information and communication technology (ICT) in their classrooms, this move represents an unprecedented challenge with an incredible pace of change. Educators have had to adapt to this rapidly shifting, new paradigm while managing their own challenges, including stress, isolation, illness, and caring for family members (Gorman, 2020). With an unclear timeline for school reopenings, educators will have to continue distance learning for the foreseeable future. School closure has also caused significant challenges for parents and guardians that are now required to support their child's distance learning. Australia, for example, has around 20,000 registered homeschooled students in contrast to its 4 million traditionally schooled students that are now encouraged to learn at home (English, 2019). Many parents share the concern that their home environment is not equipped with the tools, such as internet access, to support both their child's learning and work commitments (Duffy, 2020).

In order to determine the impact of the COVID-19 pandemic on educators in Australia and New Zealand, Pivot, in partnership with Education Perfect, conducted a survey of over 3,500 active educators. The goal was to gather actionable data about the current landscape of distance learning in Australia and New Zealand. Our survey results provide a snapshot of the technologies currently used by educators, with a focus on their biggest challenges and the most pressing concerns. By surveying teachers and school leaders, the survey could indicate ways to improve the quality of distance teaching and learning. Specifically, survey results may provide insight into ways to support educators and students who are at higher risk for learning loss during remote instruction.

Methods

Pivot, an education insights company based in Melbourne, Australia, developed an online survey to ascertain educators' beliefs and responses to distance learning during the COVID-19 pandemic. Education Perfect (EP), an online learning platform, then distributed the survey to its database of over 60,000 contacts. Some, but not all, of the contacts were current or former EP customers. Pivot also shared the survey on its social media accounts and through advertisements on social media platforms, including Facebook and Twitter. EP and Pivot both encouraged respondents to share the link to the survey with colleagues, encouraging a broader group of responses. Survey respondents had the opportunity to enter a random draw for one of five \$500 Gift Pay Vouchers. The survey was open for five days, from 9 April to 13 April, 2020.

Questionnaire details

The online survey consisted of 46 items, including 44 multiple-choice and multi-select items and two open-ended items. Respondents answered between 26 and 34 multiple choice questions depending on their role within schools. All respondents answered one open response question.

The survey first asked for background information about the respondents, including their position within schools, educational background, teaching experience, and access to technology at home. The survey also collected information about the respondents' schools, such as location, sector, and the schools' current participation in distance learning.

The rest of the survey covered three broad domains: implementation of instructional technology; shifting to online learning; and, necessary support and feedback. Respondents rated their own and their schools' readiness to transition to online teaching, learning and support. They also evaluated the current effectiveness of online communication between educators, families, and students. The next section of the questionnaire focused on how teachers and schools were using educational technology to support online learning. Questions addressed which devices and platforms schools were using and to what extent. It also asked for respondents' perceptions of the features and performance of these technologies, as well as their own comfort in using them. In the last section, respondents indicated some of their concerns about online teaching and supporting students remotely, including changes to planning and teaching time. Finally, the surveyed educators identified which supports and feedback they felt would be most important going forward.



At the end of the survey, respondents saw one of two open-ended response questions. The first open-ended question stated: "Please let us know if there is any other feedback on the impact of distance teaching you would like to give that was not covered on this survey." The second question asked: "In 25 words or less, what would you recommend as the best strategy for improving distance teaching and learning?"

Data Analysis

A total of 3,556 educators responded to the survey, 2,373 from Australia and 1,183 from New Zealand. Just over 85% of the survey respondents completed the questions in full. Partial responses were included for only the questions answered, with no further imputation or treatment of missing values. The partial response rate between Australia and New Zealand were comparable, at 16% and 14%, respectively. Of the two possible open-response questions, one was seen by 2,550 respondents, yielding 693 responses after initial data cleaning. The second open-response question was seen by 456 respondents, yielding 438 responses after initial cleaning.

After cleaning and sorting responses by question and by country, the researchers conducted a range of statistical analyses. Tables of frequencies and percentages, and cross-tabulations were used to present categorical variables, chi-square tests of independence were used to test for relationships between pairs of categorical variables, and a market basket analysis was used to examine patterns amongst multiple selection questions where the options were not mutually exclusive. Furthermore, researchers performed qualitative coding of themes based on the responses to open-ended questions (Saldaña, 2009).

Sample

The study sample included all 3,556 responses to the survey, of which approximately 2/3 of the responses were from Australia and 1/3 from New Zealand. All states of Australia and all regions of New Zealand were represented in the sample.

Table 2. Roles of Survey Respondents

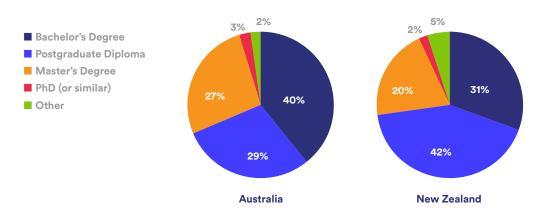
	Australia	New Zealand
I'm a classroom teacher.	61%	59%
I'm a domain leader.	5%	5%
I'm a graduate teacher.	4%	2%
I'm a leading teacher.	13%	17%
I'm a pedagogical leader.	4%	3%
I'm a Principal.	0%	1%
I'm a student teacher.	1%	1%
I'm a year level coordinator.	5%	4%
I'm an Assistant Principal.	1%	3%
Other - Write In	6%	6%

Note. Australia (n= 2,370), New Zealand (n=1182)



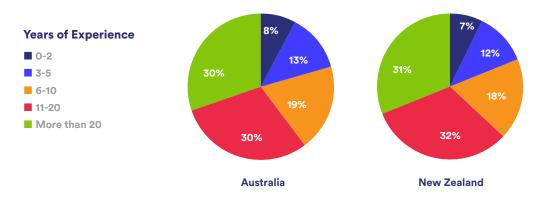
The survey sample included educators in a range of school-level roles, but the percentage of teachers and leaders was similar between countries (see Table 2). Approximately 79% of Australian respondents (n=1871) and 78% of respondents from New Zealand (n=926) were teachers, ranging from student to leading teacher positions. The survey, therefore, covered 0.8% of the full-time (and equivalent) teacher workforce in Australia and 2.3% of the full-time teacher workforce in New Zealand (McCrindle Research, n.d.; Education Counts, 2019b). Just over 15% of all Australian respondents (n=360) were school leaders (domain, pedagogical, year level, and principals), compared to 15.5% of respondents from New Zealand (n=184). Within those leaders, just under two percent of Australian respondents (n=42) and four percent of New Zealand respondents (n=47) were principals or assistant principals. Around six percent of all respondents (n=211) placed themselves in the "other" category, which consisted of a mix of different educational roles, the most common being teaching assistants and teachers in casual roles. The language of some survey questions was varied based on respondents' roles within schools.

Figure 3. Respondents by Education Level



As shown in Table 3, survey respondents represented a range of educational experience and credentials. Among Australian respondents, roughly 40% had a bachelor's degree, while approximately 29% had a postgraduate diploma and another 29% had a master's degree or higher. Conversely, 31% of respondents from New Zealand had a bachelor's degree, approximately 42% had a postgraduate diploma, and just over 22% had a master's degree or higher. The sample also included a high proportion of experienced educators (see Table 4). Over 60% of both Australian and New Zealand respondents had over 10 years of teaching experience, with over 30% of the sample reporting more than 20 years of teaching experience. Less than 10% of respondents reported teaching fewer than three years.

Figure 4. Respondents by Years Teaching



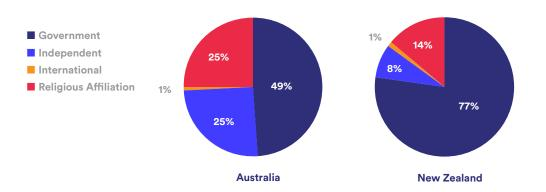


Of those participants who had a teaching role, roughly 15% in both Australia and New Zealand taught at a primary level, with approximately 85% teaching at a non-primary level. The proportions were similar between countries. However, as shown in Table 5, there were clear differences between countries in terms of school type. Slightly under half of all Australian survey respondents worked in government schools, compared to 77% of respondents from New Zealand. Conversely, slightly over 50% of Australian respondents and slightly under 22% of New Zealand respondents worked in independent or religiously-affiliated schools. Roughly one percent of respondents from both Australia and New Zealand worked in international schools. The difference in school type between countries is unsurprising, as New Zealand has a proportionally larger amount of state (government) schools than Australia (Australian Curriculum, Assessment and Reporting Authority, 2019).

Table 5. Distribution of Respondents across Educational Sectors

	Australia	New Zealand
Government	49%	77%
Independent	25%	8%
International	1%	1%
Religious Affiliation	25%	14%

Note. Australia (n=2366), New Zealand (n=1180)





Key Findings

Findings emerging from our analysis of the survey data encompassed the key themes of impact of the shift to distance teaching, implementation of instructional technology, and necessary support and feedback for educators. In the following sections, we present these findings, organised by theme, and provide recommendations when appropriate.

The Challenges of Meeting Student Needs from a Distance

In this section, we review how participants responded to questions that asked about concerns educators have for their students. One of the most divisive items on the survey was the efficacy of online learning, with an almost equal number of respondents indicating a lack of confidence as those that indicated confidence. On the other hand, ~80% of respondents indicated that they believed that students will need extra instructional support when they get back to the physical classroom (this number is higher in primary schools).

While respondents indicate a belief that distance learning will negatively impact student learning, they rate social isolation of students and social disconnection as their two major areas of concern. This indicates that the shift to distance learning has a cross-cutting impact on both learning outcomes and social-emotional health.

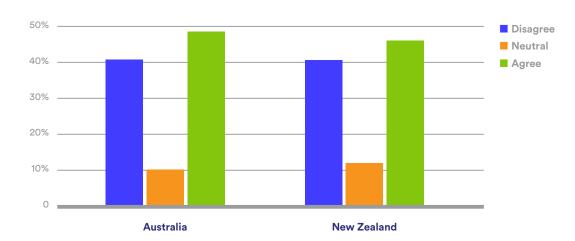
Additionally, the findings show that respondents in remote/rural and lower socioeconomic areas believe that access to technology and reliable internet are of major concern. The equity of access concern also is apparent for primary teachers who indicate that they are less able to meet the needs of their students, communicate effectively and rely on adequate support from a parent or guardian.

Educators were divided about the efficacy of online learning, but the overwhelming majority believed that students will need extra instructional support when they get back to the classroom.

Survey results indicated that educators' opinions were divided on the efficacy of online learning in comparison to classroom teaching. As shown in Figure 1, 48% of respondents from Australia and 47% of respondents from New Zealand indicated that they agreed with the statement: "I believe that online learning can be as effective as in-classroom learning." Conversely, 41% of respondents from both countries disagreed that online learning was as effective as classroom learning.



Figure 1. Educator Responses: Online Learning Can be as Effective as In-classroom Learning

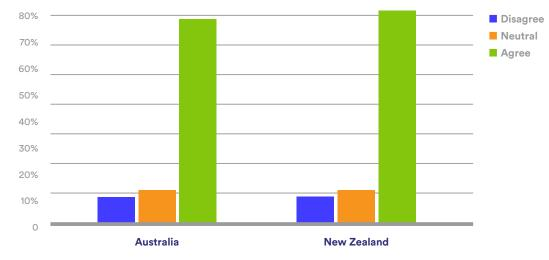


Note. Australia (n=2,083), New Zealand (n=1,038)

This bifurcated response suggests that the educators of New Zealand and Australia may be entering a phase of distance learning with sharply different understandings and expectations of how online teaching can help students learn. The reason for this divide is not immediately apparent, but provides an opportunity for further research to identify why some educators are confident and others are not.

We also asked educators about the extent to which they agreed or disagreed with the statement: "I believe that students will need extra instructional support when they return to the physical classroom." As shown in Figure 2 below, about 80% of educators in both countries agreed that they believe students will need extra support after in-person instruction resumes. Additional analysis showed that 25% of primary school teachers "strongly agree" that students will need extra support, as opposed to 15% of non-primary school teachers.

Figure 2. Educator Responses: Extra Instructional Support Necessary after In-Person Instruction Resumes



Note. Australia (n=2077), New Zealand (n=1039)



The contrast between the approximately 48% of respondents who agreed that the efficacy of online learning is comparable with classroom learning and the 80% of respondents who believe students will need extra support when they return to the physical classroom is striking. This apparent incongruity suggests a difference between what some educators believe about online learning in general and online learning in this particular case. It could reflect a lack of confidence in their school or their own ability to teach students from a distance. Alternatively, it could suggest that the conditions of the transition to online learning, including the speed at which it occurred and the scope of school closure, impacted students' learning outcomes. Teachers could also be cognisant of the particular stresses of lockdown, such as illness, social isolation, care for family members, and anxiety about the future that may be increasing cognitive load and decreasing learning.

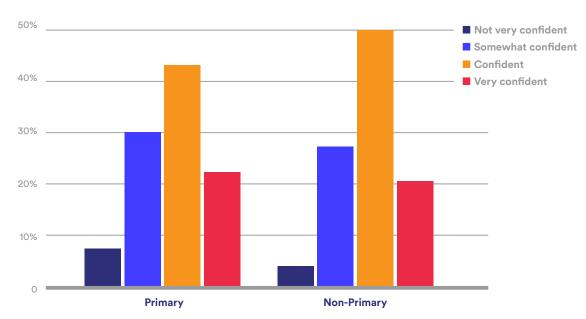
Nearly half of educators reported being less than confident in their ability to meet student learning needs online.

We asked educators how confident they felt in their school's ability to support students' online learning. As shown in Figure 3 below, the most frequent response was "confident." However, 39% of educators from Australia and 42% of educators from New Zealand reported being only "somewhat confident" or "not at all confident" in their school's ability to meet students' learning needs online.

Many of the educators' comments in response to the open-ended questions also reflected tenuous confidence. As one educator explained, "It is like being a beginner teacher all over again, as you don't know what works or doesn't work well. You have to transition into a new teaching format very quickly, which is stressful."

Although there were no statistically significant differences across the two countries in confidence in ability to support student learning online, we did find that primary educators were significantly less likely to report feeling confident ($\square 2(3, N=3123)=23.1, p<.001$). As shown in Figure 3, the most frequent response for primary educators was "somewhat confident" (41%); in contrast, the most frequent response for teachers of older students was "confident" (43%).

Figure 3. Educator Responses: Extra Instructional Support Necessary after In-Person Instruction Resumes



Note. Australia (n=2090), New Zealand (n=1051). "Primary" typically refers to educators working with children from Foundation/Kindergarten to year 6. "Non-primary" refers to years 7-12 (13 in New Zealand).



It was not surprising that primary educators in our sample were less confident about distance teaching online than those working with older students. Previous research has shown that distance online learning is challenging for primary school children (Musgrave, 2004). In the qualitative data, some respondents worried that primary school children lacked the independence and knowledge of technology to participate in online learning without relying on an adult at home. As one educator described: "There is total reliance on parents to use the technology and read the instructions ... Too many platforms also mean too many things for very young students to learn. Too many passwords, too many steps to remember to view, do and submit work."

Educators primarily worried about student social isolation, well-being, and learning loss in the wake of school closures.

We asked ANZ educators to identify their top three concerns about the impact of the transition to distance learning on students. As shown in Table 6, educators' top three concerns in both countries were students' social isolation, a decrease in student well-being and learning loss.

Table 6. Teacher Concerns about Impacts on Students

	Australia	New Zealand
Social isolation	56%	49%
A decrease in student well-being	54%	46%
Learning loss	46%	47%
Lack of access to technology/internet	37%	43%
Lack of support from a parent or guardian	36%	33%
Disruption in meeting learning targets	31%	21%
Lack of access to basic needs	13%	20%

Note. Australia (n=2216), New Zealand (n=1118)

Social isolation was the most frequent concern for respondents in Australia and New Zealand. This concern was also an emergent theme in the open-ended response data, with one teacher noting, "As teachers, we need to think about our students' current environments. Where are they learning, at what time, how are they feeling? It is not only about maths, chemistry or literature. It's about students in isolation."

Another interesting outcome of the analysis was the almost equal focus on student well-being and learning outcomes. In the qualitative data, many respondents expressed belief in a causal link between social interaction, well-being, and academic achievement. For example, as one respondent noted, "Distance teaching shows how important to students face-to-face contact in a classroom is to their learning, social interaction and well-being. My students appear lost and isolated despite our using a [platform] and [platform]."

The conviction of educators in our sample that well-being was foundational for learning is borne out by academic research. Hattie's (2008) comprehensive meta-analysis found that social cohesion within classrooms is positively associated with student outcomes. Similarly, Bücker and colleagues' meta-analysis found a statistically significant correlation between student subjective well-being and academic achievement (Bücker, Nuraydin, Simonsmeier, Schneider, & Luhmann, 2018).



This association likely carries over into virtual learning environments as well. Studies in online learning often find that socialisation is a central obstacle in the transition to online and distance learning (Nicol, Minty, & Sinclair, 2003; Romanowski, 2001; Zhang and Lin, 2020). Student-peer interactions are crucial elements in the design of distance learning to build solidarity, trust and community among students (Ni, 2013; Rovai and Barnum, 2003). A lack of socialisation in the online learning environment can have negative effects on student well-being that lead to learning loss (Jones, Samra and Lucassen, 2019).

Studies of blended learning (in which students and teachers engage in both face-to-face and online instruction) have shown that online relationships tend to be stronger when coupled with in-person experiences (Nicol et al., 2003; West, 2012, p. 85). Thus, in the case of school closures related to the COVID-19 pandemic, it is possible that relationships cultivated in face-to-face interaction in Term One may mitigate the potential negative impact of isolation. Several educators said as much in their open-response comments. For example, one said: "I am glad that I already have established a relationship with my students in Term One so that they can trust me."

Teachers were grappling with how to best adapt their teaching methods for digital environments.

The challenge of teaching online went beyond learning to effectively navigate and deploy a suite of technologies. Educators' comments illustrated that many were also struggling to adapt their classroom pedagogies to the digital environment. For example, one said, "The teacher's main obstacle is to learn how to chunk material effectively, and what delivery methods are available, and how to use them to best advantage—how to introduce variety into lessons, with the view to keeping students engaged and learning focused."

Survey responses reflect a recognition that digital pedagogies differ from in person teaching methods. Digital pedagogies involve, at the most basic level, the use of digital technology in teaching and learning. To be successful, digital pedagogy requires reflection and understanding of how the use of the technology can alter and enhance the experience of teaching and learning (Croxall, 2013). Digital pedagogy in the time of distance learning could create opportunities to foster new forms of learning, but it requires learning a complex set of skills and ideas (QM and VLLA, 2019). Effective online teaching therefore not only requires the adaptation of traditional classroom pedagogy but the mastering of a new one.

The transition to online learning might be particularly difficult for primary school teachers, but also teachers who work with students with disabilities. Teachers indicated that differentiation for some students would be a major challenge, both because of the loss of personal engagement and the limits of digital learning. A teacher noted that educators need to learn new ways to assist students, such as "visual learners who need manipulatives to aide their understanding of concepts." Teachers of "handson" subjects also expressed frustration at the limitations of distance learning. As one science teacher explained: "Distance education has obviously impacted the first-hand investigations conducted by students. They can no longer DO complex experiments (only simple ones at home). They can view videos on YouTube instead." Practical subjects and career training (e.g., automotive repair or culinary arts) were similarly affected, as one teacher noted: "There is only so much paperwork we can do, how do we go forward without the practical aspect?"



Teachers' greatest concerns involved a loss of social connection with their students and a decrease in their teaching effectiveness.

66 Distance teaching is a useful tool to support and differentiate in-class teaching but cannot compensate for the loss of subtleties of social human interaction in the classroom.

Teachers were asked what their major concerns were for their teaching practice. As shown in Table 7, respondents in both countries identified that their number one concern was a disruption of their social connection with their students (a decrease in instructional effectiveness was the second highest concern). This aligned with the survey respondents' top concern for students being social isolation and a decrease in well-being.

Table 7. Teacher Concerns about Impacts on their Teaching

	Australia	New Zealand
A disruption of my social connection to my students	77%	73%
A decrease in my instructional effectiveness	63%	60%
Difficulties balancing my home-life with the needs of teaching online	42%	37%
Lack of learning support from parents/guardians	38%	40%
A lack of quality online instructional supports	22%	20%

Note. Australia (n=1749), New Zealand (n=883)

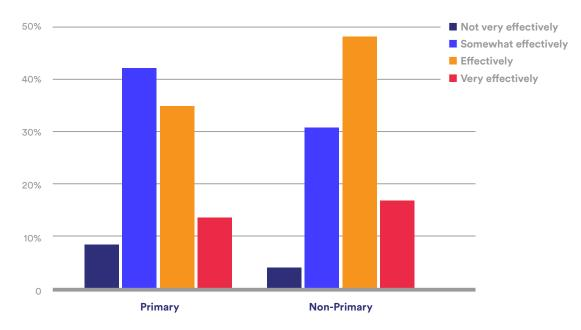
One possible contributing factor to this concern is that 38% of teachers stated that they were unable to effectively communicate with students. This suggests that teachers may need support to leverage the features of educational technologies in order to maintain communication with students and foster teacher-to-student and peer-to-peer interaction through discussion boards, chats, emails, webinar recordings and live video conferences.

While relying upon digital pedagogies to teach is a new and unexplored phenomenon on a wide scale, it is possible for online platforms to facilitate communication; maximising these functionalities is crucial when classmates and teachers unable to interact with students in person (Cui and Zheng, 2018; QM and VLLA, 2019; West, 2012).

There were no significant differences in the distribution of views on communicating online with students between countries and regions in Australia, technology groupings, or years of experience. However, primary level teachers were significantly more likely to state that they not able to effectively communicate online with students (□2(3, N=3061)=56.7, p<.001). As shown in Figure 4, the most frequent response for primary educators was "somewhat effectively" (42%); in contrast, the most frequent response for teachers of older students was "effectively" (48%).



Figure 4. Efficacy of Teacher-Student Communication: Primary versus Non-primary



Note. Primary (n=457), Non-primary (n=2604)

This lack of confidence in communication with primary students is an area for deeper study as younger students' ability to communicate through technology is limited by family supervision. As primary teachers are also more worried about the available support from parents/guardians, younger students should be considered a high-needs population in terms of interventions.

In general, the confidence in communication should be considered seriously. In times of a rapid shift and adaptation of teaching practices, a lack of adequate communication avenues may lead to major disruptions in the sharing of best practices, identification of student and family needs and collaboration. As one respondent noted, a "high degree of flexibility and team collaboration is needed so that a whole school approach has been achieved - common language, common expectations and frequent communication to families." Effective communication channels are necessary for effective distance teaching.

School leaders were most concerned about meeting the needs of all students.

School leaders indicated that meeting the needs of all students was their highest concern. Notably, Australian school leaders were more worried about managing the expectations of parents and guardians than were their counterparts from New Zealand. This may reflect the higher proportion of independent schools in Australia's educational system. Due to small sample size, further research is necessary to identify if this concern was of greater importance to Independent School Principals in Australia, though previous research has documented how independent school leaders face strong pressures from tuition-paying families (Bedo, 2018; Freeman, O'Malley, and Eveleigh, 2014, p. 43).



Table 8. Top Concerns for School Leaders

What are you most concerned about as a school leader? (choose up to 3)	Australia	New Zealand
Meeting the needs of all students	81%	95%
Being able to manage parent/guardian expectations	51%	29%
Being able to assess the effectiveness of instruction	43%	52%
Providing adequate pedagogical resources/tools to my teachers	30%	31%
Being able to effectively manage my staff	27%	24%
Choosing the right instructional supports	27%	12%
Providing adequate professional learning to my teachers	16%	14%

Note. Australia (n=37), New Zealand (n=42). Principals and Vice-Principals

Educators were concerned about some students' limited access to technology and its equity implications.

or a device - so I worry about their learning as they are now behind the rest of the class.

Shifting to distance learning requires ready access to devices and reliable internet access. As shown in Table 7, educators were concerned about students' access to technological devices and a reliable internet connection; 37% of respondents in Australia and 43% of respondents in New Zealand chose "access to technology/internet" as one of their top three concerns about the transition to distance teaching and learning. This is not surprising as approximately 15% of Australian households and 20% of families in Zealand do not have access to the internet (Australian Bureau of Statistics, 2018; InternetNZ, 2017). Open ended responses indicate that educators also were concerned that multiple children and even parents would have to share one device, limiting the amount of time that students could spend in the digital learning environment or reaching out for extra assistance. Reporting indicates that this is also a concern for parents, who may only have one smartphone or tablet to share among the entire family (Duffy, 2020).

Gaps with broadband infrastructure in Australia and New Zealand disproportionately affect rural areas and low-income communities (Duffy, 2020). This uneven distribution of access has clear equity implications for student learning. The qualitative data clearly indicated that educators in the ANZ region were concerned about equity of access to technology and the internet. These concerns were focused on two major demographics: low-income families and families in rural areas. Beyond access and cost, data allowances and connection speed were also obstacles to distance learning online. One teacher lamented: "Students do not have access to most online learning due to location or economic reasons. It's hard to teach when we only reach 40% to 60% of our class."

Teachers were also concerned with their own access to technology with data limits, the cost of internet access and the speed of their networks. One respondent provided a tongue-in-cheek suggestion to "Bring back pigeons for messaging, sometimes faster than the internet." When considering supporting distance teaching in the future, it will be important to take into account infrastructure needs.



Equity concerns related to distance learning went beyond issues of access to technology.

66 Distance learning reinforces existing social inequality 99

Educators' concerns about distance learning's effects on educational inequality reached beyond concerns about access to technology in the home. Respondents were particularly concerned about rural, low-income and indigenous students. Educators have cause for concern, as research indicates that distance learning may exacerbate existing inequality and fractured relationships between the government and already marginalised groups (Doyle, 2020; Markham, Smith and Morphy, 2020). As one respondent explained: "We have been ignored over the years... If we were not a Maori community, our children [would] not be disadvantaged." Several educators stated that they were concerned about the disruption to their relationships with students, which they viewed as vital to helping marginalised students stay invested and engaged in school.

Respondents were especially concerned about parents' role in distance learning; specifically, educators considered whether parents had resource, educational, or language barriers that limited their participation. To support learning at home parents or guardians need the time and resources to not only help their student, but also must master the schools' preferred digital learning platforms. As one educator explained: "Many parents have multiple students in the school and struggle to support their kids in online learning or don't have the resources to do so." Many respondents also pointed out the problems they had communicating with parents, particularly parents that did not speak English as a first language.

Respondents also expressed particular concerns about using digital pedagogies with students with disabilities or students learning English as a new language. Multiple educators' responses pointed out that face-to-face interactions were essential to monitoring student understanding, providing immediate assistance or feedback, and keeping students engaged. One teacher voiced a recurring concern: "Distance teaching seems near impossible for special education. My students need constant monitoring and support as many lack independence, and many have disengaged with learning after years of not achieving for various reasons." Similar concerns arose for teaching English as a new language. As one respondent said, "There are always aspects of language-learning that cannot be replaced by machines. Interactive and instant feedback and monitoring during class learning and teaching are missing online." Teachers of younger students seemed to face particular challenges in adapting to digital pedagogy as well, as young children have limited executive functioning, technology, and language skills. There is a clear need for further research into solutions for teachers working with these students, as well as policies and practices that may best help mitigate potential learning loss.

Recommendations

• Maslow's over Bloom's: As we have found in this report, teachers are concerned for their students' emotional well-being. We suggest schools and governing bodies to explicitly respond to these disruptions by making social emotional wellbeing for teachers, students and families a key area of focus in distance learning and the transition back to the classroom. Strategies could include increased access to mental health services, a focus on teaching soft skills over hard skills, a lessening of learning targets/expectations and celebration and recognition of the hard work being undertaken by teachers.



- Interventions for high-needs communities: Based on both our study and existing research, students of low socioeconomic status, students with disabilities, indigenous populations and English language learners are being impacted disproportionately by the shift to distance learning. This can be attributed to a lack of access to resources (e.g., technology, internet access, etc.), as well as uncertainty about practical digital support for these students. In the context of distance teaching, another group should also be considered high-needs: primary-aged students (as digital learning may require a high level of self-direction). We suggest that interventions for these groups be implemented where appropriate with a focus on designing solutions that create more equitable access to learning when it shifts to the home. Also further research into what effective distance learning looks like for primary-aged students is necessary.
- Increase opportunities for relationship-building: The results of the survey indicate that current relationships between students and teachers are at risk due to the shift to distance teaching. There is also evidence from the research base that shows that relationship building is more difficult in distance learning contexts. We suggest that schools increase their use of virtual strategies for reducing isolation and building relationships during distance learning, such as socially-focused group chats, synchronous opportunities for one-on-one interactions, creating social opportunities with larger groups, etc.
- Identify strategies for additional instructional support for students: 80% of teachers believe that students will need extra additional support when they get back to the physical classroom. This is an opportunity for systems and schools to identify strategies for providing this extra support and to prepare in advance for their implementation. Strategies could include tutors, an increase in the number of teacher aides in classrooms, increasing instructional time for students, etc.

Use of educational technologies to support distance teaching

With more than 90% of respondents indicating that their schools have or were preparing to move to distance learning, these results represent a snapshot of which technologies educators in Australia and New Zealand were using to support student learning at home in April 2020.

Educational technologies used by respondents fell into four broad categories.

We asked participants to identify which technologies their schools were using to support distance learning. They identified a wide array of tools with over 140 platforms represented. As there is no consistent naming and categorization structure in the education technology sector, we grouped the platforms into 4 core areas of function based on a literature review and a categorisation of their functionalities (student/course management, content management, asynchronous communication, synchronous communication and curriculum banks). These four groups of technologies were:

- Student/Course Management Systems (CMS/SMS)
 - Primarily used for administrative functions and content management by schools. These tools
 include student management functions, such as attendance records and contact lists, which
 support online coordination between students, teachers and parents. Course management
 functions include organizing lesson materials, setting assignments, digital grading, and tools for
 providing feedback on student work. Examples include Compass, SEQTA, and Schoolbox.
- Synchronous Collaboration Tools (SCT)
 - Support live online classroom instruction where students and teachers can collaborate to share
 their screens, audio, video, and text, in real time. The majority of these tools were not created for
 educational purposes. Some present safety and privacy concerns of which educators should be
 aware. Examples include WebEx, Zoom, and Skype.



- Virtual Learning Environments (without Integrated Learning Content) (VLE)
 - Online platforms for content delivery that can be used to manage student learning and communication. These platforms are content-agnostic and do not include integrated banks of learning content. Some, such as Google Classroom, were explicitly designed for the F-12 educational sector and include some student/course management features. Others, such as Microsoft Teams, do not. Additional examples include Blackboard Learn, Canvas, and Moodle.*
- Virtual Learning Environments with Integrated Learning Content (VLEC)
 - Describe VLEs that also include integrated banks of learning content (such as activities, videos, and assessments) that teachers can curate and organise to suit their school's curriculum. Some platforms, such as Stile Science, are specific to one content domain. Others, such as Education Perfect (EP) cover the full range of the school curriculum. Additional examples include Seesaw and Connect Education.
 - * We have avoided the use of the term Learning Management System as platforms that were previously branded as learning management systems have moved away from the terminology as they have integrated synchronous technologies into their functionalities.

Table 9. Features by Technology Grouping

	SMS	SCT	VLE	VLEC
Student Management	✓		√ -	✓
Content Management	✓		✓	✓
Asynchronous Communication	✓		✓	✓
Synchronous Communication		✓	✓	√-
Curriculum Banks				✓

Note. ✓- indicates slight variation within a category.

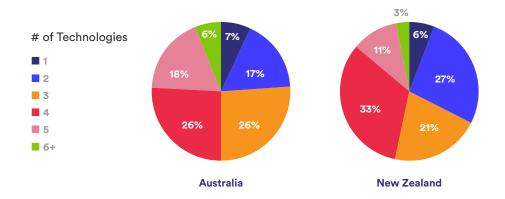
Educators were using combinations of multiple educational technologies that suited their needs.

66We use a combination and not just one platform ... There is no magic platform.**99**

The majority of educators reported using two to five educational technologies with only 7% of respondents reporting using only one educational technology (Table 8) for their distance teaching. In addition to the previously listed tools, around two-thirds of participants also identified at least one other tool that was used aside from the primary tool, with close to 100 tools and apps identified including Simon, Edmodo, Firefly, Class Dojo, Loom, Day Map, and Hapara (New Zealand).



Figure 5. Educators' Use of Multiple Technologies



The qualitative data from the open-response questions offered some insight into why this may have been the case. Respondents indicated that due to different functionalities, there was no single platform that met their needs as an instructor and the needs of their students as learners. To mitigate this, schools were using platforms together, curating a preferred mix of features and functionalities. For example, one educator explained the logic behind their particular cocktail of technologies: "Our current [SMS] is not as effective for setting and submitting work, so another [VLE] is being used. However, this new system does not have the administrative features necessary for a school."

In some cases, schools found synergy between the tools by using one platform as a central organisational hub. As one respondent described: "[SMS/CMS] is our learning platform. That allows us to utlise a range of other learning tools, i.e. [VLEC], online videos, slides. It just enables you to put your lesson together all in one place." Other educators found it more challenging to navigate multiple systems.

Australian schools use a wider variety of primary technologies than New Zealand schools.

Based on the findings, the most commonly used technologies were Education Perfect, Microsoft Teams, Google Classroom and Zoom. The most common primary technologies in Australia are Google Classroom (25%), Microsoft Teams (18%), Compass (8%), Zoom (8%), and Education Perfect (7%). The most common primary technologies in New Zealand are Google Classroom (52%), Microsoft Teams (17%) and Education Perfect (15%). Australia has a much larger spread of primary technologies than New Zealand. Australia's wide-ranging selection and adoption of primary technologies may be attributed to jurisdictional purchases or in-house platform commitments.



Table 10. Technologies in Schools

14%

	Australia		Australia New Zealand			Zealand Cealand
Technology Type	Primary Technology	Part of Tech Suite	Primary Technology	Part of Tech Suite		
SMS	15%	24%	1%	16%		
SCT	13%	57%	5%	55%		
VLE	59%	82%	77%	85%		

77%

18%

81%

Note. Australia (n=1855), New Zealand (n=949)

VLEC

Table 10 shows that whilst most teachers had nominated a virtual learning environment as their primary technology, more than half of teachers were using synchronous collaboration tools, and 77% were using a Virtual Learning Environment with Content as part of their technology suite. In Australia 36% and in New Zealand 42% were using at least one SCT, VLE, and VLEC technology together.

We performed a market basket analysis to find which combinations of tools were used together most often. The most common combination was Google Classroom and Education Perfect, with 42% of technology suites across both countries containing at least these two tools. The combinations emerging from the market basket analysis indicated that schools most often used a technology suite that included a virtual learning environment and a synchronous collaboration tool, with many integrating a content management tool and secondary learning environment as well.

Educators found Virtual Learning Environments with Content to be most useful for most teaching tasks.

**To be successful, [distance teaching] has to engage students through building and maintaining relationships.

[Video conferencing] enables this to occur.**

Participants were asked to rate whether their primary technology was sufficient across a range of factors. The distribution of opinions on the technology were very similar between New Zealand and Australia. However, Figure 5 shows that there were significant differences between the broad categories of platforms, with Virtual Learning Environments with Content outperforming the other categories in alignment with standards (83% sufficient vs 67-74% for the other groups), tools for differentiated instruction (71% vs 48-57%), and provision of actionable student data (80% vs 45-72%). SMS/CMS were most highly rated in support for communication with parents/guardian and ranked second in all other categories (83% sufficient vs 48-65% for the other groups).



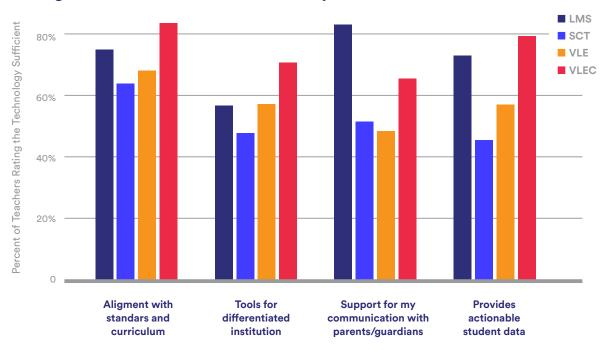


Figure 6. Percent Rated Sufficient by Task

Note. SMS (n=249), SCT (n=252), VLE (n=1647), VLEC (n=408). Bars indicate percent of respondents rating a tool in each technology grouping as sufficient for four educator tasks. The remainder of the responses were either "insufficient" or "neutral."

While SCTs were rated lower in terms of functionality, qualitative feedback clearly showed that participants still highly valued these tools to support student engagement and the relationships between teachers and students. While they may not be appropriate as a primary tool, the functionality is very important for distance teaching. We discuss this in further detail later in the paper.

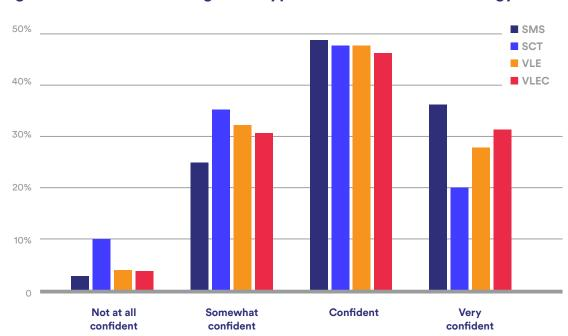


Figure 7. Confidence Using Each Type of Educational Technology

Note. SMS (n=236), SCT (n=256), VLE (n=1731), VLEC (n=390)



When asked how confident they were teaching with the primary technology, most participants rated themselves as confident or very confident. There was a significant difference in the distribution of confidence levels between the technologies ($\chi^2(9, N=2613)=29.5, p<.001$), with those whose primary technology was collaboration based (for example Zoom or Skype) being twice as likely to rate themselves not at all confident, which may be due to these technologies being general collaborative tools and not created to support teaching and learning. There were no significant differences between Australia and New Zealand.

Recommendations

- A multi-platform approach: Schools are purchasing and using multiple platforms to achieve the right mix of features to support distance teaching. This suggests that a coalition approach in the short term to support distance learning is necessary (e.g., recommendations on using platforms together, automations to support integrations across platforms, etc.).
- Make platforms accessible: Reducing subscription costs or providing open access may help mitigate learning loss for students in under-resourced schools.
- Integrate ready-to-implement curriculum: Platforms that include ready-to-implement curricular
 content rate highest across the surveyed features and in confidence. Participants using a VLEC
 may also experience less impact on their preparation time. This is at odds with the majority of
 schools using a content-agnostic tool as their primary technology. When determining platform
 improvements, we suggest integrating high quality learning content to decrease the burden of
 searching for content on educators.
- Identify what good distance learning looks like: The shift to distance learning provides a rich opportunity to identify what good distance teaching and learning looks like as there has been an enormous rise in the number of students in distance learning contexts. Teachers are split on the question of whether online learning has the same efficacy as the physical classroom, and there is little data on what makes good distance learning. We suggest investing in significant research in this space, including a focus on innovations that are occurring in schools all across the region.

Teacher well-being

In this section we review the impact of the shift to distance teaching on teacher well-being. Teachers reported significant increases in demands on their time under remote learning. Across both countries, 70% of teachers said planning time had increased either "slightly" or "significantly." Teachers also report that working remotely has provided a wide array of challenges, which are felt more keenly by teachers that are also parents/caregivers.

Demands on teachers' time have increased.

exponentially and it has been exhausting, trying to stay on top of preparation whilst also managing the admin of providing students with feedback.⁹⁹

Survey results clearly indicate that demands on teachers' time have increased. This is an important finding given that teachers are already vulnerable to burnout due to heavy workloads (Skaalvik & Skaalvik, 2010). Across both countries, 70% of teachers said that their planning time had increased,



either "slightly" or "significantly." Over half of the Australian respondents and 28% of respondents from New Zealand indicated that their planning time had "significantly" increased. Many responses to open-ended questions referred to an "exponential" increase in workload. One teacher voiced a common sentiment across responses: "We are exhausted."

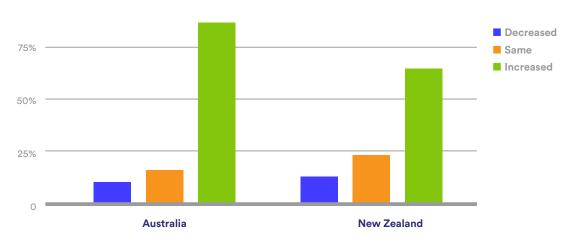


Figure 8. Changes in Teacher Planning Time

Note. Australia (n=1976), New Zealand (n=1005).

However, the increased demands on teachers' time varied between countries. As shown in Figure 7, teachers in New Zealand were less likely to report that their planning time had increased. The association between country and teachers' reported change in planning time was statistically significant($\square 2(2, N=2981)=134.9, p<.001$). There are many possible explanations for this difference. For one, in New Zealand, the majority of schools use a technology suite consisting of one VLE (Google Classroom or Microsoft Teams) and a VLEC (96% of NZ schools have access to Education Perfect). It is possible that access to integrated learning content eased teachers' planning burden.

Another possible explanation could be many Australian states' multi-faceted approach to school access. While all New Zealand students transitioned to learning remotely at once, many Australian schools remained open to some students as of April 2020, although this varied by state and school type. For example, Queensland state schools were only open to the children of essential workers, while in ACT parents could send their children to school if they could not keep them home for a variety of reasons. Other states encouraged some or all students to attend term 2 of school, with the Northern Territory requiring students to physically attend school unless parents contacted their school with alternate arrangements (Karp, 2020). In the case of independent schools, Australia's Federal Government ordered them to stay open for Term 2 for children of essential workers. Additionally, many states and schools required that physical materials be made available for students without internet access. The Australian government required independent schools to do this, especially in regions lacking internet connectivity such as remote NSW (Allam, 2020; Karm and McGownwan, 2020).

Many respondents described simultaneously teaching students in person and remotely. One teacher expressed a common sentiment: "It is extremely challenging to have to teach both face-to-face and online concurrently." Responses also pointed to another layer of complexity, adapting lessons and preparing physical materials for students without the internet. As one teacher stated: "We are required to teach face-to-face for children of essential workers, online, and lessons for students who



do not have computer or internet access -that is three different modes simultaneously." Indeed, openended responses indicated that many teachers struggled to prepare multiple sets of materials.

Another factor in differing time demands across countries could be the time that teachers have been teaching remotely. New Zealand began full lockdown in response to COVID-19 earlier than did Australia, which means that teachers there have had more time to overcome the "steep learning curve" that so many respondents mentioned in the qualitative data. Some teachers indicated that a significant part of their increased planning time was spent becoming familiar with the features of the required technologies and platforms. Another teacher noted that distance learning required new forms of feedback and communication, stating: "It has led to a substantial increase in time spent planning and implementing distance learning—digital marking, increased emails from parents, interactive/immediate teaching ... It is not sustainable in its current form."

A few teachers stated that they expected the pace of work to slow down as they reached the plateau of their learning curve. As one teacher explained: "Once I have set everything up the workload will decrease in preparing and presenting engaging and varied learning." Conversely, some respondents thought that they would continue to require additional planning time as they would need to continue adapting lesson materials to an online platform. One respondent voiced a common theme: "I'm finding I need to make resources again from scratch and this is taking a lot of my time." Other teachers anticipated continuing challenges due to the format of communications and feedback required by remote learning platforms. Many claimed that providing feedback to student work was far more laborious online. A teacher expected that they would need to allocate more time to checking for student understanding, noting: "Normally I collect student work books and give them feedback in the lesson—it takes time to individually download and type feedback." Other teachers noted that instead of being able to address student questions in a classroom setting, they will instead need to read and reply to many emails.

Some of these views also appeared in our quantitative data. We asked participants to rate how confident they were with the ease of setting up and updating lesson material using their primary technology. Whilst 62% of participants overall were confident or very confident that their primary technology, those whose primary technology was a synchronous collaboration tool were more than twice as likely to state that they were not confident compared to the other types of technology (χ^2 (9, N=2730)=94.1, p<.001).

Table 11. Ease of Setting and Updating of Lesson Material

	SMS/CMS	SCT	VLE	VLEC	Overall
Not confident	8%	22%	9%	5%	10%
Somewhat confident	24%	33%	29%	26%	28%
Confident	48%	36%	43%	43%	42%
Very confident	21%	9%	20%	27%	20%

Note. SMS/CMS (n=273), SCT (n=253), VLE (n=1787), VLEC (n=417)

□ 2(9, N=2730)=94.1, p<.001)

Concerns around the effectiveness of synchronous collaboration tools was also highlighted when we asked participants to rate their confidence in their primary tool providing effective assessment of online learning. Whilst the SCT tools rated lower than the other groups and virtual learning environments more likely to state very confident (χ^2 (9, N=2693)=108.9, p<.001), of most concern was the fact that only 8% of educators were very confident that their primary technology provide the effective assessment of learning online.



Table 12. Effective Assessment of Learning Online

	SMS/CMS	SCT	VLE	VLEC	Overall
Not confident	22%	35%	27%	17%	26%
Somewhat confident	33%	38%	39%	29%	36%
Confident	38%	21%	29%	37%	30%
Very confident	8%	6%	7%	17%	8%

Note. SMS/CMS (n=266), SCT (n=256), VLE (n=1757), VLEC (n=414)

Teachers and school leaders reported finding it challenging to work remotely.

66 The emotional / mental toll and fatigue for myself and colleagues is the highest level we have seen. 99

As shown in Table 11, when we asked teachers about which impacts of distance learning on their teaching were most concerning, 42% of Australian respondents (n=729) and 37% of respondents from New Zealand (n=324) selected "difficulties balancing my home-life with the needs of teaching online" as one of their top three concerns. In the open-ended responses, teachers with children seemed particularly concerned about navigating their teaching and parenting responsibilities. One teacher clearly voiced a common concern: "There are NO accomodations being made for the fact that we are teaching up to 30 kids while trying to manage the learning (and care) needs of our own children in the background, in our HOMES." Other respondents indicated that parenting and managing their own children's online learning would limit the amount of time and energy they would be able to spend adapting to distance teaching. As one respondent explained: "I need to plan more. I do not actually have the time to plan more, though, as I am caring for my children at home. This is the major pressure for me."

Open-ended responses further indicated that social isolation was not only a concern for students, but for teachers as well. As one teacher explained: "Teaching online can be very isolating, especially for teachers who live on their own." Aside from physical isolation, teachers indicated the loss of their teaching community was particularly difficult. One teacher stated: "Not only do we teachers miss the social connection with our students, we miss being with our colleagues and friends. Teaching is a very social profession, teaching is successful when connection is strong." Indeed, some teachers indicated that adapting to new technologies and platforms was more difficult when they could not collaborate with their peers. One teacher explained: "My school is supportive. My teaching cohort is amazing, but we are all trying to do our bit with our heads down and don't have a lot of energy to give to each other's queries."

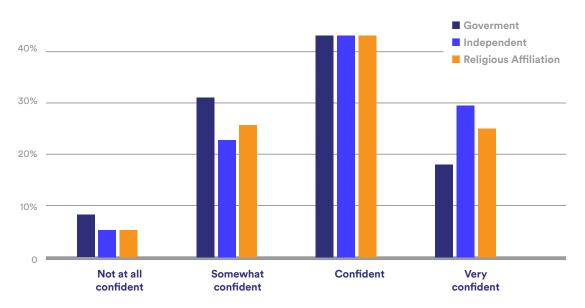
Even though participants indicated working remotely was challenging, many indicated that they believed their school had the ability to support them. Approximately 64% of teachers (n=1772) and 72% of school leaders (n=390) included in the sample indicated they felt either "confident" or "very confident" in their school's ability to support them working remotely. An additional analysis indicated that primary school teachers were less confident than their peers, with 15% saying they were "not at all confident" that their school could support them. There was no significant difference between Australia and New Zealand in terms of the levels of confidence in being supported working remotely.

However, as shown in Figure 8 below, educator confidence did vary according to school type. The percentage of educators who indicated they were "confident" in their school support, approximately 43%, was fairly consistent across school type. Yet only 18% of participants from government schools



rated themselves "very confident," a much lower percentage of participants than in independent or religiously affiliated schools (χ^2 (2, N=3191)=51.2, p<.001). Additional research is needed to understand why these apparent differing levels of confidence in government and non-government schools.

Figure 9. Educator Confidence in Support for Remote Work by School Type



Note. Government (n=1,862), Independent (n=641), Religious Affiliation (n=687)

Recommendations

- Lower the learning curve: Teachers are experiencing a significant increase in their planning and
 preparation time. A significant part of their increased planning time was spent becoming familiar
 with the features of the required technologies and platforms. As schools are using between 2-5
 technologies, there are opportunities to streamline distance teaching by creating a multi-platform
 approach. Providing teachers additional planning time (e.g., non-student school days) and with
 additional training in platform use may also help to decrease the burden of additional preparation
 time.
- Use strategies for mimicking a "whole-class" experience: A large amount of teachers' administrative duties by teachers in the physical classroom happen at the whole class level (e.g., attendance, formative and summative assessments, the answering of questions, etc). Only 8% of educators were very confident that their primary technology provided effective assessment of learning online. These duties become significantly more individualised in a distance teaching environment, which increases teaching time significantly. We recommended teachers be allowed more time for administrative aspects that are a result of distance teaching. We also recommend that education technology providers work to identify how they can ease some of this administrative burden for teachers through their platforms.



• Limit teacher expectations on teaching in both a distance and an in-person context: The burden on teachers to be able to support students learning during this time has led to a significant increase in the expectations of teachers and their planning and preparation time. This is exacerbated for teachers who are tasked to support both distance and in-classroom learning. We recommended limiting whenever possible the instructional delivery to one group or the other. While this will have greater impacts in small schools with fewer teachers, we suggest that teachers will benefit from such a change.

What educators need

As described, the data showed that rapidly transitioning to fully remote instruction presented a host of challenges for educators across Australia and New Zealand. Many of the educators in our sample worried about maintaining communication with their students, preventing learning loss, and adapting their pedagogy for the digital classroom. In addition to identifying challenges, our survey sought to understand what supports educators needed to ease their transition to distance teaching and increase their efficacy as online instructors. We present our findings below.

Teachers identified a high quality technology platform as the most critical support for high-quality distance teaching.

As shown in Table 12, teachers indicated that a high quality technology platform was the most critical need for high quality distance instruction. Resources for distance teaching pedagogy were the second highest concern. Teachers indicated that peer collaboration, instructional coaching on distance teaching methods and online curriculum and pedagogical supports were also essential. When designing interventions, solutions and strategies to support distance learning it will be important to take into account a wide variety of strategies.

Table 10. Most Critical Supports for High-quality Distance Instruction

	Australia	New Zealand
A high technology platform	72%	63%
Resources for distance teaching pedagogy	66%	61%
Peer collaboration	58%	48%
Instructional coaching on distance teaching methods	55%	54%
Online curriculum and pedagogical supports	54%	50%
Formal professional learning courses on distance teaching	40%	33%
Professional learning community (PLC) support	37%	35%

Note. Australia (n=1992), New Zealand (n=1014). Graduate, classroom, and leading teachers

Student feedback on teaching and learning is most important to educators.

66 [Students] will give you the best feedback you need (most of the time!!). We need to listen to what they say and how they learn best."



Given that this is a time of massive upheaval and rapid change, it is critical to understand which types of feedback educators feel are most valuable now. Research indicates that feedback is particularly important in order to evaluate changes in practice (Tanis, 2020; West, 2012), such as those required for an abrupt move to distance learning. Toward this end, we asked school leaders, "What kind of feedback/evidence do you think is most critical to to support distance teaching and learning in your school?" Leaders had the opportunity to select multiple responses. As shown in Table 11 below, school leaders in both Australia and New Zealand that feedback from students was most important. Leaders valued student feedback not only around their perceptions of teaching and learning online, but also with respect to their personal well-being. This aligns with the literature that indicates that not only is student feedback a powerful indicator of teacher effectiveness (MET Project, 2012; Cantrell & Kane, 2013), but also a useful motivator and guide for improving teaching practice (Hattie, 2008; Gaertner, 2014).

Table 11. Feedback Priorities for School Leaders

	Australia	New Zealand
Student feedback on teaching and learning	90%	92%
Student feedback on their well-being	83%	72%
Teacher feedback on their self-efficacy teaching online	66%	64%
Teacher feedback on their well-being	58%	54%
Parent feedback	55%	55%
Student achievement data	53%	50%
Student platform usage	53%	49%

Note. Australia (n = 317), New Zealand (n = 154). Leaders included respondents who identified themselves as year-level coordinators, domain leaders, pedagogical leaders, assistant principals, or principals.

We also asked teachers, "What type of feedback do you think is most critical for your distance teaching practice?" Respondents were able to select multiple responses in order to indicate their priorities for feedback. As shown in Table 14 below, teachers in both geographies found that student engagement and motivation data was of the highest priority in terms of feedback. For Australian teachers, formative assessment data was the second highest rated (69%). New Zealand teachers indicated that student feedback on their online teaching approach was the second highest priority (66%).

Table 12. Feedback Priorities for Teachers

	Australia	New Zealand
Student engagement/motivation data	78.9%	82.2%
Formative assessment data	68.6%	52.8%
Student feedback on your online teaching approach	63.6%	66.5%
Summative assessments on learning	44.6%	36.9%
Student well-being data	43.4%	40.3%
Peer observations	13.6%	12.9%
Formal observations by your school leader(s)	7.7%	5.8%

Note. Australia (n=1585), New Zealand (n=815). Graduate, classroom, and leading teachers



The qualitative data also reflects teachers' desire for student feedback. A common theme was the difficulty of gauging students' reactions in real time. One teacher voiced a common sentiment: "One of my challenges has been to build in a way to monitor students' engagement with the material or content that I am expecting them to access." Another teacher stated they are concerned that students will: "just click their way through a lesson without actually engaging in it." Although many teachers stated that they wanted or needed to include video calls or conferencing with their students, that they did not believe those tools would diminish the difficulty of determining student reactions to and engagement with teaching.

Teachers also expressed concern that without direct engagement, students would be disengaged with online learning. As one teacher explained, once the basics of technology, support, and space are established, "It's all about Motivation! Motivation comes from enjoyment of learning." This would make student voice a particularly important part of digital pedagogy. A respondent stated that they wanted: "Student engagement with activities that they enjoy doing." Surveys could act as a potential tool for engagement, allowing students to voice what strategies or lesson elements work (or not) for them. It could also provide an avenue for student investment, by providing them a voice in future class activities or routines. As one teacher put it, distance learning needs to move forward: "embracing student voice and student choice."

Recommendations

- Schools need high-quality platforms: Teachers believe that a high-quality platform is most critical to the success of their online teaching. As our analysis has shown, there is an opportunity for researchers to investigate and provide greater clarity on what constitutes a high-quality platform and which platforms work best together to maximise the efficacy of online teaching.
- Ask teachers what they need: In this survey, we began by asking teachers what they most needed to be successful in the shift to distance teaching. We believe that systems and leaders should take our research back to their schools and use it as a conversation starter in efforts to understand what their teachers need the most to support their teaching in this new context. While it is clear from this survey that there are common themes and needs, the qualitative data make it clear that school context makes a difference in what works and does not.
- Activate student voice by asking students for their feedback: Over 90% of school leaders think
 teachers need feedback on their teaching and learning from students and over 80% of teachers
 want data on student engagement and motivation. This is an opportunity for schools to actively
 seek out actionable feedback for teachers using student perception surveys or similar tools.
 Feedback on student experience is a key component of improving distance teaching and creating
 better solutions for the future.



Conclusion

"This is an enormous experiment, executed at very short notice." Secondary Teacher, New Zealand

The COVID-19 pandemic has led to the greatest disruption to the educational system in our lifetimes. Our goal with undertaking this research was to provide a comprehensive look at what is happening in schools from those whose voices we don't often hear: teachers. With this paper we aim to bring together the wider community of systems, education providers and schools to support teachers and improve outcomes for students.

Upon analysis, we found that educators are managing in the face of monumental challenges as they "have been literally thrown in the deep end," as one teacher expressed it. Teachers have increased planning and preparation time, are implementing multiple strategies to meet the needs of their students and have shifted their learning online with the use of multiple platforms and multiple technologies. It is clear that teachers are "trying [their] best in totally unprecedented times." In the qualitative responses collected in the survey, we were reminded repeatedly that teachers were committed to doing their best and, as one stated, "have taken this in their stride incredibly, in such uncertain times."

Challenges with distance and online learning have been well-documented in the past, and our research has shown how this crisis has further exacerbated these challenges. We have identified potential levers for change, including:

- A focus on platform quality, cohesive strategies and supports for the implementation of multiple technologies
- Increasing opportunities for social connection and communication
- Interventions for high-needs communities
- A focus on supporting social-emotional health for both students and teachers.

This unprecedented time is an opportunity for the greater education community to come together to collaborate on further research, strategies and solutions to support distance teaching both in its current state and in its future state (e.g., as part of a blended approach as schools stagger reopening physical classrooms).

Our study also identified that, whatever the 'new normal' is for schools over the coming months, students and teachers will require additional support to recover from the sudden shift to distance learning. We welcome consideration of the recommendations of this report as a means for recovery and focussing on the future, beyond the current pandemic.



References

- Allam, L. (2020, April 24). Teachers hand deliver lessons to Aboriginal students lacking internet access. *The Guardian*. https://www.theguardian.com/australia-news/2020/apr/24/teachers-hand-deliver-lessons-to-aboriginal-students-lacking-internet-access.
- Australian Bureau of Statistics. (2020, 6 February). Students. https://www.abs.gov.au/ausstats/abs@.nsf/Latestproducts/4221.0Main%20
 Features22019?opendocument&tabname=Summary&prodno=4221.0&issue=2019&num=&view=.
- Australian Curriculum, Assessment and Reporting Authority (ACARA). (2019). International comparative study: *The Australian curriculum and the New Zealand curriculum*. https://www.australiancurriculum.edu.au/media/4395/ac-nzc-international-comparative-study.pdf.
- Bücker, S., Nuraydin, S., Simonsmeier, B. A., Schneider, M., & Luhmann, M. (2018). Subjective well-being and academic achievement: A meta-analysis. *Journal of Research in Personality*, 74, 83-94.
- Carey, A. & Fowler, M. (2020, April 25). Victoria's political unity on schools turns into open warfare. The Age. https://www.theage.com.au/national/victoria/victoria-s-political-unity-on-schools-turns-into-open-warfare-20200425-p54n5q.html?fbclid=lwAR363uuuUuYygK8Un-7Wgz6ob_XdEnaSIPxTBt8hrAaDGEsaexpvRRHqmis.
- Cantrell, S., & Kane, T. J. (2013). Ensuring fair and reliable measures of effective teaching: Culminating findings from the MET project's three-year study. MET Project Research Paper.
- Collins, S. (2020, March 23). Coronavirus: Schools close indefinitely with just minutes' notice. *New Zealand Herald.* https://www.nzherald.co.nz/nz/news/article.cfm?c_id=1&objectid=12319132.
- Croxall, B (2013). "Digital Learning"? A digital pedagogy unconference-- At #MLA13. https://www.briancroxall.net/digitalpedagogy/what-is-digital-pedagogy/
- Cui, P. and Zheng, L. (2018). A meta-analysis of the peer evaluation effects on learning achievements in blended learning environment. In S. K. Cheung, K. Kubota, L.K. Lee, & J. Tokito, J. (Eds.). *Blended learning: Enhancing learning success* (pp. 227-237). New York: Springer Publishing.
- Doyle, O. (2020). COVID-19: Exacerbating educational inequalities? UCD Geary Institute for Public Policy. http://publicpolicy.ie/papers/covid-19-exacerbating-educational-inequalities/
- Duffy, C. (2020, March 24). Coronavirus opens education's digital divide, as COVID-19 forces schools into online learning. ABC News. https://www.abc.net.au/news/2020-03-24/coronavirus-closes-schools-online-learning-no-internet/12082580.
- Education Counts. (2019a). School Rolls. https://www.educationcounts.govt.nz/statistics/schooling/student-numbers/6028.
- Education Counts. (2019b). Time breakdown by FTE (Full-time teacher equivalent) [Data set]. https://www.educationcounts.govt.nz/statistics/schooling/workforce/teacher-workforce
- English, R. (2019). Homeschooling is on the rise in Australia. Who is doing it and why? *The Conversation*. http://theconversation.com/homeschooling-is-on-the-rise-in-australia-who-is-doing-it-and-why-110268.
- Freeman, C., O'Malley, K., & Eveleigh, F. (2014). Australian teachers and the learning environment:

 An analysis of teacher response to TALIS 2013: Final Report. *Australian Council for Educational Research*, https://research.acer.edu.au/talis/2/.



- Gaertner, H. (2014). Effects of student feedback as a method of self-evaluating the quality of teaching. *Studies in Educational Evaluation*, 42, 91-99. doi:10.1016/j.stueduc.2014.04.003
- Gaertner, H., & Brunner, M. (2018). Once good teaching, always good teaching? The differential stability of student perceptions of teaching quality. *Educational Assessment, Evaluation and Accountability*, 30(2), 159-182. doi:10.1007/s11092-018-9277-5
- Gerritsen, R. (2020, April 15). Covid-19 lockdown: Remote learning begins for New Zealand students. *Radio New Zealand*. https://www.rnz.co.nz/news/national/414313/covid-19-lockdown-remote-learning-begins-for-new-zealand-students
- Gorman, G. (2020, March 23). Teachers working through the coronavirus pandemic need our support more than ever. *ABC Life*. https://www.abc.net.au/life/teachers-working-through-coronavirus-pandemic-need-kindness/12075544.
- Hattie, J. (2008). Visible Learning: A synthesis of over 800 meta-analyses relating to achievement. Melbourne, Australia: Routledge.
- InternetNZ. (2017). State of the internet 2017: The state of the internet in New Zealand. https:// internetnz.nz/sites/default/files/SOTI%20FINAL.pdf.
- Jones, E., Samra, R., & Lucassen, M. (2019). The world at their fingertips? The mental wellbeing of online distance-based law students. *Law Teacher*, 53(1), 49–69.
- Karm, P. & McGownwan, M. (2020, March 24). 'Clear as mud': schools ask for online learning help as coronavirus policy confusion persists. *The Guardian*, https://www.theguardian.com/australianews/2020/mar/24/clear-as-mud-schools-ask-for-online-learning-help-as-coronavirus-policy-confusion-persists.
- Karp, P. (2020, April 24). Are schools open or closed for term 2 as coronavirus spread slows in Australia? State-by-state guide. *The Guardian*. https://www.theguardian.com/australia-news/2020/apr/13/are-schools-open-closed-term-2-australia-coronavirus-easter-holidays.
- Markham, F., Smith, D. & Morphy, F. (2020). Indigenous Australians and the COVID-19 crisis: perspectives on public policy. *Topical Issue no. 1/2020*, *Centre for Aboriginal Economic Policy Research*, Australian National University, Canberra.
- McCrindle Research. (n.d.) National Education Report: A Snapshot of Schools in Australia in 2015 [Blog post]. https://mccrindle.com.au/insights/blogarchive/national-education-report-a-snapshot-of-schools-in-australia-in-2015/
- Musgrove, Anne. & Musgrove, Glenn. (2004). Online Learning and the Younger Student—Theoretical and Practical Applications. *Information Technology in Childhood Education Annual*, vol. 1, pp. 213-225.
- 2 MET Project. (2012). Asking students about teaching. Bill and Melinda Gates Foundation. https://k12education.gatesfoundation.org/resource/asking-students-about-teaching-stu
- Ni, A. (2013). Comparing the effectiveness of classroom and online learning: Teaching research methods. *Journal of Public Affairs Education*, 19(2), 199-215.
- Nicol, D., Minty, I., & Sinclair, C. (2003). The social dimensions of online learning. *Innovations in Education and Teaching International*, 40, 270-280.



- Quality Matters (QM) and the Virtual Learning Leadership Alliance (VLLA). (2019). *National standards for quality online teaching*. https://www.nsqol.org/wp-content/uploads/2019/02/National-Standards-for-Quality-Online-Teaching.pdf
- Romanowski, M. (2001). Common Arguments about the strengths and limitations of home schooling. *The Clearing House*, 75(2), 79-83.
- Rovai, A. P., & Barnum, K. T. (2003). On-line course effectiveness: An analysis of student interactions and perceptions of learning. *Journal of Distance Education* 18(1), 57-73.
- Saldaña, J. (2015). The coding manual for qualitative researchers. Sage.
- Shearer, R. L., Aldemir, T., Hitchcock, J., Resig, J., Driver, J., & Kohler, M. (2020). What students want: A vision of a future online learning experience grounded in distance education theory. *American Journal of Distance Education*, 1, 36.
- Skaalvik, E. M., & Skaalvik, S. (2010). Teacher self-efficacy and teacher burnout: A study of relations. *Teaching and Teacher Education*, 26(4), 1059-1069.doi:10.1016/j.tate.2009.11.001
- Tanis, C. J. (2020). The seven principles of online learning: Feedback from faculty and alumni on its importance for teaching and learning. *Research in Learning Technology*, 28(0), 1–25. https://doi.org/10.25304/rlt.v28.2319
- UNESCO. (2020). UNESCO rallies international organizations, civil society and private sector partners in a broad Coalition to ensure #LearningNeverStops. https://en.unesco.org/news/unesco-rallies-international-organizations-civil-society-and-private-sector-partners-broad.
- Wallace, T. L., Kelcey, B., & Ruzek, E. (2016). What can student perception surveys tell us about teaching? Empirically testing the underlying structure of the tripod student perception survey. *American Educational Research Journal*, 53(6), 1834-1868.
- West, D. (2012). *Digital Schools: How technology can transform education*. Brookings Institution Press.
- Willis, O. (2020, March 20). How does coronavirus COVID-19 compare to flu? *ABC News*. https://www.abc.net.au/news/health/2020-03-20/how-coronavirus-covid-19-compares-to-flu/12073696.
- World Health Organisation. (2020). Coronavirus disease (COVID-2019) situation reports. https://www.who.int/emergencies/diseases/novel-coronavirus-2019/situation-reports.
- Zhang, Y., & Lin, C.-H. (2020). Student interaction and the role of the teacher in a state virtual high school: what predicts online learning satisfaction? *Technology, Pedagogy & Education*, 29(1), 57–71. https://doi.org/10.1080/1475939X.2019.1694061.



For further inquiries about this paper please reach out to

info@pivotpl.com

For more of our research check out

https://insightsfor.education