Electromagnetic Fields and 5G Implementation

ITU Regional Symposium for Europe and CIS on Spectrum Management and Broadcasting 02 July 2020

> Dr. Fryderyk Lewicki ITU-T SG5, Chairman of WP1 Orange Polska, Poland







Introduction - Electromagnetic spectrum

The electromagnetic spectrum	Type of radiation	Energy E = hv	
		Microwaves and radiowaves (up to 10 ¹² Hz)	10 ⁻³ ÷ 10 ⁻¹² eV
Static electric Alternating		Infrared (temperature 20°C)	3 · 10 ⁻² eV
and electric and magnetic magnetic TV and radio Mobile Microwave Visible fields fields broadcast phones and satellite sunlight	violet X-rays Radioactive	Visible light	1,6 ÷ 3,1 eV
fields fields broadcast phones and satellite sunlight Child	sources	Ultraviolet light	$3,3\cdot 10^2eV$
0 Hz 50 Hz 3 KHz Radio frequency 300 GHz 3000	THz 30 EHz	X – rays	10 ⁴ eV
	$\Lambda \Lambda \Lambda \Lambda \Lambda \Lambda \Lambda M$	γ - rays	10 ⁶ eV
Non-ionizing	Ionizing	Energy of the nucleus bonds	1 ÷ 15 eV

The frequencies used in radio-communication are:

- higher than those used by power supply systems,
- lower than infrared radiation, visible light and ultraviolet, X and γ rays
- RF EMF energy is too small to break chemical molecules bonds



WHO recommend the use of the ICNIRP exposure limits

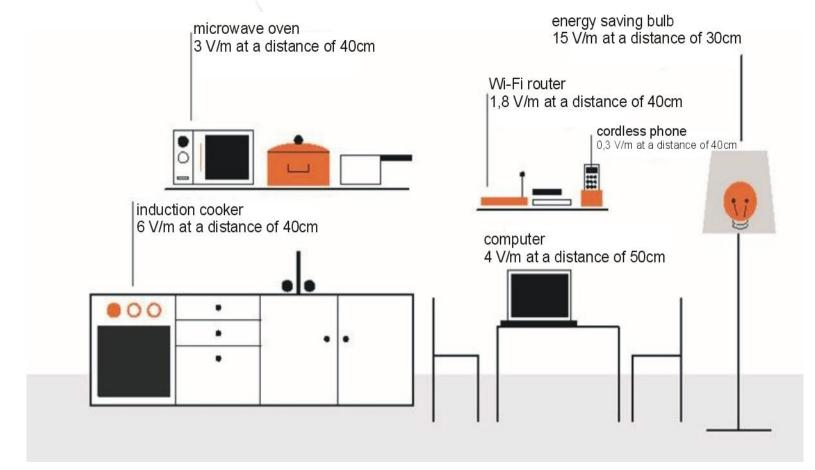
					set table 2017-05-31						ata as: CSV table e data set as: CSV			
	F	Reference levels - general	public							Radiofreq	uency		-	^
	10 000	2020					Electric field	d (V/m) ^j	Power o (W/m		Specific absorp	tion rate (SAR)) (W/kg) ^j	L
					Country	Year	900 MHz	1800 MHz	900 MHz	1800 MHz	Whole body	Head and trunk	Limbs	H
					Argentina	2017	41.25	58.36	4.5	9	0.08	2	4	
	1 000 -				Australia	2017	41.1 ¹	58.1 ¹	4.5	9 ⁱ	0.08	2	4	
	1000				Austria	2017	41.25	58.34	4.5	9	0.08	2	4	
					Bahrain	2017	41	58	4.5	9	0.08	2	4	
E [V/m]					Belgium	2017	1	i	1	1				
					Brazil	2017	41.25	58.34	4.5	9	0.08	2	4	
	100				Bulgaria	2017	6.14 ¹	6.14	0.1 ¹	0.1				
					Canada	2017	32.1 ¹	40.07 ⁱ	2.74 ⁱ	4.4 ⁱ	0.08	1.6 ¹	4	
					Chile	2017			0.1/1.0 ⁱ	0.1/1.0 [/]	1.6/2 ¹	1.6/2	1.6/2 ⁱ	
					Cuba	2017						0.8/1.6 ¹		
	10			· · · · · · · · · · · · · · · · · · ·	Cyprus	2017	41	58	4.5	9	[0.08]	[2]	[4]	
0,1	1 10	100 1000	10000	100000 1000000	Finland	2017	41.4	58.55	4.5	9	0.08	2	4	
		Frequency [MHz]			France	2017	41	58	4.5	9	0.08	2	4	-

WHO website with RF EMF exposure limits <u>http://apps.who.int/gho/data/node.main.EMFLIMITSPUBLICRADIOFREQUENCY?lang=e</u>

 ICNIRP guidelines (1998 & 2020) and IEEE exposure limits (2019) are almost identical (for frequencies used in radiocommunication)



EMF exposure level in home environment



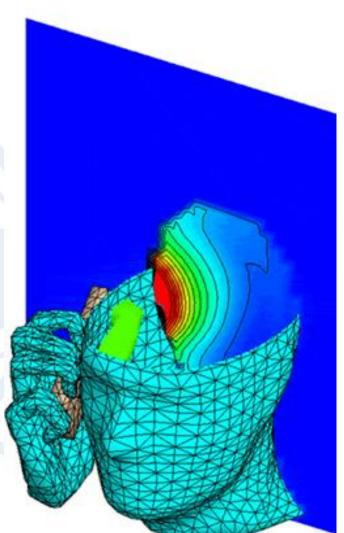
Exposure levels around typical electronic and electric equipment in home environment



EMF & 5G implementation, F. Lewicki, 02.07.2020

Exposure limits for devices

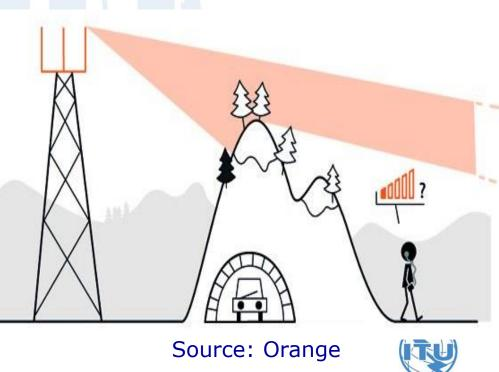
- The exposure limits for devices are accepted around the world
- The "basic restriction" in form of Specific Absorption rate (SAR) is valid
- For the general public the local SAR = 20 W/kg is considered by WHO/ICNIRP as adverse health effect threshold. If the protection ratio 10 is applied the exposure limit is SAR = 2W/kg
- For a comparison a human adult generates (for the whole body) a total of approximately:
 - 1 W/kg at rest (Weyand et al., 2009)
 - 2 W/kg in standing position
 - 12 W/kg in running (Teunissen et al., 2007)





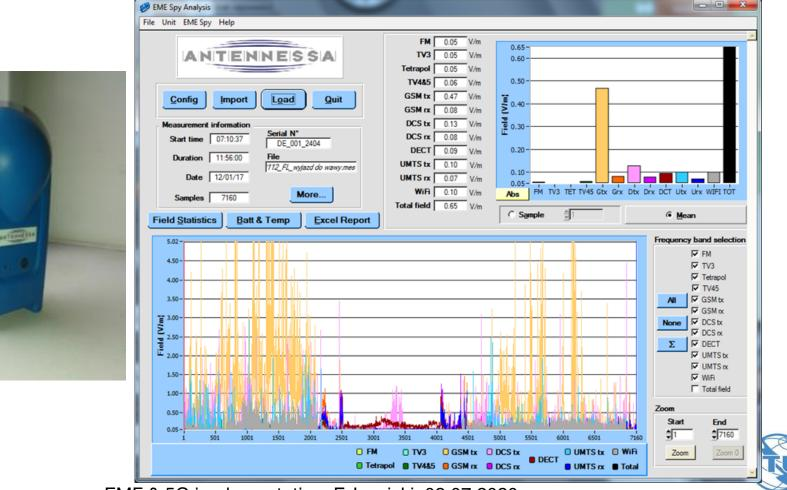
Location of antennas

- Coverage of the wireless service depends strongly on antenna height – coverage radius increases with the antenna height
- Macro BS are usually located on the highest buildings or towers
- Any obstacles (for example buildings, walls, hills etc.) between transmitter and receiver reduce the coverage
- Cell coverage can not be too big – it may interfere with neighboring cells
- In result, the power delivered to the antenna, antenna location and height have to be properly adjusted



Example of the results of measurements

- Measurements during trip from Wroclaw to Warsaw (and back)
- The biggest exposure level inside train an in 900 MHz band was noticed



ITU's Mandate on EMF

ITU PP Resolution 176 - "Measurement and assessment concerns related to human exposure to electromagnetic fields" (Dubai, 2018)



WTSA Resolution 72 -

"Measurement concerns related to human exposure to electromagnetic fields" (Rev. Hammamet, 2016)

ITU-T SG5, Question 3/5 Human exposure to RF EMF

3

SECTORS

WTDC Resolution 62 -

"Assessment and measurement of human exposure to electromagnetic fields" (Rev. Buenos Aires, 2017)



RADIOCOMMUNICATION

ITU-R Question 1/239

(Electromagnetic field measurements to assess human exposure).



orange[™]

EMF & 5G implementation, F. Lewicki, 02.07.2020

8

ITU-T Recommendations on EMF

- Recommendation ITU-T K.52 (2000/2018) Guidance on complying with limits for human exposure to electromagnetic fields – includes "K.52calculator" software
- Recommendation ITU-T K.61 (2003/2018) Guidance on measurement and numerical prediction of electromagnetic fields for compliance with human exposure limits for telecommunication installations
- Recommendation ITU-T K.70 (2007/2019) Mitigation techniques to limit human exposure to EMFs in the vicinity of radiocommunication stations – includes "EMF Estimator" software
- Recommendation ITU-T K.83 (2011/2020) Monitoring of electromagnetic field levels
- Recommendation ITU-T K.90 (2012/2019) Evaluation techniques and working procedures for compliance with exposure limits of network operator personnel to power-frequency electromagnetic fields- includes "EMFACDC" software





EMF & 5G implementation, F. Lewicki, 02.07.2020

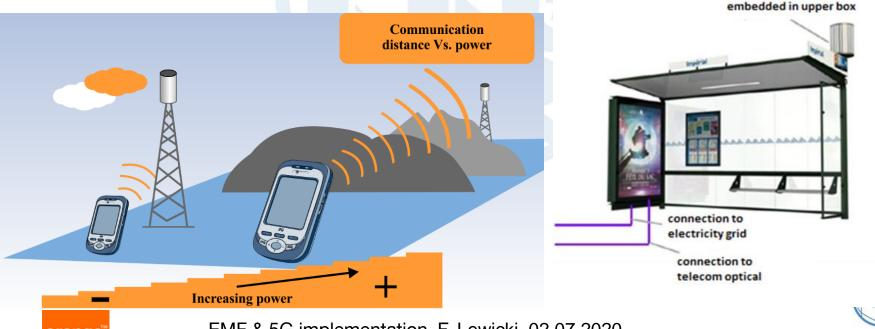
ITU-T Recommendations on EMF

- Recommendation ITU-T K.91 (2012/2020) Guidance for assessment, evaluation and monitoring of human exposure to radio frequency electromagnetic fields – includes "Uncertainty calculator" and "Watt_Guard" software, Supplement and mobile App "EMF-guide", mobile App "EMF Exposure"
- Recommendation ITU-T K.100 (2014/2019) Measurement of radio frequency electromagnetic fields to determine compliance with human exposure limits when a base station is put into service
- Recommendation ITU-T K.113 (2015) Generation of radiofrequency electromagnetic field level maps
- Recommendation ITU-T K.121 (2016) Guidance on the Environmental Management for Electromagnetic Radiation from Radiocommunication Base Stations
- Recommendation ITU-T K.122 (2016) Exposure levels in the close proximity of the radiocommunication antennas
- Recommendation ITU-T K.145 (2019) Assessment and management of compliance with RF EMF exposure limits for workers at radiocommunication sites and facilities

			Talazzational Talazzanan tanlas Union	International Telecommunication Union	International Telesonmunication Union	
ITU-Т К.91 150012) Тереновалогистики	ITU-T K.100 THOMASANDA Dataset Market Strategy (122044)	ITU-T K.113	ITU-T K.121	ITU-T K.122 BRANKRENNEN U (120316)	ITU-T K.145	
SERIES K PROTECTION AGAINST INTERFERENCE Guidance for assessment, evaluation and monitoring of human exposure to radio frequency electromagnetic fields	SERES K: PROTECTION AGAINST INTERFERENCE Massurement of radio frequency electromagnetic fields to altermine compliance with human exposure imitiss when a base station is put into service	SERIES K. PROTECTION AGAINST INTERFERENCE Generation of radio-frequency electromagnetic field level mage	SERIES K PROTECTION AGAINST NTERFERENCE Guidance on the environmental management for compliance with radio trequency IMP limits for radiocommunication base stations	SERIES K PROTECTION AGAINST INTERFERENCE Exposure levels in close proximity of radiocommunication antennas	SERIES K: PROTECTION AGAINST INTERFERENCE Assessment and management of compliance with radio frequency electromagnetic field exposure limits for workers at radiocommunication sites and facilities	
Recommendation ITU-T K.91	Recommendation ITU-T K100	Reconvertation ITU-T K 113	Recommendation ITU-T K.121	Recommendation ITU-T K 122	Recommendation ITU-T K 145	
orange	EMF & 5G	implementation, I	F. Lewicki, 02.07.2	2020		

ITU-T Supplements on EMF

- ITU-T K Suppl. 1 (05/2020) ITU-T K.91 Guide on electromagnetic fields and health
- ITU-T K Suppl. 4 (09/2018) ITU-T K.91 Electromagnetic field considerations in smart sustainable cities
- ITU-T K Suppl. 9 (05/2019) 5G technology and human exposure to RF EMF
- ITU-T K.Suppl. 13 (05/2018) Radiofrequency electromagnetic field (RF-EMF) exposure levels from mobile and portable devices during different conditions of use



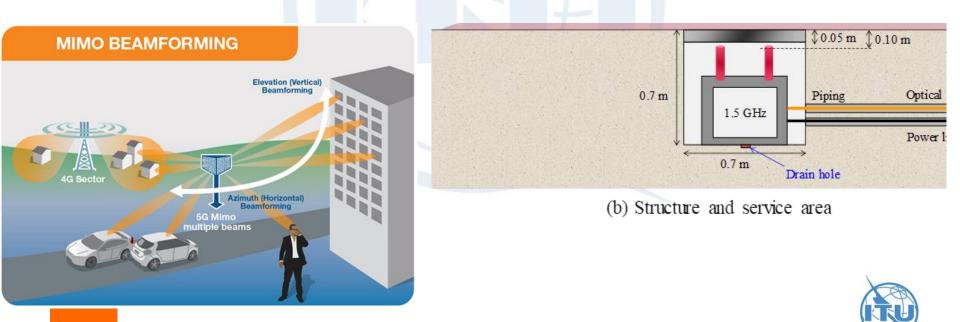
EMF & 5G implementation, F. Lewicki, 02.07.2020

orande

11

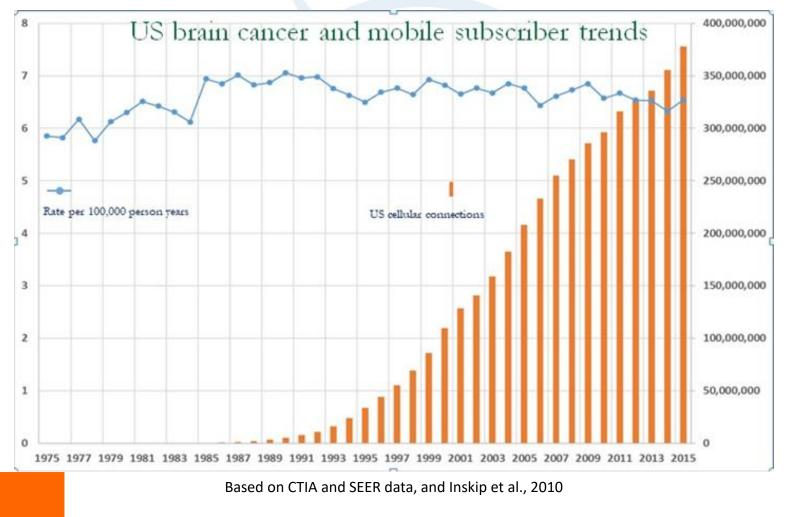
ITU-T Supplements on EMF

- ITU-T K.Suppl. 14 (09/2019) The impact of RF-EMF exposure limits stricter than the ICNIRP or IEEE guidelines on 4G and 5G mobile network deployment
- ITU-T K.Suppl. 16 (05/2019) Electromagnetic field (EMF) compliance assessments for 5G wireless networks
- ITU-T K.Suppl. 19 (09/2019) EMF strength inside subway train
- ITU-T K.Suppl. 20 (05/2020) RF Exposure evaluation around base station installed underground



Mobile systems & cancer

Overall, incidence data of the Surveillance, Epidemiology and End Results (SEER) do not support the view that cellular phone use causes brain cancer

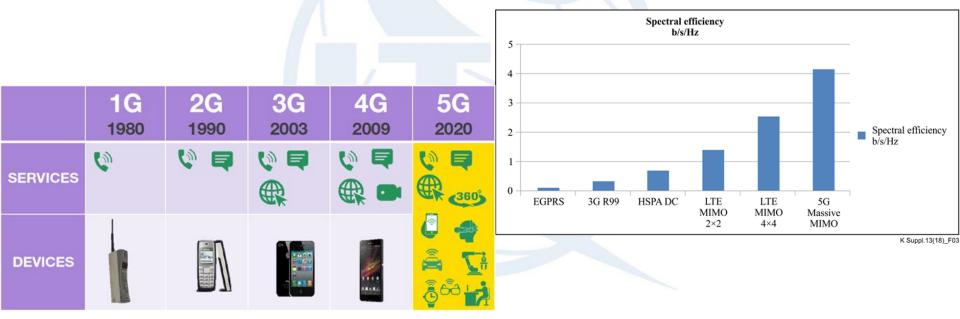




EMF & 5G implementation, F. Lewicki, 02.07.2020

Development of the mobile systems

- Some people are against RF EMF, but the same problem was earlier as concerning electricity or steam machines
- 5G will replace 2G, 3G and 4G as it is much more efficient
 require less energy and produce less RF EMF exposure send the same amount of information
- 5G will be replaced by 6G ITU is working on it since 2019

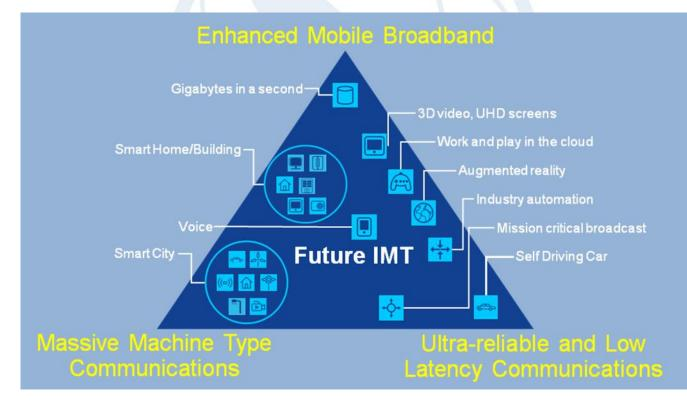


Evolution of the mobile systems (source: Orange)



5G mobile systems (ITU-R M.2083)

- The 5G system will cover three main different applications with different properties
 - Enhanced Mobile Broadband
 - Massive Machine Type Communications
 - Ultra-reliable and Law Latency Communications

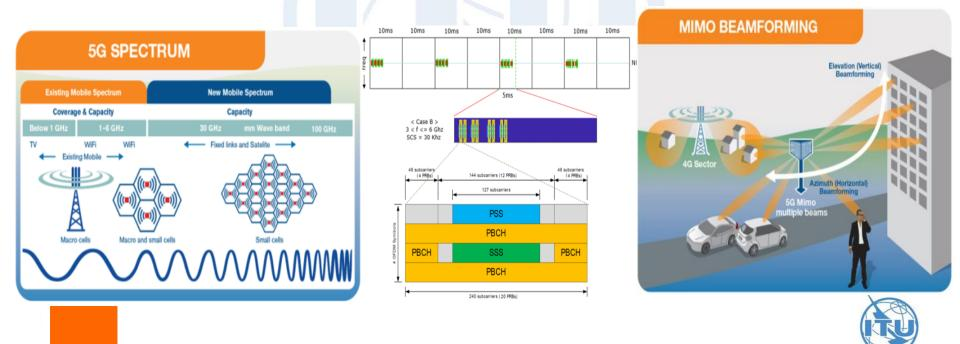




EMF & 5G implementation, F. Lewicki, 02.07.2020

5G and PEM

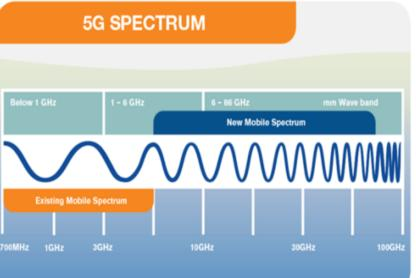
- Substantial increase in the number of small cells
- Big variation of the exposure level in space (AAS antennas - beamforming)
- Big variation of the exposure level in time (Time Division Duplex)
- Substantial increase in the number of simultaneously emitting sources



5G and PEM

- Frequency aggregation as a rule
- The use of frequencies above 6 GHz
- Parallel use of the different systems and modulations
- Internet of Things (IoT)
- Requirement of new assessment methods

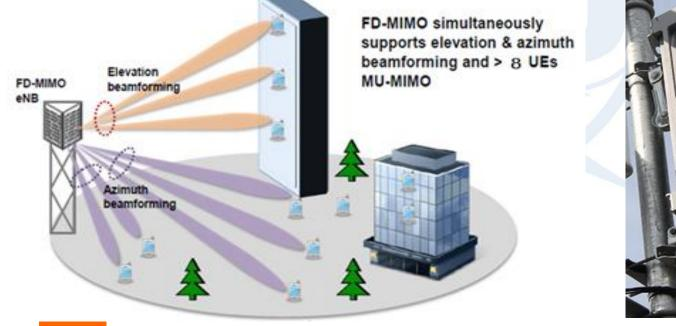






Smart antennas

- Current mobile systems: 2G, 3G and 4G apply base stations that are covering the whole intended area, usually 120° sectors
- Smart antennas, that are planned for use in 5G will have narrow antenna beam (or beams) directed directly to the user (or users)
- This will allow to reduce the exposure in the environment

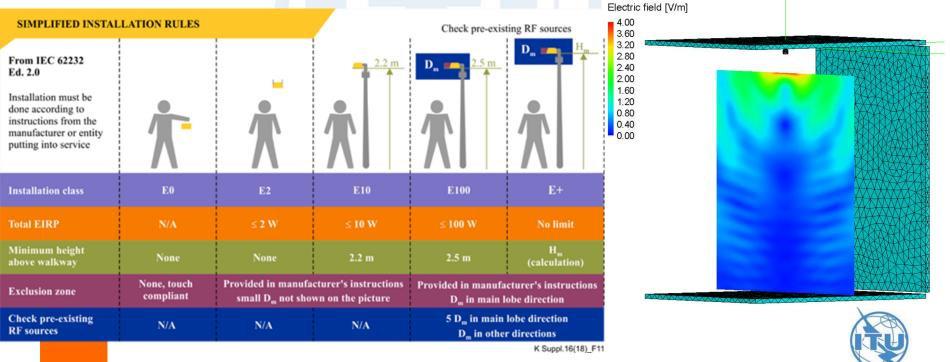






5G and small cells

- Small cells will be much widely used especially for the high speed transmission that requires a very broadband transmission (big propagation losses)
- The use of the higher frequencies will result in lower coverages. Base stations will be located closer to the user, and the power used will be smaller too
- Current experience shows that the use of the small cells (indoor and outdoor) reduces overall exposure level



19 orange

Internet of things (IoT), M2M

- It is expected that many devices will be connected to the internet using radiowaves. It will result in many possible improvements in our lives
- It means that the number of radiating sources will increase dramatically
- Almost all of them will be very low power and short range devices. They will communicate on the event-based, periodic and automatic communication modes
- It means that the exposure level from such devices will be very low and in most cases may be neglected





EMF & 5G implementation, F. Lewicki, 02.07.2020


Conclusions

- ITU is very active in sharing knowledge and tools concerning assessment of human exposure to RF EMF
- Good communication with public is a very important task
- Efficient deployment of wireless infrastructure reduces the RF EMF exposure from networks and devices
- in the development of the 5G system the possibility of the reduction of the human exposure to RF EMF is one of the key issues taken into account





Thank you Questions ?







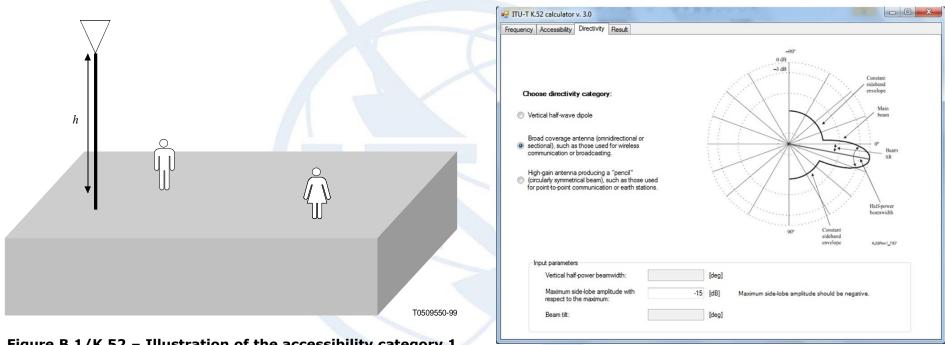
Appendix





EMF & 5G implementation, F. Lewicki, 02.07.2020

Guidance on complying with limits for human exposure to electromagnetic fields





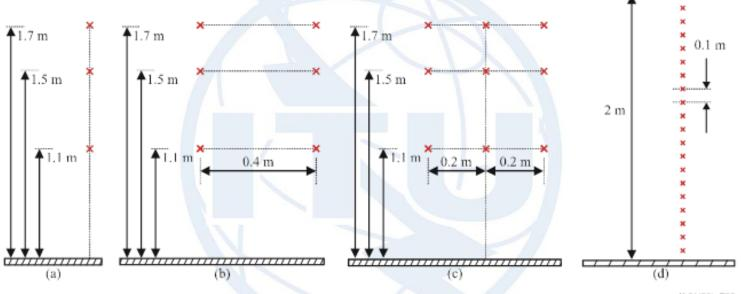
24

orange

Figure B.7/K.52 – Illustration of terms relating to antenna patterns

Compliance testing in an easy way: Accessibility category + directivity category = maximum EIRP Compliance with ICNIRP limits EMF & 5G implementation, F. Lewicki, 02.07.2020

Guidance on measurement and numerical prediction of electromagnetic fields for compliance with human exposure limits, for telecommunication installations



K.61(08)_F03

- Measurement instrumentation, measurement uncertainties, Probe selection, Procedures, Safety precautions, Field regions, Multiple sources, Time and spatial variability
 - List and short description of numerical methods



EMF & 5G implementation, F. Lewicki, 02.07.2020

Mitigation techniques to limit human exposure to EMFs in the vicinity of radiocommunication stations

EMF-estimator - D:\EMF-estima									_ 🗆 X
Project Radiating source Print ICM Radiation sources				M900_source		Ante	nna orientation a	nd calcula	tions
System name FM TV_ch_31 TV_ch_36 GSM900_source_1 GSM900 source 2	Fee	ansmitter powe ansmitter powe der attenuatio Feeder lengt	er 650 er 50 n 4 h 35	▼ [₩] [dB/100m] [m]		ompanied ma (far-field i	Electric field strengt Power density gnetic field strength region, plane wave)		[mV/m] [mW/m ²] [mA/m]
🚟 Cumulative exposure - D:\Cum	nulative exposure'	\Examples\	Figure_7			tion.exp			_ 🗆 ×
Simultaneous exposure - Public [%] 2,00 ·····	•••••••••••••••••••••••••••••••••••••••			Hic	e sources	Сору		Cumulative	exposure W
1,80								FM	
1,60								TV_ch_31	
1,40								TV_ch_36	
1,20						_		GSM900_so	
1,00 0,80					/			GSM900_so	ource_2
0,60	$\left \right\rangle$								
0,40	\lor \backslash								
0,20	\mathbf{N}	\searrow							
0 20 40	60	80	100	120	140	160	180 20 Distance)0 [m]	
ground (ractor 2,56)	900\GSM900_4_pane onal comments :	els.emf		EMF File Set EM3 file					

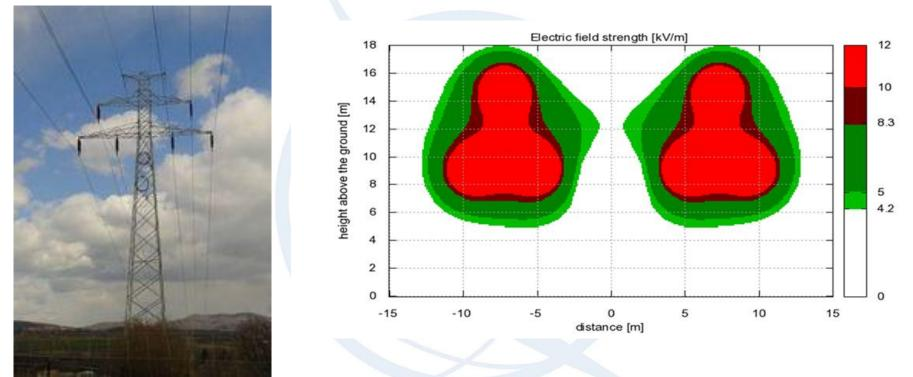
Modeling of the transmitting antennas Importance of the Vertical Radiation Pattern (VRP) Identification of the main source of radiation Mitigation techniques employed to reduce radiation level - if required EMF-estimator – software including the library of examples of transmitting antennas

Monitoring of EMF levels

- EMF fields are unknown to the general public
- The confidence may be achieved thanks to the control of the EMF by taking continuous measurements and having a proper communication (for example websites)
- The balance between costs and accuracy is very important (broadband and frequency selective measurement)



Evaluation techniques and working procedures for compliance with exposure limits of network operator personnel to power-frequency electromagnetic fields

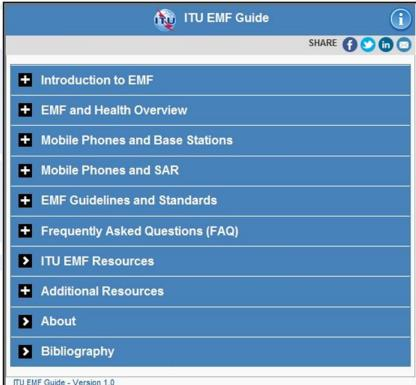


EMF in the vicinity of medium-voltage (MV) and high-voltage (HV) power lines at power frequencies (DC, 50 Hz, and 60 Hz); Software: **IFACDC** EMF & 5G implementation, F. Lewicki, 02.07.2020

Guidance for assessment, evaluation and monitoring of human exposure to radio frequency electromagnetic fields

- There are plenty of standards concerning human exposure assessment
- Most of the standards are very general or product oriented
- In real environment there are many sources of radiation operating simultaneously

 Guidance on the assessment of human exposure is required



EMF-estimator

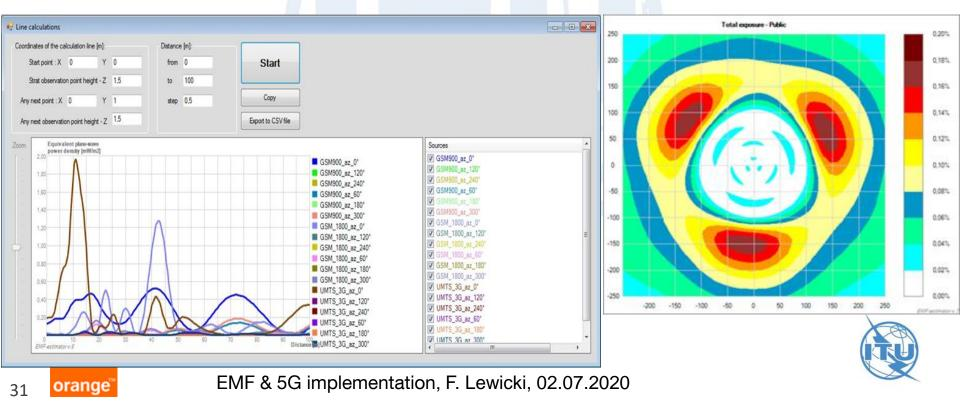
- Software tool that is Annex I to the ITU-T Recommendation K.70
- The last version (v8.32 and v.1.64 depending on the 32 or 64 bit Microsoft Access) may be loaded from the: <u>https://www.itu.int/rec/T-REC-K.70-201801-P</u> <u>https://www.itu.int/rec/T-REC-K.70-201809-I!Amd2</u>
- EMF-estimator is offered by ITU-T since 06.2007
- It is periodically updated / expanded according to the needs (in 2009, 2011, 2013, 2014, 2016 and 2018)

tadiation sources Source - GSM900_az_0* Antenn	a orientation and calculations	
System name	Top view	Orientation of the antenna [m] Source point coordinates: Transmitting antenna height 35
GSM900_az_0*	U.V.	X 0 Mechanical downtit 0
GSM900_az_120°		Y 0 Source azimuth [deg] 0
GSM900_az_240°		The Taylor D
GSM900_az_60°		Zoom Top View
3SM900_az_180°		
GSM900_az_300*		
3SM_1800_az_0*	270*	
3SM_1800_az_120°	_	x
3SM_1800_az_240*	-	
3SM_1800_az_60°	-	
3SM_1800_az_180°	1	
3SM_1800_az_300°		
JMTS_3G_az_0°	180*	
JMTS_3G_az_120*		
JMTS_3G_az_240'	Side view	Ac
JMTS_3G_az_60*		
UMTS_3G_az_180*	2	
JMTS_3G_az_300*		
International		
Tiesenmentest		Observation



EMF-estimator

- EMF-estimator applies the point source and cylindrical models so it is valid starting from radiating near field region
- It allows the evaluation of the exposure to the RF EMF and the comparison with the exposure limits



Measurement of radio frequency electromagnetic fields to determine compliance with human exposure limits when a base station is put into service



- The measurement procedure to assess compliance with general public EMF exposure limits
- Simplified assessment procedures to identify those installations which are inherently compliant



Generation of radiofrequency electromagnetic fields (RF-EMF) level maps

Colour										
Name	Maya blue	Dodger blue	Cerulen blue	Light green	Lime green	Green	Golden Yellow	Orange	Orange red	Red
Hexadecimal colour code	#73c2fb	#1e90ff	#2a52be	#90ee90	#32cd32	#008000	#ffdf00	#ffa500	#ff4500	#ff0000
Percentage (P) in relation to the E-field limit %	<i>P</i> ≤1	1< <i>P</i> ≤2	2< <i>P</i> ≤4	4< <i>P</i> ≤8	8< <i>P</i> ≤15	15< <i>P</i> ≤20	20< <i>P</i> ≤35	35< <i>P</i> ≤50	50< <i>P</i> ≤100	<i>P</i> >100

This Recommendation describes methods and characteristics of the systems used for generating radio-frequency electromagnetic field (RF-EMF) maps

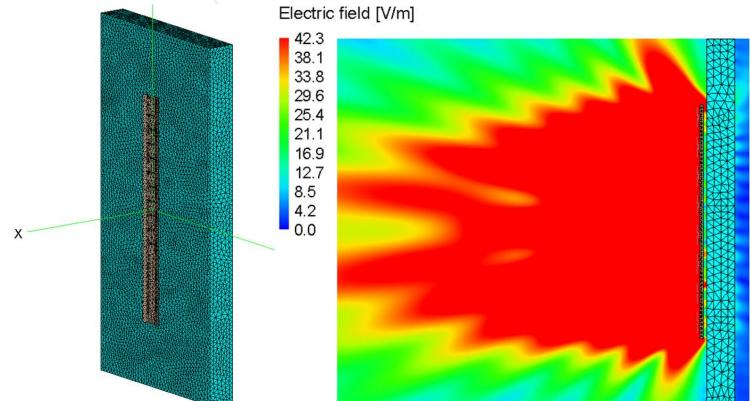


Guidance on the Environmental Management for Electromagnetic Radiation from Radiocommunication Base Stations

- The purpose of this Recommendation is:
- to provide guidance on the environmental management of compliance with RF-EMF human exposure standards
- to promote the harmonization of environmental management for RF-EMF emissions for telecommunications operators, and give advice on its effective management
- to proactively identify the RF-EMF environment in areas surrounding radiocommunication base stations, and also promote the sustainable development of wireless communication technology



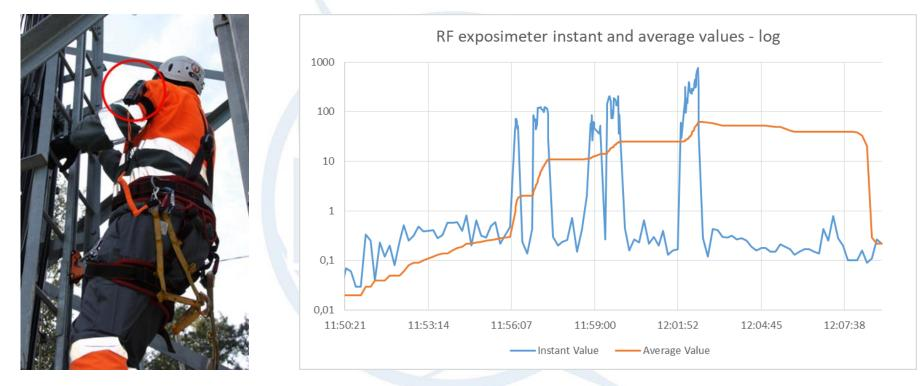
Exposure levels in the close proximity of the radiocommunication antennas



The guidance concerning the exposure levels in close proximity to transmitting antennas is important for safety of the radiocommunication staff operating in such areas.

EMF & 5G implementation, F. Lewicki, 02.07.2020

Assessment and management of compliance with radio frequency electromagnetic field exposure limits for workers at radiocommunication sites and facilities



The guidance on the protection of workers against radio frequency electromagnetic fields (RF-EMFs) exposure in their working environments

36 orange


RF EMF Exposure - mobile handset



- Each mobile phone is equipped with Automatic Power Control system which adjusts the output power level to the minimum required value necessary to establish connection with a base station
- Power radiated by the mobile phone is lower if the user is close to a base station and higher if the distance to a base station is longer. The power is also increased if a user is inside a building or car, because of an attenuation of the signal by the building walls or a car body



RF EMF Exposure - mobile handset



- Mobile phone is a semi-duplex device. It means that a mobile phone can not transmit and receive at the same time
- During the voice connection a mobile phone is switching from receiving to transmitting mode many times in the way which is not noticeable for the user, so the two-way communication is possible
- If during the voice call the user is listening then the mobile phone is not radiating
- The efficient way to decrease the exposure level during the voice call is to limit the time in which the user is speaking

