
## **Emanuel Banks, P.E. Deputy Director & Chief Engineer**







Provide safe and efficient transportation solutions to support Arkansas' economy and enhance the quality of life for generations to come.



## **Core Values**

**Safety** 

- Safety first in all we do

**Public Service** 

- Focus on the greater good

**Teamwork** 

- One vision through collaboration and communication

Quality

- Deliver reliable transportation solutions

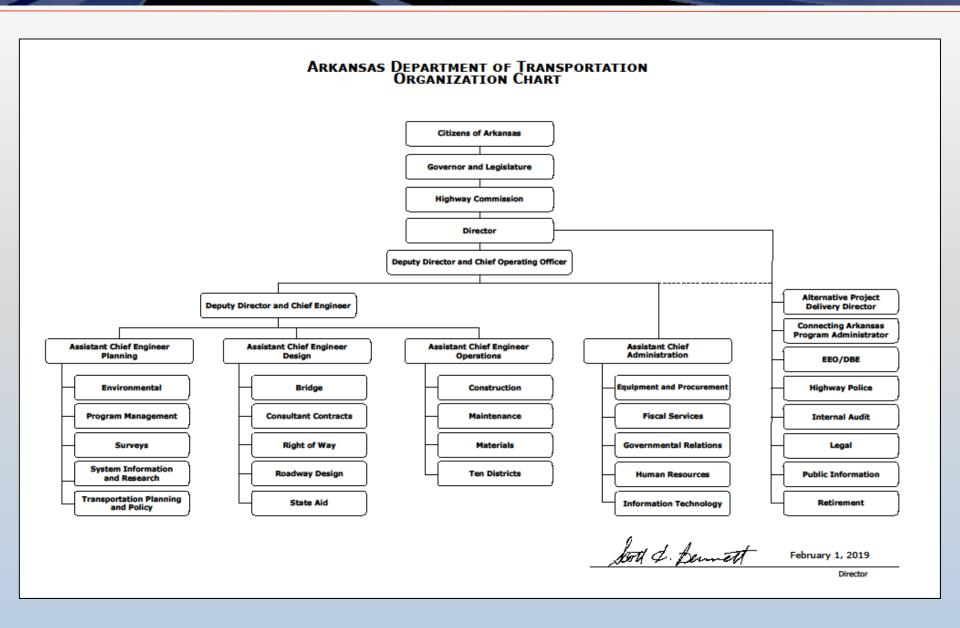
Integrity

Commitment to ethics and transparency

**Efficiency** 

- Achieve maximum benefit through fiscal responsibility

# **ARDOT Organization Chart**



# **Arkansas State Highway Commission**



Thomas B. Schueck Chairman



Robert S. Moore, Jr. Vice Chairman



Alec Farmer Member



Philip Taldo Member



Keith Gibson Member

# **Scott Bennett, Director**





**Director since 2011** 

# **Deputy Directors**



Lorie Tudor
Deputy Director and
Chief Operating
Officer



Emanuel Banks
Deputy Director and
Chief Engineer



## Moving Forward: Roads and Bridges Coalition

























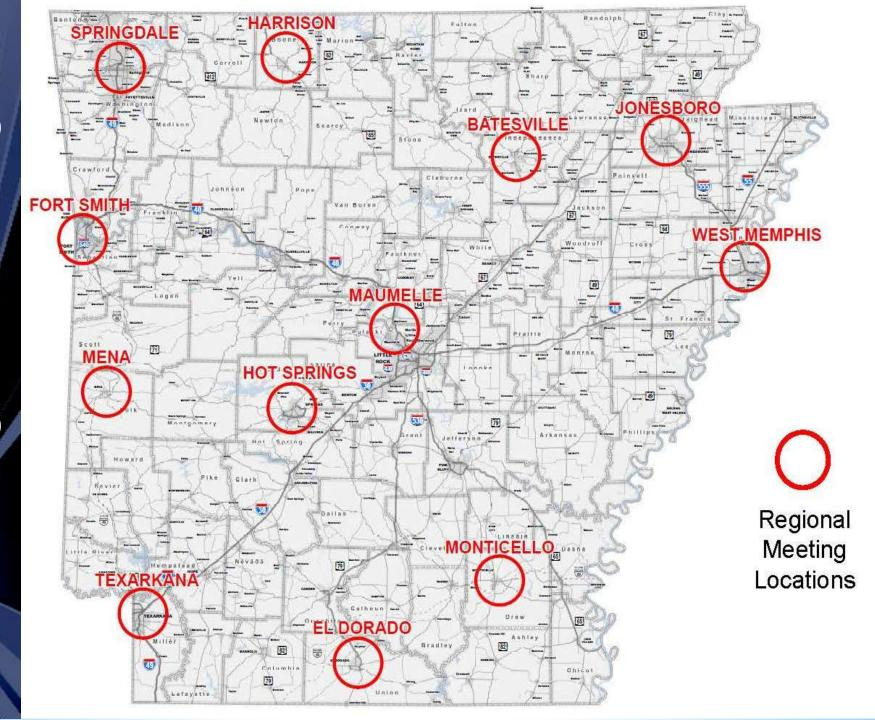




# Roads and Bridges Coalition



Governor's Speech



## Open House: 5:30-6:15

Presentation: 6:30-8:30

Monticello - January 21
UAM Fine Arts Center

Hot Springs - February 20 Crossgate Church

West Memphis - January 23
Academies of West Memphis

<u>Maumelle - March 9</u>
Jess Odom Community Center

Harrison - January 28 Harrison High School Springdale - March 10
The Jones Center

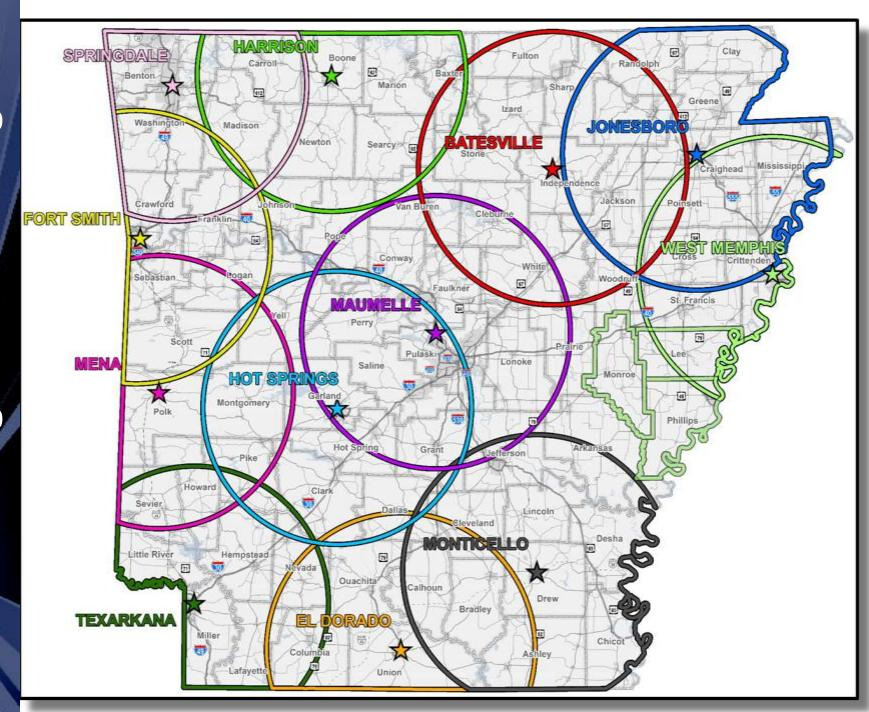
<u>Texarkana - January 30</u> Trinity Baptist Church Batesville - March 12 UACCB - Independence Hall

Mena - February 11
U of A Rich Mountain

<u>Jonesboro - March 31</u> ASU - 1<sup>st</sup> National Bank Arena

Ft. Smith - February 13
The Blue Lion

El Dorado - April 2 El Dorado Municipal Auditorium







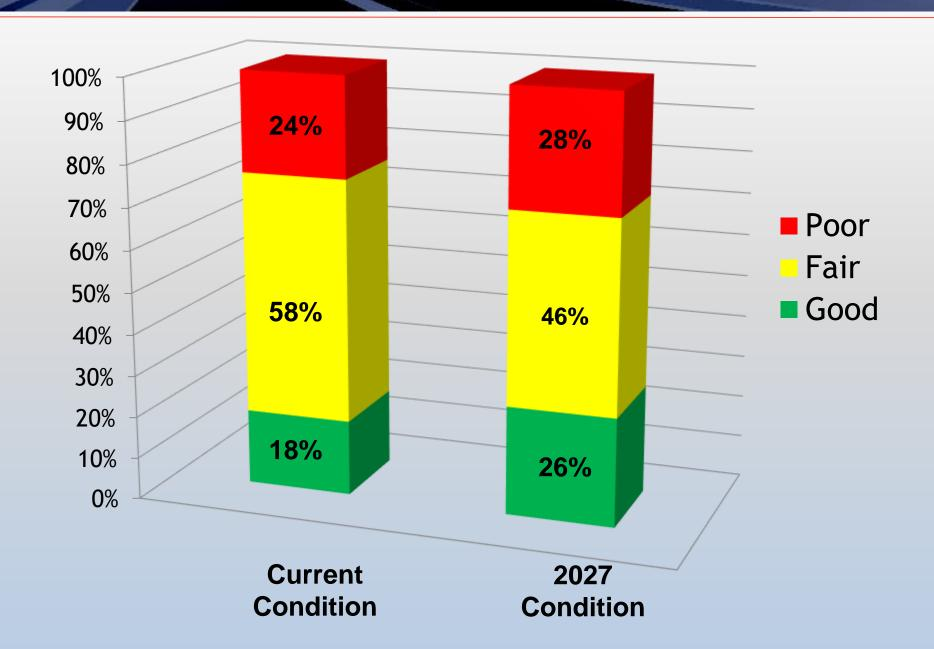
# Challenges

- ➤ 12<sup>th</sup> largest system in the country
- ▶41<sup>st</sup> in highway revenue per mile.
- >\$9.3 billion in needs
- >\$4.5 billion in available revenue

"This is a problem that we can't leave for our children or grandchildren to solve."

~Arkansas Department of Transportation Director Scott Bennett

# All State Highways – Including Interstates



## Pay a Little Now

## Pay a Whole Lot Later



Overlay
\$100,000
per lane mile



Reconstruction \$1,500,000 per lane mile

# \$10,000,000 Overlay Program

## THEN

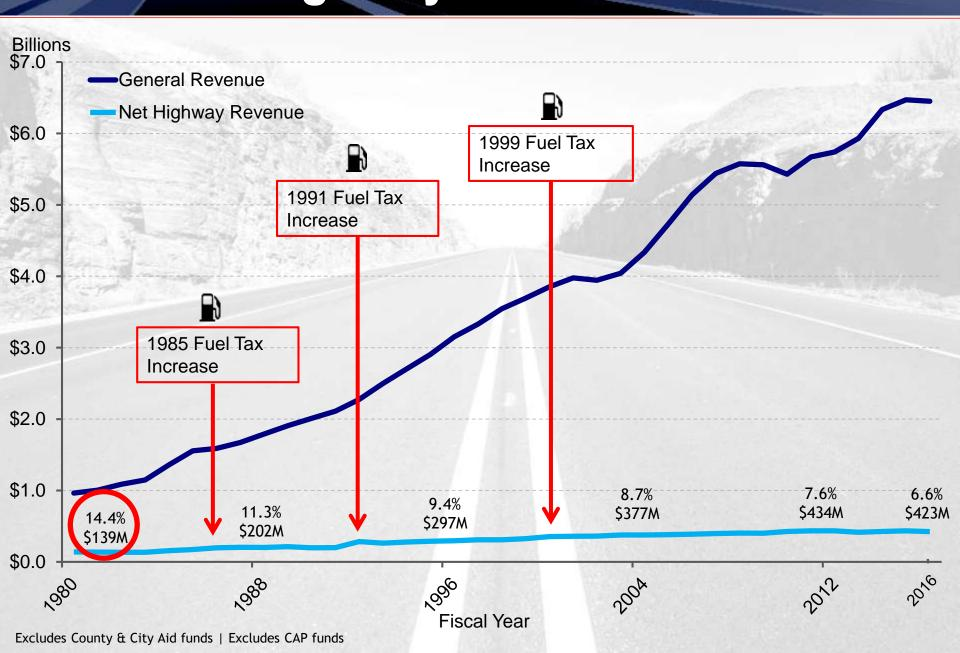
In 1995, **200 miles** of highway could be overlaid with \$10 million.

## NOW

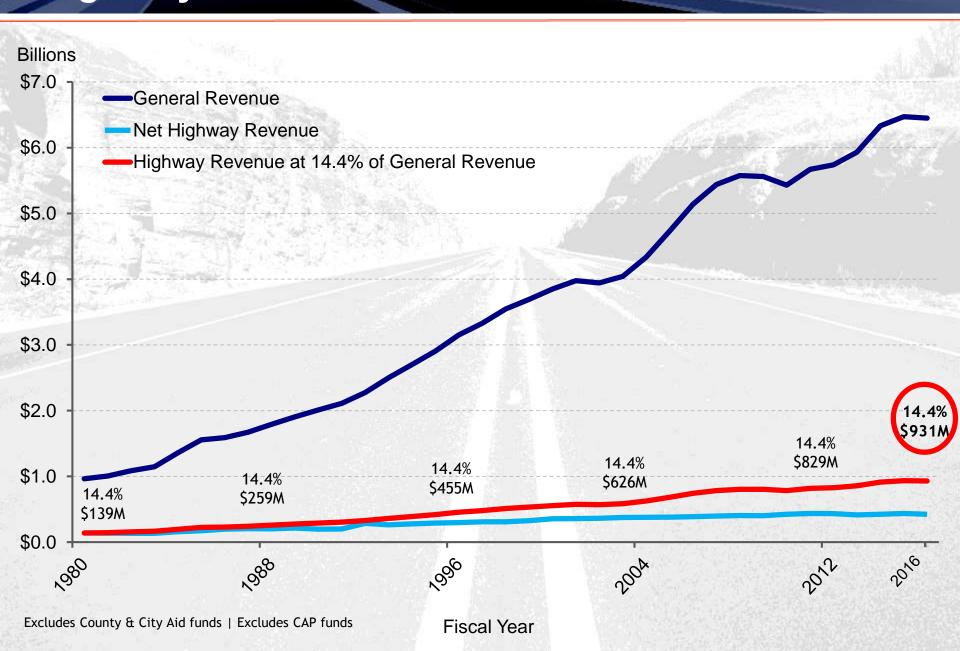
Using \$10 million today, only **54** miles of highway can be overlaid.




# Percent of Highway vs. General Revenue



# Highway Revenue at 14.4% of General Revenue



# Governor's Working Group on Highway



"An efficient transportation system is critical for Arkansas' economy and the quality of life of the state's residents."


# Governor's Highway Funding Working Group

## **Funding Targets**

- ✓ Immediate:
- ✓ Short-term (0-3 years):
- ✓ Mid-term (3-5 years):
- ✓ Long-term (6-9 years):

- \$ 50 Million
- \$110 Million
- \$250 Million
- \$400 Million

All figures are annual amounts for state highways.



# Arkansas State Legislative Audit

### Exhibit III

Arkansas Department of Transportation (ARDOT)
Summary of Annual State Funds Needed to Meet
Proposed Highway Construction Plan Over a 10-Year

Description	Annual Funds Needed for Highway Construction Plan	Annual F Available Highway Construction	<b>\$4</b> /
System Preservation			0.5050
Pavement	\$ 387,000,000	\$ 137,000,000	\$ 250,000,000
Bridges Total System Preservation	117,000,000 504,000,000	90,000,000	27,000,000
Total System Preservation	304,000,000	221,000,000	277,000,000
Capacity Relief	305,000,000	157,000,000	148,000,000
Safety Improvements	86,000,000	44,000,000	42,000,000
Maintenance			
Equipment upgrades	19,000,000	19,000,000	
Facilities upgrades	8,000,000		8,000,000
Intelligent Transportation System (ITS)	3,000,000		0,000,200
Total Maintenance	30,000,000	19,000,000	11,000,000
Totals	\$ 925,000,000	\$ 447,000,000	\$ 478,000,000

Note: Amounts shown are rounded.

\$478,000,000



# Promises Made Promises Kept

# Promises Made – Promises Kept

## 1999 IRP

- 50 Projects
- 356 Miles
- \$973 Million



## 2011 IRP

- 83 Projects
- 494 Miles
- \$1.51 Billion

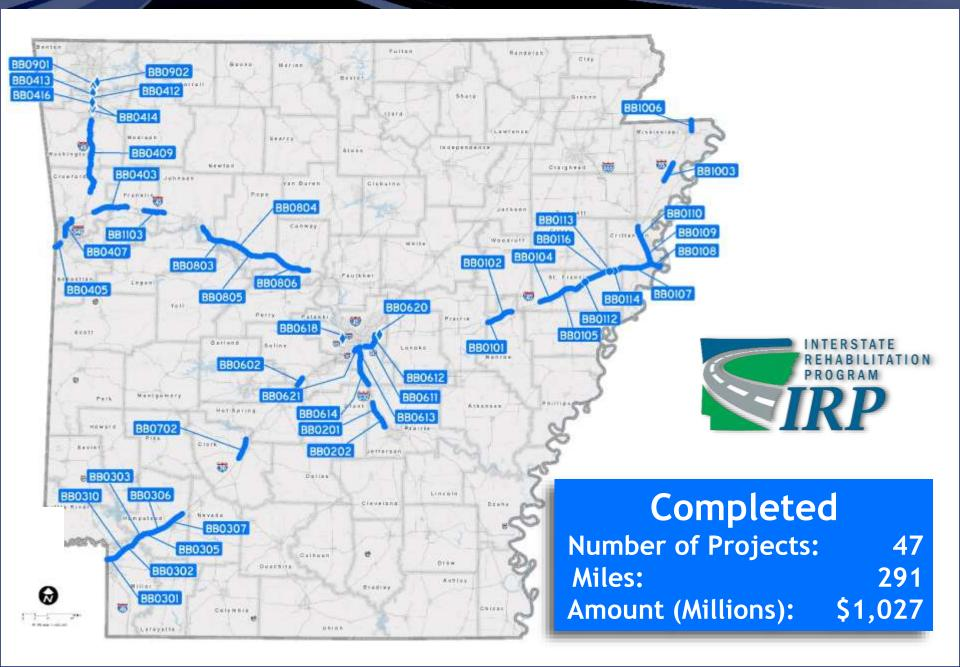


- 36 Projects
- 185 Miles
- \$1.9 Billion

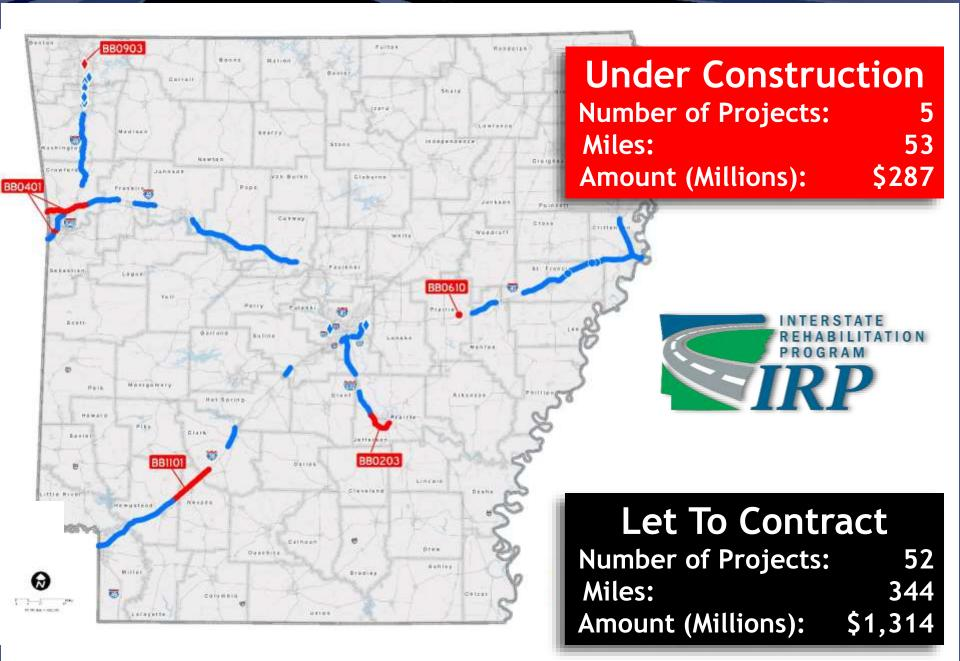




## Interstate Rehabilitation Program



## Interstate Rehabilitation Program



## **Interstate Rehabilitation Program**

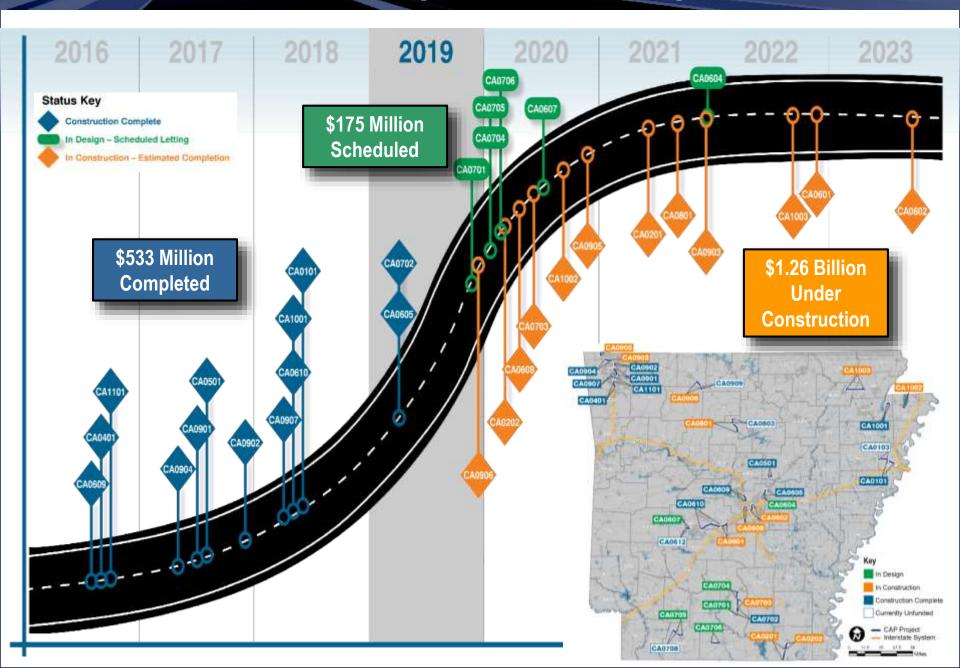



Miles:

Amount (Millions):

504

## **Connecting Arkansas Program**







## **Act 416**

# **Act 416 Summary**

Motor Fuel Tax \$ 58 Million

Electric and Hybrid Vehicle Registration Fees \$ 2 Million

Casino Revenue \$35 Million

Total to ARDOT \$ 95 Million





## **Proposed Constitutional Amendment**

General Election Ballot – November 2020

½-Cent Sales Tax Permanent after SFY 2023

Will <u>Continue</u> to Provide \$205 Million to ARDOT Annually

Will <u>Continue</u> to Provide \$43 Million to Cities Annually

Will <u>Continue</u> to Provide \$43 Million to Counties Annually

Failure of the proposal at the polls will mean a reduction in funding to ARDOT, cities, and counties.



# Plan Summary

Act 416 of 2019

\$ 95 Million

(Immediate Funding dedicated to System Preservation)

**Proposed Amendment** 

\$205 Million

(Funding for System Preservation plus Capital Projects beginning in SFY 2024)

**Total to ARDOT** 

\$300 Million



## Benefits from Additional \$300 Million Per Year

Provide \$8.2 Billion in Economic Activity over 10 Years\*

Support 3,596 Jobs Each Year\*

Maintain Interstates in a State of Good Repair

Improve Approx. 6,900 Miles of Non-Interstate Highways over 10 Years

Repair/Replace Structurally Deficient and Posted Bridges over 10 Years

**Increase Safety Improvements** 

Implement a Second Connecting Arkansas Program (CAP-2)

<sup>\*</sup> **Source**: "The Economic Impacts of an Annual \$478 Million Increase in Arkansas Highway, Street and Bridge Construction Investment," prepared by the American Road & Transportation Builders Association (ARTBA), October 2018; data prorated for \$300 million in additional annual revenue.



## <u>Annual Revenue Available</u>

If the Constitutional Amendment passes, Annual Revenue Expected to be Available Beginning in SFY 2024 (July 2023):

Act 416 of 2019 \$ 95 Million

Proposed Amendment \$ 205 Million

Current Construction Program \$ 440 Million

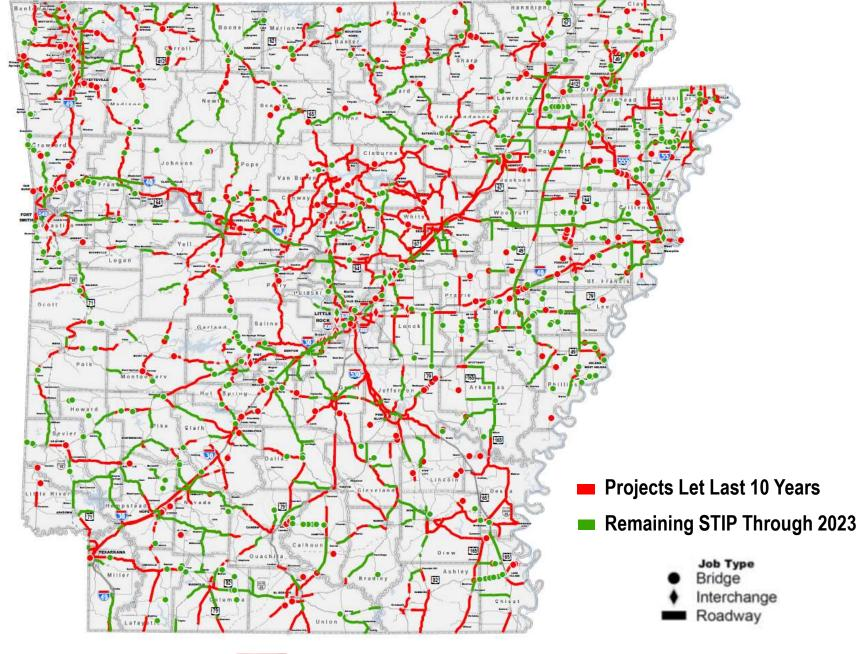
Total Available SFY 2024 \$ 740 Million



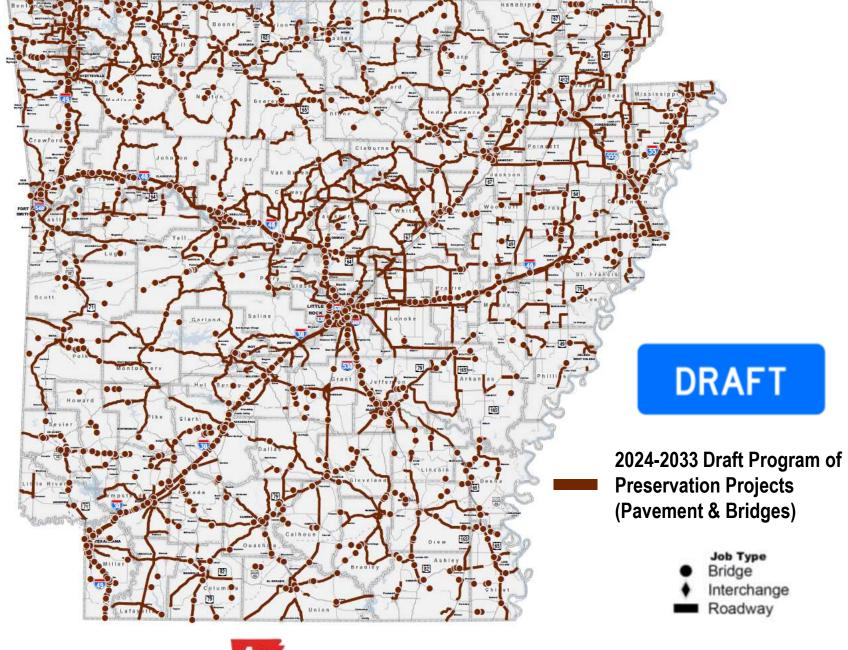
10-Year Total \$ 7.4 Billion

# **Commission-Adopted Plan**

•	Pavement Preservation	\$ 3.0 Billion
•	Bridge Improvements and Preservation	\$ 1.1 Billion
•	Interstate Maintenance	\$ 1.0 Billion
•	Safety Improvements	\$ 0.5 Billion
•	Capital and Congestion Relief (CAP-2)	\$ 1.8 Billion









#### **Second Connecting Arkansas Program - Draft**

Route	Termini	Average Daily Traffic	Amount (x \$1 Million)
I-30	Texas State Line – Interstate 49 (Texarkana)	38,000	\$ 20
I-30 & I-40	Central Arkansas	120,000 – 125,000	\$350
I-40	North Little Rock to West Memphis (Selected Sections)	35,000 – 42,000	\$475
I-430	Interstate 30 to Interstate 40	88,000	\$ 30
I-630	Operational Improvements	112,000	\$ 40
Hwy. 5	State Highway 183 to Pulaski County Line	12,000	\$ 25
Hwy. 10	Greenwood Bypass	14,000	\$ 25
Hwy. 10	Chenal Parkway – East (Selected Sections)	42,000	\$ 25
Hwy. 22	Fort Smith to Charleston (Selected Sections)	8,300	\$ 25
Hwy. 49	Paragould to Marmaduke	6,000	\$ 30
Hwys. 65 & 65B	U.S. Highways 65 & 65B – Harrison (Selected Sections)	27,000	\$ 60
Hwy. 65B	Conway Area (Selected Sections)	18,000 – 39,000	\$ 50
Hwy. 100	Counts Massie Rd. to Interstate 430	53,000	\$ 20
Hwy. 107	General Samuels Rd. to LRAFB	8,600	\$ 10
Hwy. 112	Fayetteville to Bentonville (Selected Sections)	10,000	\$100
Hwy. 165	North Little Rock to England (Selected Sections)	6,800 – 16,000	\$ 20
Hwy. 167	Cave City – North	8,000	\$ 50
Hwy. 270	U.S. Highway 270 Interchanges – Hot Springs	30,000 – 41,000	\$ 45
Various	Jonesboro Area (Selected Sections) Eastern Bypass & U.S. Highway 49	4,000 – 12,000 & 40,000	\$ 50

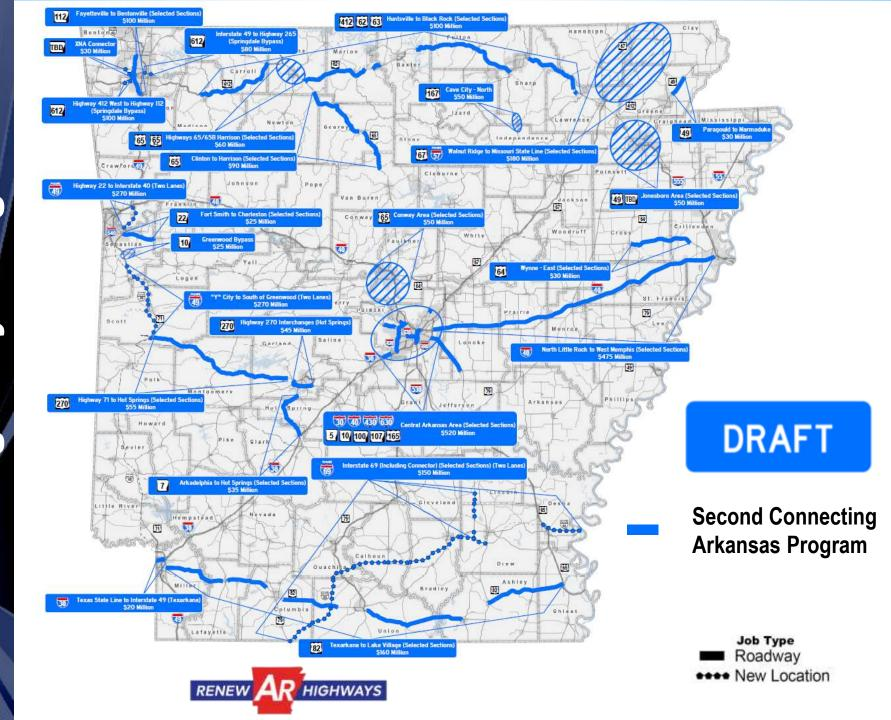
#### **Second Connecting Arkansas Program - Draft**

Route	Termini	Average Daily Traffic	Amount (x \$1 Million)
Future I-49	State Highway 22 to Interstate 40 (Two Lanes)	5,000 – 10,000	\$270
Future I-49	"Y" City to South of Greenwood (Two Lanes)	3,000	\$270
Future I-69	Interstate 69 (Including Connector) (Selected Sections) (Two Lanes)	3,000 – 15,000	\$150
Hwy. 7	Arkadelphia to Hot Springs (Selected Sections)	5,400 – 6,300	\$ 35
Hwys. 62, 63 & 412	Huntsville to Black Rock (Selected Sections)	3,500 – 11,000	\$100
Hwy. 64	Wynne – East (Selected Sections)	5,000	\$ 30
Hwy. 65	Clinton to Harrison (Selected Sections)	5,600 – 7,500	\$ 90
Hwy. 67 (Future I-57)	Walnut Ridge to Missouri State Line (Selected Sections)	3,300 – 12,000	\$180
Hwy. 82	Texarkana to Lake Village (Selected Sections)	1,600 – 5,200	\$160
Hwy. 270	U.S. Highway 71 to Hot Springs (Selected Sections)	1,100 – 4,900	\$ 55
Hwy. 612	U.S. Highway 412 West to State Highway 112 (Springdale Bypass)	5,000	\$100
Hwy. 612	Interstate 49 to State Highway 265 (Springdale Bypass)	5,000 – 10,000	\$ 80
TBD	XNA Airport Connector	3,500	\$ 30







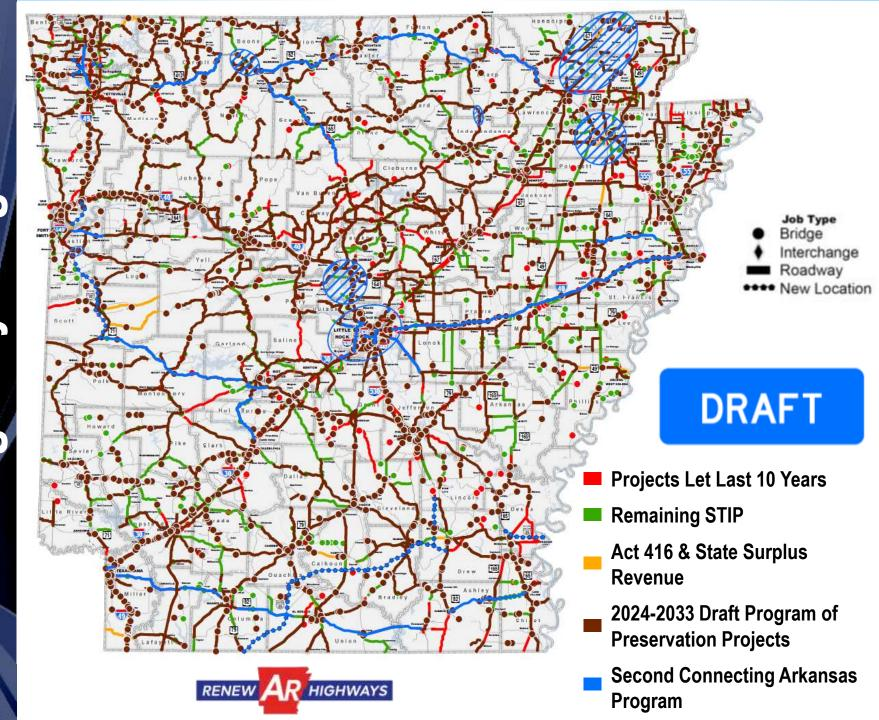




## **New Highway Program**

# Potential Projects CAP-2

- Congestion Relief \$ 1.45 Billion
- Capital Improvements \$ 1.55 Billion
- Local Congestion Relief & Partnering \$ 0.50 Billion
- ROW Acquisition & Utility Relocation \$ 0.10 Billion
  - 20-Year Total \$ 3.60 Billion



# **New Highway Program**

## Long-Term Revenue Available

10-Year Program

\$ 7.4 Billion

20-year Program

\$14.8 Billion





#### 2023 vs. 2024 if Vote Fails

### **Turnback to Cities**

2023 - \$156 million

2024 - \$113 million

**Nearly a 30% Reduction** 



### **Turnback to Counties**

2023 - \$156 million

2024 - \$113 million

**Nearly a 30% Reduction** 

# Realities of the Highway Funding Plan



#### **Impact of Success**

System Preservation 76% of Revenue

Capital and Congestion Relief Projects 24% of Revenue

#### **Impact of Failure**

30% Revenue Reduction for Cities / Counties

Managing the Decline of the System

# **Arkansans Need to Decide How to Fund**



