

Rotman Career Services

Employment and Salary Report

2020-2021

Contents

Director's Message	3
Full-Time MBA Employment	4-5
Full-Time MBA Internships	6-7
Master of Financial Risk Management (MFRM) Employment	8
Master of Financial Risk Management (MFRM) Projects	9
Master of Management Analytics (MMA) Employment	10
Master of Management Analytics (MMA) Practicums	11
Corporate Partnership Opportunities	12
Companies Hiring at Rotman	13-15
Connect with Rotman Career Services	16-17



Lyla Korhani

Director, Career Services Rotman School of Management

Director's Message

It gives me great pleasure to introduce the Rotman School's **Employment and Salary Report** for 2020-2021. Whether you're a young professional considering a Rotman degree program or a corporate recruiter looking to connect with our talented students and graduates, we hope you will find this report informative and useful.

What a year it's been! While none of us could imagine we would work remotely so long, we have pulled together and come out stronger than ever. At the Career Centre, we are proud of efforts to find our students and graduates meaningful work. Our team immediately transitioned to online service delivery, and our career support intensified. Some highlights:

- We launched a **Hire a Student LinkedIn Campaign** highlighting our 2020 graduates across all programs.
- We delivered many industry events such as alumni coffee chats, lunch and learns and industry roundtables.
- We **expanded our job leads** beyond traditional career paths and shifted focus on emerging industries including technology and healthcare.

And the results speak for themselves. We are excited to announce that during this turbulent year, **89% of our Full-Time MBA graduates** secured employment. Our Master of Management Analytics (MMA) graduates achieved 92% employment, and our Master of Financial Risk Management (MFRM) graduates achieved 75% employment.

In the year to come, we will continue to honour our promise to our corporate partners to deliver the talent needed in today's job market and move forward with new and innovative initiatives that will prepare our students for career progression in a wide range of industries.

We encourage you to browse through our **Recruitment Guide** with more details on our 8 graduate level programs and diverse talent pool: **www.rotman.utoronto.ca/recruit**

We look forward to partnering with the next Rotman class and a growing network of employers as our ambitious approach to career services breaks new ground in 2021.

Lyla Korhani Director, Career Services Rotman School of Management

Full-Time MBA Employment

Class of 2020 Profile

20% of employed students who reported salary information received signing bonuses.

Full-Time Employment Salaries (CAD)

Mean Total Salary (inclusive of base, bonus and other compensation)	, \$112,897
Mean Base Salary	\$99,201
Median Base Salary	\$87,000
Salary data based on 78% of employed students v reported salary information.	vho
Mean Signing Bonus	\$20,829
Median Signing Bonus	\$15,345
Signing Bonus Range	\$2,000 - \$87,900

Full-Time MBA Employment Rates

89% of Full-Time MBA students seeking employment were employed by the end of 2020.

72% of Full-Time MBA students seeking employment were employed within three months of graduation.

Full-Time MBA Employment Salaries by Industry (CAD)

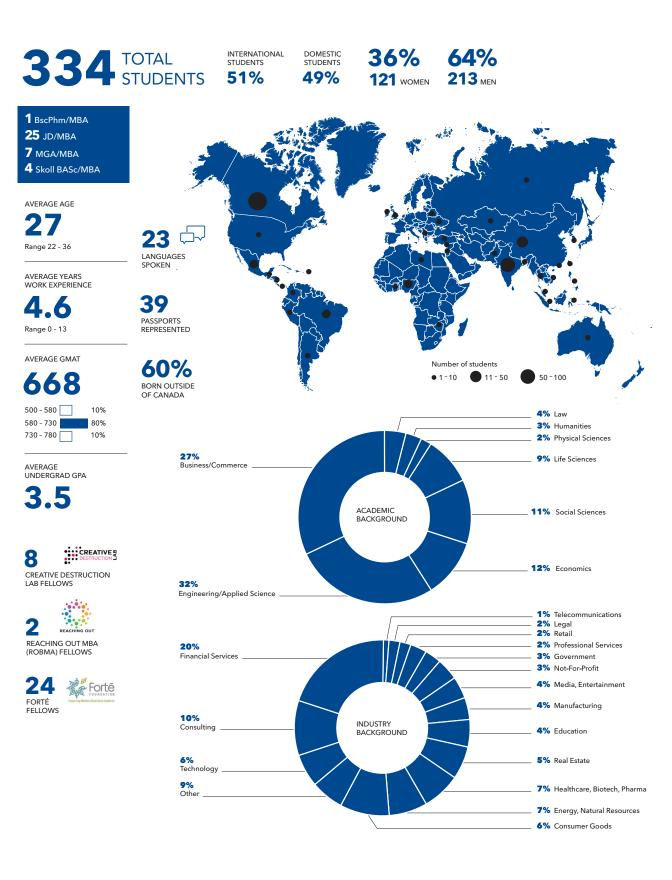
Industry	% of Total Employed	Mean	Median	Range
maustry	% of total Employed	Iviean	Median	Kange
Financial Services	35.2%	\$93,784	\$88,500	\$65,000 - \$200,000
Consulting	16.9%	\$124,556	\$106,000	\$70,000 - \$210,000
Technology	10.1%	\$92,731	\$92,000	\$60,000 - \$140,700
CPG & Retail	8.6%	\$80,105	\$77,500	\$54,600 - \$135,000
Other	7.5%	\$96,182	\$88,500	\$60,000 - \$200,000
Legal Services	6.4%	\$144,092	\$91,385	\$84,400 - \$252,666
Healthcare	5.6%	\$87,455	\$83,000	\$50,000 - \$170,000
Real Estate	3.4%	\$73,143	\$75,000	\$55,000 - \$87,000
Energy & Natural Resources	2.6%	\$91,959	\$95,000	\$75,000 - \$102,000
Entrepreneurship	1.9%	\$87,400	\$87,000	\$70,000 - \$110,000
Manufacturing	1.5%	\$65,000	\$65,000	\$65,000 - \$65,000
Government	0.4%	Not reported	Not reported	Not reported

Full-Time MBA Employment Salaries by Function

Function	% of Total Employed	Mean	Median	Range
Accounting/Finance	31.1%	\$92,872	\$86,000	\$55,000 - \$200,000
Strategy	25.8%	\$111,115	\$95,000	\$50,000 - \$210,000
Marketing/Sales	13.9%	\$84,471	\$83,000	\$60,000 - \$159,131.88
Other	11.2%	\$90,577	\$87,000	\$60,000 - \$170,000
General Management	7.9%	\$89,016	\$87,500	\$60,000 - \$120,000
Legal Services	6.0%	\$148,848	\$91,000	\$84,400 - \$252,666
Operations	3.0%	\$100,182	\$95,376	\$65,000 - \$140,700
Business Design	1.1%	\$84,667	\$90,000	\$70,000 - \$94,000

Full-Time MBA Class of 2020 Profile

Class profile data is based on the incoming class of 2020 as of August 2018.



Full-Time MBA Internships Class of 2021 Profile

Full-Time MBA Internship Salaries

Mean Total Monthly Salary (inclusive of base, bonus, and other compensation)	\$5,494
Mean Monthly Salary	\$5,328
Median Monthly Salary	\$4,800
Salary data based on 72% of employed students who reported salary information.	

Internship Employment Rates

96% of Full-Time MBA students seeking an internship completed an internship.

Full-Time MBA Internships And Monthly Salaries by Industry (CAD)

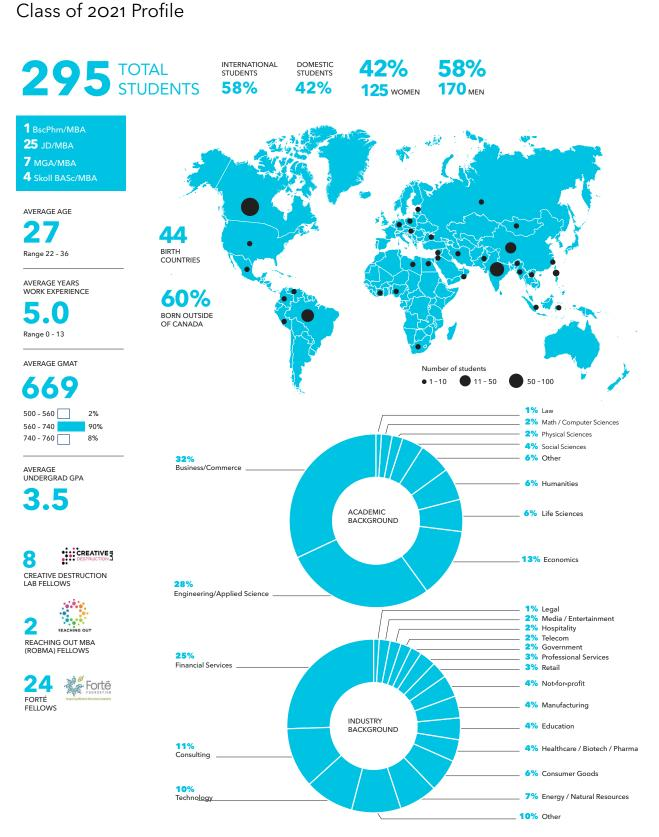
Industry	% of Total Employed	Mean	Median	Range
Financial Services	33.3%	\$5,942	\$5,400	\$3,750 - \$16,543
Consulting	21.4%	\$7,857	\$6,250	\$3,200 - \$15,600
Other	9.1%	\$4,177	\$3,550	\$586 - \$10,000
Technology	8.3%	\$4,314	\$4,400	\$2,400 - \$6,050
CPG & Retail	7.1%	\$4,163	\$3,893	\$2,000 - \$8,486
Healthcare	6.0%	\$3,970	\$4,000	\$2,850 - \$5,000
Entrepreneurship	5.2%	\$4,230	\$3,600	\$3,333 - \$7,040
Government	4.8%	\$2,821	\$2,560	\$2,435 - \$3,333
Real Estate	2.0%	\$3,828	\$3,300	\$3,200 - \$5,600
Energy & Natural Resources	1.6%	\$4,500	\$4,500	\$3,000 - \$6,000
Non-Profit	1.2%	\$2,569	\$2,770	\$2,036 - \$2,900

Full-Time MBA Internships And Monthly Salaries by Function (CAD)

Function	% of Total Employed	Mean	Median	Range
Strategy	30.2%	\$6,487	\$5,550	\$2,500 - \$15,600
Financial Roles	27.0%	\$5,994	\$5,208	\$586 - \$16,543
Other	17.9%	\$4,311	\$3,750	\$2,400 - \$10,000
Marketing	16.3%	\$3,997	\$4,000	\$2,000 - \$7,040
General Management	4.4%	\$3,682	\$4,050	\$2,036 - \$4,500
Business Design	3.2%	\$5,437	\$5,850	\$2,435 - \$8,486
Operations	0.8%	\$4,783	\$4,783	\$4,166 - \$5,400
Technology	0.4%	\$2,940	\$2,940	\$2,940 - \$2,940

Full-Time MBA

Class profile data is based on the incoming class of 2021 as of August 2019.



Master of Financial Risk Management (MFRM)

Class of 2020 Profile

MFRM Employment Salaries (CAD)

Mean Total Salary (inclusive of base, bonus, and other compensation)	\$77,461
Mean Base Salary	\$74,464
Median Base Salary	\$72,000
Salary Range	\$50,000 - \$99,000

Salary data based on 39% of employed students who reported salary information.

MFRM Employment Rates

MFRM Employment by Industry

Finance

Consulting

Insurance

Fintech

Fashion

% of Total Employed

63.9%

27.8%

2.8%

2.8%

2.8%



STUDENTS

57% 43% WOMEN MEN

AVERAGE AGE Δ

AVERAGE UNDERGRAD GPA

AVERAGE GMAT / GRE

2 Not required for admission.

Average based on scores from 20% of admitted class.

% WITH PROFESSIONAL

% WITH WORK EXPERIENCE

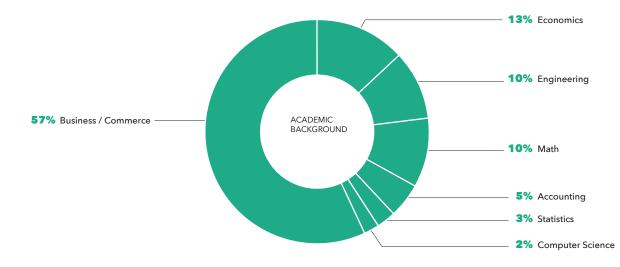
38%



•

COUNTRIES REPRESENTED

- Canada Mexico
 - China • Pakistan •
- Colombia Saudi Arabia • Germany Syria ٠
- India ٠
- Tunisia • Lebanon Yemen



Master of Financial Risk Management (MFRM)

Projects 2020

The applied **Risk Management Project** is a chance for employers to engage students in a real-life business topic that is relevant and of interest to financial institutions.

During the nine-week project, which takes place halfway through the program (January -March), students will work alongside practicing risk management professionals.

Below is a list of MFRM project sponsors for 2020.

Project Sponsors

- Bank of Canada
- Bank of Montreal
- Canada Life
- Capital Methods CIBC
- CPPIB
- CPQi Canada Ltd
- EY
- KPMG
- Manulife
- National Bank
- Ontario Financing Authority
- Office of the Superintendent for Financial Institutions
- **Ontario Securities Commission**
- Ontario Teachers' Pension Plan
- OPTrust
- PwC
- Royal Bank ScotiaBank
- Sunlife
- TD Bank/TD Securities

MFRM 2019-2020 Projects

Industry	% of Total Placed
Financial Services	40%
Consulting	17%
Government	13%
Investment Management	10%
Fintech	10%
Financial Services and Insurance	10%



Some employers choose to provide compensation to their student teams. You can visit the MFRM program to learn more about the program.

10%

Master of Management Analytics (MMA)

Class of 2020 Profile

MMA Employment Salaries (CAD)

Mean Total Salary (inclusive of base, bonus, and other compensation)	\$79,226
Mean Base Salary	\$75,709
Median Base Salary	\$75,000
Salary Range	\$48,750 - \$115,622

Salary data based on 70% of employed students who reported salary information.

> TOTAL STUDENTS

WOMEN

Range 1 – 4

Brazil
Canada
China
India
Pakistan

Sri LankaTurkeyUnited States

% **51%**

% WITH WORK EXPERIENCE

COUNTRIES REPRESENTED

AVERAGE AGE

Range 21 – 27

AVERAGE UNDERGRAD GPA

3.6

AVERAGE GMAT / GRE

Not required for admission. Average based on scores from 14% of admitted class.

ACADEMIC BACKGROUND

- Accounting and Financial Modeling
- Chemical Engineering
- Computer Science
- Economics
- Electronics Engineering
- Finance
- Financial Math
- Financial Analysis and Risk Management
- Genetics
- Industrial Engineering
- Information Systems Management
- Marketing Management
- Math
- Mechanical Engineering
- Operations Management
- Physics
- Politics and philosophy
- Software engineering
- Statistics, Chemistry

MMA Employment Rates

92% of MMA students seeking employment were employed within six months of graduation.

77% of MMA students seeking employment were employed within three months of graduation.

MMA Employment by Industry

	% of Total Employed
Technology	26.6%
Finance	20.9%
Consulting	16.3%
Retail	14.0%
Healthcare	4.7%
Automotive	2.3%
Banking	2.3%
Hospitality	2.3%
HVAC	2.3%
Real Estate	2.3%
Steel	2.3%
Telecom	2.3%
Utilities	2.3%

Master of Management Analytics (MMA)

Practicums 2020

The practicum is a critical component of the **Masters of Management Analytics** program, which runs for the 11-month duration of the program (September – July) and allows students to engage with a real-world business problem.

Student teams will apply model and data-based decision making to an organizational challenge to create an effective managerial and analytical solution to provide value to their Practicum Hosts businesses.

Practicum Hosts

MMA 2019-2020 Practicums

 BMO • Canadian Tire **Financial Services** Bell 33% CIBC Technology 13% DealerFX HSBC Government/Non-Profit 13% MaRS North York General Consumer Packaged Goods 13% Sun Life • TD Retail 7% Teranet Unilever Telecommunications 7% York Healthcare 7% Insurance 7% 7% Insurance PRACTICUM HOSTS Healthcare % 33% **Financial Services** 7% Telecommunications PRACTICUM 7% Retail HOSTS 13% Consumer Packaged 13% Technology Goods If your organization is interested in 13% sponsoring MMA practicums, please Government / Not-For-Profit contact our Career Services team at career.services@rotman.utoronto.ca Some employers choose to provide

Some employers choose to provide compensation to their student teams. You can <u>visit the MMA program</u> to learn more about the program.

Corporate Partnership Opportunities

Engage With Rotman Students

Our corporate partners play an integral role in the Rotman student experience and we are always seeking new and innovative ways to engage employers in our program activities. We work collaboratively with our corporate partners to develop recruitment strategies and identify opportunities that align with company hiring needs.



Industry Panels

Held from October through March these events highlight specific sectors or functional expertise to MBA/Master candidates. A great way to build your campus brand and presence at Rotman.



Coffee Chats/Office Hours

Meet with Rotman students on campus or online for quick one-onone or small group sessions. Office hours provide employers with an opportunity to offer advice about interviews and job search strategies, review students' resumés or address general questions about their companies and/or industries.



Information Sessions (On-campus, Off-site and Virtual)

Host an information session to introduce students to your firm's culture, work and people. We offer a range of venues suitable for large or small events. AV, video conferencing, and event catering options are also available to suit your needs.



Career Services & Student-Led Industry Club Events

We have many student organizations that you can connect with to assist you in building awareness of your upcoming recruiting activities. These student organizations also host a variety of recruiting and educational events throughout the year.



MFRM Projects and MMA Practicum Public Presentations

Students present a summary of their projects and practicums to their sponsors and hosts, employers, alumni, staff and faculty. This is an opportunity for members of the corporate community to access our talent pool in the MMA and MFRM programs where students showcase their skills developed in the program and during their project and practicum.

Employer Perspective

"Tridel is dedicated to being the leader in the development industry and this includes developing its future leaders. We have been very happy with the caliber of student talent and Rotman. Their combination of professional and academic experiences has enabled them to successfully join our team and provide meaningful contributions."

Director, Project Feasibility, Tridel

Recruitment at Rotman

Companies hiring from Rotman in 2020

#

104 Corp 4Refuel 5&Vine

A

A.T. Kearney (Greater China) A.T. Kearney (Canada) Abbott Abersoft Able Innovations Acceleprise Accenture ACM Advisors Actis Private Equity Ada Support Adastra Adecco Canada Affinity Group Al Vali Alberta Investment Management Corporation (AIMCo) Algonquin Power & Utilities Alibaba Group AlixPartners, LLP Allied Millennial Partners, LLC Alpine Graphics AltaCorp Capital Altree Developments Amatotes Amazon Amcor Amplitude Venture Capital Anaergia AOMS Technologies Aphria Apotex Appficiency AppSpring Technologies ArcelorMittal Dofasco Arterra Wines Canada Asian Development Bank (ADB) Asilimia AstraZeneca International Atrium Mortgage Investment Corporation Auth0 AutoLeap Avasta Incorporated

B

Babylon Health Bain & Company Bank of Canada BARCLAYS BasicGov Bayer Bayesian Group **Baylis Medical** BCI **BDC Venture Capital BDC Advisory Services** Behavioural Économics in Action at Rotman (BEAR) Bell BenchMarx.io BenchSci BentallGreenOak Best Buy Canada BetterVet BicDroid BioSteel Sports Drink and Sports Nutrition Company

BlackBerry

Bloom Burton Securities BluEarth Renewables **BMO** Financial Group Bonnefire Cannabis Borden Ladner Gervais LLP Boren, Osher & Luftman LLP Borrowell Boston Consulting Group (Canada) Bresler PR Consulting Bridgeable BridgeMe Brighton Group - Health Industry Solutions British Columbia Investment Management Corporation Brompton Funds Brookfield Asset Management Brookfield Infrastructure Group Brookfield Institute for Innovation + Entrepreneurship Browze Building Up Burgundy Asset Management Business Design Initiative **BuyProperly**

С

Cadillac Fairview Calligo Canaccede Financial Group Canaccord Genuity Corp. Canada Development Investment Corporation Canada Post Canadian Coalition for Good Governance (CCGG) Canadian Tire Carmel Cannabis Castodia CBRE Global Workplace Solutions Central 1 CentreCourt Developments Inc. Ceridian CGI Inc. Charles River Associates Charoen Pokphand Group Children's Aid Society of Toronto China Mobile Chinese Cultural Centre of Greater Toronto ChipCare Corporation Choice Properties REIT Church & Dwight Co. CIBC Capital Markets Cigna Cinchy Cineplex Entertainment LP Citco CITCO CANADA INC Citi Global Markets - Asia Pacific City Storage Systems Clairvest Group Clariti ClearBlue Markets Clutch CMLS Financial CN Rail Coinsquare Colgate-Palmolive Asia Pacific Limited Columbia Pacific Capital Partners Compass Digital App Comwave Constellation Software Convergence Blended Finance Corecentra + NGOrganize

Cormark Securities Corporate Immigration Law Firm CPP Investment Board CPS Capital Cravath, Swaine and Moore LLP Crawford Connect Creative Destruction Lab Creative Destruction Lab - Global Credicorp Credit Suisse Asia-Pacific Crestpoint Real Estate Investments Ltd. Crosslinx Transit Solutions CSI Consulting Curacel Cyclica

D

Daisy Intelligence Dalla Lana School of Public Health Danaher Corporation Dataraction Davies Ward Phillips & Vineberg LLP Day5 Analytics Deloitte Deloitte (Canada) Deloitte- Omnia Al Delphia Demonware Desjardins Capital Markets Desjardins General Insurance Group **Desiardins Securities** Djanta Tech Hub DoorDash DUCA Financial Services Credit Union

E o Ra

eBay Eclipse Technology Solutions Economical Insurance EcoPackers Educational start-up **Eight Capital** Electronic Arts Element Fleet Management Eli Lilly Asia Eli Lilly Canada EllisDon Corporation Embassy REIT EnerCare Energy Monster Enerson ENJINE Entertainment One Ltd. (eOne) Environmental Defense Fund Equitable Bank-Canada's Challenger Bank Ernst & Young LLP (Canada) Evenset Inc. Everest Group Extendicare ExxonMobil

F

Facebook Family Business : Hotel Farber Executive Search Fasken Federal Reserve Bank of San Francisco FedEx Canada feita education Ferrero Fidelity (Canada) Asset Management Fidelity Investments Fidelity Investments Canada ULC Fiera Capital Corporation FirePower Capital FirstBank FIS Forthlane Partners Freed Developments Fresh Squeezed Ideas Freshii **Fusion Analytics**

G

Gartner Gazelle Capital Gemic Gender and The Economy at Rotman General Mills Canada Corporation General Motors of Canada Limited Genesys Capital Georgian Partners Gertex Solutions GIC Merchant Bank GlaxoSmithKline **Glen Dimplex Americas** Global Risk Institute in Financial Services (GRI) Glove Systems Goldman Sachs Good & Well Goodszilla Google Inc. Gowling WLG Grand Challenges Canada Grasshopper Solar Gravwood Great-West Life / London Life / Canada Life Green Court Capital Management Greenhill & Co. GreenSky Capital **Groundswell Projects**

н

HaloHealth Hangzhou Commerce & Tourism Group Financial I& Investment co. Hatch Consulting Havelaar Health Hub Solutions HealthHub Heart and Stroke Foundation Heliolytics HelloFresh Henderson Brewing Company Hewlett Packard Enterprise HEXO Corp High 12 Brands Highland Creek Partners Hilti Hines Home Depot (Canada) HomeEquity Bank Honda Canada HOOPP (Healthcare of Ontario Pension Plan) Hoot Reading HootSuite Horizn HSBC Hudson's Bay Company Hydrostor Hygge Energy

Т

IBM IDC China **IDEA** Fund Partners IDEO iDriveCareer (iDC) HR Consulting Canada IMCO-Investment Management Corporation of Ontario Impact Consulting Group Impakt Imperial Oil (Canada)

Imprint Creations (Juniper) INFOR Financial Group Info-Tech Research Group InGenius Prep Ingram Micro InnerSpace Innofit & Condo Concierge TM. Intact Financial Corporation integrate.ai Intellijoint International Finance Corporation (IFC) Invictus Analytics and Strategy IQVIA

J17 Capital Jefferies Group LLC JLL Johnson & Johnson Johnson & Johnson Family of Companies Johnson & Johnson Family of Companies (Canada) Johnson & Johnson Family of Companies (Consumer Health Canada) Johnson & Johnson Family of Companies (Janssen Canada) Joyride JTE Claims Consultants Juniper

Kaiser Permanente Katalyst Real Estate Kensington Health KeyOps Kinaxis Kingsdale Advisors Kira Systems Knockri KPMG KPMG (Canada)

La Spesa Inc Labatt AB-Inbev Lanterra Developments LATOURNERIE WOLFROM AVOCATS Laurentian Bank Lawlinks Le Groupe Media TFO **LEGO** Ventures Letko, Brosseau & Associates LEVEL5 Strategy Group Libertas Capital Partners Liberty Power Liberty Utilities Canada Corp Loblaw Companies Loblaws LoyaltyOne LUCID Lundin Mining

Mackenzie Investments Manulife Manulife Financial Maple Maple Leaf Foods Maple Leaf Sports & Entertainment (MLSE) MaRS Discovery District MasterCard Mastercard Advisors Mattamy Homes Mavennet Mawer Investment Management Mayo Clinic McDonald's Restaurants of Canada McKinsey & Company Medcan Clinic medea Merchant Broker

Merician Meridian Credit Union Metro Supply Chain Group METSCO Energy Solutions Michael Garron Hospital Microsoft Ministry of Economic Development, Job Creation and Trade modl.ai Momentum Developments Morgan Stanley Morneau Shepell MPA Morrison Park Advisors Munich Re, Canada Murex

N

National Bank Financial Natural Resources Canada Navigator NeedsList Canada Nephron Research LLC Nestle Canada Neurescence New Market Funds Newmont Mining Corporation Next Hydrogen Corp. NextUp Care NeXus Consulting Group Nieuport Aviation Ninepoint Partners LP Normative North American Development Group Northcrest Development Northwood Family Office Nous Group Nova Consulting

O3 Mining Oak Hill Financial Oakley Advisory Office of the Superintendent of Financial Institutions Oh My Yummies OKR Financial Olli Brands OMERS ONEX Corporation OnR (formerly OnResearch Inc.) Ontario Bioscience Innovation Organization Ontario Lottery and Gaming Corporation Ontario Ministry of Economic Development, Employment and Infrastructure Ontario Ministry of Energy Ontario Ministry of Infrastructure Ontario Power Generation Ontario Public Service (Treasury Board Secretariat) Ontario Teachers' Pension Plan OP Trust **Open Capital Advisors** . OpenText Optimity Options For Homes Osborne Executive Search Firm Osler, Hoskin & Harcourt LLP Oxford Properties Group

Pacific Investment Management Company (PIMCO) LLC Paradox Immunotherapeutics Parkland Lifestyle Residences PayBright Peakhill Capital Pentavere PepsiCo Canada Percy Ellis Phenotips Phoenix A.M.D. International

PIMCO Pinterest PMP Conseil Poppy Portland Investment Counsel Power Corporation of Canada Pragma Management Services PricewaterhouseCoopers LLP (Canada) Pricing Solutions Pride Toronto Prince Rupert Port Authority Procter & Gamble **Prodigy Ventures** Prophesee Providence Care Centre **PSP** Investments PwC

Q

Quadrant Economics QuadReal Qualtrics Questrade Quinn & Partners

R

Radical Ventures Radium Radix DLT Rakr RB Canada RBC **RBC** Capital Markets RBC Financial Group Real Food for Real Kids Realstar Management Region of Peel Restaurant Brands International Revay and Associates RIC Centre Right to Play International Riskfuel Rogers Rogers Communications Rotman School of Management

S

Salesforce SALVEO International Development Sanofi Pasteur Santander Bank-Brazil SAP SAS Canada Savormetrics SBQuantum SCI Innovation Centre Scotiabank Searchlight Capital Partners Senso.ai Sesame Financial Group Setter Capital Shawcor Shearman & Sterling LLP Shell Canada Limited Shift Health Shikatani Lacroix Design Shopify Shoppers Drug Mart SickKids Foundation Sidley Austin LLP Sienna Senior Living Signal Hill Equity Partners Silverstone Simplii Financial Simpson Thacher & Bartlett Sinai Health System Sipology by Steeped Tea sixsense strategy group Skin Science Skin Science Dermatology Skyline Capital Partners Skytian Capital Canada

SmartCentres Snap Inc. Sobeys - innovation hub Sobeys Softchoice SOHO Square Solutions Solar Provider Group SpaceRyde Spin Master SS&C Algorithmics SSENSE St Mary's Cement StandÚp Ventures Starbank Group of Companies Starbucks Coffee Company Canada Starhouse.ai Starlight Investments Stifel Canada Stifel GMP/FirstEnergy Stifel Nicolaus Canada Stikeman Elliott LLP Stillwater Capital-M&A Advisors StorageVault Canada Strategy& Stratx STS Capital Partners Sun Life Capital Management Sun Life Financial Sunlife Sunloft LLC SVX Investing for impact Swiss Re Symboticware Symend

Т

Talencity talkAtltive Tangerine Tao Solutions TD TD Asset Management TD Bank Telna Communications Telus **TELUS** Communications **TELUS Health** Ten Thousand Coffees Teranet The Atmospheric Fund The Barrington Group The Butcher Shoppe The Clorox Company The Coca-Cola Company The Craft Guys The Daniels Corporation The Entrepreneurship Hatchery The Estée Lauder Companies The Hershey Company The Home Depot The Hospital for Sick Children The Institute for Gender and the Economy (GATE) The Kraft Heinz Company The North West Company LP The Poirier Group Thrive Health Titan Group TMX Group Top Hat TOP North America ToriML Toronto Finance International Toronto Hydro Toronto Police Service Toronto Research Chemicals Torquest Torys LLP Trader Media Corporation Trexo Robotics Tridel Trinity Communication Services

Trinity Development Group Trinity Point Development Corp. Twitter

U

UBC Centre for Social Innovation & Impact Investing Uber Ubiquity Solar Ubisoft UBS Unilever PLC United Nations Capital Development Fund Unity Health Universal Denim University Health Network University of Essex University of Toronto Asset Management Corporation-UTAM Unplug UofT Hatchery Ureeka CanadaCo Uther Supply

/

Vale Canada Validere Technologies Validus Risk Management Vancity Vector Medical Corporation VendorPM Venture for Africa Veritas Investment Research Corporation VerticalScope Vidvard Vinzan International VISA Canada Visualping Vital Bio Volaris Volaris Group Volta Charging Volta Circle Voyager Products VOYO Brand Management and Consulting

w

Walmart Canada WARC Group Wasserman Media Group Wave HQ WAVO Welbec Properties Wells Fargo Canada Welltower Weston Foods White Pebble Ventures Willful William Osler Health System Wipro Women's Legal Education and Action Fund (LEAF) Wonder Workplace Safety and Insurance Board World Bank Group WSP Canada

Х

XMonetae Capital LLC Xpan


Υ

Yelp

Ζ

Zafin Zelen Zenith Power Zensurance Zippin ZS Associates

Connect with Rotman Career Services



Rotman Career Services is a team of dedicated and experienced career professionals driven by one overarching goal: to support Rotman graduate students in fulfilling their career objectives.

Located in the heart of downtown Toronto, just blocks from Canada's business and financial centre, the Rotman School is ideally positioned to help employers connect with top students.

For more information on our employer engagement opportunities, please contact Career Services.

Rotman Career Services

career.services@rotman.utoronto.ca 416.946.7953 www.rotman.utoronto.ca/Connect/Recruit

Employer Perspective

"Working with the Rotman School of Management has been a pleasure during our recruiting season. The school's advisors as well as the candidates were top tier in all aspects and we genuinely enjoyed the experience. We look forward to our continued partnership."

University Recruiter, Microsoft



How To Interpret Our Statistics

Reporting Standards

Rotman Career Services is a member of the MBA Career Services and Employer Alliance

(MBA CSEA). The MBA CSEA together with GMAC, the organization that administers the GMAT test among other programs, set out guidelines for reporting employment, salary, and other related statistics. These guidelines establish the standards for reporting statistics to rankings as well as the MBA CSEA itself.

Salary Statistics

In addition to looking at the average for salary compensation, it is important to note the median (midpoint) and range since these data points provide a broader view to how the salaries are distributed for the class. A small number of students receiving high salary offers can skew the average up while some that receive lower salary offers can skew the average down. We report in local dollars and foreign salaries are converted at the going exchange rate. Please note that exchange rate conversions are not reflective of the cost of living and wage profiles where the students **are employed**.

Employment Rate

The employment rate is the percentage of students with accepted offers of employment, based on the number of students reporting back and actively looking for work.

Connect With Us On LinkedIn

www.linkedin.com/school/rotman-school-of-managementuniversity-of-toronto

Follow Us On Facebook facebook.com/RotmanSchoolOfManagement

