

ERD ENTITY RELATIONSHIP DIAGRAM

M. Rasti-Barzoki

Website: rasti.iut.ac.ir

92-2



Entity Relationship Diagrams for Data Modelling

 An <u>Entity-Relationship Diagram (ERD)</u> shows how the data that flows in the system is organised and used.



Entity Relationship Diagrams for Data Modelling

- The elements of an ERD are the following:
 - Entity –
 - Attributes -
 - Relationships associations between entities.




Examples



Author

Relationship name: writes



The state of the s


Book

An author writes one or more books A book can be written by one or more authors.



Relationship types and instances

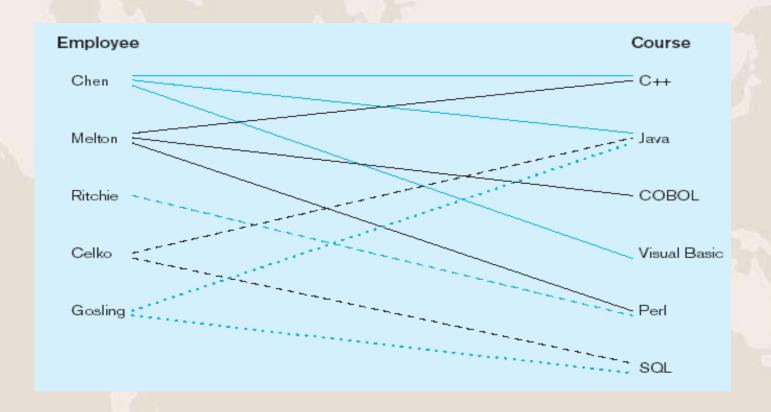
Example





Relationship types and instances

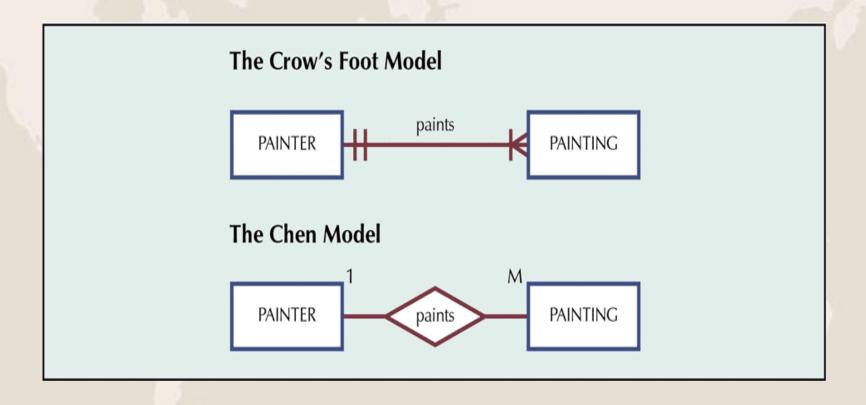
Relationship instances





Relationship types and instances

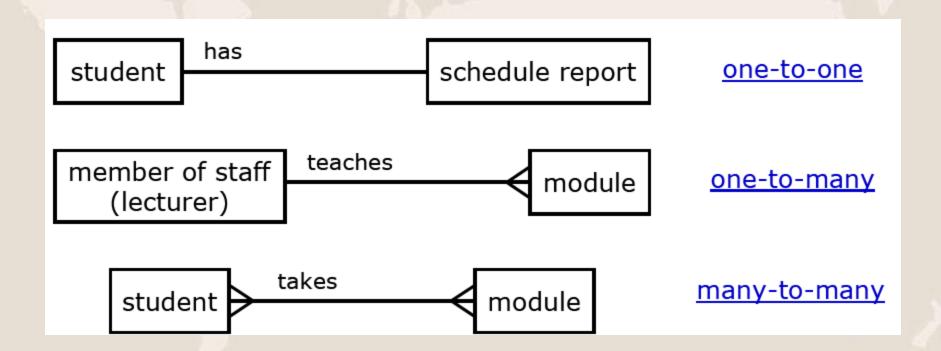
Example





ERD

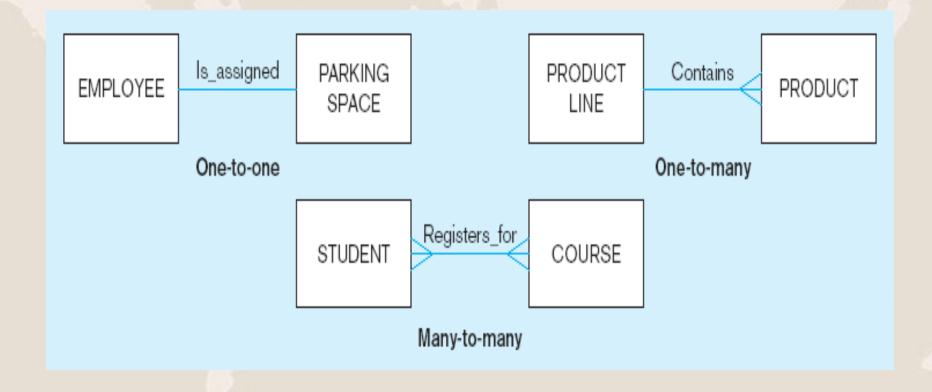
Types of entity relationships and example of their representation:





ERD

Examples

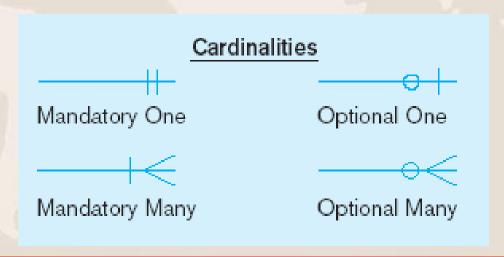




ERD

Cardinalities

- Cardinality The number of instances of entity B that can be associated with each instance of entity A.
 - Minimum Cardinality or Modality The minimum number of instances
 of entity B that may be associated with each instance of entity A.
 - Maximum Cardinality The maximum number of instances of entity B that may be associated with each instance of entity A





Entity Relationship Diagrams for Data Modelling

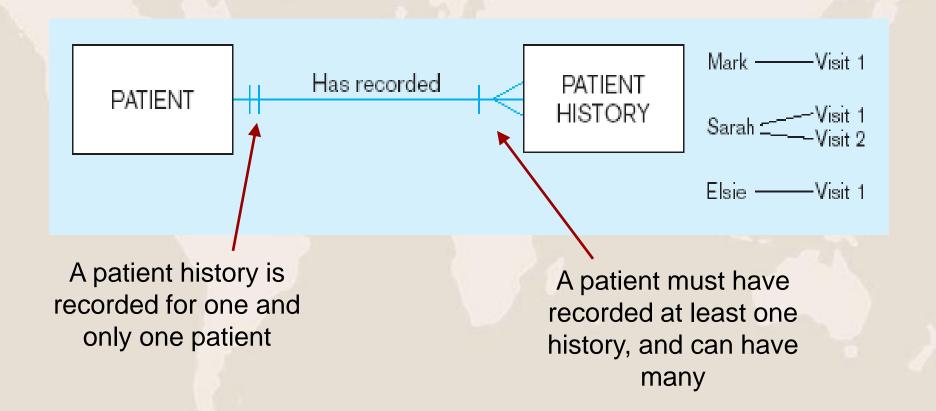
Relationships

- A one-to-one relationship (1:1) exists when the maximum cardinality for each entity in the relationship is 1.
- A one-to-many (1:N) relationship exists when the maximum cardinality on one side is 1 and the maximum on the other side is many.
- A many-to-many (M:N) relationship exists when the maximum on both sides is many.



ERD

Examples

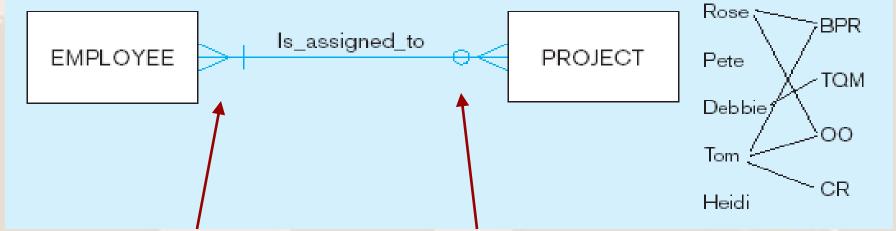




ERD

ERD

Examples



A project must be assigned to at least one employee, and may be assigned to many

An employee can be assigned to any number of projects, or may not be assigned to any at all



Examples

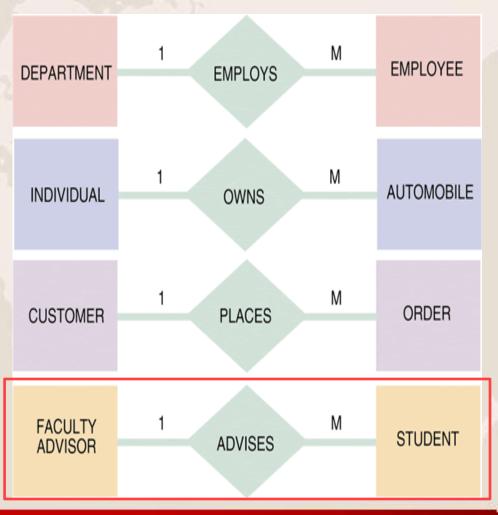
• One-to-one relationship
(1:1): One instance in an
entity (parent) refers to one
and only one instance in the
related entity (child)

| OFFICE MANAGER | 1 | HEADS | 1 | OFFICE |
|------------------------------|---|----------------|---|------------|
| VEHICLE ID NUMBER | 1 | ASSIGNED TO | 1 | VEHICLE |
| SOCIAL SECURITY NUMBER | 1 | ASSIGNED TO | 1 | PERSON |
| DEPARTMENT HEAD | 1 | CHAIRS | 1 | DEPARTMENT |



Examples

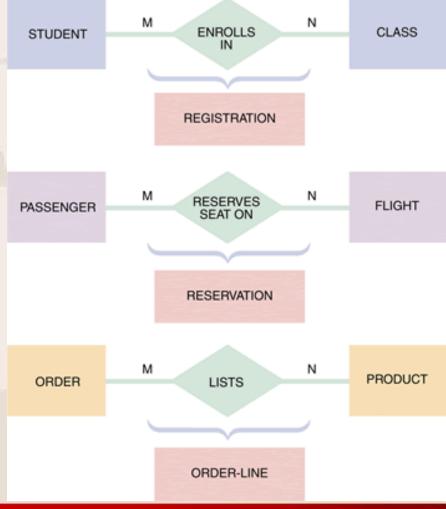
 One-to-many relationship (1:M): One instance in an entity (parent) refers to one or more instances in the related entity (child)





Examples

Many-to-many relationship (M:N): exists when one instance of the first entity (parent) can relate to many instances of the second entity (child), and one instance of the second entity can relate to many instances of the first entity.



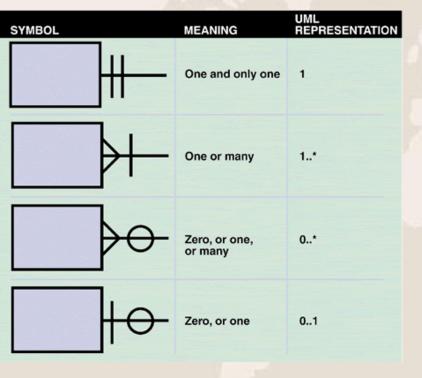


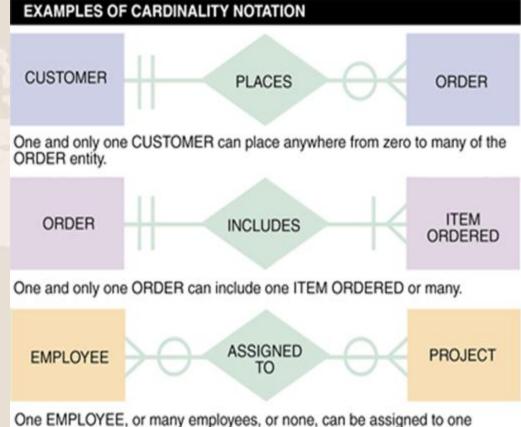
17

Management Information Systems

ERD

Examples





PROJECT, or many projects, or none.

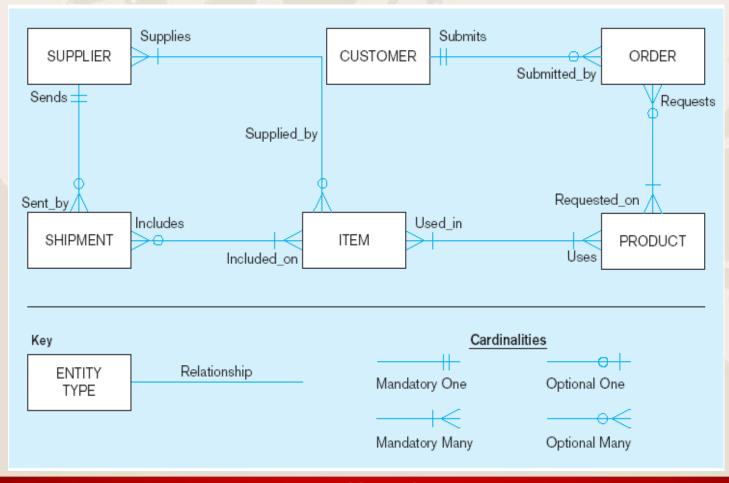


Multiple Relationships





Example





Steps to Construct ERD

- Like constructing DFDs and data dictionaries, the construction of ERDs is an iterative and evolutionary process that requires refinement as a better understanding of the system to be developed is achieved.
 - 1. Identify entities use DFDs to identify multiple instance entities.
 - 2. Add attributes requires detailed analysis and perhaps use of requirements gathering techniques.
 - 3. Assign identifiers or Primary keys Each entity type must have an attribute or set of attributes that distinguishes one instance from other instances of the same type.
 - 4. Foreign Keys The attributes of a foreign key in one entity are the attributes of a primary key in another entity.
 - 5. Identify Relationships –



ERD

ERD

Three Types of Relationships

- One-to-one relationships (1:1)
 - Each store is managed by a single employee and each store manager (employee) only manages a single store.
 - EMPLOYEE (1) manages STORE (1)
- One-to-many relationships (1:M)
 - A painter paints many different paintings, but each one of them is painted by only that painter.
 - PAINTER (1) paints PAINTING (M)
- Many-to-many relationships (M:N)
 - An employee might learn many job skills, and each job skill might be learned by many employees.
 - EMPLOYEE (M) learns SKILL (N)



ERD

Entity Relationship Diagrams for Data Modelling

- **Implement One-to-One Relationships**
 - In a relational database, one-to-one relationships between entities can be implemented by merging the two tables/entities together.
- **Implement One-to-Many Relationships**
 - Place the primary key of the entity that can occur only once as a foreign key in the entity that can occur many times.
- **Implement Many-to-Many Relationships**
 - In a relational database, many-to-many relationships between entities can be implemented by creating a new entity that links the other two entities together. In most cases, the primary key of the new entity consists of the primary keys of the entities that it is relating together.
 - Spit it into two one-to-many relationships!

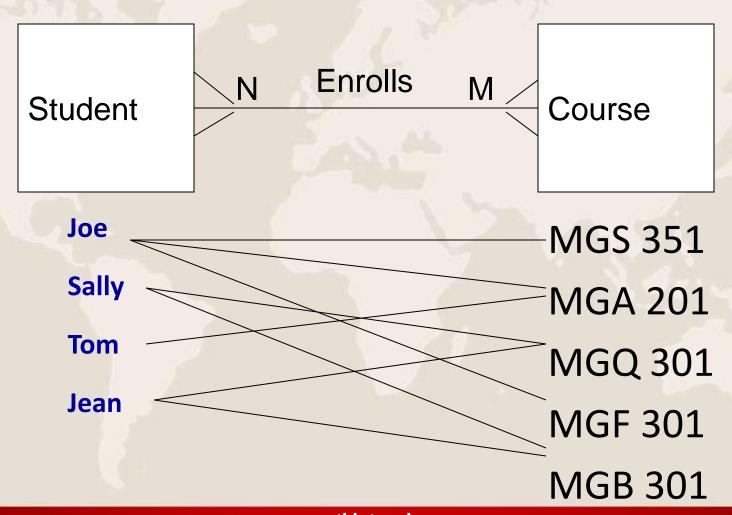


Transforming ERD to Tables - N:M Detailed Steps

- 1. Add intersection table
- 2. Flip relationship lines around so "many" side faces the intersection table
- 3. Add primary keys from original tables as fields in the intersection table
- 4. Assign a name the intersection table
- 5. Add other relevant fields to intersection table if necessary



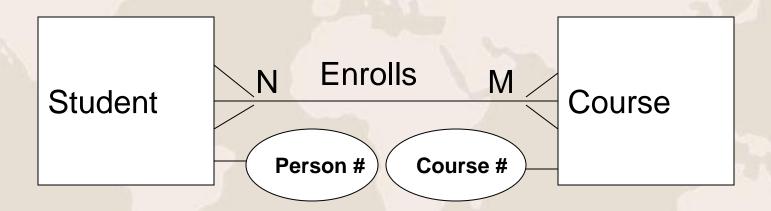
Many-to-Many Relationship (N:M)





Transforming ERD to Tables - N:M (Before)

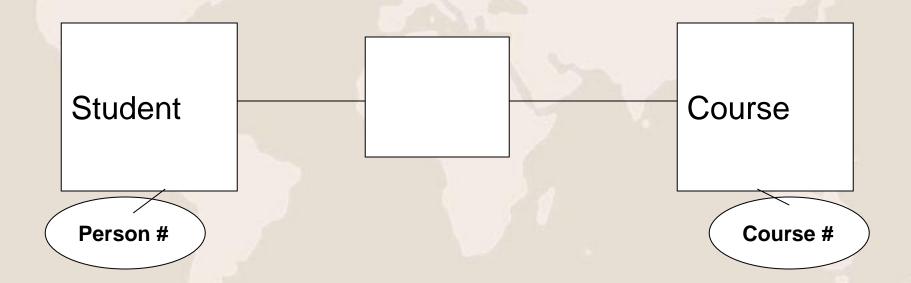
 M:N - Add intersection table which includes primary keys from both tables





Transforming ERD to Tables - N:M (After)

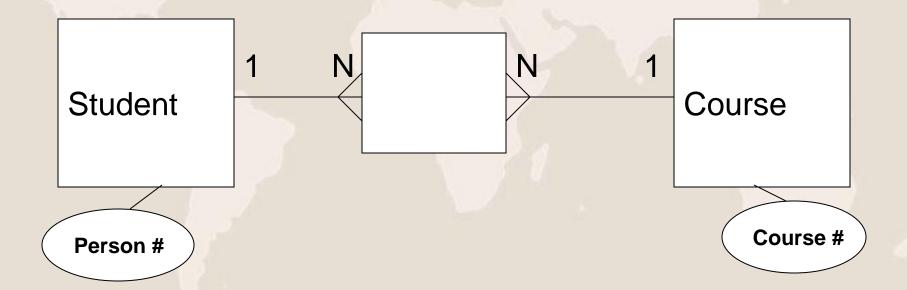
Add intersection table





Transforming ERD to Tables - N:M (After)

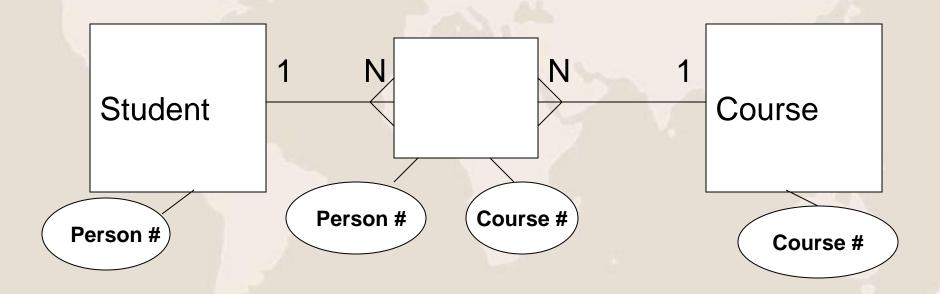
Flip relationship lines around so "many" side faces the intersection table





Transforming ERD to Tables - N:M (After)

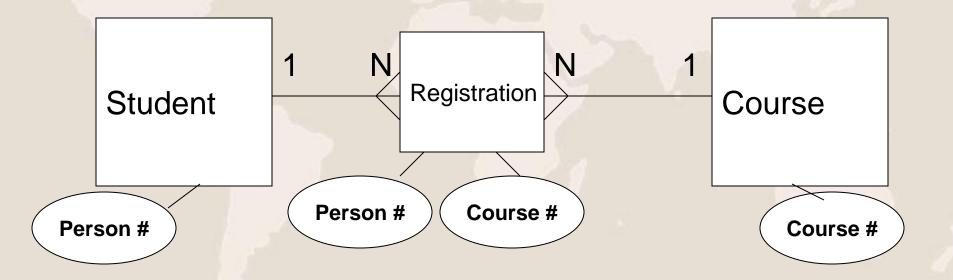
 Add primary keys from original tables as foreign key fields in the intersection table





Transforming ERD to Tables - N:M (After)

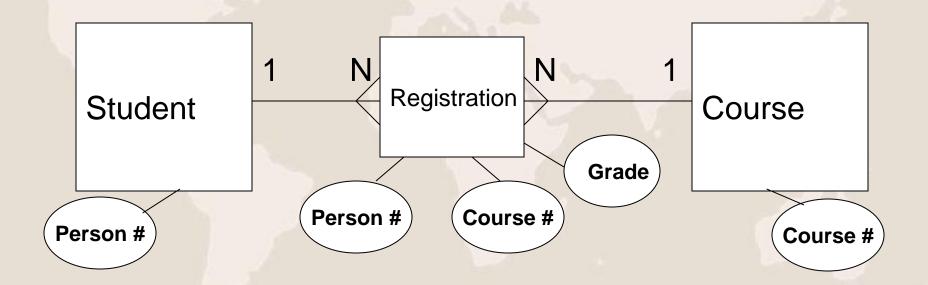
Assign a name the intersection table





Transforming ERD to Tables - N:M (After)

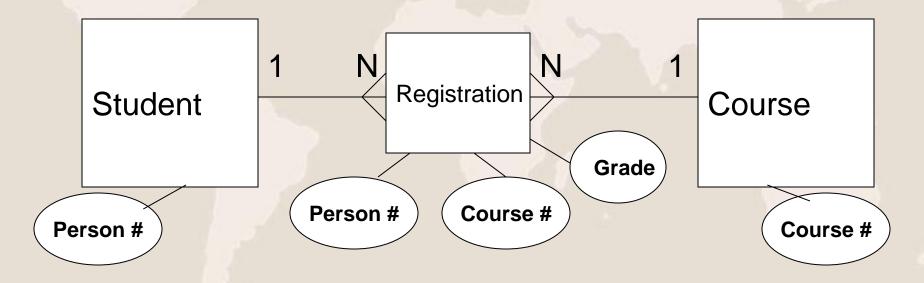
Add other relevant fields to intersection table if necessary





What should be used as Primary Key in the intersection table?

Composite Primary Key or Auto-number





Steps to Construct ERD

- Important guidelines when creating ERDs:
 - Use consistent labels and names
 - Avoid unnecessary attributes
 - Determine cardinality correctly



DFDs and **ERDs**

- DFDs and ERDs are both used to model systems, but they show two very different perspectives on the system.
 - Entities on an ERD often correspond to data stores on a DFD
 - Attributes on an ERD usually correspond to data elements (listed in the data dictionary) that make up the data store and data flows on a DFD
 - Relationships on an ERD do not correspond to processes on a DFD.



References

System Analysis and Design, Sixth Edition.

Authors: Gary B. Shelly, Thomas J. Cashman and Harry J. Rosenblatt

Publisher: SHELLY CASHMAN SEWIES.



امام على عليه السلام:

ووصول المرء الى كل ما يتبغيه من طيب عيشه وامن سربه و رمعة رزقه الجس نيه و رمعة رخلقه

انسان، بابیت خوب و اخلاق خوب، به عام آنچه در جشجوی آن است، از زرگی خوش

وامنیت محطور دزی زیاد، دست می ماید.

غررالمكم، ع 10141

پایان