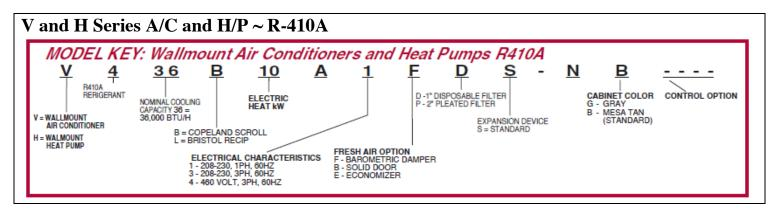

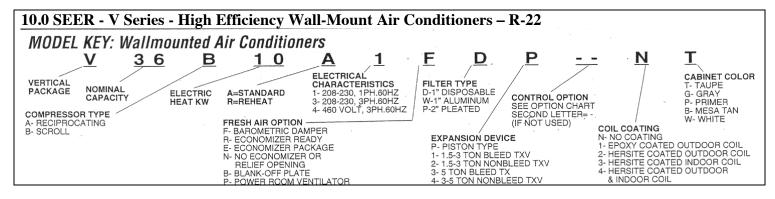
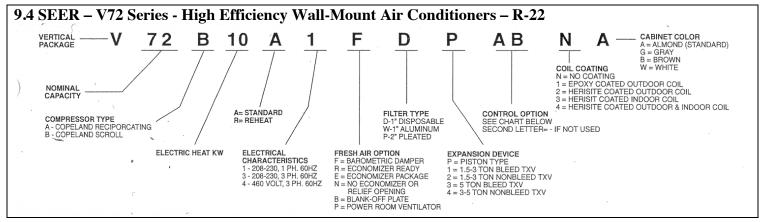
Eubanks

www.nationalcoilcompany.com/eubank.html

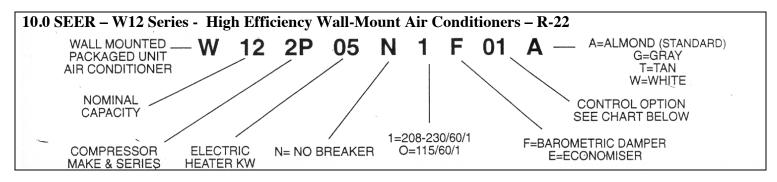


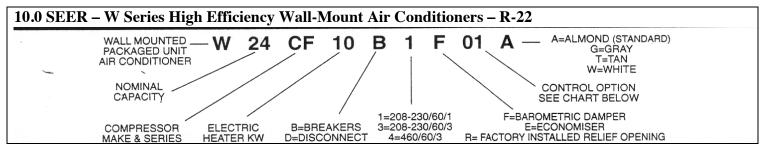


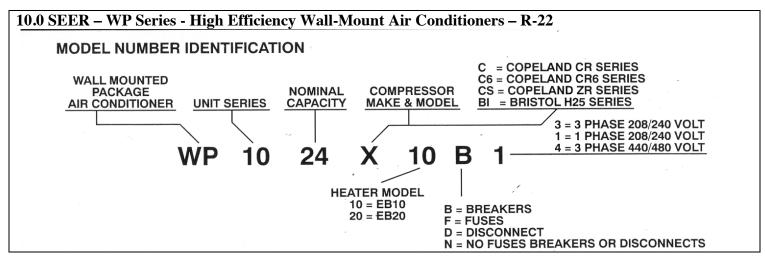


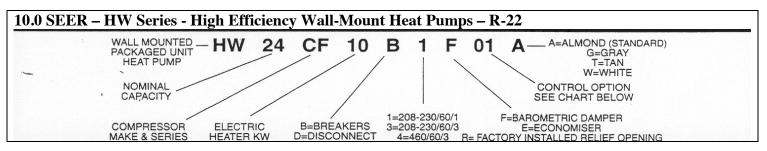


Eubanks

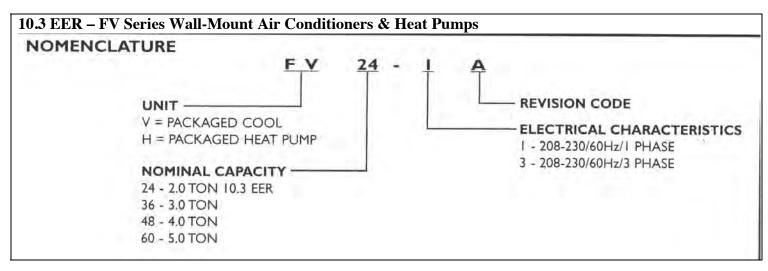


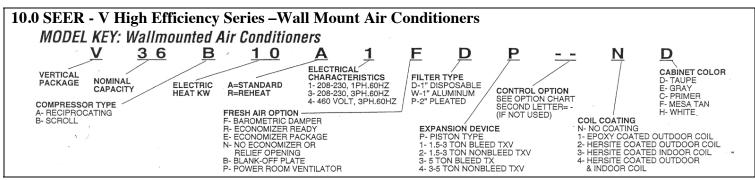




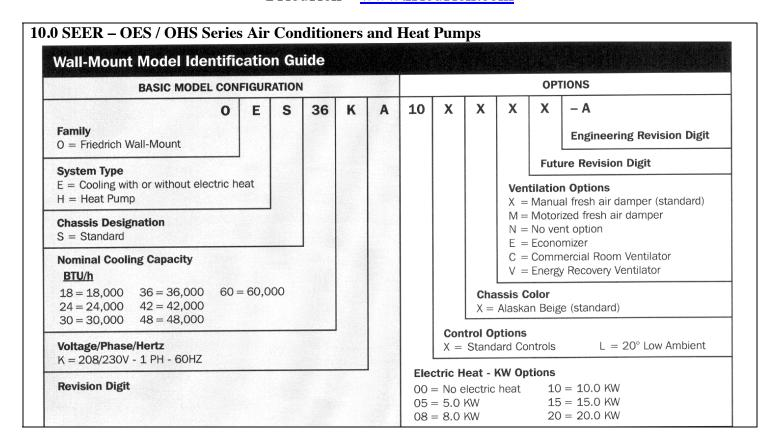


Fedders www.fedders.com



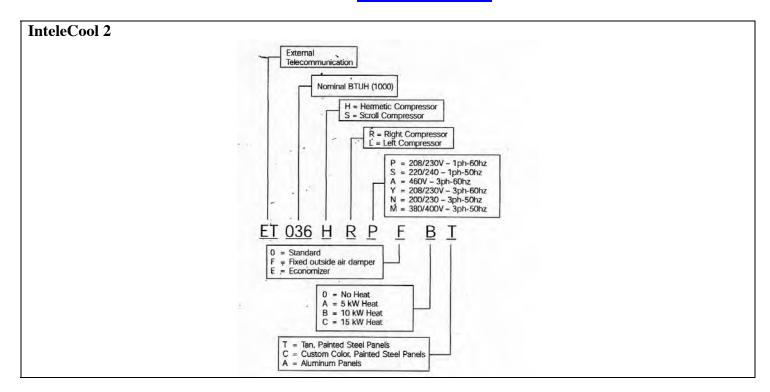


Friedrich www.friedrich.com



Note: 07/2005 have been advised that Friedrich has stopped production Wall-Mount products.

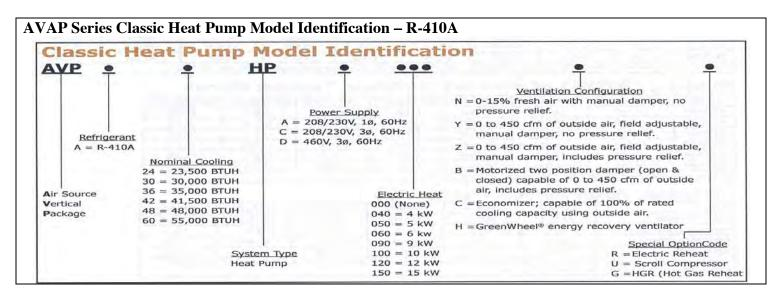
Liebert www.liebert.com

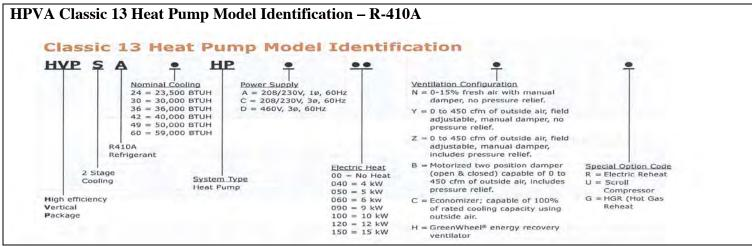


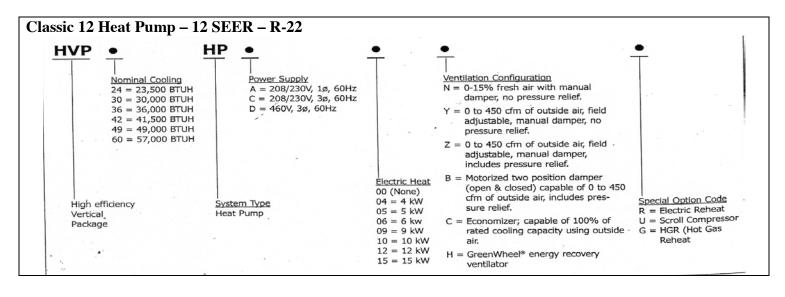
Marvair Nomenclature Layout

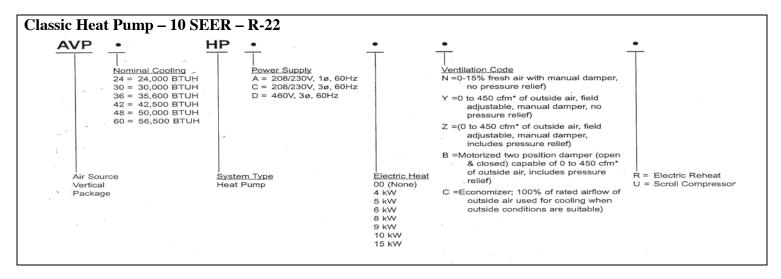
							_						
I	II	III	IV	V	VI	VII	VIII	IX	X	XI	XII	XIII	
I	Heat Exchanger A = Air-to-Air D = Dual Compressor		VIII	Electrical Heat Designator KW @ Rated Voltage 00 = No Electric Heat					XIII	Engineering Series Or Component Designator			
	E = Enviror H = High E W = Water	nmental fficiency		IX	Configura A = SlimPa						Combination two Alpha-I	on of any Numerical	
II	C = Contro D = Counte	erflow Redundent dent			C = ComPac II or Classic II w/economizer C4 = ComPac4 w/economizer H = GreenPac M = ModPac II M3 = ModPac3 N = ComPac I or Classic I					Note:	Date Code is now part of the unit serial number. Jul-02 (Extreme Desert Duty		
III	E = Electric	rce Indoor	e With	x	N3 = ComP P = GreenP S = SlimPa	Pac Plus ac I					(ND) & (CD	•	
	P = Package P = A/C W/PLC R = AC Remote W/PLC U = Unit				D = Dessert Duty Kit (ND)					Number Revision Exhibit	1/01165 9 E006		
IV	Freon Type = R-22 A = R410A C = R407C M = R134a F = High Filtration G = Hot Gas Reheat I = Inverter Circuit K = Coastal Environmental Package L = Opposite Side Compressor P = No Controls							ZXIIBR	2000				
V	Nominal C	ooling Cap	acity			t/Dehumidif	ication (Ele	ctric)					
VI	System Ty AC = Air Co HP = Heat	onditioner			U = Scroll Compressor V = 0 to 37.5% Manual Damper, External, No Pressure Relief (MII Only) W = Water Heat Recovery or Water Heat X = Hot Gas By Pass								
VII	Electrical Rating A = 208/230-1-60 B = 115-1-60				Y = 0 - 450	CFM Manu		, Field Adjus r, Field Adju					
	C = 208/23 D = 460-3-4 E = 380-3-4 F = 220-1-8	60 50 4 wire		ΧI	LA = LAUS HC = High II - PLC								
	M = 200-1- N = 265-1-0 P = 12 VD0 R = 24 VD0 S = 48 VD0	50 50 50 0-1-60 & 20 50 ONLY 60 c	0-1-50	ΧII	1000 = 20 2000 = 20 3000 = 20 4000 = 20 5000 = 20 6000 = 20	GA Gray GA Brown	ss Steel onze	1016 2016 3016 4016 5016 or 50 6016	18	Describes of	4/05/0007		
	W = 220/24	+0-1-00								Received	4/25/2007		


Mavair www.marvair.com

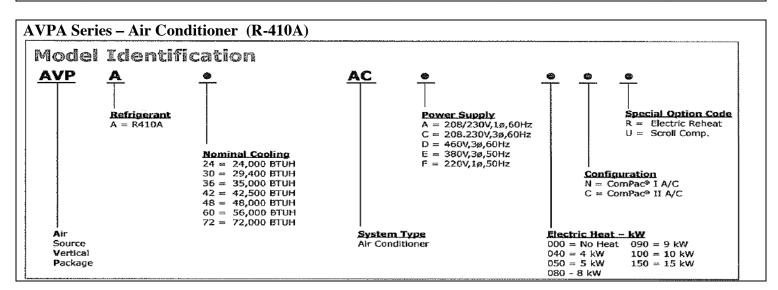








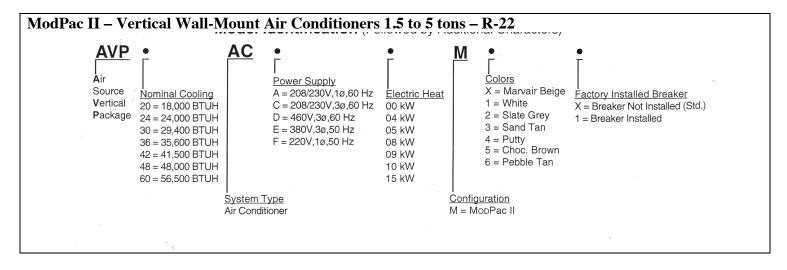





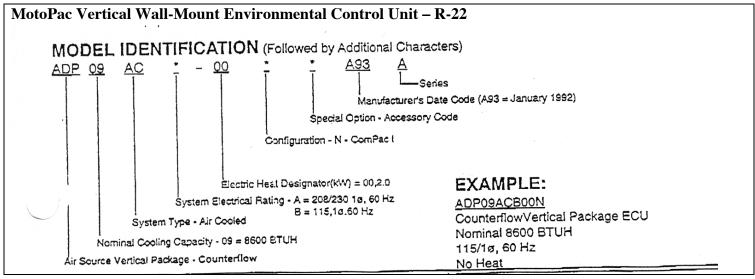


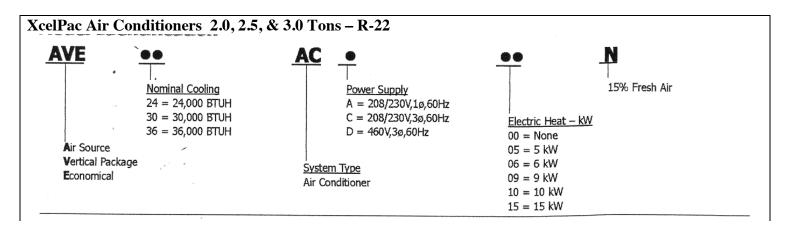


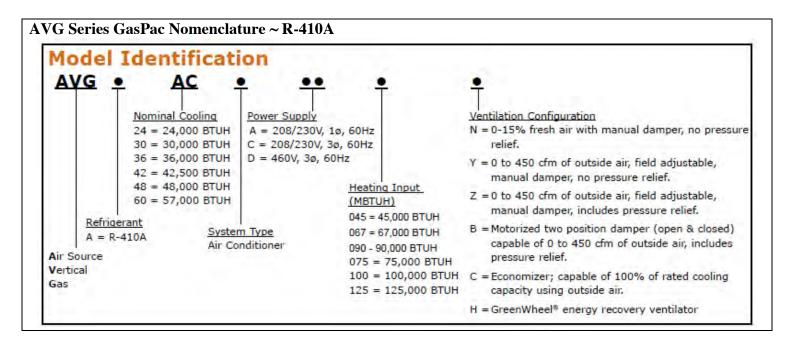





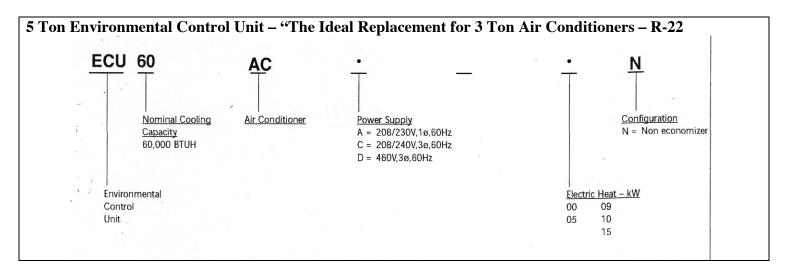


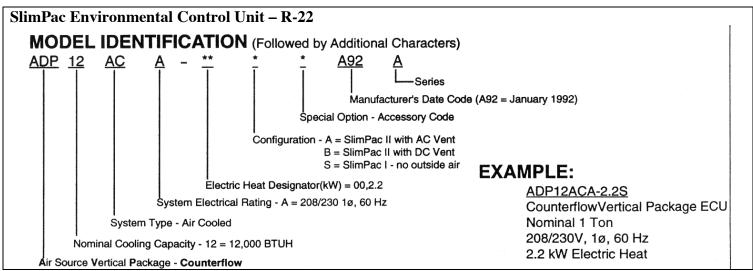











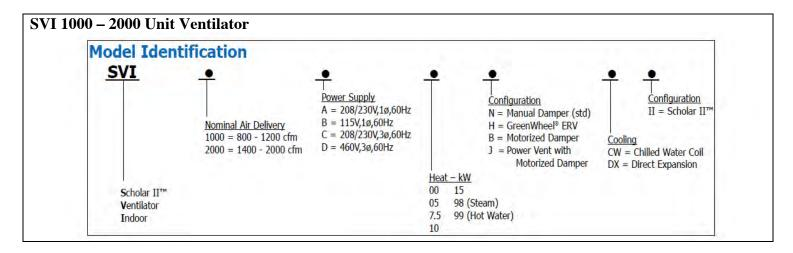


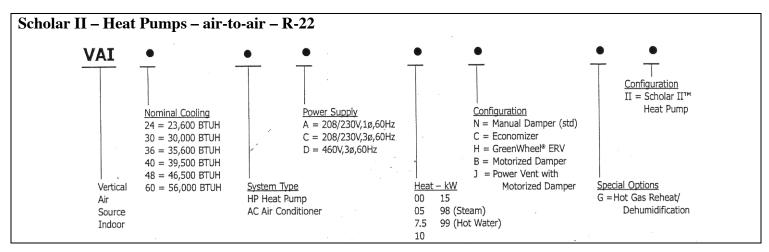





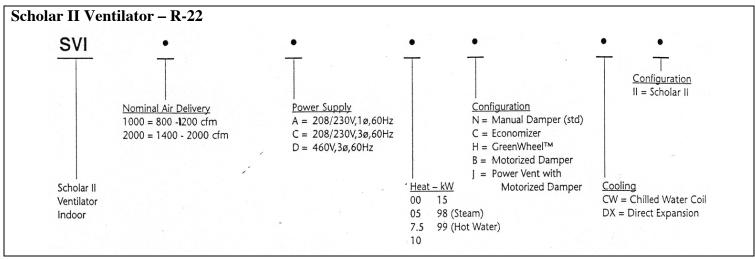


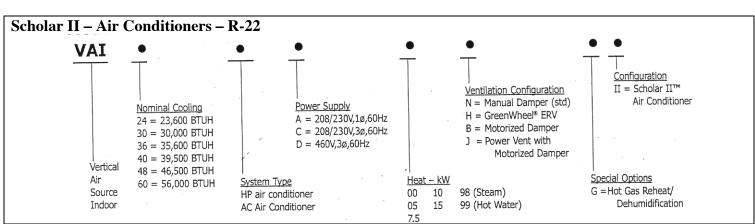







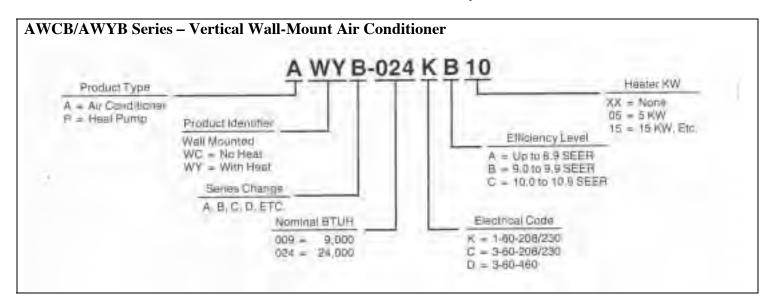


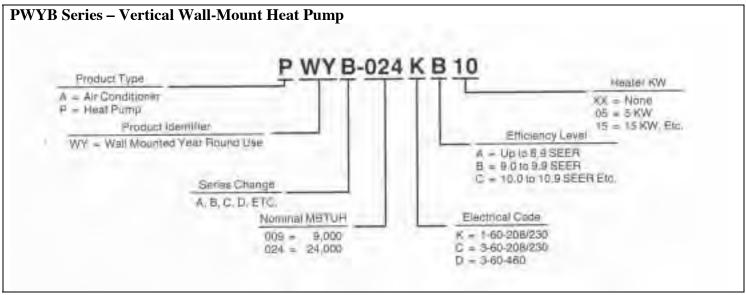







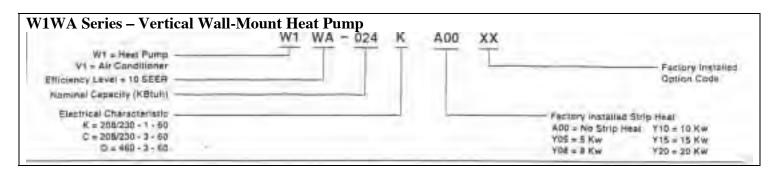
Miller/Intertherm/Nordyne









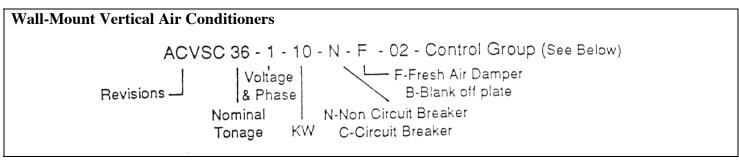
Miller/Intertherm/Nordyne

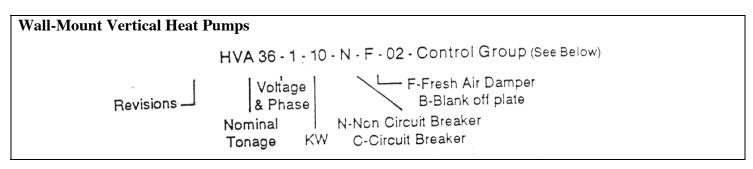


Sun

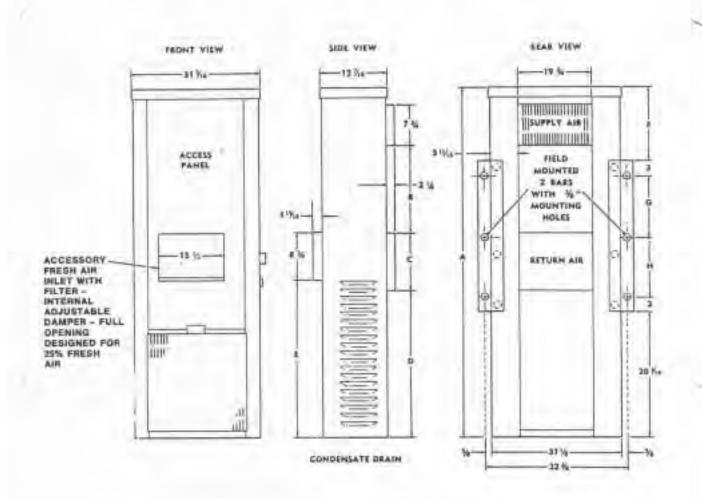








PACKAGED CENTRAL COOLING MODELS UB022K, 030K AND 036K

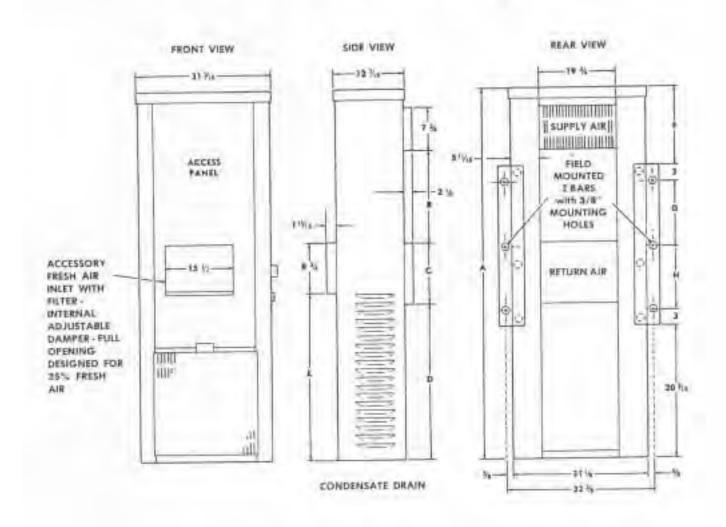


MODELS	A		C	D	E	F	G	H
UB022K	729/10	1994	129/4	30%	36%	18%	14	14
UBDOOK	78%	10	14	42%	41%	10%4	16	18
UBBBBK	78%	10	14	42%	41%	16%=	18	1,0

Westinghouse

HB Series Wall-Mount Heat Pump

PACKAGED CENTRAL HEAT PUMPS MODELS HB018K, HB022K, 030K and 036K



MODELS	A	В	c	D	1	F	G.	H
нво гек	77-5/16	14:374	12-5/56	30-1/2	36-177	10-1/0	14	14
HB022K	72-5716	The second second second	12-5/16		26-1/2	3H-1/8	14	14
HB030K	7B-5/8	10	14			16-7/16	TH	10
HBDD6K	76-5/8	10.	14	42-3/4	41-1/2	16-7/16	3.0	1.5