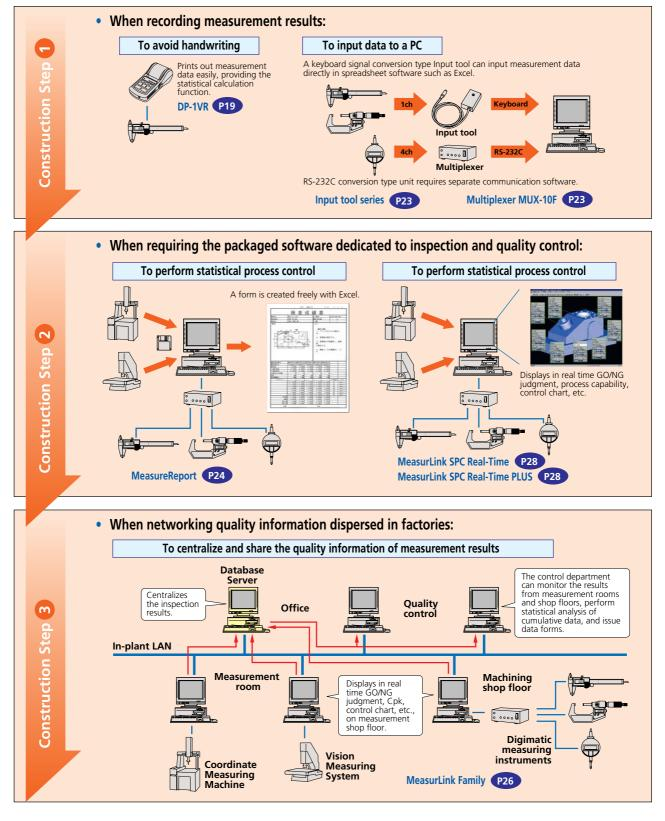
Examples of Measuring System Construction

The following introduces system construction examples in which the measurement results from various Mitutoyo measuring instruments are recorded and integrated as quality information.



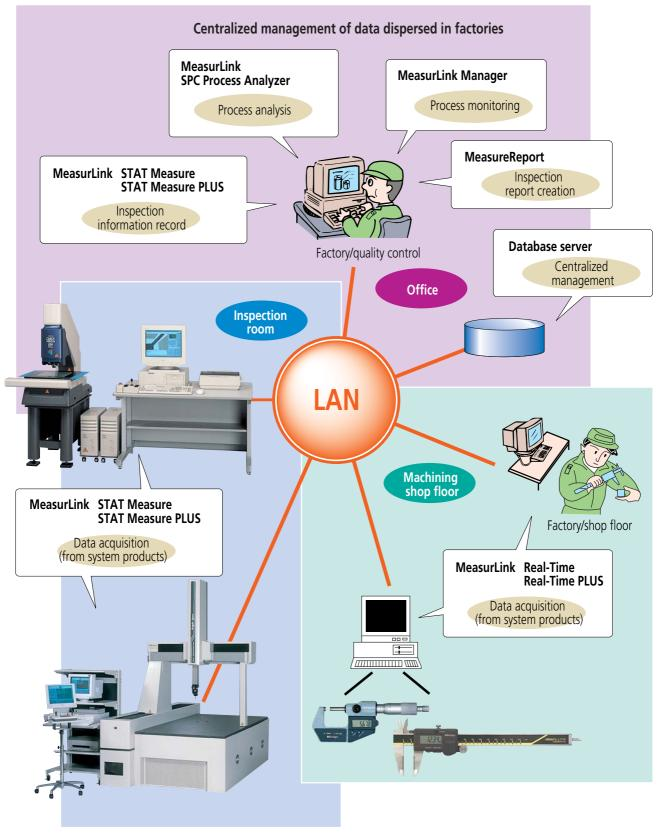
18

Mitutoyo

MeasurLink Family

Measurement Data Network System

Data Centralized Management by Measurement Networking



26

SPC

Mitutoyo

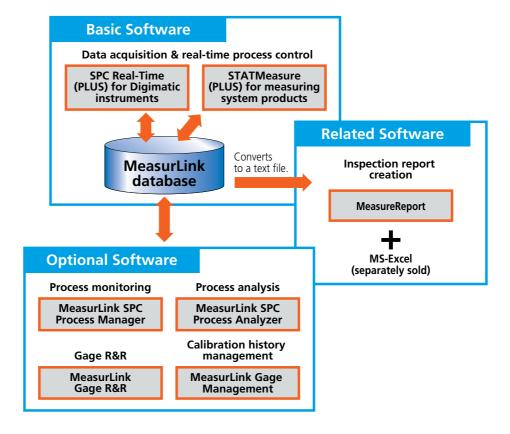
Mitutovo

MeasurLink Package Configuration

The Measurlink Quality Management Software combines real-time data acquisition, on-line SPC analysis, integrated networking, and quality information sharing into a comprehensive solution for your company. The Measurlink family consists of a number of different software modules that allow users to determine the level of depth they want in a quality management system. Starting with a Real-Time package, users can acquire and analyse data in real-time and check variable, attribute and short-run inspection to maximise production and minimise defects. Other Measurlink packages allow for management of the manufacturing process, process analysis, gauge management, gauge repeatability and reproducibility, gauge tracking and statistical analysis.

	Package name
Basic software	MeasurLink SPC Real-Time (PLUS) (for Digimatic instruments)
	MeasurLink STATMeasure (PLUS) (for measuring system products)
Optional software	MeasurLink SPC Process Manager (for process monitoring)
	MeasurLink SPC Process Analyzer (for process analysis)
	MeasurLink Gage R&R (for gage R&R calculation)
	MeasurLink Gage Management (for calibration history management)
Related software	MeasureReport (for inspection report creation)
Natas Databasa asftus	an in an annual the second for a structure second

Note: Database software is separately required for network construction.



MeasurLink SPC Real-Time (PLUS)

Real-time Process Control Program (for Digimatic Instruments)

MeasurLink STATMeasure (PLUS)

Real-time Process Control Program (for Measuring Instrument Products)

• This software performs data acquisition, registration, and realtime statistical processing.

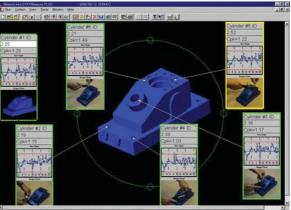
_ 8 × surLink⊕ STATMeasure - [Vie₩ - 1999/11/23 20:10:29] - 🗆 × XBar Chai Range Chart ____× - 🗆 × Date Time 11/23/99 8:13 PM 11/23/99 8:14 PM 11/23/99 8:14 PM 11/23/99 8:14 PM 53400 754800 7472 748930 Next Bolt, Leng Chnl:1 active run COM 🏦 Start 🛛 💋 🍏 📄 🔜 System... 🕵 measur... 🔄 Mitutoy... 🖍 Meas.. 2000 0:16 PM

Recommended Operating Environments

*The specification in parentheses () indicates that of servers.		
OS	Windows95/98/NT4.0/2000	
Database	Sybase SQL Anywhere*	
CPU	Pentium II 266MHz (333MHz)	
Memory	128MB or more	
Hard disk	500MB or more (1GB or more)	
Display	SVGA	
Others	CD-ROM drive, keyboard, mouse**	

* If used in a network, it is necessary to purchase the database license according to the

** If used in a network, the parts comprising the network environments such as LAN card, LAN cables and hub are required.



Ready Next: Mitutoyo Block, Cylinder #1 ID COM1 Chn Visceral and user-friendly measurement screen

Major specifications

Control char	t by indiscrete value	\overline{X} -R, \overline{X} -S, X-Rs, pre-control chart, histogram, dia-chart, run chart, short-run \overline{X} -R, short-run X-Rs
Control chart by discrete value		p, pn, c, u, Pareto diagram
Statistical ca	lculation item	Mean, maximum value, minimum value, percent defective, standard deviation, Cp, Cpk, CR, CPL, CPU, Pp, Ppk, PR, X, Rbar mean±3s/4s/6s, PPM
Alarm function	Check item	Out-of-tolerance, out-of-control limit, luck, trend, vibration trend, various checks based on sigma, others
	Alarm level	Select one from among four levels, (1): none, (2): status bar setting display, (3): beep sound + (2), and (4): pop-up window + (3).
vohindov Velgi VLUS onl gg	Item information data	Part name, item name, measurement value, design value, upper limit value, lower limit value, sub-group No., sample No., revision No., process ID
	Result	Cp, Cpk, Pp, Ppk, standard deviation, \overline{X} , \overline{R} , MAX, MIN
	Chart	Select optionally from various control charts and meter charts, histogram, box whisker, indicator bar, and control indicator light.
Addition of process histo	part history/ bry information	Historical information about operator, machine tool, delivery destination, purchase destination, etc., can be registered and printed. This information can be used for analysis with "ML Analyzer".
Statistics rep	ort	 Report print function that can optionally mix charts and statistical values. Integrated report print based on part in a fixed format.
Security fund	tion	The administrator can set the restrictions on operation range and read/write according to the content of user task.
File input/ou	tput	Input/output of text data
Applicable m	neasuring instrument	 MeasurLink STATMeasure/STATMeasure PLUS compatible instruments (Digimatic measuring instruments and measuring system products) (1) Measuring instruments with Digimatic output (e.g. MUX-10F, IT-007R (2) Measuring instruments with RS-232C output (e.g. linear gage, laser scan micrometer, other companies' counters)* (3) Coordinate measuring machines (MICROPAK5000L, 2900/2, 11000, MCOSMOS) (4) Vision measuring systems (QVPAK 4.2 or newer, QSPAK 4.0 or newer) (5) Contour measuring instruments (FORMPAK1000, ROUNDPAK, SURFPAK) (6) Optical measuring instruments (MICROPAK9, QM-DATA 200) MeasurLink SPC Real-Time/SPC Real-Time PLUS compatible instruments (Digimatic measuring instruments) (1) and (2) above are only applicable. * To connect these instruments, the communication specification must meet certain conditions.




Mitutoyo

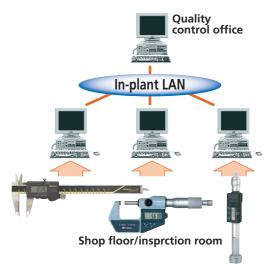
Optional Software

MeasurLink SPC Process Manager

Process Monitoring Program



Displays the list of entire process states to check process in detail.

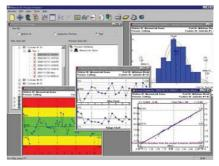


- This program can monitor each inspection process state on the network even in the QC office.
- This program quickly notifies the administrator of a problem that occurs in a process with the alarm function.

MeasurLink SPC Process Analyzer


Process Analysis Program

- This program supports verification of problems through various analyses according to historical information (such as environment, time, machine tool, and operator) about parts and processes using the database in which data has been acquired and accumulated by MeasurLink SPC.
- This program allows differential analysis under a specific condition with the filter function and grasp of long-term trend with the combination function.



MeasurLink Gage R&R

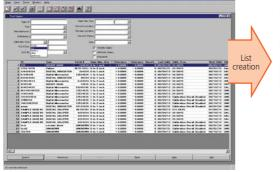
Gage R&R Assessment Program



• This program can perform gage R&R assessment required by QS-9000 in simple operation.

MeasurLink Gage Management

Calibration History Management Program



Powerful search function using an optional item (e.g. next calibration date) as a keyword



•This program allows historical record of each measuring instrument operating states to support proper management of calibrations without omission with the powerful search function.

79