



# **Exelon Utilities Data Analytics Journey**

Presented by **Dean M Hengst** 










**#OSIsoftUC** 

## PI System uses with-in Exelon Utilities

### Intelligent **Substation**

ComEd implemented many microprocessor relay's their into substations to gather better engineering data that will allow for more proactive monitoring and analytics.



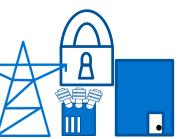
## **Substation** Security

**PECO** and ComEd implemented а program understand when personnel enter into substations via door sensors. This data allows for proactive monitoring and understanding of authorized unauthorized and access into substations.



## Historical Playback / **Capacity Planning**

Across the Exelon Utilities the PI System is used to aid in Capacity Planning and the Historical Playback of storm data. functions are critical to a utility from the sizing of their system to sizing of their electrical network.









# **Background - Business Intelligence Data Analytics**

Exelon Utilities is embarking upon a multi-year Business Intelligence Data Analytics (BIDA) program. This program is inclusive of all Exelon Utilities and data "domains" identified to be in scope. Our business leadership for each domain ensures that we are pursuing use cases to derive the most business value.



The Exelon Utilities Information Technology BIDA team in an effort to support the overall BIDA program and the first project domain (Smart Energy Services) developed a reference architecture of capabilities to be used as a template for future solutions and best practices. The goals of our technology strategy are:

- To pursue a technology vendor and hosting approach to deliver the foundational Data Analytics Platform (DAP) that will be leveraged by the overall Business Intelligence Data Analytics program
- To select a technology vendor that provides a robust and flexible hosting solution for the Data Analytics Platform, and also offers diverse software solutions to address data ingestion, data integration and comprehensive reporting, visualization and data discovery tools.







# Overview of Exelon Business Intelligence Data Analytics Program

Exelon BIDA addresses 60 opportunities to leverage analytics, clustered into 5 functional domains. The underlying Data Analytics Platform exchanges data with multiple sources and will provide flexibility for future users and vendors.



Customer







Business Support

Smart Energy Services

Customer Experience

AMI

Grid (T&D)

Business Support

### **Data Analytics Platform**

#### **Grid Domains**

30 use cases across:

- Reliability & Operations
- Workforce
- System Planning & Asset Management
- Distributed Energy Resources (DER)

#### **Customer Domains**

18 use cases to benefit:

- Customer Satisfaction
- Energy Efficiency
- Demand-Side Management
- Cost-to-Serve, Calls per Customer

#### **Business Support**

Opportunities include:

- Crew Prep & Routing
- Credit & Collections
- Inventory Management
- +more











# First Implementation – Smart Energy Services

#### FIRSTFUEL

#### **Commercial & Industrial Energy Efficiency**

- Implement a new Energy Efficiency behavioral platform for all C&I Customers
- Customer-facing tool to view and manage accounts
- Utility Administrator tool to assist in customer account management

#### **Central Goals**

Web Convergence Energy Savings Load Reduction Customer Insight

# [ComEd and PECO Only] Commercial & Industrial Demand Response

- Implement a new Curtailment/Demand Response platform
  - Automated demand response registrations and load settlement
  - Central location for event management and communications for C&I Customers
     (ComEd only)

#### **Residential Energy Efficiency & Demand Response**

- Enhance the Energy Efficiency behavioral platform for Residential Customers
- Leverage new and enhanced platforms to expand current Data Analytics and introduce new analytic capabilities



#### **Business Reporting and Analytics**

New Data Analytics Platform supports a suite of analytics tools that enable data-driven business decisions

Smart Energy Services Customer Experience AMI Grid (T&D) Business Support











# **Smart Energy Services "By the Numbers"**

6,200 Terabytes



Available Capacity in Data Analytics Platform All Tiers (DAP)

Peak IT Project Team Resources **Data Attributes** from 28 Production Source Systems

Vendor Delivery Partners





**Distinct Steps** in Data Modeling, Mapping and Ingestion Process to Populate the DAP

1,600



New Technologies including Hadoop, Scoop, Impala, OBIEE, Spark, Hive, Big Data SQL, Scala, Oracle R, Big Data Appliances, Oracle Data Integrator and **Oracle Fusion Middleware** 

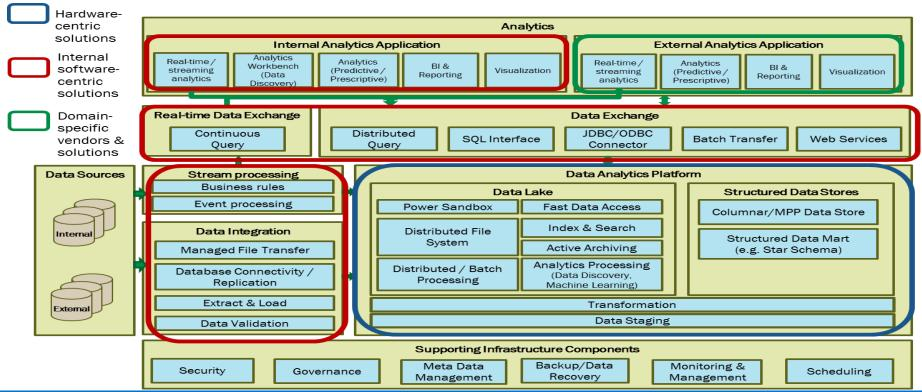






## **Exelon Utilities BIDA Reference Architecture**

The reference architecture is comprised of both hardware and software solutions (referred to as the Data Analytics Platform) to enable the business requirements of current and future domains.





# **Key Benefits of Exelon Utilities Reference Architecture**

- **Data Integration** Layer
- **Data Analytics Platform**
- Data Exchange Layer
- 4 Internal Reporting & **Analytics**
- **External Vendor Analytics Applications**

**USERS CONFERENCE 2017** 

- Enables internal analytics and reporting by Exelon data scientists and provides data exchange for vendor analytics for all operating companies.
- In addition to analytics and reporting, a common internal BIDA architecture enables a standardized integration layer for internal and external data exchanges, applications and external vendor
- De-couples external vendor and internal data and analytics solutions, allowing for flexibility in modifying, adding or changing vendor analytics partners.
- Our BIDA Architecture Roadmap will consolidate data warehouse silos embedded in the individual utilities by delivering a common data repository (i.e. data lake) which is not in scope for external analytics vendors.
- Vendor-provided solutions for external analytics are mostly domain-centric while the internal BIDA architecture will enable cross-domain/cross operating company analysis.
- Data Lake design is extensible allowing for future data stores and use cases not currently identified in the 5 target domains in scope for BIDA.





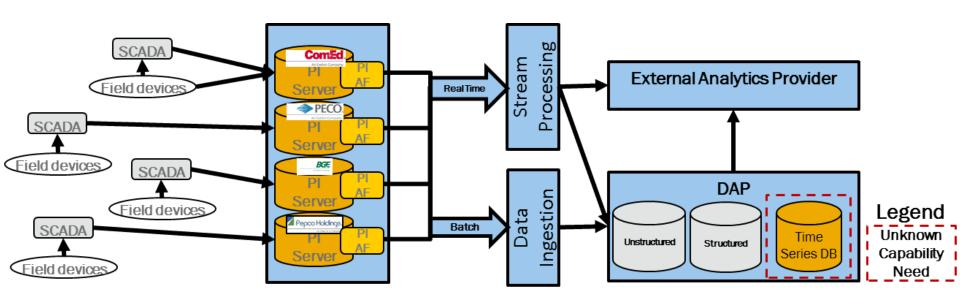






## PI Server™ Role in the BIDA Landscape

The PI Server™ data that is necessary only for specific use cases will be extracted and placed into the Data Analytics Platform. There may be a need to create a time series instance as a part of the DAP to store the use case specific data.

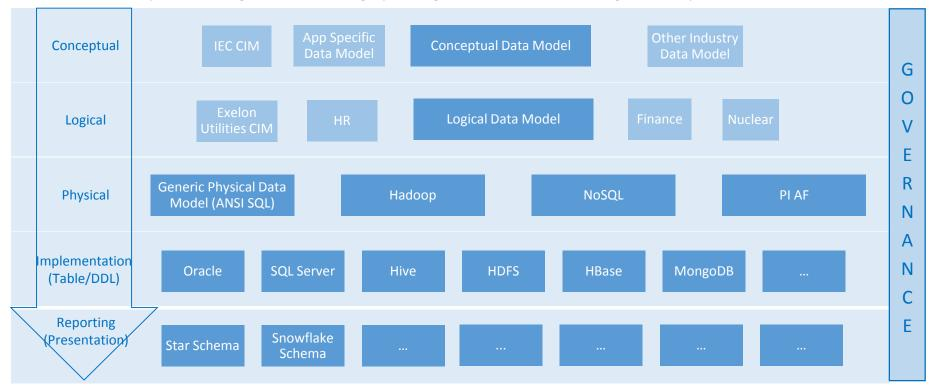






# **BIDA Data Model Reference Diagram**

Governance is key to enforcing Data Model Integrity throughout the data model design stack layers







## Questions

Please wait for the microphone before asking your questions

State your name & company

## Please remember to...

Complete the Online Survey for this session



**Download the Conference App for OSIsoft Users Conference 2017** 

- · View the latest agenda and create your own
- · Meet and connect with other attendees



search OSISOFT in the app store

http://bit.ly/uc2017-app





## **Contact Information**

# **Dean Hengst**

dean.hengst@exeloncorp.com

Manager, IT Architect

**Exelon Corporation** 





감사합니다

Merci

Danke

谢谢

**Gracias** 

Thank You

ありがとう

Спасибо

Obrigado



