



or 420 lb.-ft. with available 3.5L EcoBoost™ Ti-VCT

BEST FUEL EFFICIENCY

■ Best-in-class 8.8L/100 km hwy. (32 mpg)² on 3.7L V6

BEST TOWING

- Best-in-class max. towing capability: 11,300 lbs. (5,126 kg)¹
- Standard trailer sway control
- Available trailer brake controller, rear view camera and telescoping trailer tow mirrors

■ Class-exclusive available box side steps and tailgate step

BEST CONNECTIVITY

- Industry-exclusive available Ford SYNC® voice-activated, in-vehicle connectivity system with hands-free calling
- Available Sirius® Satellite Radio
- Available voice-activated Navigation System
- Industry-exclusive available Ford Work SolutionsTM in-dash computer

INTRODUCING THE NEW 2011 F-150

With 4 high-tech new engines, including a revolutionary EcoBoost Ti-VCT, the toughest truck lineup in the class is now the most powerful and the most fuel-efficient too. It tows the most.1 It hauls the most.1 It generates the most available power.3 It gets you the most bang for your buck at the pump – 8.8L/100 km (32 mpg) hwy.2 9 distinctive models. 3 cab configurations. 3 box lengths. Whatever you need a truck to do best, the F-150 lineup delivers. This is the future. This is the new 2011 F-150.

Best-in-class towing and payload when properly equipped. Class is Full-Size Pickups under 8,500 lbs. (3,855 kg) GVWR non-hybrid. 2Class is Full-Size Pickups under 8,500 lbs. (3,855 kg) GVWR non-hybrid. Fuel consumption ratings based on Transport Canada approved test methods with 3.7L V6 4x2. 8.8L/100 km hwy. (32 mpg) and 12.6L/100 km city (22 mpg). Actual consumption may vary. See specifications for details. ³Best-in-class power and torque when equipped with 6.2L V8.





NEW POWERTRAINS GO ABOVE AND BEYOND.

Horsepower. Torque. Or even fuel efficiency. The numbers speak for themselves. Get **BEST-IN-CLASS 8.8L/100 KM HWY.¹** with the standard 3.7L V6, **BEST-IN-CLASS 4.11 HP** with the available 6.2L V8, or your pick of powerful combinations in between. Equipped with the **ONLY STANDARD 6-SPEED AUTOMATIC TRANSMISSION** in the class and the available new SelectShift Automatic,™ you can't go wrong. Twin-independent variable cam timing (Ti-VCT) enables precise control of the camshafts on 3 of these high-tech new engines to help deliver better fuel efficiency along with more power. And every one is engineered to meet Built Ford Tough® standards for **LONG-LASTING DURABILITY**. Proven over millions of kilometres of harsh real-world and laboratory testing, they've got what it takes to power the new F-150.

NEW 3.7L Ti-VCT 4-VALVE V6 FFV

It's the most fuel-efficient engine in the class and it delivers the most horsepower along with torque no competitive V6 can beat? Piston-cooling jets inside this engine spray oil directly on the underside of the pistons to help keep them cool under extreme operating conditions. As a Flex Fuel Vehicle (FFV) engine, the 3.7L can run on E85, gasoline or any combination of the two.

12.6 city/8.8 hwy.¹ L/100 km (22/32 mpg)

NEW 5.0L Ti-VCT 4-VALVE V8 FFV

It has the most horsepower and torque of any comparable V8 engine, and it delivers the most capability. The intake camshaft on this engine is specifically designed to help achieve its low-end torque. It also features cast exhaust manifolds and a unique engine oil cooler for heavy-duty use and durability.

14.0 city/9.6 hwy.¹ L/100 km (20/29 mpg)

NEW 6.2L 2-VALVE V8


This free-breathing Ford built beast delivers the most horsepower and torque available on any engine in the class. Baja-tested by the Ford Special Vehicle Team (SVT) and already proven in the 2011 Super Duty,[®] it boasts a cast-iron engine block with 4-bolt main bearing caps and 2 additional cross bolts for extreme durability. Using 2 spark plugs per cylinder helps improve efficiency and increase engine torque.

16.9 city/11.4 hwy.¹ L/100 km (17/25 mpg)

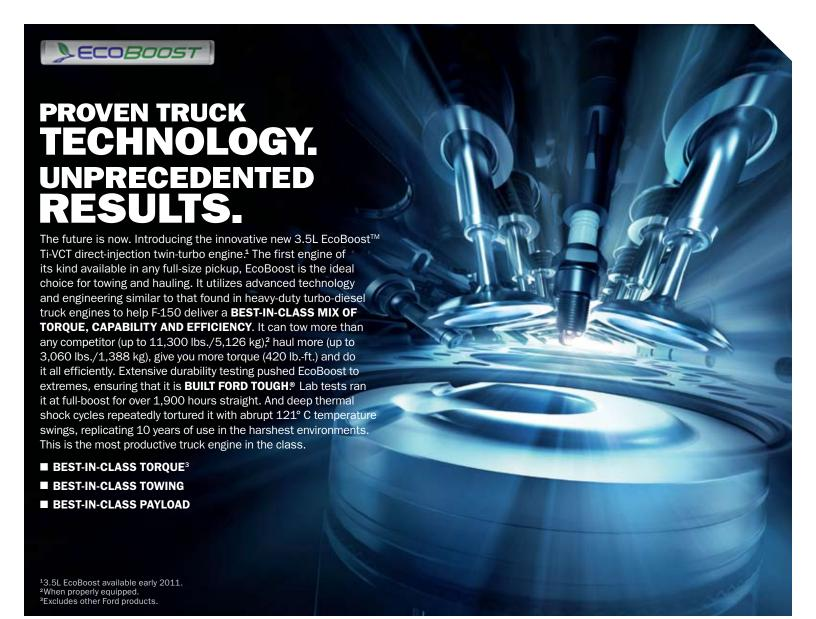
NEW 3.5L ECOBOOST Ti-VCT

This innovative new engine efficiently delivers the highest max. towing and payload capabilities in the class. Twin turbochargers combine with high-pressure direct injection for a remarkably balanced performance.

Fuel efficiency certification pending.

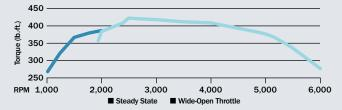








TWIN TURBOCHARGERS create exceptional power by directing exhaust gas through turbines – spinning up to 205,000 rpm – to pressurize or "boost" the air that mixes with atomized fuel in the combustion chamber. And performance is unaffected in high-altitude environments.



TORQUE beats all competitors with the new 3.5L EcoBoost Ti-VCT. It reaches over 90% of peak torque way down at 1,700 rpm and holds strong all the way up through 5,000 rpm.



HIGH-PRESSURE DIRECT INJECTION sprays the fuel directly into the combustion chamber in a precise spray pattern, exactly where it needs to be and at exactly the right time. Fuel literally atomizes with pressurized air just before the spark plug ignites the mixture, contributing to clean, fuel-efficient operation. Combining proven diesel engine direct injection and turbocharging technologies in this new gasoline engine results in smooth, immediate acceleration. In any gear. At any speed.









TRAILER SWAY CONTROL uses a yaw motion sensor in the ADVANCETRAC® WITH RSC® (Roll Stability Control™) system to detect trailer sway through the motions of the truck. AdvanceTrac can then automatically take countermeasures, such as selective wheel braking and reducing engine torque, to help you maintain control of both the truck and the trailer.³



TRAILER BRAKE CONTROLLER² is a factory-integrated option that uses braking input, vehicle speed and information from the vehicle's Anti-Lock Brake System (ABS) to balance the performance of the truck brakes and electric trailer brakes.



REAR VIEW CAMERA option displays a full-colour image in your auto-dimming rearview mirror or on the available Navigation System's 8-in. screen (shown). Just shift into Reverse for a wide-angle view behind the truck, complete with a distance guide. The rearview mirror display is 37.5% larger this year, now measuring 3.3 in. wide.

¹Maximum capability when properly equipped. See your Ford of Canada Dealer for specific equipment and other limitations. ²Trailer brake controller verified to be compatible with electrically actuated drum brakes and certain electric-over-hydraulic brake systems. See your Ford of Canada Dealer for details. ³Remember that even advanced technology cannot overcome the laws of physics. It's always possible to lose control of a vehicle due to inappropriate driver input for the conditions.





HAULS THE MOST AND MAKES IT EASIER TO ACCESS.

This truck knows how to **HANDLE ANY SITUATION**. From lumber to pavers to your latest project, transporting even the heaviest cargo is fast and easy with F-150. You get:

- BEST-IN-CLASS MAX. PAYLOAD¹ CAPABILITY (3,060 lbs./1,388 kg)
- BEST-IN-CLASS CARGO BOX VOLUME (up to 2,301 L/81.3 cu. ft.)
- BEST AVAILABLE PICKUP BOX ACCESS (optional steps on all 3 sides)

Year after year, Ford puts practical new features on the road before anybody else to help you **GET THE MOST OUT OF EVERY DAY**. Features like the available class-exclusive tailgate step and box side steps, and the **STOWABLE BED EXTENDER** option. All ready whenever you need them. F-150 is the hardest working, most productive truck out there.





TAILGATE STEP is a classexclusive option that makes accessing the cargo box easy. Just raise the grab bar and flip down the skid-resistant step. Stows in the tailgate.



BOX SIDE STEPS are another class-exclusive F-150 option. There's one on each side of the box and each can handle up to 500 lbs. (227 kg). No hands required – you can deploy or stow them with your foot.





CUTTING-EDGE TECHNOLOGY EASES YOUR DRIVE.

In so many ways. Take the standard electric power-assisted rack-and-pinion steering that makes **PARKING AND OTHER LOW-SPEED MANOEUVRES MUCH EASIER** on you while helping F-150 achieve better fuel efficiency compared to hydraulic systems. This new steering system even counteracts the pull of a crowned road or steady crosswind and damps out steering wheel vibration from small road irregularities. Smart, voice-activated options like the ultra-capable Navigation System and our exclusive Ford SYNC® help **KEEP YOU CONNECTED, ENTERTAINED AND MORE** with your hands on the wheel and your eyes on the road.









NEW 4.2-IN. LCD PRODUCTIVITY SCREEN in the available message centre features engaging, easy-to-use menus that can help you track fuel usage, explore unique truck applications and much more. The class-exclusive Off-Road Display (far right) gives you instant feedback on pitch angle, wheel direction and bank angle. Steering wheelmounted 5-way controls enable you to keep both hands on the wheel while utilizing this available technology.



VOICE-ACTIVATED FORD SYNC is an award-winning, available invehicle connectivity system that integrates your Bluetooth®-enabled mobile phone and nearly any portable media player with your F-150.¹ With 911 Assist,™ the system can contact a 911 operator if any airbag has deployed.² SYNC. Say the word.



SIRIUS® SATELLITE RADIO option comes with a 6-month prepaid subscription to 120 channels including 100% commercial-free music, plus the best in sports, news, talk and entertainment, all across Canada³




NAVIGATION SYSTEM features a vibrant 8-in. LCD touch screen with colourful maps that you can zoom and scroll, paired with a premium AUDIO SYSTEM FROM SONY including in-dash single-CD player. This available system also plays DVDs while F-150 is in Park and provides nearly 10 gigs of storage for your photos and music.

¹Some mobile phones and some digital media players may not be fully compatible. Driving while distracted can result in loss of vehicle control. Only use mobile phones and other devices, even with voice commands, when it is safe to do so. ²The vehicle's electrical system (including the battery), the wireless service provider's signal and a connected mobile phone must all be available and operating for 911 Assist to function properly. These systems may become damaged in a crash. The paired mobile phone must be connected to SYNC, and the 911 Assist feature enabled, in order for 911 to be dialed. ³See your Ford of Canada Dealer or contact Sirius at 1-888-539-7474 for more information.





STRONGEST BACKBONE IN THE CLASS.









STANDARD FEATURES

MECHANICAL

Easy Fuel® capless fuel filler

Electronic 6-speed automatic transmission

with tow/haul mode

Electronic brakeforce distribution (EBD)

Engine block heater

Fail-Safe Engine Cooling System

Gas-pressurized twin-tube shock absorbers

Hood-open assist mechanisms

Jack - Two-ton

Lightweight aluminum hood

Maintenance-free 12-volt; 750-CCA/78-amp-hr battery with battery saver

Parking brake, foot-operated with hand-release

Power 4-wheel vented-disc brakes with Anti-Lock Brake System (ABS)

Power rack-and-pinion steering

Spare tire with underframe winch with safety catch

Stabilizer bar - Front

Stainless steel exhaust system (major components)

Suspension — Front: long-spindle, double-wishbone coilover-shock; rear: leaf springs

Tire Pressure Monitoring System (excludes spare)

Trailer tow - 4-pin connector

INTERIOR

Air conditioning

Assist/grab handle - Right-front-passenger

Assist/grab handles — Rear outboard positions (SuperCrew)

Coat hooks – 2

Cupholders — Front; 2 (deployable under centre seat or in floor console) and 1 in each front-door map pocket

Display centre

Front dome or map lights

Front-door map pockets

Gauges — Tachometer, fuel, voltmeter, oil pressure, engine coolant temperature, speedometer and odometer

Glove compartment

Horn-Dual-note

Powerpoints — Front (all models) and rear (in SuperCab and SuperCrew models)

Microsoft and Windows are registered trademarks of Microsoft Corporation.

The Bluetooth word mark is a trademark of the Bluetooth SIG. Inc.

Master Lock is a registered trademark of Master Lock Company LLC.

DEWALT is a registered trademark of The Black & Decker Corporation.

Tilt steering column

at siriuscanada ca

¹Always wear your safety belt and follow airbag warning label instructions. ²Right-front-passenger seat only.

EXTERIOR

Black front tow hooks (4x4 only)

Cargo box lamp — Integrated into centre high-mounted stop lamp

Cargo box tie-downs - 4

Daytime running lamps

Headlamps — Aerodynamic clear-lens dual-beam halogen

Outer door-sill scuff pad

Stake-bed pockets

Stone guards, front and rear

Tailgate - Removable with key lock and tailgate assist

Windshield wipers - Intermittent

SAFETY & SECURITY

AdvanceTrac® with RSC® (Roll Stability Control™)

Alert chimes — Headlamps-on, key-in-ignition and safety belt

Belt-Minder[™] front safety belt reminder

Brake/shift interlock

Front-seat side airbags1

Fuel pump inertia shutoff switch

LATCH — Lower Anchors and Tether Anchors for Children

Personal Safety System™ for driver and right-front passenger includes dual-stage front airbags,¹ safety belt pretensioners, safety belt energy-management retractors, safety belt usage sensors, driver's seat position sensor, crash severity sensor, restraint control module, and Front-Passenger Sensing System²

Safety belts – 3-point for all front and all rear seat positions
Safety Canopy® System with side-curtain airbags¹ for all rows
and rollover sensor

SecuriLock® Passive Anti-Theft Engine Immobilizer System

Side-intrusion door beams

SOS Post-Crash Alert System™

Spare tire/wheel lock

Trailer sway control

"Sirius," the Sirius dog logo, channel names and logos are trademarks of Sirius XM Radio Inc. Subscriptions governed by Sirius Terms and Conditions

Harley-Davidson, Harley, and the Bar & Shield logo are among the trademarks of H-D Michigan, LLC. Manufactured by Ford Motor Company under



XL

Equipped with all standard features, plus:

MECHANICAL

3.7L Ti-VCT 4-valve V6 FFV engine (not available with ESOF)

17-in. silver-painted steel wheels

P235/75R17 BSW all-terrain tires

Electric power-assisted steering

Mechanical shift-on-the-fly (MSOF) (4x4 with 3.7L engine)

SEATING

40/20/40 split cloth front seat

Manual front seats

60/40 split flip-up rear seat (SuperCab)

Manual driver lumbar

INTERIOR

2nd-row fixed windows (SuperCab)

AM/FM stereo with clock

Black urethane steering wheel

Black vinyl floor covering

Day/night rearview mirror

Fixed rear window with solar tint

Manual air conditioning

Manual door locks
Manual windows

Passenger-side visor vanity mirror

EXTERIOR

Argent-painted front bumper with black moulded upper fascia

Argent-painted rear step bumper

Black door and tailgate handles

Black grille with black bar-style insert

Black manual sideview mirrors

Black stone guards



King Ranch is a trademark of King Ranch, Inc.

Microlise is a trademark of Microlise Limited.

licence from Harley-Davidson Motor Co.





STX

Equipped with XL features, plus:

MECHANICAL

17-in. machined aluminum wheels

P255/65R17 OWL all-season tires (4x2)

P265/70R17 OWL all-terrain tires (4x4)

INTERIOR

AM/FM stereo/single-CD player with clock

Auxiliary audio input jack

Customer information display with external temperature

MyKey™ owner controls feature

Sirius Satellite Radio with 6-month prepaid subscription

EXTERIOR

 $\underline{ {\sf Body-colour} \ {\sf front} \ {\sf bumper} \ {\sf with} \ {\sf body-colour} \ {\sf upper} \ {\sf fascia} }$

Body-colour grille surround with black bar-style insert

Body-colour rear step bumper



XLT

Equipped with STX features, plus:

MECHANICAL

3.7L Ti-VCT 4-valve V6 FFV engine (Regular Cab, 4x2

SuperCab and 4x2 SuperCrew 145-in. wheelbase)

5.0L Ti-VCT 4-valve V8 FFV engine (4x4 SuperCab, 4x4 SuperCrew and 4x2 SuperCrew 157-in. wheelbase)

17-in. machined aluminum wheels with painted accents P235/75R17 BSW all-terrain tires (Regular Cab and

SuperCab)

P255/65R17 OWL all-season tires (SuperCrew 4x2)

P265/70R17 OWL all-terrain tires (SuperCrew 4x4)

Electronic shift-on-the-fly (ESOF) (4x4 with 5.0L engine)

INTERIOR

Autolamp

Colour-coordinated carpeted flooring

Colour-coordinated carpeted floor mats

Colour-coordinated urethane steering wheel

Compass

Covered visor vanity mirrors

Cruise control

Delayed accessory power

Fade-to-off interior lighting

Fixed rear window with privacy tint

Overhead console with storage bins and map lights $% \left(1\right) =\left(1\right) \left(1\right) \left($

(SuperCab and SuperCrew)

Power door locks

Power windows with one-touch-down driver's side window feature

EXTERIOR

Black power sideview mirrors

Chrome front bumper with body-colour upper fascia

Chrome grille surround with chrome bar-style insert

Chrome rear step bumper

Remote Keyless Entry System with 2 integrated key transmitter remotes with panic button and illuminated entry



FX2/FX4

Equipped with XLT features, plus:

MECHANICAL

5.0L Ti-VCT 4-valve V8 FFV engine

6-speed SelectShift Automatic® transmission

18-in. machined aluminum wheels

P265/60R18 OWL all-season tires (FX2)

P275/65R18 OWL all-terrain tires (FX4)

Electronic-locking rear differential axle (FX4)

Electronic locking real amerential axic (174)

Skid plates (front differential, fuel tank and transfer case; FX4)
Trailer Tow Package

SEATING

6-way power driver's seat

Manual driver and passenger lumbar

Sport cloth front bucket seats with flow-through centre console with floor shifter

INTERIOR

110-volt power inverter

Auto-dimming rearview mirror

Black leather-wrapped steering wheel

Black rubber off-road floor mats (FX4)

Colour-coordinated carpeted floor mats (FX2)

Ford SYNC® voice-activated, in-vehicle connectivity system

Manually telescoping steering column

Message centre with 4.2-in. LCD screen and trip computer

Rear-window defroster

Reverse Sensing System

Steering wheel-mounted SYNC and audio controls

EXTERIOR

6-in. gray angular running boards (FX2)

Black headlamp and tail lamp surrounds

Body-colour door and tailgate handles

Body-colour front bumper with body-colour upper fascia

Body-colour grille surround with gray billet-style insert

Body-colour rear step bumper

Body-colour sideview mirror caps

Body-colour wheel-lip mouldings (FX2)

Fog lamps

Power, heated sideview mirrors with turn signal indicators

and driver's side auto-dimming feature

SecuriCode[™] keyless entry keypad

Sterling Gray wheel-lip mouldings (FX4)







LARIAT

Equipped with XLT features, plus:

MECHANICAL

5.0L Ti-VCT 4-valve V8 FFV engine

6-speed SelectShift Automatic® transmission

18-in. bright aluminum wheels

P265/60R18 OWL all-season tires (4x2)

P275/65R18 OWL all-terrain tires (4x4)

Trailer Tow Package

SEATING

10-way power driver and front-passenger seats

60/40 split flip-up rear seat with folding armrest (SuperCrew)
Flow-through centre console with leather-trimmed lid and
floor shifter with leather-wrapped knob

Heated and cooled driver and front-passenger seats

Leather-trimmed front bucket seats

Memory driver's seat

INTERIOR

110-volt power inverter

AM/FM stereo/6-disc in-dash CD changer

Auto-dimming rearview mirror with compass

Black rubber off-road floor mats

Colour-coordinated carpeted floor mats

Colour-coordinated leather-wrapped steering wheel

Covered, illuminated visor vanity mirrors

Dual-zone electronic automatic temperature control

Ford SYNC® voice-activated, in-vehicle connectivity system

Memory power-adjustable pedals

Message centre with 4.2-in. LCD screen and trip computer

Power rear window with privacy tint and defroster

Remote Start System

Reverse Sensing System

Steering wheel-mounted SYNC and audio controls

Universal garage door opener

Woodgrain interior trim accents

EXTERIOR

Body-colour door and tailgate handles

Body-colour sideview mirror caps

Body-colour wheel-lip mouldings

Chrome two-bar grille surround with silver mesh insert

Fog lamps

Power, heated sideview mirrors with memory, turn signal indicators, and driver's side auto-dimming feature

SecuriCode[™] keyless entry keypad



KING RANCH™

Equipped with LARIAT features, plus:

MECHANICAL

18-in. 7-spoke aluminum wheels with painted accents and King Ranch logo centre caps

Trailer brake controller

SEATING

Chaparral leather-trimmed front bucket seats

Flow-through centre console with Chaparral leather-trimmed lid and floor shifter with Chaparral leather-wrapped knob

Heated rear seats

INTERIOR

Audio System from Sony with 6-disc in-dash CD changer Chaparral leather-wrapped steering wheel with memory and

Colour-coordinated carpeted floor mats with King Ranch logo Rear view camera

Unique woodgrain interior trim accents

EXTERIOR

Chrome sideview mirror caps

power-tilt/-telescoping column

Chrome two-bar grille surround with Pale Adobe mesh insert

King Ranch tailgate and fender badges

Pale Adobe box top and tailgate mouldings

Pale Adobe front bumper with body-colour upper fascia

Pale Adobe platform running boards

Pale Adobe rear bumper

Pale Adobe wheel-lip mouldings

Power moonroof

Power-folding, heated sideview mirrors with memory, turn signal indicators, security approach lamps and driver's side auto-dimming feature

Two-tone paint with Pale Adobe lower accent colour



PLATINUM

Equipped with LARIAT features, plus:

MECHANICAL

20-in. polished aluminum wheels

P275/55R20 OWL all-season tires (4x2)

P275/55R20 OWL all-terrain tires (4x4)

Trailer brake controller

SEATING

Leather-trimmed front bucket seats with tuxedo stripes

Heated rear seats

INTERIOR

Aluminum appliqués on centre panel and console

Ambient lighting

Bright inserts on scuff plates

Leather-wrapped steering wheel with woodgrain accent, memory and power-tilt/-telescoping column

Navigation System with Audio System from Sony with single-CD/DVD player

Rear view camera

Unique instrument cluster

Unique woodgrain interior trim accents

EXTERIOR

Body-colour door handles with chrome straps

Bright bodyside accent mouldings

Chrome exhaust tip

Chrome front tow hooks (4x4 only)

Chrome sideview mirror caps

High-gloss black B-pillar appliqués

PLATINUM fender badges

Power-deployable running boards

Power-folding, heated sideview mirrors with memory, turn signal indicators, security approach lamps and driver's side auto-dimming feature

Power moonroof

Rain-sensing windshield wipers

Satin-finish grille surround with chrome mesh insert

Satin-finish tailgate appliqué

Tailgate step







LARIAT LIMITED

Equipped with select LARIAT features, plus:

MECHANICAL

6.2L 2-valve V8 gas engine

22-in. polished forged-aluminum wheels with painted accents and unique centre caps

P275/45R22 BSW all-season tires

Electronic shift-on-the-fly AWD (4x4 only)

Hydraulic power-assisted steering

Sport-tuned front and rear shock absorbers

SEATING

Two-tone leather-trimmed front bucket seats

Flow-through centre console with leather-trimmed lid and laser-engraved serialization plate and floor shifter with leather-wrapped knob

Heated rear seats

INTERIOR

Ambient lighting

Bright inserts on scuff plates

Navigation System with Audio System from Sony with single-CD/DVD player

Rear view camera

Two-tone leather-wrapped steering wheel with memory and power-tilt/-telescoping column

Unique colour-coordinated front and rear carpeted floor mats
Unique instrument cluster

Unique instrument panel and door-trim inserts

EXTERIOR

Blacked-out headlamps and tail lamps

Body-colour door handles with chrome straps

Body-colour front bumper with body-colour upper fascia

Body-colour rear bumper

Bodyside graphics with LIMITED dimensional lettering

Chrome grille surround with body-colour billet-style insert

Chrome single-tip tuned exhaust

Chrome steel cargo box tie-down hooks

Power-deployable running boards

Power-folding, heated sideview mirrors with memory, turn signal indicators, security approach lamps and driver's side auto-dimming feature

Power moonroof

Unique body-colour front bumper valance

Limited Production vehicle. See your Ford of Canada Dealer for availability and options.



BHARLEY-DAVIDSON™ F-150

Equipped with select LARIAT features, plus:

MECHANICAL

6.2L 2-valve V8 gas engine

22-in. polished forged-aluminum wheels with painted accents and Harley's blank Bar & Shield logo centre caps

P275/45R22 BSW all-season tires

Electronic shift-on-the-fly AWD (4x4 only)

Hydraulic power-assisted steering

Sport-tuned front and rear shock absorbers

SEATING

Black and Silver Smoke two-tone leather-trimmed front bucket seats; cloisonné seat back badges with Harley's blank Bar & Shield logo

Flow-through centre console with Black and Silver Smoke two-tone leather-trimmed lid; cloisonné badge with HARLEY-DAVIDSON Bar & Shield logo; engine-turned insert; serialization plate; and floor shifter with leather-wrapped knob Heated rear seats

INTERIOR

Ambient lighting

Black and Silver Smoke two-tone interior with Tuxedo Black high-gloss appliqués

Black leather-wrapped steering wheel with memory and power-tilt/-telescoping column

Bright engine-turned inserts on door-sill scuff plates

Memory power-adjustable performance pedals

Navigation System with Audio System from Sony with single-CD/DVD player

Rear view camera

Satin-chrome finish on interior ornamentation

Unique instrument cluster

EXTERIOR

Blacked-out headlamps and tail lamps

Body-colour front bumper with body-colour upper fascia
Body-colour grille surround with satin-chrome billet-style grille

Body-colour rear bumper

Chrome steel cargo box tie-down hooks

Chrome twin-tip tuned exhaust

Dynamic engine-turned bodyside and hood graphics with "Harley-Davidson" dimensional box-side lettering

"Harley-Davidson F-150" fender and tailgate badges with satin-chrome finish

Power-deployable running boards

Power-folding, heated sideview mirrors with memory, turn signal indicators, security approach lamps and driver's side auto-dimming feature

Power moonroof

Rubber bed mat with HARLEY-DAVIDSON Bar & Shield logo





XL & STX



17-in. Silver-Painted Steel Standard on XL



17-in. 7-Lug Steel Included with Heavy-Duty Payload Package





17-in. Machined Aluminum Standard on STX



18-in. Machined Aluminum Wheels Optional on STX





SEATING, CAB AND BOX CONFIGURATIONS



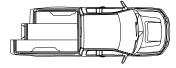
40/20/40 split front seat Standard on XL and STX



Regular Cab



SuperCab Available on XL and STX



 $\begin{array}{c} \textbf{5.5-ft./6.5-ft./8-ft. Box Sizes} - \textbf{Available on XL} \\ \textbf{6.5-ft. Box Size} - \textbf{Standard on STX} \end{array}$





XL & STX OPTIONAL FEATURES

XL

MECHANICAL

3.5L EcoBoost™ V6 engine (LATE AVAILABILITY; restrictions apply)

5.0L Ti-VCT V8 FFV engine

LT245/75R17E BSW all-terrain tires

P255/65R17 OWL all-season tires (4x2)

P265/70R17 OWL all-terrain tires (4x4)

Electronic shift-on-the-fly (ESOF) (included on 4x4 with 5.0L or 3.5L EcoBoost™ engine)

Limited-slip rear axle

Trailer brake controller (requires Trailer Tow Package or Max. Trailer Tow Package; requires fog lamps when ordered with XL Décor Package)

SEATING

Vinyl 40/20/40 split front seat

INTERIOR

AM/FM stereo/single-CD player with auxiliary audio input jack

Colour-coordinated carpet with carpeted floor mats

Cruise control

Ford SYNC® voice-activated, in-vehicle connectivity system (requires cruise control and single-CD player)

Full-coverage rubber floor mats (requires carpet)

MyKey™ owner controls feature (requires single-CD player)

EXTERIOR

Box side steps (requires 6.5-ft. or 8-ft. box)

Cargo Management System (6.5-ft. box only)

Fog lamps (requires XL Décor Package)

Manual-sliding rear window with privacy tint

Manually telescoping trailer tow mirrors with manual glass

Skid plates (4x4 only)

Stowable bed extender

Tailgate step

FORD WORK SOLUTIONS™

Cable Lock by Master Lock® (replaces cargo tie-down hooks)

Crew Chief™ (not available with SYNC)

 $\mbox{In-dash\,Windows}^{\odot}$ CE computer with touch screen and wireless keyboard (not available with SYNC)

Tool Link™ (requires in-dash computer; restrictions apply)

PACKAGES

Heavy-Duty Payload Package — Increases GWR to 3,720 kg (8,200 lbs.) for improved payload and towing; 17-in. 7-lug steel wheels; LT245/75R17E BSW all-terrain tires; heavy-duty shock absorbers; upgraded springs and radiator; auxiliary transmission oil cooler; rear axle with 9.75-in. gear set and 3.73 limited-slip gear ratio (Regular Cab and SuperCab with 8-ft. box or MidBox Prep Package 5.5-ft. box; restrictions apply)

Max. Trailer Tow Package (required for towing over 2,268 kg [5,000 lbs.]) — Includes Class IV trailer hitch receiver; 7-pin wiring harness; upgraded radiator; auxiliary transmission oil cooler; trailer brake controller; upgraded rear bumper; 6-speed SelectShift Automatic® transmission; and manual trailer tow mirrors with manual glass, or manual trailer tow mirrors with power/heated glass, integrated turn signal indicators and security approach lamps (restrictions apply)

MidBox Prep Package — Includes 145-in. WB Regular Cab with 5.5-ft. box or 163-in. WB SuperCab with 5.5-ft. box; via ship-thru process, truck is upfitted with mid box between cab and pickup box

Trailer Tow Package (required for towing over 2,268 kg [5,000 lbs.]) — Includes Class IV trailer hitch receiver; 7-pin wiring harness; upgraded radiator; auxiliary transmission oil cooler; and 6-speed SelectShift Automatic transmission

XL Décor Package — Includes chrome front and rear bumpers and front cloth 40/20/40 split seat with manual driver lumbar

STX

MECHANICAL

5.0L Ti-VCT V8 FFV engine

18-in, machined aluminum wheels

P265/60R18 OWL all-season tires (4x2)

P275/65R18 OWL all-terrain tires (4x4)

Electronic shift-on-the-fly (ESOF) (included on 4x4 with 5.0L engine)

Limited-slip rear axle

Trailer brake controller (requires Trailer Tow Package or Max. Trailer Tow Package; requires fog lamps)

SEATING

Cloth front bucket seats with manual adjuster and manual driver lumbar (not available on 4x4 with 3.7L engine)

INTEDIOD

AM/FM stereo/6-disc in-dash CD changer

Colour-coordinated carpet with

carpeted floor mats

Cruise control

Ford SYNC voice-activated, in-vehicle connectivity system (requires cruise control)

Full-coverage rubber floor mats (requires carpet)

Power-adjustable pedals

EXTERIOR

5-in. chrome tubular running boards

Box side steps

Cargo Management System

Fog Jamns

Manual-sliding rear window with privacy tint

Stowable bed extender

Tailgate step

FORD WORK SOLUTIONS

Cable Lock by Master Lock (replaces cargo tie-down hooks)

Crew Chief (not available with SYNC)

In-dash Windows CE computer with touch screen and wireless keyboard (not available with Sirius or SYNC)
Tool Link (requires in-dash computer; restrictions apply)

PACKAGES

Trailer Tow Package (required for towing over 2,268 kg [5,000 lbs.]) — Includes Class IV trailer hitch receiver; 7-pin wiring harness; upgraded radiator; auxiliary transmission oil cooler; and 6-speed SelectShift Automatic transmission

EXTERIOR COLOURS XL STX Oxford White Vermillion Red Dark Blue Pearl Metallic Blue Flame Metallic Ingot Silver Metallic Sterling Gray Metallic Tuxedo Black Metallic • Race Red¹

INTERIOR COLOURS

INTERIOR: • Steel Gray

¹New for 2011.

Colours are representative only. See your Ford of Canada Dealer for actual paint/trim options.

EXTERIOR

Oxford White



Vermillion Red



Dark Blue Pearl Metallic



Blue Flame Metallic



Ingot Silver Metallic



Sterling Gray Metallic



Tuxedo Black Metallic



Race Red

INTERIOR



Steel Gray Vinyl Standard on XL



Steel Gray Cloth Standard on XL and STX









17-in. Machined Aluminum Wheels with Painted Accents



17-in. 7-lug Aluminum Included with Heavy-Duty Payload Package



18-in. Machined Aluminum Included with XLT Custom Package



18-in. Chrome-Clad Aluminum Included with XTR Package



20-in. Chrome-Clad Aluminum Optional with XTR Package





SEATING, CAB AND BOX CONFIGURATIONS



Standard 40/20/40 split front seat



Available 40/console/40 front bucket seats



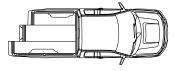
Regular Cab



SuperCab



SuperCrew



5.5-ft./6.5-ft./8-ft. Box Sizes





XLT OPTIONAL FEATURES

MECHANICAL

3.5L EcoBoost[™] V6 engine (LATE AVAILABILITY; restrictions apply)

5.0L Ti-VCT V8 FFV engine

20-in. chrome-clad aluminum wheels (requires XTR Package)

P255/65R17 OWL all-season tires (Regular Cab and SuperCab 4x2)

P265/70R17 OWL all-terrain tires (Regular Cab and SuperCab 4x4)

LT245/75R17E BSW all-terrain tires

LT275/65R18 OWL all-terrain tires (4x4; requires XTR Package)

P275/55R20 OWL all-season tires (n/a with 3.7L engine; requires XTR Package)

P275/55R20 OWL all-terrain tires (4x4; requires XTR Package)

Electronic shift-on-the-fly (ESOF) (4x4 with 5.0L or 3.5L EcoBoost engine)

Limited-slip rear axle

Trailer brake controller (requires a Trailer Tow Package and fog lamps)

SEATING

6-way power driver's seat (SuperCab and SuperCrew)

Cloth 40/console/40 front bucket seats with manual driver lumbar (restrictions apply)

AM/FM stereo/6-disc in-dash CD changer

Black vinyl floor covering (restrictions apply)

Ford SYNC® voice-activated, in-vehicle connectivity system

Full-coverage rubber floor mats (requires carpet)

Power-adjustable pedals (SuperCab and SuperCrew require 6-way driver's seat)

Remote Start System

FXTFRIOR

4-in. polished stainless steel running boards (Regular Cab only)

5-in. chrome tubular running boards (SuperCab and SuperCrew only)

Black platform running boards (SuperCab and SuperCrew only)

Box side steps (requires 6.5-ft. or 8-ft. box)

Cargo Management System (requires 6.5-ft. box)

Fixed rear window with privacy tint and defroster

Fog lamps

Manual-sliding rear window with privacy tint

Manual trailer tow mirrors with power/heated glass, integrated turn signal indicators and security approach lamps

Power, heated sideview mirrors with integrated turn signal indicators

Power moonroof (requires XTR Package)

Power-sliding rear window with privacy tint and defroster (SuperCab and SuperCrew)

Rear view camera

Reverse Sensing System (requires a Trailer Tow Package)

SecuriCode[™] keyless entry keypad

Skid plates (4x4 only) (front differential, fuel tank and transfer case)

Stowable bed extender

Tailgate step

Two-tone paint (not available with XLT Custom Package)

Heavy-Duty Payload Package — Increases GVWR to 3,720 kg (8,200 lbs.) for improved payload and towing; includes 17-in. 7-lug steel wheels, LT245/75R17E BSW all-terrain tires, heavy-duty shock absorbers, upgraded springs and radiator, auxiliary transmission oil cooler, and rear axle with 9.75-in. gear set and 3.73 limited-slip gear ratio (Regular Cab and SuperCab with 8-ft. box; restrictions apply)

Max. Trailer Tow Package (required for towing over 2,268 kg [5,000 lbs.]) — Includes Class IV trailer hitch receiver; 7-pin wiring harness; upgraded radiator; auxiliary transmission oil cooler; trailer brake controller; upgraded rear bumper; 6-speed SelectShift Automatic® transmission; and manual trailer tow mirrors with power/heated glass, integrated turn-signal indicators and security approach lamps (restrictions apply)

MidBox Prep Package — Includes 145-in. wheelbase Regular Cab with 5.5-ft. box or 163-in. wheelbase SuperCab with 5.5-ft. box; via ship-thru process, truck is upfitted with MidBox between cab and pickup box

Off-Road Package — Includes 3.73 electronic-locking rear axle; fuel tank, transfer case and frontdifferential skid plates; off-road-tuned front and rear shock absorbers; and 4x4 Off-Road box decal (not available with 3.7L V6 FFV or 6.2L V8 gas engines; other restrictions apply)

Trailer Tow Package (required for towing over 2,268 kg [5,000 lbs.]) — Includes Class IV trailer hitch receiver, 7-pin wiring harness, upgraded radiator, auxiliary transmission oil cooler, and 6-speed SelectShift Automatic transmission

XLT Convenience Package — Includes 6-way power driver's seat, power-adjustable pedals, SYNC, and message centre with 4.2-in. LCD screen (SuperCab and SuperCrew only; restrictions apply)

XLT Custom Package — Includes body-colour surround with chrome billet-style grille, 18-in. machined aluminum wheels with painted accents, P265/60R18 OWL all-season tires, body-colour front and rear bumpers, 4-in. body-colour running boards, chrome exhaust tip, unique black cloth front seats, unique door-trim and instrument panel finishes (SuperCab and SuperCrew 4x2 only; requires 3.7L engine)

XTR Package — Includes 18-in. chrome-clad aluminum wheels; P265/60R18 OWL all-season tires (4x2); P275/65R18 OWL all-terrain tires (4x4); chrome billet-style grille; chrome front tow hooks (4x4); 5-in. chrome tubular running boards; chrome exhaust tip; fog lamps; power, heated sideview mirrors with integrated turn signal indicators; SecuriCode keyless entry keypad; unique "XTR" box decal; chrome door handles; and auto-dimming rearview mirror with compass (SuperCab and SuperCrew)

INTERIOR



Adobe Cloth

Standard (not available with two-tone exterior)



Steel Gray Cloth Standard



Black Sport Cloth

Included with XLT Custom Package

EXTERIOR COLOURS INTERIOR COLOURS Oxford White Dark Blue Pearl Metallic Blue Flame Metallic \triangle Ingot Silver Metallic Sterling Gray Metallic - 🛦 Tuxedo Black Metallic Red Candy Metallic Tinted Clearcoat¹ Golden Bronze Metallic²

Pale Adobe Metallic²

Race Red²

INTERIORS: Adobe Cloth Steel Gray Cloth Black Sport Cloth Optional Ingot Silver Two-Tone Accent exterior requires Steel Gray Cloth interior

¹Extra-cost option. ²New for 2011.

Colours are representative only. See your Ford of Canada Dealer for actual paint/trim options.

EXTERIOR



Oxford White

Ingot Silver Two-Tone optional



Dark Blue Pearl Metallic

Ingot Silver Two-Tone optional



Blue Flame Metallic

Ingot Silver Two-Tone optional



Ingot Silver Metallic



Sterling Gray Metallic

Ingot Silver Two-Tone optional



Tuxedo Black Metallic

Ingot Silver Two-Tone optional



Red Candy Metallic Tinted Clearcoat

Ingot Silver Two-Tone optional



Golden Bronze Metallic



Race Red

Ingot Silver Two-Tone optional



Pale Adobe Metallic





FX2 & FX4



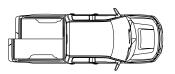


SEATING, CAB AND BOX CONFIGURATIONS









40/flow-through console/40 front bucket seats

SuperCab

SuperCrew

5.5-ft./6.5-ft. Box Sizes





FX2 & FX4 OPTIONAL FEATURES

MECHANICAL

3.5L EcoBoost™ V6 engine (LATE AVAILABILITY; restrictions apply)

20-in. premium painted aluminum wheels

LT275/65R18 OWL all-terrain tires (FX4 only)

P275/55R20 OWL all-season tires (FX2)

P275/55R20 OWL all-terrain tires (FX4)

Limited-slip rear axle (FX2)

Trailer brake controller

INTERIOR

AM/FM stereo/6-disc in-dash CD changer

Audio System from Sony with 6-disc in-dash CD changer

Navigation System with Audio System from Sony with single-CD/DVD player (requires

FX Luxury Package)
Power-adjustable pedals

Remote Start System

EXTERIOR

6-in. painted angular running boards (standard on FX2)

Box side steps

Cargo Management System (requires 6.5-ft. box)

Manual trailer tow mirrors with power/heated glass, integrated turn signal indicators and security approach lamps

Power moonroof

Power-sliding rear window with privacy tint and defroster

Rear view camera

Stowable bed extender

Tailgate step

FORD WORK SOLUTIONS™

Cable Lock by Master Lock® (replaces cargo tie-down hooks)

PACKAGES

FX Luxury Package — Includes FX Sport leather-trimmed 40/flow-through console/40 front bucket seats; heated driver and front-passenger seats; 10-way power-adjustable driver and front-passenger seats; memory driver seat; dual-zone electronic automatic temperature control; black leather-wrapped steering wheel with audio controls; memory, power-adjustable pedals; power-folding, heated sideview mirrors with turn signal indicators, driver's side memory and auto-dimming features, and body-colour mirror caps; 6-disc in-dash CD changer; and power-sliding rear window with privacy tint and defroster

Max. Trailer Tow Package — Includes Class IV trailer hitch receiver; 7-pin wiring harness; upgraded radiator; auxiliary transmission oil cooler; trailer brake controller; upgraded rear bumper; 6-speed SelectShift Automatic® transmission; and manual trailer tow mirrors with power/heated glass, integrated turn signal indicators and security approach lamps (restrictions apply)

INTERIOR



Black Cloth Standard



Black Leather (requires FX Luxury Package)

EXTERIOR COLOURS INTERIOR COLOURS

Oxford White	• •
Blue Flame Metallic	• ■
Ingot Silver Metallic	• ■
Sterling Gray Metallic	• •
Tuxedo Black Metallic	• ■
Red Candy Metallic Tinted Clearcoat ¹	• •
Race Red ²	• =

INTERIORS: ● Black Cloth ■ Black Leather

¹Extra-cost option. ²New for 2011.

Colours are representative only. See your Ford of Canada Dealer for actual paint/trim options.

EXTERIOR





Blue Flame Metallic



Ingot Silver Metallic



Sterling Gray Metallic



Tuxedo Black Metallic



Red Candy Metallic Tinted Clearcoat



Race Red



18-in. Machined Aluminum Standard



20-in. Premium Painted Aluminum
Optional





LARIAT





SEATING, CAB AND BOX CONFIGURATIONS



Standard 40/flow-through console/40 front bucket seats



Available 40/20/40 split front seat





SuperCab



SuperCrew



5.5-ft./6.5-ft. Box Sizes





LARIAT OPTIONAL FEATURES

MECHANICAL

3.5L EcoBoost[™] V6 engine (LATE AVAILABILITY; restrictions apply)

6.2L V8 gas engine (SuperCrew only; includes hydraulic power-assisted steering; requires Max. TrailerTow Package and 145-in. wheelbase)

20-in. 6-spoke machined aluminum wheels

20-in. chrome-clad aluminum wheels

LT275/65R18 OWL all-terrain tires (4x4)

P275/55R20 OWL all-season tires (4x2)

P275/55R20 OWL all-terrain tires (4x4)

Limited-slip rear axle

Trailer brake controller

SEATING

Leather-trimmed 40/20/40 split front seat with 10-way power, heated driver and front-passenger seats, and memory driver's seat (not available with 6.2L engine)

INTERIOR

Audio System from Sony with 6-disc in-dash CD changer

Navigation System and Audio System from Sony with single-CD/DVD player

EXTERIOR

6-in. chrome angular running boards

Box side steps (requires 6.5-ft. box)

Cargo Management System (requires 6.5-ft. box)

Manual trailer tow mirrors with power/heated glass, driver side memory feature, integrated turn signal indicators, security approach lamps and chrome caps

Power moonroof

Rear view camera

Skid plates (4x4 only) (front differential, fuel tank and transfer case)

Stowable bed extender

Tailgate step

Two-tone paint (includes accent-colour bumpers and wheel-lip mouldings)

FORD WORK SOLUTIONS™

Cable Lock by Master Lock® (replaces cargo tie-down hooks)

PACKAGES

LARIAT Chrome Package — Includes 18-in. chrome-clad aluminum wheels; chrome mesh grille insert; 6-in. chrome angular running boards; chrome exhaust tip; chrome front tow hooks; power, heated sideview mirrors with chrome mirror caps; body-colour door handles with chrome straps

Max. Trailer Tow Package — Includes Class IV trailer hitch receiver; 7-pin wiring harness; upgraded radiator; auxiliary transmission oil cooler; trailer brake controller; upgraded rear bumper; 6-speed SelectShift Automatic® transmission; and chrome-capped manual trailer tow mirrors with power/ heated glass, integrated turn signal indicators and security approach lamps (restrictions apply) Off-Road Package — Includes 3.73 electronic-locking rear axle; fuel tank, transfer case and front-differential skid plates; off-road-tuned front and rear shock absorbers; 4x4 Off-Road box decal; and all-terrain tires (not available with the 6.2L V8 gas engine)

INTERIOR



Adobe Leather



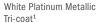
Black Leather

EXTERIOR COLOURS INTERIOR COLOURS

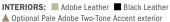
Oxford White		A
Dark Blue Pearl Metallic		
Ingot Silver Metallic		

Sterling Gray Metallic			
uxedo Black Metallic			
Red Candy Metallic			
inted Clearcoat ¹			
Golden Bronze Metallic ²		<u> </u>	









¹Extra-cost option. ²New for 2011.

Colours are representative only. See your Ford of Canada Dealer for actual paint/trim options.

EXTERIOR



Oxford White
Pale Adobe Two-Tone optional



Dark Blue Pearl Metallic
Pale Adobe Two-Tone optional



Ingot Silver Metallic



Sterling Gray Metallic



Tuxedo Black Metallic Pale Adobe Two-Tone optional



Red Candy Metallic Tinted Clearcoat Pale Adobe Two-Tone optional



Golden Bronze MetallicPale Adobe Two-Tone optional



Pale Adobe Metallic



White Platinum Metallic Tri-coat Pale Adobe Two-Tone optional



18-in. Bright Aluminum Standard



18-in. Chrome-Clad Aluminum Included with LARIAT Chrome Package



20-in. 6-spoke Machined Aluminum
Optional



20-in. Chrome-Clad Aluminum Optional





KING RANCH™







KING RANCH™ OPTIONAL FEATURES

MECHANICAL

3.5L EcoBoost™ V6 engine (LATE AVAILABILITY)

Limited-slip rear axle

 $20\mbox{-in.}$ premium painted aluminum wheels with King Ranch logo centre caps

P275/55R20 OWL all-season tires (4x2)

P275/55R20 OWL all-terrain tires (4x4)

INTERIOR

Navigation System and Audio System from Sony with single-CD/DVD player $\,$

EXTERIOR

6-in. chrome angular running boards

Box side steps (requires 6.5-ft. box)

Stowable bed extender

Tailgate step

FORD WORK SOLUTIONS™

Cable Lock by Master Lock® (replaces cargo tie-down hooks)

PACKAGES

Max. Trailer Tow Package — Includes Class IV trailer hitch receiver; 7-pin wiring harness; upgraded radiator; auxiliary transmission oil cooler; trailer brake controller; upgraded rear bumper; 6-speed SelectShift Automatic® transmission; and chrome-capped manual trailer tow mirrors with power/heated glass, integrated turn signal indicators and security approach lamps (restrictions apply)

Off-Road Package — Includes 3.73 electronic-locking rear axle; fuel tank, transfer case and front-differential skid plates; off-road-tuned front and rear shock absorbers; 4x4 Off-Road box decal; and all-terrain tires

INTERIOR



Chaparral Leather

EXTERIOR COLOURS INTERIOR COLOUR

Oxford White	
Dark Blue Pearl Metallic	
Tuxedo Black Metallic	
Golden Bronze Metallic ¹	
White Platinum Metallic Tri-coat ²	

INTERIOR:

■ Chaparral Leather with Adobe Environment

¹New for 2011.

²Extra-cost option.

Colours are representative only. See your Ford of Canada Dealer for actual paint/trim options.

EXTERIOR



Oxford White
Pale Adobe Two-Tone



Dark Blue Pearl Metallic Pale Adobe Two-Tone



Tuxedo Black Metallic Pale Adobe Two-Tone



Golden Bronze Metallic Pale Adobe Two-Tone



White Platinum Metallic Tri-coatPale Adobe Two-Tone





18-in. 7-spoke Aluminum with Painted Accents Standard



20-in. Premium Painted Aluminum Optional

SEATING, CAB AND BOX CONFIGURATIONS



40/flow-through console/40 front bucket seats



SuperCrew



5.5-ft./6.5-ft. Box Sizes





PLATINUM







PLATINUM OPTIONAL FEATURES

MECHANICAL

3.5L EcoBoost™ V6 engine (LATE AVAILABILITY)

6.2L V8 gas engine (requires Max. Trailer Tow Package and 5.5-ft. box)

Limited-slip rear axle

EXTERIOR

Box side steps (requires 6.5-ft. box)

Skid plates (4x4 only) (front differential, fuel tank and transfer case)

Stowable bed extender

PACKAGES

Max. Trailer Tow Package — Includes Class IV trailer hitch receiver; 7-pin wiring harness; upgraded radiator; auxiliary transmission oil cooler; trailer brake controller; upgraded rear bumper; 6-speed SelectShift Automatic® transmission; and chrome-capped manual trailer tow mirrors with power/heated glass, integrated turn signal indicators and security approach lamps (restrictions apply; required with 6.2L engine)

INTERIOR



Steel Gray Leather



Sienna Brown Leather

EXTERIOR COLOURS Ingot Silver Metallic	INTERIOR COLOURS
Sterling Gray Metallic	
Tuxedo Black Metallic	
Red Candy Metallic Tinted Clearcoat ¹	
Golden Bronze Metallic ²	
White Platinum Metallic Tri-coat ¹	

INTERIORS:

■ Steel Gray Leather with Black environment ■ Sienna Brown Leather with Black environment

¹Extra-cost option. ²New for 2011.

Colours are representative only. See your Ford of Canada Dealer for actual paint/trim options.

EXTERIOR



Ingot Silver Metallic



Sterling Gray Metallic



Tuxedo Black Metallic



Red Candy Metallic Tinted Clearcoat



Golden Bronze Metallic



White Platinum Metallic Tri-coat



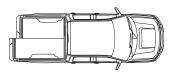
20-in. Polished Aluminum Standard

SEATING, CAB AND BOX CONFIGURATIONS



front bucket seats

40/flow-through console/40 SuperCrew



5.5-ft./6.5-ft. Box Sizes





FORD HARLEY-DAVIDSON™ F-150









FORD HARLEY-DAVIDSON™ F-150 OPTIONAL FEATURES

MECHANICAL

Trailer brake controller

EXTERIOR

Stowable bed extender

Tailgate step

INTERIOR



Black/Silver Smoke Two-Tone Leather

■ Black/Silver Smoke Two-Tone Leather

EXTERIOR COLOURS INTERIOR COLOUR Ingot Silver Metallic Tuxedo Black Metallic

INTERIOR:

Colours are representative only. See your Ford of Canada Dealer for actual paint/trim options.

EXTERIOR



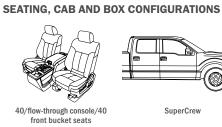
Ingot Silver Metallic



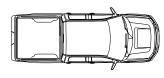
Tuxedo Black Metallic



Standard







SuperCrew

5.5-ft. Box Size

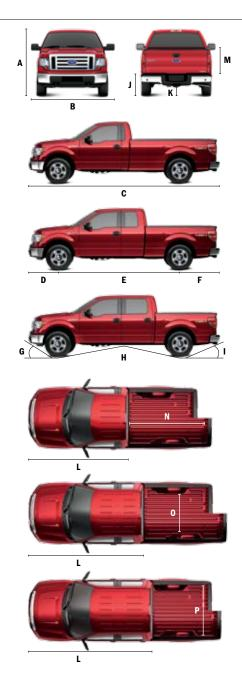




TECHNICAL SPECIFICATIONS

DIMENSIONS

EXTERIOR mm (in.)	REGULAR CAB 4x2/4x4	SUPERCAB 4x2/4x4	SUPERCREW 4x2/4x4
A. Height – 5.5-ft. box	_ '	_ ′	1,899 (74.8)/1,927 (75.9
. Height – 6.5-ft. box	1,901 (74.8)/1,930 (76.0)	1,909 (75.2)/1,934 (76.1)	1,896 (74.6)/1,920 (75.6
A. Height – 8-ft. box	1,905 (75.0)/1,931 (76.0)	1,925 (75.8)/1,948 (76.7)	_
3. Width — Excluding mirrors	2,012 (79.2)	2,012 (79.2)	2,012 (79.2)
. Width – Excluding Infrois J. Width – Mirrors folded	2,141 (84.3)	2,141 (84.3)	2,141 (84.3)
B. Width — Including mirrors	2,464 (97.0)	2,464 (97.0)	2,464 (97.0)
Width — Including trailer tow mirrors	2,672 (105.2)	2,672 (105.2)	2,672 (105.2)
	2,012 (100.2)	2,072 (100.2)	
: Length – 5.5-ft. box : Length – 6.5-ft. box	5,416 (213.2)	5,889 (231.8)	5,889 (231.9) 6,194 (243.9)
c. Length – 8-ft. box	5,889 (231.8)	6,361 (250.4)	0,134 (243.3)
•			074 (00.0)
). Overhang — Front	974 (38.3)	974 (38.3)	974 (38.3)
. Wheelbase – 5.5-ft. box	-	-	3,671 (144.5)
. Wheelbase – 6.5-ft. box	3,198 (125.9)	3,671 (144.5)	3,976 (156.5)
. Wheelbase – 8-ft. box	3,671 (144.5)	4,143 (163.1)	-
. Overhang — Rear	1,244 (49.0)	1,244 (49.0)	1,244 (49.0)
i. Angle of approach — 5.5-ft. box	-	-	22.3°/23.8°
i. Angle of approach — 6.5-ft. box	22.4°/23.8°	23.1°/23.9°	22.4°/23.9°
i. Angle of approach — 8-ft. box	22.7°/23.5°	24.5°/25.5°	_ '
I. Ramp breakover angle — 5.5-ft. box	_	_	15.7°/14.8°
1. Ramp breakover angle — 6.5-ft. box	17.7°/17.1°	16.8°/15.4°	15.1°/13.9°
1. Ramp breakover angle — 8-ft. box	17.0°/15.7°	17.3°/15.4°	
. Angle of departure – 5.5-ft. box	_ ′	_ '	22.9°/24.0°
. Angle of departure — 6.5-ft. box	23.9°/25.3°	23.8°/25.1°	22.8°/23.8°
. Angle of departure — 8-ft. box	24.6°/26.1°	24.8°/26.0°	_
Load floor height – 5.5-ft. box	2 7 2 0.1	2.10 / 2010	838 (33.0)/861 (33.9)
l. Load floor height — 6.5-ft. box	867 (34.1)/897 (35.3)	858 (33.8)/887 (34.9)	834 (32.8)/853 (33.6)
. Load floor height — 8-ft. box	882 (34.7)/915 (36.0)	879 (34.6)/906 (35.7)	034 (32.0)/ 033 (33.0)
-	882 (34.1)/913 (30.0)	819 (34.0)/900 (33.1)	
(. Ground clearance — 5.5-ft. box	200 (8 2) (216 (8 5)	219 (9.6) (214 (9.4)	201 (7.9)/211 (8.3)
(. Ground clearance — 6.5-ft. box	209 (8.2)/216 (8.5)	218 (8.6)/214 (8.4)	203 (8.0)/207 (8.1)
(. Ground clearance – 8-ft. box	215 (8.5)/214 (8.4)	236 (9.3)/231 (9.1)	
Cab length	3,209 (126.3)	3,681 (144.9)	3,981 (156.7)
NTERIOR mm (in.)			
st Row			
lead room	1,042 (41.0)	1,042 (41.0)	1,042 (41.0)
Shoulder room	1,691 (66.6)	1,674 (65.9)	1,674 (65.9)
lip room	1,536 (60.5)	1,536 (60.5)	1,536 (60.5)
eg room	1,051 (41.4)	1,051 (41.4)	1,051 (41.4)
nd Row			
lead room	_	1,007 (39.7)	1,024 (40.3)
houlder room	_	1,668 (65.7)	1,664 (65.5)
lip room	_	1,662 (65.4)	1,642 (64.6)
.eg room	_	847 (33.4)	1,104 (43.5)
CARGO BOX	5.5-ft. Box	6.5-ft. Box	8-ft. Box
olume L (cu. ft.)	1,570 (55.4)	1,855 (65.5)	2,301 (81.3)
1 I.Inside height mm (in.)	569 (22.4)	569 (22.4)	569 (22.4)
l. Length at floor mm (in.)	1,703 (67.0)	2,002 (78.8)	2,475 (97.4)
). Width at wheelhouse mm (in.)	1,269 (50.0)	1,269 (50.0)	1,269 (50.0)
P. Maximum width at floor mm (in.)	1,656 (65.2)	1,656 (65.2)	1,656 (65.2)







TECHNICAL SPECIFICATIONS

$\textbf{CONVENTIONAL TOWING} - \textbf{MAXIMUM LOADED TRAILER WEIGHT RATINGS} \ \ \textbf{kg (lbs.)}$

			REGULAR CA	В			SUPERCAB				SUPERCREW			
ENGINE	AXLE RATIO	GCWR	126-in. WB 4x2	126-in. WB 4x4	145-in. WB 4x2	145-in. WB 4x4	145-in. WB 4x2	145-in. WB 4x4	163-in. WB 4x2	163-in. WB 4x4	145-in. WB 4x2	145-in. WB 4x4	157-in. WB 4x2	157-in. WB 4x4
3.5L EcoBoost ^{™1}	3.15	6,350 (14,000)	_	_	3,992 (8,800)	_	3,901 (8,600)	_	_	_	3,856 (8,500)	_	3,810 (8,400)	_
	3.31	6,350 (14,000)	_	_	_	3,901 (8,600)	_	3,810 (8,400)	_	_	_	3,720 (8,200)	_	3,629 (8,000)
	3.55	6,804 (15,000)	_	_	4,445 (9,800)	_	_	_	_	_	_	_	_	_
		6,895 (15,200)		_	_	4,445 (9,800)	4,445 (9,800)	_	_	_	_	_	_	_
		6,940 (15,300)	_	_	-	-	_	-	_	_	4,445 (9,800)	_	4,400 (9,700)	_
		6,985 (15,400)		-	-	-	-	4,445 (9,800)	-	_	-	-	-	-
		7,031 (15,500)	-	-	-	-	-	-	-	-	-	4,400 (9,700)	-	4,355 (9,600)
	3.73	6,895 (15,200)		_	-	4,445 (9,800)	_	-	_	_	-	_	_	-
		6,985 (15,400)		-	-	-	-	4,445 (9,800)	-	-	-	-	-	-
		7,031 (15,500)	-	_	-	-	-	-	-	-	-	4,400 (9,700)	-	4,355 (9,600)
		7,575 (16,700)	-	-	5,126 (11,300) ²	-	-	-	-	-	_	. -	-	-
		7,666 (16,900)	-	_	_	-	5,126 (11,300)3	-	-	-	5,126 (11,300)3	· -	-	. –
		7,711 (17,000) 7,757 (17,100)	-	-	-	5,126 (11,300) ²	-	E 100 (11 200)	5,126 (11,300) ²	- - - - - - - - - - - - - - - - - - -	, -	5,126 (11,300) ³	5,126 (11,300)	5,080 (11,200)
	4.10	7,757 (17,100)	_	_	_	- (11,300)	_	5,126 (11,300)		- 5,080 (11,200)	-	5,126 (11,300)		5,080 (11,200
3.7L Ti-VCT	3.55	4 717 (10 400)	2,495 (5,500)											
4-Valve V6 FFV	3.33	4,717 (10,400)			2,540 (5,600)	_		_						
4-valve voi i v	3.73	1	2,722 (6,000)	2 EQC (E 700)	2,540 (5,000)									
	3.13	5,035 (11,100)		2,586 (5,700) -	2,767 (6,100)	2,631 (5,800)	2,631 (5,800)	2,495 (5,500)	_	_	2,586 (5,700)	_	_	_
5.0L Ti-VCT	3.31	5,851 (12,900)	3.583 (7.900)	_	_	_	_	_	_	_	_	_	_	_
4-Valve V8 FFV	1	6,124 (13,500)		_	3,810 (8,400)	_	3,674 (8,100)	_	_	_	3,629 (8,000)	_	3,583 (7,900)	_
	3.55	5,851 (12,900)		3,447 (7,600)	_ , , ,	_	_ , , , ,	_	_	_	_ , , , , ,	_		_
	1		3,765 (8,300)	_	_	_	_	_	_	_	_	_	_	_
		6,124 (13,500)		-	_	3,720 (8,200)	_	3,538 (7,800)	-	_	3,629 (8,000)	3,493 (7,700)	3,583 (7,900)	3,402 (7,500)
		6,759 (14,900)	_	_	4,445 (9,800)	_	4,309 (9,500)	_	_	_	_	_	_	_
	3.73	6,033 (13,300)	_	3,629 (8,000)	-	_	_	_	_	_	_	_	_	_
		6,759 (14,900)	_	_	_	_	_	_	_	_	4,264 (9,400)	_	4,218 (9,300)	_
		6,849 (15,100)		_	_	4,445 (9,800)	_	4,264 (9,400)	_	_	_	4,218 (9,300)	-	4,128 (9,100)
		6,940 (15,300)	-	-	4,536 (10,000) ²	4,400 (9,700) ²	-	-	4,355 (9,600) ²	4,218 (9,300) ²	-	-	-	-
6.2L 2-Valve	3.73	6,124 (13,500)	_	_	_	_	_	_	_	_		3,266 (7,200)4	_	_
V8 Gas		7,757 (17,100)	-	-	-	-	-	-	-	-	5,126 (11,300)3	5,035 (11,100)3	-	-
	4.10	5,625 (12,400)	-	-	-	-	-	-	-	-	-	-	-	-
		6,668 (14,700)	_	_	_	_	_	_	_	-	_	-	-	-

¹3.5L EcoBoost available early 2011. ²Requires Heavy-Duty Payload Package. ³Requires Max. Trailer Tow Package. ⁴Ford Harley-Davidson™ F-150 and LARIAT LIMITED only.





TECHNICAL SPECIFICATIONS

POWERTRAINS

	3.7L 4-VALVE V6	3.5L 4-VALVE ECOBOOST V6	5.0L 4-VALVE V8	6.2L 2-VALVE V8	
Configuration	Ti-VCT DOHC	Ti-VCT DOHC	Ti-VCT DOHC	VCT SOHC	
Fuel injection	Sequential Electronic	Direct Injection	Sequential Electronic	Sequential Electronic	
Engine control system	Electronic	Electronic	Electronic	Electronic	
Induction system	Naturally aspirated	Twin-turbocharged, intercooled	Naturally aspirated	Naturally aspirated	
Battery	12-volt; 750-CCA/ 78-amp-hr	12-volt; 750-CCA/ 78-amp-hr	12-volt; 750-CCA/ 78-amp-hr	12-volt; 750-CCA/ 78-amp-hr	
Cooling system	Pressurized series flow	Pressurized series flow	Pressurized series flow	Pressurized series flow	
Cylinders	6	6	8	8	
Cylinder head	Aluminum	Aluminum	Aluminum	Aluminum	
Block material	Aluminum	Aluminum	Aluminum	Cast iron	
Bore/Stroke	3.76-in./3.41-in.	3.64-in./3.41-in.	3.63-in./3.65-in.	4.02-in./3.74-in.	
Compression ratio	10.5:1	10.0:1	10.5:1	9.8:1	
Horsepower/rpm	302 @ 6,500	365@5,000	360 @ 5,500	411 @ 5,500	
Torque lbft./rpm	278@4,000	420@2,500	380 @ 4,250	434@4,500	
Recommended fuel	Regular unleaded or E85	Regular unleaded	Regular unleaded or E85	Regular unleaded	
Transmission	6-speed auto. with tow/haul	6-speed auto. with tow/haul	6-speed auto. with tow/haul	6-speed auto. with tow/haul	
Estimated Fuel Consumption Ratings ¹ L/100 km (mpg)					
4x2 city 4x2 hwy.	12.6 (22) 8.8 (32)	Certification Pending Certification Pending	14.0 (20) 9.6 (29)	16.9 (17) 11.4 (25)	
4x4 city 4x4 hwy.	13.4 (21) 9.7 (29)	Certification Pending Certification Pending	15.0 (19) 10.5 (27)	18.3 (15) 12.7 (22)	

MECHANICAL

Rear (rotor diameter)

FRONT SUSPENSION	
Туре	Coil-over-shock
Axle (rating @ ground)	1,429 kg (3,150 lbs.) – 1,837 kg (4,050 lbs.)
REAR SUSPENSION	
Туре	Solid axle
Axle (rating @ ground)	1,588 kg (3,500 lbs.) – 2,177 kg (4,800 lbs.)
STEERING	
Assist	Electric power-assisted steering (n/a with 6.2L V8 engine)
	Hydraulic power-assisted steering (6.2L V8 engine only)
BRAKES	
Туре	4-wheel vented-disc ABS
Front (rotor diameter)	351-mm (13.8-in.)

348-mm (13.7-in.)

MAXIMUM PAYLOAD WEIGHT RATINGS kg (lbs.)

	MAX. GVWR	REGULAR CAI 126-in. WB	3 145-in. WB	SUPERCAB 145-in. WB	163-in. WB	SUPERCREW 145-in. WB	157-in. WB
4x2							
3.5L EcoBoost	3,198 (7,050) 3,221 (7,100) 3,334 (7,350) 3,402 (7,500) 3,425 (7,550) 3,720 (8,200)	- - - - -	934 (2,060) - - - - 1,388 (3,060) ²	816 (1,800) - - 803 (2,070) ³ - -	- - - - - 1,211 (2,670) ²	- 798 (1,760) 803 (1,880) ³ - -	- 758 (1,670) - - 803 (2,000) ³
3.7L V6 FFV	2,926 (6,450) 3,039 (6,700) 3,062 (6,750) 3,084 (6,800)	776 (1,710) - - -	- - 862 (1,900) -	- 726 (1,600) - -	- - -	- - - 735 (1,620)	- - -
5.0L V8 FFV	3,016 (6,650) 3,198 (7,050) 3,221 (7,100) 3,720 (8,200)	826 (1,820) - - -	- 953 (2,100) - 1,388 (3,060) ²	- 826 (1,820) - -	- - - 1,211 (2,670) ²	- - 816 (1,800) -	- - 753 (1,660) -
6.2L 2-Valve V8 Gas	3,289 (7,250) 3,334 (7,350)	-	_	- -	-	640 (1,410) ⁴ 762 (1,680) ³	-
4x4							
3.5L EcoBoost	3,266 (7,200) 3,334 (7,350) 3,470 (7,650) 3,493 (7,700) 3,720 (8,200)	- - - -	907 (2,000) - - - - 1,297 (2,860) ²	798 (1,760) - - 943 (2,080) ³ -	- - - - 1,107 (2,440) ²	721 (1,590) - 889 (1,960) ³ -	- 735 (1,620) - 857 (1,890) ³
3.7L V6 FFV	3,016 (6,650) 3,130 (6,900) 3,153 (6,950)	758 (1,670) - -	- - 844 (1,860)	- 685 (1,510) -	- - -	_ _ _	- - -
5.0L V8 FFV	3,084 (6,800) 3,266 (7,200) 3,334 (7,350) 3,720 (8,200)	780 (1,720) - - -	- 925 (2,040) - 1,256 (2,770) ²	- 762 (1,680) - -	- - - 1,070 (2,360) ²	- 708 (1,560) - -	- - 712 (1,570) -
6.2L 2-Valve V8 Gas	3,334 (7,350) 3,493 (7,770)	-		-		558 (1,230) ⁴ 803 (1,770) ³	

¹Fuel consumption ratings based on Transport Canada approved test methods. Actual fuel consumption may vary. ²Requires Heavy-Duty Payload Package. ³Requires Max. Trailer Tow Package. ⁴Ford Harley-Davidson™ F-150 and LARIAT LIMITED only.





FACTORY OPTIONS ENHANCE FUNCTIONALITY













FORD WORK SOLUTIONS™ help increase your productivity with smart options like the CABLE LOCK (A) by Master Lock.® This 10-ft. vinyl-coated, retractable, braided-steel cable spools out of a rugged case mounted right in your cargo box, making it easy to secure your gear. There's also an available INTERNET-CAPABLE IN-DASH COMPUTER (B) featuring Garmin® navigation, hands-free calling, and a convenient touch screen with wireless keyboard.¹ The available Tool Link™ system uses RFID (radio frequency ID) technology from DEWALT® to help track your tools before and after each job.² The available Crew Chief™ fleet management system¹ from Microlise™ helps track your vehicles and keep them in shape with maintenance reports.³

STOWABLE BED EXTENDER (C) folds out, clamps together and secures with a bolt-action latch. Made of rugged fiberglass-reinforced polypropylene, this optional 21-in.-tall barrier lets you haul with the tailgate down or secure smaller loads with the tailgate up.4

 $\hbox{\bf COMPLETELY FLAT LOAD FLOOR (D)} \ \ \hbox{on SuperCab} \ \ \hbox{and SuperCrew models is the only one available in the class. With the one-touch 60/40 split rear seat folded up on SuperCrew (shown), you've got 1,696 L (59.9 cu. ft.) of cargo space to fill.$

NEW 110-VOLT POWER INVERTER (E) is conveniently located on the back of the available flow-through centre console.

NEW POWER-TILT/-TELESCOPING STEERING COLUMN (F) includes a memory feature that allows 2 different drivers to store their unique settings and recall them in an instant. Standard on KING RANCH,™ PLATINUM, the new LARIAT LIMITED and Ford Harley-Davidson™ F-150.

- ⁴Some features are unavailable while driving. Optional on XL, STX and XLT. Not available with SYNC or Sirius Satellite Radio. See your Ford of Canada Dealer for details.
- ²Tool Link system cannot read tagged items stored in metal tool boxes.
- ³Service fee required.
- ⁴Shown with aftermarket bedliner.





FORD CUSTOM ACCESSORIES



















Also available:

APPEARANCE

Chrome Grille Inserts Chrome Exhaust Tip

BED PRODUCTS

Bed Extender

Bed Mats
Sport Liner
Sport Liner Carpeted Protector by BedRug™
Hard-Folding Tonneau Cover by REV®¹
Soft-Folding Tonneau Cover by TruXedo®¹
Soft Roll-up Tonneau Cover by Advantage¹

ELECTRONICS

HitchScan™ Rear Park Assist Sensor and Hitch Step by EchoMaster®¹
Portable Navigation Systems by Garmin®¹
Remote Start Systems
Vehicle Security System

WHEELS

Wheel Locks

INTERIOR

Soft Cargo Organizers and Cargo Cooler Bag Auto-Dimming Rear View Mirror Ash Cup/Coin Holder with or without Lighter Element

CARGO MANAGEMENT SYSTEM

Cleat Tie-Downs
Load Bars
Bed Divider Kits
Cargo Storage Sidebox
Front Header Bar
Bed Side Rails
Tailgate Liner

EXTERIOR

Chrome Hood Deflectors

Power and Manual Sliding Rear Window
Racks and Carriers by THULE®1

Sportz® Truck Tents by Napier1

Hood Deflectors
Moonroof Deflector
Retractable Rear Step by Bestop1
Retractable Side Bed Steps

Side Window Deflectors

Splash Guards
Locking Fuel Plug

Trailer Towing Accessories



Ford of Canada warrants that its authorized Dealers will repair or replace any Genuine Ford Accessory that is properly installed by the authorized Dealer that sold the accessory and found to be defective in factory-supplied materials or workmanship. The accessory will be warranted for whichever provides you the greatest benefit: 12 months/20,000 km (whichever occurs first), or the remainder of your 36-month/60,000-km (whichever occurs first) Basic Coverage in the New Vehicle Limited Warranty. Contact your local Ford of Canada Dealer for details.

Ford Licensed Accessories (FLA) are warranted by the accessory manufacturer's limited warranty. The warranty coverage will vary by accessory manufacturer. Ford Licensed Accessories are fully designed and developed by the accessory manufacturer and have not been designed or tested to Ford Motor Company engineering requirements. Contact your local Ford of Canada Dealer for details regarding the accessory manufacturer's limited warranty and/or for a copy of the FLA product limited warranty offered by the accessory manufacturer.

1 Ford Licensed Accessories. INVISION is a trademark of Audiovox Corporation. Garmin is a registered trademark of Garmin Ltd. THULE is a registered trademark of Thule Sweden AB.





Our commitment to you... Peace-of-Mind Protection

- Basic Coverage: 3 years/60,000 km

- Powertrain Limited Warranty: 5 years/100,000 km

Corrosion Warranty: 5 years/unlimited distance

- Roadside Assistance: 5 years/100,000 km

Certain conditions apply. For more information on these warranties and coverages, ask your local Ford of Canada Dealer or visit ford.ca.

Ford Extended Service Plan

Help protect your investment and add to your peace of mind by complementing your vehicle purchase or lease with a Ford Extended Service Plan (ESP). Ford ESP protects you against unexpected repair costs after your New Vehicle Basic Warranty expires by covering many vehicle components. Enjoy the drive even more by complementing your ESP with a prepaid maintenance plan, which covers all required scheduled maintenance for your vehicle, plus 8 wear items. See your Ford of Canada Dealer for details.

Ford Credit

Get the ride you want. Whether you plan to lease or finance, you'll find the choices that are right for you at Ford Credit. Ask your local Ford of Canada Dealer for details or check us out at fordcredit.ca.

For prompt, courteous answers to your questions: Ford Customer Relationship Centre 1-800-565-3673 Ford Credit Customer Service Centre 1-877-636-7346





Drive smart.

With available exclusives like the latest Ford SYNC® and Ford Work Solutions, Ford Trucks offer you more innovative technology and productivity tools than ever before.



Drive green.

Ford offers 30 vehicles that get 8.3L/100 km (34 mpg) highway or better.¹



Drive quality.

The ultimate proving ground for Ford's quality commitment is your driving experience. Drive one and you'll feel it.



Drive safe.

As awarded by the Insurance Institute for Highway Safety (IIHS), Ford has earned more "Top Safety Picks" in 2010 than any other automaker.

'2011 and 2010 model year ratings: 8.3L/100 km highway and 12.7L/100 km city or better on 30 vehicles, based on powertrain and body style. Fuel consumption ratings based on Transport Canada approved test methods. Actual fuel consumption may vary based on road conditions, vehicle loading, vehicle equipment and driving habits.

Please note: The electronic version of the Ford of Canada vehicle brochure is a condensed version of the original printed version.

Competitive comparisons are based on 2010/2011 competitive models, publicly available information and Ford data at the time of printing of the 2011 original printed version. Some features discussed may be optional. Vehicles shown may contain optional equipment. Features shown may be offered only in combination with other options or subject to additional ordering requirements or limitations. Dimensions shown may vary due to optional features and/or production variability. Following publication of the 2011 original printed brochure, certain changes in standard equipment, options and the like, or product delays may have occurred which would not be included in these pages. Your Ford of Canada Dealer is your best source for up-to-date information. Ford Motor Company of Canada, Limited, reserves the right to change product specifications at any time without incurring obligations. Colours may not be exactly as illustrated. Please see your sales consultant for specific colour and model availability. Please visit your local dealer or ford.ca for complete vehicle details.

ford.ca



