Deloitte.

FACTS II Proposed PMO Methodologies March 2016

Management Processes

The domains represent the processes that aid the structuring, investigation, analysis, decision-making and communication of the project.



Project Management

The project structure and schedule for planning and managing all activities and tasks on the project, as well as reporting the status of the project.

Tools

- Microsoft Project Work Plan (MPP)
- Project Management Center (PMC)
- Weekly Status Report (PPT)
- Sprint Management Plan (TFS)
- Daily Burn Down Chart (Excel)

Metrics

Project Management:

- Schedule Performance Index (SPI)
- % Completion of Planned Tasks

Development Management:

- Burn Down (By Sprint, Across Sprint)
- Velocity Status

Meeting Frequency

Project Management

- Weekly Status Update Weekly
- Monthly Steering Committee Monthly

Development Management

- Daily SCRUM Daily
- Sprint Planning Sprint
- Sprint Reviews Sprint
- Retrospectives Sprint



Risk Management

A "risk" is an event that has not occurred that will, if it does occur, impact the project schedule, scope, budget, or quality.

Tools

· Tool TBD during Sprint 0

Metrics

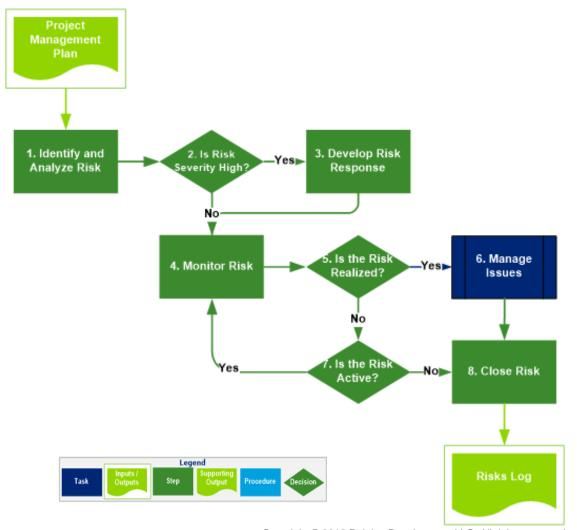
- # of Risks
- · # Risk converted to Issues
- Impact
- · Probability

Tracked Characteristics

- · State: Active, Closed
- Severity: Critical, High, Medium, Low
- Category: Cost, Resources, Schedule, Scope

Meeting Frequency

• Minimum weekly / or as required



Issue Management

An "issue" is an event that has occurred that will impact the project schedule, scope, budget, or quality.

Tools

· Tool TBD during Sprint 0

Metrics

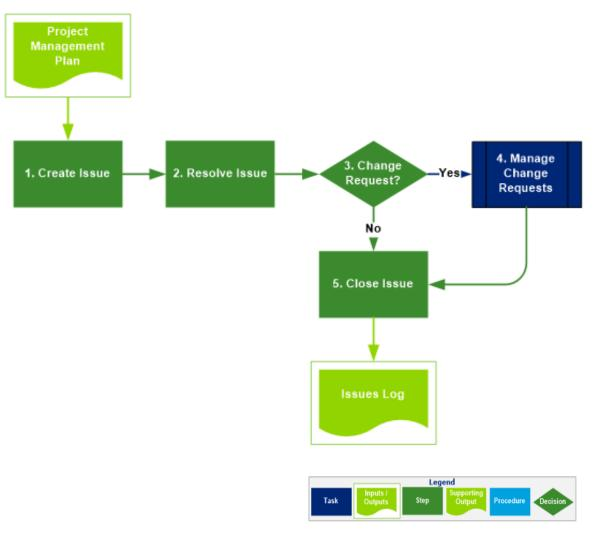
- # of Issues by team
- # of Issues overdue

Tracked Characteristics

- · State: Active, Closed
- Priority: Critical, High, Medium, Low

Meeting Frequency

· Minimum weekly / or as required



Action Item Management

An "action item" is an assignment to do some work or address a question that can be addressed without formal or detailed work planning.

Tools

· Tool TBD during Sprint 0

Metrics

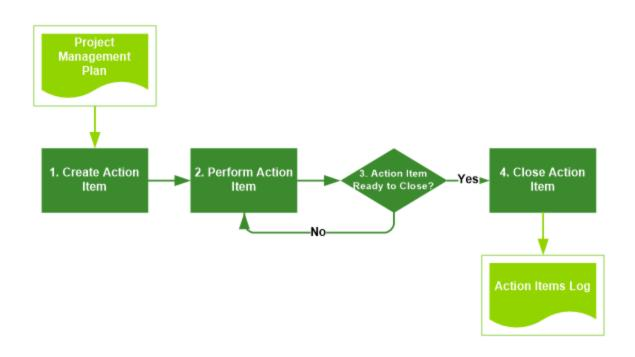
- · # of Action Items
- # of Action Items overdue

Tracked Characteristics

- State: New, Open, Fix in Progress, Closed
- Priority: Critical, High, Medium, Low

Meeting Frequency

Weekly





Deliverables Management

A "deliverable" is any work product that is signed-off and put under change control as a unit.

Tools

 Deliverables Log (Excel) – Would be for Sprint 0 or anything that resides outside of a sprints 1-12

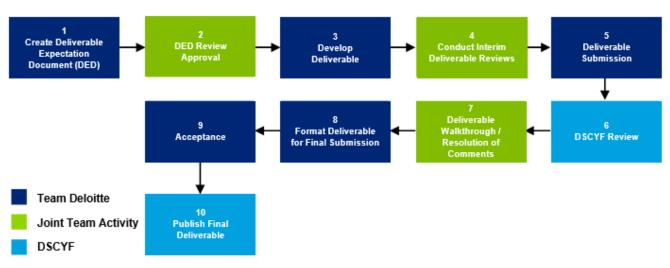
Metrics

- # of deliverables approved
- # of deliverables submitted on time
- # of deliverables approved on time

Meeting Frequency

- During Sprint 0 this would be in line with the weekly status meeting as an update
- After Sprint 0 would be on a monthly basis for deliverables outside of sprints

Deliverable Development Process



Quality Management

The application of planned, structured activities to help verify that the project employs all processes needed to create high-quality Deliverables that meet DSCYF's requirements.

Tools

 This will be decided as part of the project management plan deliverable within Sprint 0

Quality Measures

- Process Quality
- Sprint Quality
- Code Quality
- · Communication Quality
- Flushed out as part of PMP in sprint 0

Meeting Frequency

· On-going



Quality Management

Monthly Trending Key Quality Metrics Dashboard – The below is a sample and the specific dashboard will be finalized as part of the Sprint 0 project management plan deliverable

Monthly Trending Key Quality Metrics Dashboard

KPI Category	Aug 2015	Sept 2015	Oct 2015	Nov 2015	Dec 2015	Jan 2016
Team Moral						
Stakeholder Confidence						
Code Quality						
Sprint Quality						
Process Adherence						

Scope Management

Verifies that the project includes the required work to successfully complete the project and that critical changes are managed and properly communicated to affected stakeholders.

Tools

Tool TBD during Sprint 0

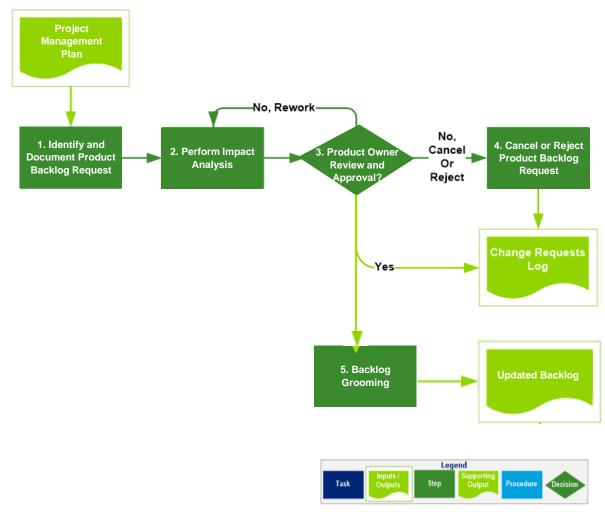
Metrics

- Scope Volatility
- # of Change Requests logged

Tracked Characteristics

Meeting Frequency

· Weekly / or as needed



Communication Management

The below is sample material and the final numbers and formats will be defined as part of communications management plan within sprint 0

Tools

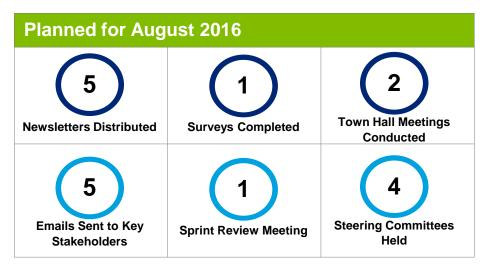
- · Stakeholder Involvement & Expectations
- Weekly Status Report (slide 5)
- · Project Meeting Schedule

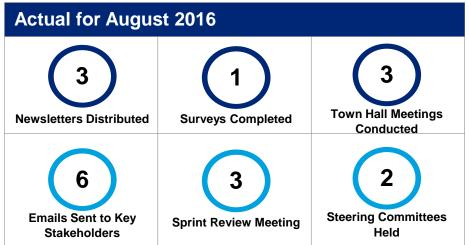
Metrics

- · Stakeholder Engagement
- · Communication Metrics

Channels

- Newsletter
- Surveys
- Town Hall Meetings
- Emails
- · Sprint Review Meeting
- Steering Committees





Consolidated PMO Metrics

Consolidated PMO Metrics – The below is a sample and the specific dashboard will be finalized as part of the Sprint 0 project management plan deliverable

#	Process	Metric	Tools
1	Project Management	 Schedule Performance Index (SPI) % Completion of Planned Tasks Burn Down (By Sprint, Across Sprint) Velocity Status 	 Microsoft Project Work Plan (MPP) Project Management Center (PMC) Weekly Status Report (PPT) Sprint Management Plan (TFS) Daily Burn Down Chart (Excel)
2	Risk Management	# of Risks # Risk converted to Issues Impact Probability	Risks Log located in TFS
3	Issue Management	# of Issues by team # of Issues overdue	Issue Log located in TFS
4	Decision Management	# of Past Due Decisions # of Decisions Made	Decision Log located in TFS
5	Action Items Management	# of Action Items # of Action Items overdue	Action Items Log located in TFS
6	Deliverables Management	 # of Deliverables approved # of Deliverables submitted on time # of Deliverables approved on time 	Deliverables Log (Excel)
7	Quality Management	Process quality Code quality Sprint quality Communication quality	
8	Scope Management	Scope Volatility # of Change Requests logged	• TFS
9	Communication Management	Stakeholder Engagement Communication Metrics	 Stakeholder Involvement & Expectations Weekly Status Report Project Meeting Schedule
10	Resource Management	Resource Availability	Resource Plan (Excel)Non-Labor Resource Plan (Excel)
11	Organization Structure & Governance		Organizational Chart RACI Matrix
12	Financial Management	Planned Payment Points Actual Payment Points	Payment Point Schedule (Excel) Copyright © 2016 Deloitte Development LLC. All rights reser