- CLEANING & INSPECTION
- TESTING AND TROUBLE SHOOTING
- XPRESS ULTRA FIBER CONNECTORS
- INSTALLATION KITS



## **TABLE OF CONTENTS:**

XPRESS ULTRA FIELD TERMINATION CONNECTORS

SC Xpress Ultra™ Fiber Connectors	Page 2
LC Xpress Ultra™ Fiber Connectors	Page 3
ST Xpress Ultra™ Fiber Connectors	Page 3
CLEANING & INSPECTION	
Optical Connector Contamination	Pages 5 - 6
Xpress Ultra™ Cleaner	Pages 7 - 8
Xpress Ultra™ Cleaner Replaceable Cartridge	Page 8
Xpress Ultra™ Cleaner Mini	Page 9
Xpress Ultra™ Cleaner MPO	Page 9
Xpress Ultra™ Cassette Cleaner	Page 10
Cleaning Accessories	Page 10
TEST & TROUBLESHOOTING	
Xpress Ultra™ Source	Page 12
Interchangeable Modules	Page 12
Xpress Ultra™ Meter	Page 13
Xpress Ultra™ Checker	Page 13
KITS	
Xpress Ultra™ Field Installation Kit	Page 4
Xpress Ultra™ Fiber Cleaning Kit	Page 11

## SMART SOLUTIONS FOR THE FIBER OPTIC INDUSTRY



## TERMINATE

The Xpress Ultra<sup>™</sup> Installation Kit contains everything needed for installation of SC and LC Xpress Ultra<sup>™</sup> PLUS connectors. No epoxy, polishing film, or other consumables are required, and there is no need for electrical power, allowing installers to get in and out of installation sites quickly.



Quick and easy solutions to troubleshoot and test your fiber optic network.





## **CLEAN**

Introducing the new cleaners for MPO, SC, and LC optical connectors. Expanding its lineup of optical cleaners, OCC is able to respond to an even wider range of its customers needs.



The OCC Xpress Ultra™ Field Installable Connector is a pre-polished, pre-assembled connector that uses index matching gel. An internal mechanical grip gently, but effectively, holds the fiber in place and can be installed in under 2 minutes. Without polishing or adhesives, the OCC Xpress Ultra™ Field Installable Connector makes on-site installations quick and easy, diminishing the need for epoxy curing and hand polishing at the worksite.

**EASY INSTALLATION** 

**IN UNDER 2 MINUTES** 

The OCC Xpress Ultra™ Fiber Connector is a pre-polished, preassembled connector compatible with standard SC and LC connectors. No epoxy is required as an internal mechanical grip effectively holds the fiber in place and can be installed in under 2 minutes. Without polishing or adhesives, the Xpress Ultra<sup>™</sup> makes on-site installations quick and easy, diminishing the need for epoxy curing and hand polishing at the work site. The Xpress Ultra<sup>™</sup> comes with an assembly jig and fiber holder for 250µm and 900µm tight buffered fiber, ensuring accurate alignment and fiber cleave when terminating.



### **FEATURES**

- Mechanical Splice (index matching gel)
- Highly Stable & Reliable
  - Perfect Performance
    - Compact Package
    - RoHS Compliant
- Finished Connector meets UL94-V0 Flammability Rated
- TIA/EIA 568-C.3 Compliant

### XPRESS ULTRA™ FIBER SC CONNECTOR

SPECIFICATION	SINGLEMODE	MULTIMODE
For Xpress Ultra SC	TYPICAL	
Insertion Loss	0.2dB (PC) and 0.3dB (APC)	0.1dB
Return Loss	55dB (PC), 60dB (APC)	35dB
Durability	<0.1dB change, 500 matings	
Operating Temperature	-40°C to +75°C	
Tensile	TIA/EIA 568-B.3	
Intermateability	IEC 61754-4	

Note: Specifications shown above were obtained using OCC recommended products and procedures. Bulk packaging available upon request.

PART NUMBER	DESCRIPTION HOUSING		BOOT COLOR
RFC-SC6-12	Fiber Conn, Pre-Polished, SC, 62.5, 250/900, 12 Pack with tool	Beige	White
RFC-SC5-12	Fiber Conn, Pre-Polished, SC, 50um, 250/900, 12 Pack with tool	Black	White
RFC-SC5G-12	Fiber Conn, Pre-Polished, SC, OM3/OM4, 250/900, 12 Pack with tool	Aqua	White
RFC-SC8-12	Fiber Conn, Pre-Polished, SC, SM, 250/900, 12 Pack with tool	Blue	White
RFC-SCAPC-12	Fiber Conn, Pre-Polished, SC, APC, 250/900, 12 Pack with tool	Green	White
RFC-SC6-2MM-12	*Fiber Conn, Pre-Polished, SC, 62.5, 2mm, 12 Pack with tool	Beige	White
RFC-SC5-2MM-12	*Fiber Conn, Pre-Polished, SC, 50um, 2mm, 12 Pack with tool	Black	White
RFC-SC5G-2MM-12	*Fiber Conn, Pre-Polished, SC, OM3/OM4, 2mm, 12 Pack with tool	Aqua White	
RFC-SC8-2MM-12	*Fiber Conn, Pre-Polished, SC, SM, 2mm, 12 Pack with tool	Blue	White
RFC-SCAPC-2MM-12	*Fiber Conn, Pre-Polished, SC, APC, 2mm, 12 Pack with tool	Green	White
RFC-SC6-3MM-12	*Fiber Conn, Pre-Polished, SC, 62.5, 3mm, 12 Pack with tool	Beige	White
RFC-SC5-3MM-12	*Fiber Conn, Pre-Polished, SC, 50um, 3mm, 12 Pack with tool	Black	White
RFC-SC5G-3MM-12	*Fiber Conn, Pre-Polished, SC, OM3/OM4, 3mm, 12 Pack with tool	Aqua	White
RFC-SC8-3MM-12	*Fiber Conn, Pre-Polished, SC, SM, 3mm, 12 Pack with tool	Blue	White
RFC-SCAPC-3MM-12	*Fiber Conn, Pre-Polished, SC, APC, 3mm, 12 Pack with tool	Green	White







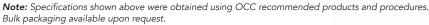
## **XPRESS ULTRA™ FIBER CONNECTORS**

#### **FEATURES**

- Mechanical Splice (index matching gel)
- Highly Stable & Reliable
  - Perfect Performance
    - Compact Package
      - RoHS Compliant
- Finished Connector meets UL94-V0 Flammability Rated

## XPRESS ULTRA™ FIBER LC CONNECTOR

SPECIFICATION	SINGLEMODE	MULTIMODE
For Xpress Ultra LC	TYPICAL	
Insertion Loss	0.2dB (PC) and 0.3dB (APC)	0.1dB
Return Loss	55dB (PC), 60dB (APC)	35dB
Durability	<0.1dB change, 500 matings	
Operating Temperature	-40°C to +75°C	
Tensile	TIA/EIA 568-B.3	
Intermateability	IEC 61754-4	



PART NUMBER	DESCRIPTION	HOUSING	BOOT COLOR
RFC-LC6-12	Fiber Conn, Pre-Polished, LC, 62.5, 250/900, 12 Pack with tool	Beige	White
RFC-LC5-12	Fiber Conn, Pre-Polished, LC, 50um, 250/900, 12 Pack with tool	Black	White
RFC-LC5G-12	Fiber Conn, Pre-Polished, LC, OM3/OM4, 250/900, 12 Pack with tool	Aqua	White
RFC-LC8-12	Fiber Conn, Pre-Polished, LC, SM, 250/900, 12 Pack with tool	Blue	White
RFC-LCAPC-12	Fiber Conn, Pre-Polished, LC, APC, 250/900, 12 Pack with tool	Green	White
RFC-LC6-2MM-12	*Fiber Conn, Pre-Polished, LC, 62.5, 2mm, 12 Pack with tool	Beige	White
RFC-LC5-2MM-12 *Fiber Conn, Pre-Polished, LC, 50um, 2mm, 12 Pack with tool Black		Black	White
RFC-LC5G-2MM-12 *Fiber Conn, Pre-Polished, LC, OM3/OM4, 2mm, 12 Pack with tool Aqua WI		White	
RFC-LC8-2MM-12 *Fiber Conn, Pre-Polished, LC, SM, 2mm, 12 Pack with tool		Blue	White
RFC-LCAPC-2MM-12	*Fiber Conn, Pre-Polished, LC, APC, 2mm, 12 Pack with tool	Green	White
RFC-LC6-3MM-12	*Fiber Conn, Pre-Polished, LC, 62.5, 3mm, 12 Pack with tool	Beige	White
RFC-LC5-3MM-12	*Fiber Conn, Pre-Polished, LC, 50um, 3mm, 12 Pack with tool	Black	White
RFC-LC5G-3MM-12	*Fiber Conn, Pre-Polished, LC, OM3/OM4, 3mm, 12 Pack with tool	Aqua	White
RFC-LC8-3MM-12	*Fiber Conn, Pre-Polished, LC, SM, 3mm, 12 Pack with tool	Blue	White
RFC-LCAPC-3MM-12	*Fiber Conn, Pre-Polished, LC, APC, 3mm, 12 Pack with tool	Green	White



### **FEATURES**

- Mechanical Splice (index matching gel)
- Highly Stable & Reliable
  - Perfect Performance
    - Compact Package
    - RoHS Compliant
- Finished Connector meets UL94-V0 Flammability Rated

## XPRESS ULTRA™ FIBER ST CONNECTOR

SPECIFICATION	SINGLEMODE	MULTIMODE
For Xpress Ultra ST	TYPICAL	
Insertion Loss	0.2dB (PC)	0.1dB
Return Loss	55dB (PC)	35dB
Durability	<0.1dB change, 500 matings	
Operating Temperature	-40 °C to 75 °C	
Tensile	TIA/EIA 568-B.3	
Intermateability	TIA/EIA 568-B.3	

Note: Specifications shown above were obtained using OCC recommended products and procedures. Bulk packaging available upon request.

PART NUMBER	DESCRIPTION	HOUSING	BOOT COLOR
RFC-ST6-12 Fiber Conn, Pre-Polished, ST, 62.5, 250/900, 12 Pk with tool Beige Beige		Beige	
RFC-ST5G-12 Fiber Conn, Pre-Polished, ST, OM3/OM4, 250/900, 12 Pack with tool		Natural	Aqua
RFC-ST8-12	Fiber Conn, Pre-Polished, ST, SM, 250/900, 12 Pack with tool	Blue	Blue



<sup>\* 2</sup>mm and 3mm options coming soon. Contact your OCC Sales Representative at 1-800-622-7711 for ordering information.

## XPRESS ULTRA™ INSTALLATION KIT



# **EASY INSTALLATION IN UNDER 2 MINUTES**

The Xpress Ultra™ Installation Kit contains everything needed for installation of SC and LC Xpress Ultra™ PLUS connectors. No epoxy, polishing film, or other consumables are required, and there is no need for electrical power, allowing installers to get in and out of installation sites quickly.

### **FEATURES**

- Fast installation to minimize on-site labor costs
- Compatible with conventional LC & SC connectors and adaptors
- Easy operation
- Quick assembly in under 2 minutes
- No adhesive or polishing required
- Compact tool without electric power

ORDER CODE	DESCRIPTION
RFCTK	Xpress Ultra™ Field Installation Kit with Flat Cleaver - Standard

DESCRIPTION	OCC PN
Xpress Ultra™ Field Installation Kit with Flat Cleaver - PREMIUM	RFCTK
Jacket and 250μm Fiber Stripper + 125μm Buffer Remover	RFCFS
Thermal Buffer Removal Tool	RFCTBRT
Replacement Blade Set	RFCTBRB
Lint Free Dry Wipes	RFCLFDW
Fiber Optic Cleaning Pen	RFCCP
Kevlar Scissors	RFCKS
Fiber Disposal Unit	RFCFD
Fine Permanent Marker Pen	RFCPMP
Fiber Checker	RFCSCSM
2.5mm to 1.25mm Adapter	RFCSCADAPT
Launch Cables	RFCLCB
OCC Soft Case & Termination Pad	RFCCASE
Precision Cleave Tool (Flat) - Standard	FOCT

## **OPTICAL CONNECTOR CONTAMINATION**

# WHAT DO THE STANDARDS SAY?

The test procedures specified by 568-C require tools and procedures for **ensuring connector quality**.

- End faces on cords and trunks shall be in accordance to IEC 6100-3-35.
- Use a microscope that is compatible with IEC 61300-3-35.
- The microscope must use adapters that are compatible with connectors.

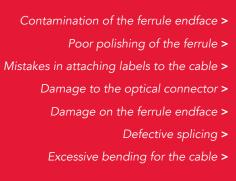
# WHAT IS IEC 61300-3-35?

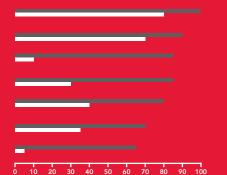
- A set of requirements for Fiber Optic connector quality.
- Designed to guarantee insertion loss and return loss performance
- Used as reference between supplier and customer
- Used as condition for accurate testing of components and links.

# GENERAL ACCEPTANCE CRITERIA

Separate criteria for different connector types and performance.

- SM-UPC IL <= 0.30dB/RL>55dB
- SM-APC IL <=0.35dB/RL>65dB
- MM-PC IL < 0.35dB</li>
- Multi Fiber SM IL <0.50dB/RL> 60dB
- Multi Fiber MM IL < 0.50dB





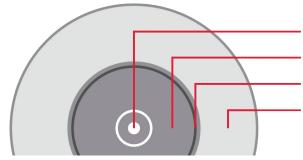
Cable Installers

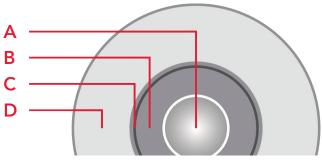
Network Installers

In a recent study, 98% of installers and 80% of network owners reported that issues with connector contamination was the greatest cause of network failure.

Source of data NTT

### **EXAMPLE OF FIBER ENDFACES AND RESPECTIVE ZONES**





### SINGLE MODE UPC

ZOI	NE NAME	SCRATCHES	DEFECTS
Α	CORE (0-25µm)	None	None
В	CLADDING (25-120µm)	No Limit <= 3μm None > 3μm	No Limit < 2µm 5 from 2-5µm None > 5µm
С	ADHESIVE (120-130µm)	No Limit	No Limit
D	CONTACT (130-250µm)	No Limit	None => 10µm

### MM CONNECTOR

	00			
ZONE NAME		SCRATCHES	DEFECTS	
Α	CORE (0-65µm)	None	4 <= 5μm None > 5μm	
В	CLADDING (65-120µm)	No Limit <= 3µm None > 3µm	No Limit < 2µm 5 from 2-5µm None > 5µm	
С	ADHESIVE (120-130µm)	No Limit	No Limit	
D	CONTACT (130-250µm)	No Limit	None => 10µm	

## **OPTICAL CONNECTOR CONTAMINATION**

## WHAT HAPPENS IF THE OPTICAL **CONNECTOR ENDFACE BECOMES CONTAMINATED?**

Examples of common contaminants adhering to end face:









**Hand Lotion** 

Fiber Residue

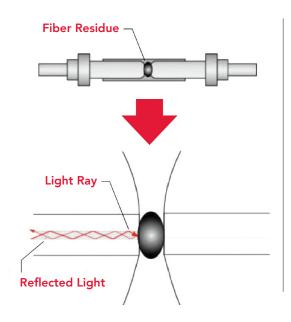
**Dirt and Dust** 

Troubles caused by connector end face contamination:

Light is transmitted poorly or not at all.

Light is reflected back to connection point\*

\*returning to the transmission point, causing equipment breakdown or bit errors.

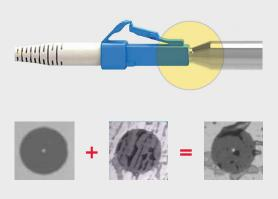


## Optical connector must have no contamination prior to mating

What can happen when the optical end face is dirty? The beam of light may not be able to travel through the core. Optical connectors become contaminated from a variety of reasons. Usually 2 - 15 micron sized contaminants will have an impact on the signal transmission and could cause damage to the optical end face. The majority of network down time is caused by optical connector contamination.

Light beam is prevented from passing through due to contaminants on the end face, resulting in light reflection.

### WHAT CAN HAPPEN WHEN CONTAMINANTS ADHERE TO THE CORE?



Contaminants at the side of the ferrule prevent light from properly passing through due to poor alignment.

### Mating a clean connector to a dirty connector

When the unclean optical connector is mated, the contaminant is forced into the ferrule and may become permanently damaged. In this situation, the damage cannot be removed with an optical cleaner.

When contaminants adhere to the core, they will cause increase in signal interruption and increase amount of insertion loss and degradation of return loss. Also, these kinds of contaminants can cause chips, pits, and scratches in the connector end face under the pressure of the physical connection. Large contaminants can result in gaps in the physical connection, resulting in increased loss. These kinds of contaminants can actually spread and migrate by the physical connection.

## **CLEAN CONNECTORS EVERY TIME**

for MPO

Xpress Ultra™ **Mini** 

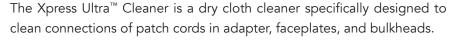
XPRESS ULTRA™ CLEANER

FOR FIBER CLEANING



### **FEATURES**


- Designed for all types of connectors
- Compact size for easy hand held operations
- Dry clean without the use of harmful substances
- Cleaning micro fibers are densely stranded and debris free
- Replaceable cartridge
- Constructed with anti-static material
- 750+ cleanings per unit
- Easy pushing motion engages connector and initiates cleaner
- Extendable tip reaches recessed connectors
- Cleaning system rotates 180 for a full sweep








for LC, MU



## **XPRESS ULTRA™ CLEANER**

REPLACEMENT CARTRIDGE TYPE





Designed to especially work well with the LC/MU and SC/FC/ST/E-2000 connectors, this instrument cleans the ferrule end faces to remove dust, oil, and other debris without nicking or scratching the end face. The Xpress Ultra™ Fiber Optic Cleaner for simplex connections is a dry cloth cleaner specially designed to clean single fiber connectors. Designed as an adapter, the dust cap of the cleaner acts as an adapter for cleaning unmated connectors.

ORDER CODE	DESCRIPTION
RFCSC1	Xpress Ultra™ Cleaner 1.25 for LC, MU
RFCSC2	Xpress Ultra™ Cleaner 2.50 for SC, FC, ST, E-2000

SPECIFICATIONS	FICATIONS		
Product Name	Xpress Ultra™ Cleaner 1.25	Xpress Ultra™ Cleaner 2.50	
Compatible Connectors	MU, LC, PC and APC	SC, FC, ST, E-2000 PC and APC	
Attachment Color	Brown	White	

- Designed for all types of connectors
- Compact size for easy hand held operations
- Dry clean without the use of harmful substances
- Cleaning micro fibers are densely stranded and debris free
- Constructed with anti-static material
- 400+ cleanings per unit

# XPRESS ULTRA™ REPLACEMENT CARTRIDGES XPRESS ULTRA™ CLEANER 1.25 AND 2.50



OCC's Xpress Ultra™ Cleaner is composed of a replaceable cartridge containing the cleaning string and the retaining handle that holds it. The handle unit and the cartridge are sold as one unit, while replacement cartridges may also be purchased separately. Each pack contains three replacement cartridges (750+ cleanings for each cartridge).

ORDER CODE	DESCRIPTION
RFCRC1	Xpress Ultra™ Replacement Cartridge for 1.25 (LC, MU)
RFCRC2	Xpress Ultra™ Replacement Cartridge for 2.50 (SC, FC, ST, E-2000)

SPECIFICATIONS		
Product Name	Xpress Ultra™ Cleaner 1.25	Xpress Ultra™ Cleaner 2.50
Compatible Connectors		
Attachment Color	Brown	White

## XPRESS ULTRA™ CLEANER MINI



Designed to work well with the LC/MU and SC/FC/ST/E-2000 connectors, this instrument cleans the ferrule end faces to remove dust, oil, and other debris without nicking or scratching the end face. The Xpress Ultra™ Fiber Optic Cleaner for simplex connections is a dry cloth cleaner specially designed to clean single fiber connectors. Designed as an adapter, the dust cap of the cleaner acts as an adapter for cleaning unmated connectors.

ORDER CODE	DESCRIPTION	
RFCSCM1	Xpress Ultra™ Cleaner Mini 1.25 for LC, MU	
RFCSCM2	Xpress Ultra™ Cleaner Mini 2.50 for SC, FC, ST	

SPECIFICATIONS		
Product Name	Xpress Ultra™ Cleaner Mini 1.25	Xpress Ultra™ Cleaner MIni 2.50
Compatible MU, LC, PC and AF	MU, LC, PC and APC	SC, FC, ST, E-2000 PC and APC
Attachment Color	Brown	White

- Designed for all types of simplex connectors
- Compact size for easy hand held operations
- Dry clean without the use of harmful substances
- Cleaning micro fibers are densely stranded and debris free
- Constructed with anti-static material
- 400+ cleanings per unit
- Easy pushing motion engages connector and initiates cleaner
- Extendable tip reaches recessed connectors
- Cleaning system rotates 180 for a full sweep

## XPRESS ULTRA™ CLEANER FOR MPO



Designed to work with MPO connectors, this instrument cleans the ferrule end faces to remove dust, oil, and other debris without nicking or scratching the end face. The Xpress Ultra™ Cleaner for MPO is a dry cloth cleaner to clean MPO connector with "push and click" mechanism. Like the other Xpress Ultra™ Cleaner series, the cleaner the dust cap of the cleaner acts as an adapter for cleaning unmated connectors.

ORDER CODE	DESCRIPTION
RFCSCMPO	Xpress Ultra™ Cleaner MPO

SPECIFICATIONS	
Product Name	Xpress Ultra™ Cleaner MPO
Compatible Connectors	MPO, MTP
Compatible End Face	Compatible with flat and 8 degree angled endface with or without guide pins

- Designed for all types of multifiber connectors
- Cleans jumper end face both male and female
- Compact size for easy hand held operations
- Dry clean without the use of harmful substances
- Cleaning micro fibers are densely stranded and debris free
- Constructed with anti-static material
- 600+ cleanings per unit
- Easy pushing motion engages connector and initiates cleaner

## XPRESS ULTRA™ CASSETTE CLEANER





400+
CLEANINGS
FOR EACH

CLEANER

The Xpress $Ultra^{\scriptscriptstyleTM}$ Cassette Cleaner wipes away contam-
inants from optical connector end face with ease. Just as
with our previous products, the cleaning tape does not
produce dust, and provides special cleaning strength
while resisting foreign particles to mix into the tape. The
main body also is made from anti-static material. The tape
advance mechanism has been simplified, reducing the
number of assembly parts to a minimum and resulting in
cost reductions for both manufacturing and assembly.

ORDER CODE	DESCRIPTION
RFCCC	Xpress Ultra™ Cassette Cleaner

SPECIFICATIONS	
Product Name	Xpress Ultra™ Cassette Cleaner
Compatible Connectors	SC, MU, ST, E-2000, LC, MU, PC and APC
Cleanings	400+ (tape cannot be replaced)
Dimensions	W 115mm x H 55mm x D 25mm

- Designed for all types of connectors
- Compact size for easy hand held operations
- Dry clean without the use of harmful substances
- Cleaning micro fibers are densely stranded and debris free
- Constructed with anti-static material
- 400+ cleanings per unit

## **CLEANING ACCESSORIES**



### **4x4 NON-WOVEN WIPES**

Non-Woven cloth wipes can be used alone or with alcohol or solvents. Provides superior cleaning of fiber optic connector ferrules without risk of scratching or lint residue.



# FIBER OPTIC CLEANING PEN

This precision cleaner quickly cleans the end faces of fiber optic connectors, while eliminating electrostatic charge, which can attract airborne contaminants to the end face.



### **LINT FREE WIPES**

These inexpensive tissues can be used dry or with several cleaning solvents to clean off ferrule end faces or prepare fibers for termination and/or splicing.



### **CLEANING SOLVENT**

This fast-acting cleaner can be used with dry fiber wipes or tissues to remove dirt and soil from optical fibers prior to termination and fiber optic splicing or to clean the end of connector ferrules.



CLEANING STICK 1.25 OR 2.50

## XPRESS ULTRA™ FIBER CLEANING KIT



## XPRESS ULTRA™ FIBER CLEANING KIT

Ensure clean connectors every time. Most common problems when installing fiber occur at the connection point. OCC's Xpress Ultra™ Fiber Cleaning Kit contains everything you need for cleaning bare fiber, connector end faces, and adapters prior to field termination.

### **FEATURES**

- Simple to use
- Dry cloth cleaners specifically designed to clean loose connectors as well as connectors already located in a faceplate
- Effective at removing contaminates that negatively impact your fiber optic network
- Removes dust, lint, skin oil, water residue, 70% IPA residue, vegetable oil, and much more!

DESCRIPTION	OCC PN
Xpress Ultra Fiber Cleaning Kit	RFCCK
Cassette Cleaner Disposable	RFCCC
Xpress Ultra™ Cleaner 1.25	RFCSC1
Xpress Ultra™ Cleaner 2.50	RFCSC2
1 4x4 Non-Woven Wipes	RFCNWW
1 Solvent	RFCSOL
Fiber Optic Cleaning Pen	RFCCP
OCC Soft Case	RFCCASE

## XPRESS ULTRA™ SOURCE



Xpress Ultra<sup>™</sup> Source is ideal for field or laboratory testing of optical communication systems at 850 nm / 1300 nm for datacom testing, 1310 nm / 1550 nm / CWDM 1270 nm ~ 1625 nm (20 nm spans) for all WDM testing, as well as 1490 nm for FTTX testing by using interchangeable SFP transceiver modules. Xpress Ultra<sup>™</sup> Source features zero warmup time, superb productivity and has an easyto-use, pocket-sized, rugged design. The Xpress Ultra<sup>™</sup> Source can be changed to accommodate either SM or MM by simply switching out the SFPs. The lightweight hand held design eliminates the need to carry big and bulky test equipment.

## **INTERCHANGEABLE MODULES**

FOR XPRESS ULTRA™ SOURCE



### **FEATURES**

- Lightweight and portable
- Excellent wavelength stability
- Excellent output power stability
- Also available in other wavelengths\*

Note:\* Other Wavelength options such as 850, 1300, 1310, 1550, 1270, 1290, 1310, 1330, 1350, 1370, 1390, 1410, 1430, 1450, 1470, 1490, 1510, 1530, 1550, 1570, 1590, 1625 available upon request.

#### **FEATURES**

**ORDER CODE** 

Storage Temperature

**RFCSSMF** 

- No pre-warmup time
- Interchangeable SFP module design for wavelength flexibility
- Excellent output wavelength stability
- Excellent re-connection repeatability
- Low Voltage Battery warning
- Compatible to LC Connectors



SPECIFICATIONS		
Laser Class	Class 1	
Wavelength (nm)	Select required wavelength Xpress Ultra™ Source SFP Plug-In module and order separately	
Output Power	1mW @ 25°C into singlemode fiber	
Mode	CW/2 kHz Pulse	
Battery Type	AAA 1.5Vx2	
Output Power Accuracy	+/-0.2 dB	
Stability (8 Hours)	+/-0.05 dB	
Operating Temperature	0~ 50°C	

0~ 70°C

**DESCRIPTION** 

Xpress Ultra™ Source Mainframe

ORDER CODE	DESCRIPTION
RFCSSSFP1550SM	SM Xpress Ultra™ SOURCE SFP Module 1550
RFCSSSFP1310SM	SM Xpress Ultra™ SOURCE FP SFP Module 1310
RFCSSSFP1300MM	MM Xpress Ultra™ SOURCE SFP Module 1300
RFCSSSFP850MM	MM Xpress Ultra™ SOURCE SFP Module 850 VCSEL

SPECIFICATIONS	
Laser Class	Class 1
Wavelength (nm)	Select the required wavelength Xpress Ultra™ Source SFP Plug-In module and order separately
Output Power	1mW @ 25°C into singlemode fiber
Mode	CW/2 kHz Pulse
Battery Type	AAA 1.5Vx2
Output Power Accuracy	+/-0.2 dB
Stability (8 Hours)	+/-0.05 dB
Operating Temperature	0~ 50°C
Storage Temperature	0~ 70°C

## **XPRESS ULTRA™ METER**



#### **FEATURES**

The Xpress Ultra™ Meter measures power in both 850 nm/1300 nm (Multimode) and 1310nm ~ 1625nm (Singlemode) respectively. The Xpress Ultra™ meter, in conjunction with the Xpress Ultra™ source is an effective, quick way to test and certify a fiber optic link. The meter comes in multimode and single mode with respective wavelengths at 850/1300 MM and 1310/1550 SM.

# XPRESS ULTRA™ CHECKER VISIBLE FAULT LOCATOR



Refraction of the 650 nm red light caused by any breaks and or cracks in the fiber will glow red, thus giving an exact visual location of the fault in the fiber.

### **FEATURES**

- Continuous / Pulse Mode options
- Auto Power Control circuit design to provide a stable LD output power
- Low Voltage Battery warning signal in LED
- Compatible to SC / ST / FC / LC Connectors
- Visibility to 3 Km



Xpress Ultra<sup>™</sup> Meter 2.5 (SC, FC, ST) to LC (1.25) Conversion Adapter



ORDER CODE	DESCRIPTION
RFCSMSM	SM Xpress Ultra™ Meter 1310/1550nm 3 digits
RFCSMMM	MM Xpress Ultra™ Meter 850/1300nm 2 digits
RFCSMADAPT	2.5mm to 1.25mm Adapter

SPECIFICATIONS		
Product Name	850 nm/1300 nm	
Optical Power Range (Multimode)	-30 dBm ~ -15 dBm	
Wavelenth (Singlemode)	1310 nm ~ 1625 nm	
Optical Power Range (Singlemode)	-40 dBm ~ +5 dBm	
Battery	AAA 1.5VX2	
Resolution	1 dBm/ 0.1 dBm	
Fiber Connector	Universal Type	
Display	2 Digit (MM) / 3 Digit (SM)	
Operating Temperature	0~ 50°C	
Storage Temperature	0~70°C	



Xpress Ultra™ Checker 2.5 (SC, FC, ST) to LC (1.25) Conversion Adapter



ORDER CODE	DESCRIPTION	
RFCSCSM	SM Xpress Ultra™ Checker 1310/1550nm 2 digits	
RFCSCADAPT	2.5mm to 1.25mm Adapter	

SPECIFICATIONS	
Laser Class	Class 2M
Wavelength	650 nm +/-10 nm@ 25
Spectral Width	< 10 7nm
Output Power	>0.5 mW@ 25 into singlemode fiber
Mode	CW/ Pulse
Battery Type	AAA 1.5Vx2
Output Power Reliable	+/-0.2 mW
Transmitting Range	Visibility to 3 Km
Operating Temperature	0~ 50°C
Storage Temperature	0~ 70°C



### **GLOBAL PARTNERS & LOCATIONS**



### OCC ROANOKE, VA

Corporate Headquarters and Fiber Optic Cable Manufacturing Facility

5290 Concourse Drive Roanoke, VA 24019 USA **540.265.0690 or 800.622.7711** 

### OCC DALLAS, TX

Harsh Environment and Specialty Connectivity Manufacturing Facility

1700 Capital Avenue, Suite 150 Plano, TX 75074 USA **972.509.1500 or 877.509.1500** 

### OCC ASHEVILLE, NC

**Enterprise Connectivity Manufacturing Facility** 

33 Superior Way Swannanoa, NC 28778 USA **828.298.2260 or 800.880.7674** 

### JOIN OUR SOCIAL NETWORK

For the most up-to-date information on all of OCC's products, news, and information, visit our website at occfiber.com. Registered users get added benefits, access to additional information, white papers, and more.



Like us on Facebook: facebook.com/OCCSolutions



Follow us on Twitter: twitter.com/occsolutions



Watch us on YouTube: youtube.com/user/occsolutions



Follow us on Linked In: linkedin.com/groups/optical-cable-corporation