Lesson Title: ESL Fire Safety

Context: This lesson is designed for ESL/EFL students at an intermediate level. According to the partnership with the Fire Safety Dogs, students should be under the age of 11 years. The lesson, ESL Fire Safety, addresses who are firefighters, plans to keep safe when a fire occurs, and what precautions to take in the home for a fire.

Time Frame: Assign homework the night before the lesson presentation. In addition, plan on a two hour class period to complete this lesson.

Objectives:

By the end of this lesson, students will be able to:

- describe who fire fighters are, what they can do, and what they have.
- state the three elements that start a fire; "the fire triangle."
- give instructions of what to do when clothes catch on fire.
- plan and execute a fire escape route at home and at school.
- verbally ask a question on the Skype call about fire safety.

Materials:

- Internet connection (Skype in the classroom, the Fire Safety Dogs, Fire Facts, Fire Safe Kids)
- Computer need to include or be attached to: Microphone, Speakers, Screen projector or Smart-board
- Copies of Worksheets

Activities:

Day 1 Homework:

Pass out the *Fire Safety Packet* to students (this will consist of all the worksheets needed for the lesson). Have students work on pages 1-5 for homework; helping them get an idea of what the class lesson will discus the following session. Students will need a computer at home to play online games.

Day 2 Class:

- Review Fire Safety Packet homework and answer questions
- Describe the 3 elements of a fire; "the fire triangle." Oxygen, heat, and fuel (wood, paper, etc.)
- Discuss Fire Safety Vocabulary and Rules
- Discuss the Fire escape route from the classroom and Plan a Fire escape route for home
- 30 minute Skype video call with the Fire Safety Dogs (schedule an appointment before)
- Each student will ask one question



NAME:			
IVAIVIE			

DATE:

Find the 5 differences between the two pictures and circle them on picture B'. Then, have fun coloring Firefighter Ashleigh!





B.



2. Eyebrows 3. Nose 5. Beli 5. Beli

Find the 5 differences between the two pictures and circle them on picture B'. Then, have fun coloring Firefighter Kevin!



A



B.



I Helmes badge has
a pringle
i. Musicahe is geme
ii. Musicahe is geme
si. His sleeve is missing
lines
ii. His josket buttams are black
ii. His josket buttams are black
ii. The toe of his boots

Coloring Page Color Sparkles the Fire Safety Dog



Practice fire safety everyday!

www.keepkidsfiresafe.org

©2009 Keep Kids Fire Safe Foundation® Sparkles the Fire Safety Dog Drawing courtesy of PBS KIDS Sprout®

Get Low and Go fire safety tip by Siren the Fire Safety Dog

Go to ONE of these sites to watch the 50 second video:

https://www.youtube.com/watch?v=9vMz068C_AA

http://www.keepkidsfiresafe.org

What tips does Siren the Fire Safety Dog tell you to do when your clothes catch on fire?

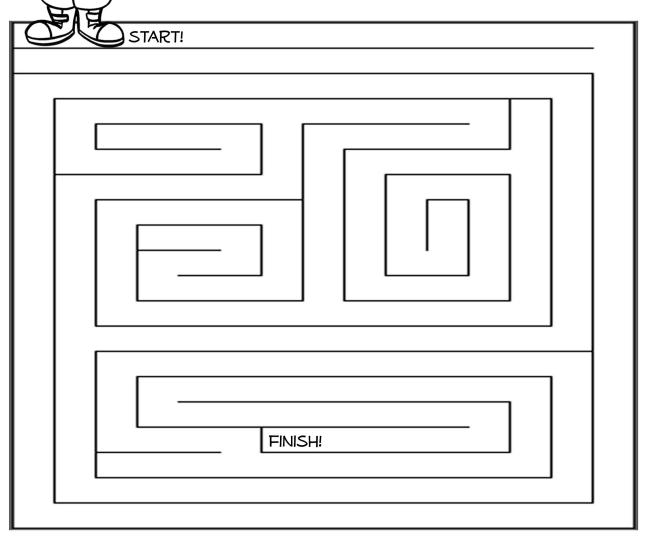
First,	 	 	
Then,			
And,			

Be ready to show the class!





FIND YOUR WAY THROUGH FIREFIGHTER ASHLEIGH'S MAZE!





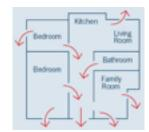
Sparkles the Fire Safety Dog Fire Safety Word Search Puzzle

CRAWLLOWFA
YPUEWYSTIS
SMOKEALARM
PSUEEEPEL
AGSAAARPSK
RESCAPEMAP
KTRTASWCFT
LOMOAPRSEE
EUCSKMCUTR
STALLARIYF

Sparkles
Crawl low
Escape map
Fire safety
Get out
Smoke alarm

Make and practice your escape plan. www.keepkidsfiresafe.org

Fire Escape Route at School




- Draw a map of the entire school
- Draw the classroom and the exit door
- Place an 'X' of where the class should meet incase of a fire

Fire escape Route at Home

Bedroom Kitchen Living Room
Bedroom Family Room

- Draw a map of the entire house
- Draw all the exit doors
- Place an 'X' of where the family should meet incase of a fire
- Discuss with your parents



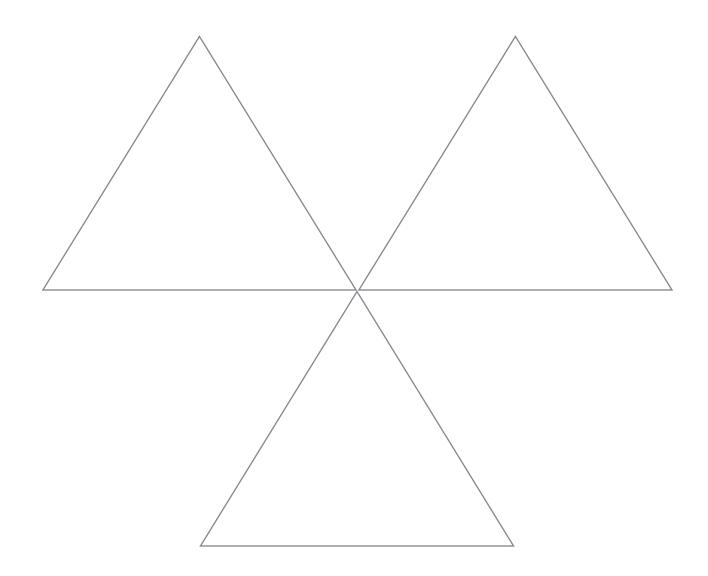
Fire Safety Vocabulary

Directions: Match the vocabulary word with its correct activity.

Check Doors	Escape Route	Fire Truck	Smoke Detectors	
Crawl Low	Fire Drills	Meeting Place	Stop, Drop, and Roll	
1	A place you	ı plan to meet your fam	ily after leaving your house.	
2	You need to	You need to change the batteries twice a year so it can sensor		
smoke in y	our house.			
3	You need to	get under the smoke	by crawling on your hands and	
knees to th	e nearest exit.			
4	You first fee	el the door to see if it is	hot before you open it.	
5	You need to plan two exit routes for each room in the house.			
6	You do this, if your clothes catch on fire.			
7	You call 91	1 for a fire emergency a	and they will send this to your	
house.				
8	You and yo	ur family should practic	ce were to meet in case of a fire.	

Elements that start a fire

Directions: Write down the different elements that start a fire in each triangle. Then, describe each element.



Steps to a safer home

Directions: On the Skype video call with the Fire Safety Dogs, write down 10 ways to make your home fire safe.

Ι.			
2.			
3.	 	 	
4.	 	 	
5.	 	 	
6.	 	 	
7.	 	 	
8.	 	 	
0			
9.	 	 	
10			

Firefighters can/are/have ____!

Directions: After speaking with the Fire Safety Dogs fill in the boxes.

Firefighters

can	are	have




Cutout Model of Engine 18

Fold paper along fold lines
 Cut out engine (make sure to include tabs)
 Fold tabs under
 Glue or tape tabs to attach sides



YOUR FRICIDS!

Copyright 2009 © www.firefacts.org



Copyright 2009 © www.firefacts.org

References

<u>Fire Facts</u>. (2014, May). Fire safety for the whole family. Retrieved at http://www.firefacts.org
the Fire Safety Dogs. (2014, May). Coloring Pages. Retrieved at
<a href="https://education.skype.com/projects/3618-fire-safety-dogs-learning-about-dalmatians-and-the-fire-safety-dogs-is-fun-skype-free-with-the-fire-safety-dogs-is-fun-sk

- <u>Fire Safe Kids</u>. (2014, May). All fire require three elements. Retrieved at http://www.firesafekids.org/science.html
- Skype in the classroom. (2014, May). Learning about Dalmatians and the Fire Safety Dogs is fun! Skype FREE with the Fire Safety Dogs! Retrieved at https://education.skype.com/ projects/3618-fire-safety-dogs-learning-about-dalmatians-and-the-fire-safety-dogs-is-fun-skype-free-with-the-fire-safety-dogs