



Best Resale Value ____

Lots of companies claim to have a high resale value. We let the N.A.D.A. and Blue Book do the talking. According to these industry price guides, Suncruiser consistently ranks as one of the highest in resale value. It's nice to know that when you're ready for your next Suncruiser, you'll get more on a trade or personal sale.

Based on '05 and '06 pricing in the NADA & Marine Blue Book.

Best Warranty & Reputation

We are so confident in our superior materials, construction and engineering that we back every Suncruiser with a Lifetime Limited Warranty. Further, the NMMA Certified label on a Suncruiser is your proof the boat was built to meet and often exceed strict quality and safety standards. Suncruiser strives to exceed safety and quality standards, providing you with a well-crafted, safe boat.

See page 36 for details.





Best Rated Service '03 thru '05____

The NMMA (National Marine Manufacturers Association) has once again recognized Suncruiser boats with the Marine Industry CSI Award, the trade association's highest recognition for customer satisfaction in the Pontoon Boat Category. Suncruiser achieved and maintained a standard of over 90% in customer satisfaction during 2003 to 2005.

See back cover for details about our dedication to excellence.

Crafted for Carefree Boating



Built Smarter. Built Better.

We employ state-of-the-art CAD engineering to design and construct our boats. As a result, Suncruiser leads the industry with a superstrong, fully-bonded deck, deck frame and pontoon assembly for lasting durability and security.



Easy-Care

All materials resist stains, mildew and UV rays to retain their good looks with minimal care.



Kid-Friendly

Gates swing inward and lock for security. Metal hinges are shielded to protect small fingers.



Long-Lasting

Every component is specified to ensure superior durability to withstand the harsh marine environment.




Top-Brands

We use only highquality, top brand name components and accessories for ensured satisfaction.

For complete details, see pages 26/27 for pontoons and 34/35 for deck boats.







CRUISER SERIES

Treat your guests to superior comfort and style. Nothing can surpass the luxurious amenities of a Jamaica pontoon interior available in three designer color schemes accented by our exclusive custom weave carpet. Seating is hand-crafted with premium DuraLux SRT™ vinyl and backed by Reflex Plus™ multi-density, virgin foam to ensure outstanding comfort. For the captain, these deluxe models feature our exclusive Contoure II™ fully-

With six models and numerous options, there's a Jamaica to match your specific lifestyle. To please your senses, we build in more luxury features and high-quality appointments than any other boat in their class. Together, these special comforts make every outing a carefree getaway. Isn't it time you escaped to your private island? *

adjustable luxury helm chair with folding armrests and reclining capability.





Escape to Total Elegance.

Our luxurious 25' Jamaica lineup sets the standard for premium comfort and style. These ultra-deluxe Cruiser models provide the ultimate pontoon experience with the finest materials, best

amenities and superior fit and finish, all backed by an extensive list of lifestyle options. For angling enjoyment, select the 252 with bow fishing chairs and built-in lure boxes and rod holders.

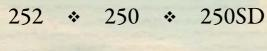
Key Design Features

- Outboard or Sterndrive Power
- DuraLux SRT[™] Vinyl Furniture
- One-Piece, 7-Ply Treated Deck
- Deluxe Custom Weave Carpet
- All Stainless Steel Hardware
- Heavy-Duty, 3-Chamber 25" Logs

Key Options

- Double Bimini Top
- Dual Helm Seat w/ Slider
- Cocktail Table w/ Cooler Storage
- Performance Lifting Strakes
- Center Log w/ Wave Tamer
- Inflatable Sleeper Bed & Pump

See pages 38 & 39 for a complete list of features and options.



Tamaica

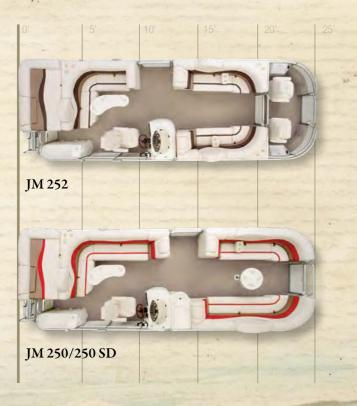


CRUISER/ANGLER SERIES

Standard Package Equipment:

- Wrap-Around Lounges w/ Chaise
- "L" Lounge w/ Large Storage
- Pedestal Table w/ Cup Holders
- Convenience Center (250, 250SD)
- Contoure II[™] Luxury Helm Chair
- Composite Acrylic Console
- Custom Wood-Grain Tilt Wheel
- Full Teleflex® Instrumentation

- AM/FM CD Stereo w/ Sirius
- Oversized Sundeck w/ Storage
- Docking & Navigation Lights
- 2 Movable Drink Holders
- Roomy Pop-Up Privacy Enclosure
- 4-Step Boarding Ladder
- 2 Bow Contoure II[™] Chairs (252)
- Tackle Boxes & Rod Holders (252)





Handsome Acrylic Console



Stern Drive, standard on JM 250SD



Convenience Center (JM 250 & 250 SD)



SIRIUS

Jensen® Stereo w/ Port for MP3 player



Tackle Storage w/ Trays (JM 252)

Specifications	JM252	JM250	JM250SE
Pontoon/Deck Length	25'/25' 7.6/7.6m	25'/25' 7.6/7.6m	25'/25' 7.6/7.6m
Beam	8'6" 2.5m	8'6" 2.5m	8'6" 2.5m
Max. Person Capacity*	16/17	16/17	17
Max. Person Wt. Cap.*	2300/2400 1043/1088kg	2300/2400 1043/1088kg	2450 1111kg
Max hp Capacity*	135/150 100/111kw	135/150 100/111kw	190/220 4.3L
Pontoon Diameter	25" .64m	25" .64m	25" .64m

Factory package boats are available with various horsepower outboards. **Opt.)**

* (STD / XL

* Jamaicas 20 feet and longer are available with a center pontoon XL performance/rough water option.

Includes full-length center pontoon and WaveTamer® aluminum spray shield for increased capacities and HP ratings.

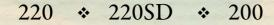


considered to give your family the

finest experience in this size range. With several lifestyle options, you may choose entertaining friends, a romantic dinner for two, or camping, exploring and tubing. Express your personal sense of style with one of three designer color schemes.

- All Stainless Steel Hardware
- Heavy-Duty, 3-Chamber 25" Logs
- Center Log w/ Wave Tamer
- Inflatable Sleeper Bed & Pump

See pages 38 & 39 for a complete list of features and options.




Tamaica CRUISER SERIES

Standard Package Equipment:

- Wrap-Around Lounges w/ Chaise
- "L" Lounge w/ X-Large Storage
- Pedestal Table w/ Cup Holders
- Convenience Center (220, 220SD)
- Contoure II[™] Luxury Helm Chair
- Composite Acrylic Console
- Cooler Storage Compartment
- Custom Wood-Grain Tilt Wheel

- Anti-Feedback Steering
- Full Teleflex® Instrumentation
- AM/FM CD Stereo w/ Sirius
- Oversized Sundeck w/ Storage
- Docking & Navigation Lights
- 2 Movable Drink Holders
- Roomy Pop-Up Privacy Enclosure
- 4-Step Boarding Ladder





Convenience Center (220 & 220SD)



Bow Center Seat & Table (Optional)



Composite Acrylic Console



Pop-Up Privacy Enclosure



Large Under-Seat Storage

Specifications	JM220	JM220SD	JM200
Pontoon/Deck Length	22'/22'	22'/22'	20'/19'8"
	6.7/6.7m	6.7/6.7m	6.1/6.0m
Beam	8'6"	8'6"	8'6"
	2.5m	2.5m	2.5m
Max. Person Capacity*	14/15	15	13/14
Max. Person Wt. Cap.*	1900/2150	2150	1800/1900
	861/975kg	975kg	816/861kg
Max hp Capacity*	115/135	190/220	90/115
	85/100kw	4.3L	67/85kw
Pontoon Diameter	25"	25"	25"
	.64m	.64m	.64m
Factory package boats are available with va Opt.)	arious horsepower outboard	ds.	* (STD / XL

* Jamaicas 20 feet and longer are available with a center pontoon XL performance/rough water option.

Includes full-length center pontoon and WaveTamer® aluminum spray shield for increased capacities and HP ratings.










Whether your perfect getaway includes fishing or cruising - or a bit of both - you'll discover a Trinidad designed to match your family's boating lifestyle. If fishing is your ideal adventure, the Angler Series is right for you. For comfortable entertaining, then consider our Cruiser Series. Whichever Trinidad series you choose, you'll enjoy loads of standard amenities, high-quality construction and excellent fit and finish.

You'll also find a wide selection of furniture packages available in 3 designer color choices accented by our custom weave carpet and exclusive DuraLux SRT™ vinyl seating with Reflex Plus™ multi-density, virgin foam. Every detail has been considered to give you the finest boating experience at a very affordable price. ❖

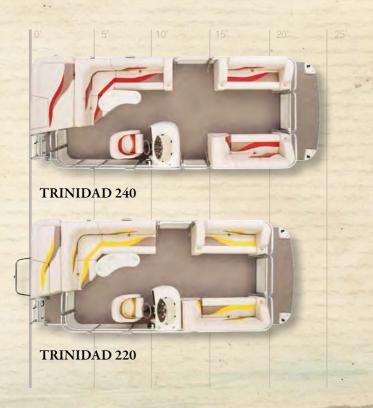






- 2 Bow Lounges w/ Storage
- Chaise on Starboard Lounge
- "L" Lounge w/ X-Large Storage
- Movable Pedestal Table
- Barrel Helm Chair w/ Slider
- Privacy Enclosure (220LP, 240)
- Acrylic Console w/ Windshield
- Soft-Grip Steering Wheel

- Anti-Feedback Steering
- Full Teleflex® Instrumentation
- Digital AM/FM CD Stereo
- Soft-Sided Cooler w/ Locker
- Padded Sundeck w/ Storage
- Docking & Navigation Lights
- Large Bow Deck
- 4-Step Boarding Ladder





Chaise Lounge w/ Storage



Large Padded Sundeck



Barrel Helm Chair w/ Pivot Slider



Handsome Acrylic Console



Acrylic Pedestal Table



Jensen® CD Stereo w/ Speakers

Specifications	TR240	TR220						
Pontoon/Deck Length	24'/23'8" 7.3/7.2m	22'/21'8" 6.7/6.6m						
Beam	8'6" 2.5m	8'6" 2.5m						
Max. Person Capacity*	15/16	14/15						
Max. Person Weight Cap.*	2100/2350 952/1065kg	1950/2150 884/975kg						
Max hp Capacity*	115/150 85/111kw	90/135 67/100kw						
Pontoon Diameter	25" .64m	25" .64m						
Factory package boats are available with various ho Opt.)	Factory package boats are available with various horsepower outboards. Opt.)							

*Trinidads 20 feet and longer are available with a center pontoon XL performance/rough water option.

Includes full-length center pontoon and WaveTamer® aluminum spray shield for increased capacities and HP ratings.

14



Get Away Aboard These Value-Packed Isles.

Big in comfort, but compact in length, these spacious Cruiser models with 8'6" wide decks, deluxe furniture

setting, custom weave carpet and complete

amenities are sure to amaze. Everything you would expect from a larger, higher-cost cruiser is included. Enjoy the finest quality pontooning experience at a very pleasing price.


Key Design Features

- Choice of Mercury Outboard
- One-Piece, 7-Ply Treated Deck
- DuraLux SRT[™] Vinyl Furniture
- All Stainless Steel Hardware
- Heavy-Duty, 3-Chamber 25" Logs
- Extra-Wide 8'6" Decks

Key Options


- Contoure II[™] Luxury Helm Chair
- Sirius® Satellite Receiver
- Hydraulic Steering w/ Tilt (200)
- Inflatable Sleeper Bed & Pump
- Roomy Privacy Enclosure (200 LP)
- Center Log w/ Wave Tamer (200)

See pages 38 & 39 for a complete list of features and options.



- 2 Bow Lounges w/ Storage
- Chaise on Starboard Lounge
- "L" Lounge w/ Storage
- Movable Pedestal Table
- Barrel Helm Chair w/ Slider
- Acrylic Console w/ Windshield
- Soft-Grip Steering Wheel
- Anti-Feedback Steering

- Full Teleflex® Instrumentation
- Digital AM/FM CD Stereo
- Soft-Sided Cooler w/ Locker
- Padded Sundeck w/ Storage
- Docking & Navigation Lights
- Wheelchair-Sized Gates
- 4-Step Boarding Ladder





Soft Cooler w/ Storage



4-Step Boarding Ladder



Roomy "L" Lounge Seating



Helm Chair w/ Pivot Slider



Large Under-Seat Storage



Chaise Lounge w/ Storage

Specifications	TR200	TR180
Pontoon/Deck Length	20'/19'8" 6.1/6.0m	18'/18' 5.5/5.5m
Beam	8'6" 2.5m	8'6" 2.5m
Max. Person Capacity*	13/14	9
Max. Person Weight Cap.*	1800/1900 816/861kg	1250 567kg
Max hp Capacity*	90/115 67/85kw	60 45kw
Pontoon Diameter	25" .64m	23" .58m

Factory package boats are available with various horsepower outboards.

* (STD / XL Opt.)

* Trinidads 20 feet and longer are available with a center pontoon XL performance/rough water option.

Includes full-length center pontoon and WaveTamer® aluminum spray shield for increased capacities and HP ratings.





- 4 Pedestal Seats w/ Lure Trays
- 33' / 13 Gallon Aerated Livewell
- 7'2" Rod Locker (204, 224)
- Built-In Tackle Box (204, 224)
- Vertical 3-Rod Holder
- Trolling Motor Battery Storage
- "L" Lounge w/ Storage & Table
- Barrel Helm Chair w/ Slider
- Acrylic Console w/ Soft-Grip Wheel
- Full Teleflex® Instrumentation
- Digital AM/FM CD Stereo
- 4-Step Boarding Ladder



TRINIDAD 224



TRINIDAD 204




TRINIDAD 184



Vertical 3-Rod Holder



Motor Guide® Trolling Motor





Large Lockable Rod Storage



Aerated Livewell

Specifications	TR224	TR204	TR184
Pontoon/Deck Length	22'/21'8"	20'/19'8"	18'/18'
	6.7/6.6m	6.1/6m	5.5m/5.5m
Beam	8'6"	8'6"	8'6"
	2.5m	2.5m	2.5m
Max. Person Capacity*	14/15	13/14	9
Max. Person Weight Cap.*	1950/2150	1800/1900	1250
	884/975kg	816/861kg	567kg
Max hp Capacity*	90/135	90/115	60
	67/100kw	67/85kw	45kw
Pontoon Diameter	25"	25"	23"
	.64m	.64m	.58m
Factory package boats are available with var Opt.)	rious horsepower outboards.	-	* (STD / XL

* Trinidads 20 feet and longer are available with a center pontoon XL performance/rough water option.

Includes full-length center pontoon and WaveTamer® aluminum spray shield for increased capacities and HP ratings.





- 2 Pedestal Seats w/ Lure Trays
- 33" / 13 Gallon Aerated Livewell
- 7'2" Rod Locker (202)
- Built-In Tackle Box (182, 202)
- Vertical 3-Rod Holder (222)
- "L" Lounge w/ Storage & Table
- Comfortable Bow Lounges (222)
- Barrel Helm Chair w/ Slider
- Acrylic Console w/ Soft-Grip Wheel
- Full Teleflex® Instrumentation
- Digital AM/FM CD Stereo
- 4-Step Boarding Ladder



TRINIDAD 222



TRINIDAD 202



TRINIDAD 182



Helm Chair /w Pivot Slider



Large Wheelchair Accessible Gate



Tackle Box w/ Divider Trays



Comfortable Fishing Seats



Jensen® Stereo w/ Speakers



Cushioned Sundeck Tanning Pad

Specifications	TR222	TR202	TR182
Pontoon/Deck Length	22'/21'8"	20'/19'8"	18'/18'
	6.7/6.6m	6.1/6m	5.5m/5.5m
Beam	8'6"	8'6"	8'6"
	2.5m	2.5m	2.5m
Max. Person Capacity*	14/15	13/14	9
Max. Person Weight Cap.*	1950/2150	1800/1900	1250
	884/975kg	816/861kg	567kg
Max hp Capacity*	90/135	90/115	60
	67/100kw	67/85kw	45kw
Pontoon Diameter	25"	25"	23"
	.64m	.64m	.58m
Factory package boats are available with vario	ous horsepower outboards.	-	* (STD / XL

* Trinidads 20 feet and longer are available with a center pontoon XL performance/rough water option.

Includes full-length center pontoon and WaveTamer® aluminum spray shield for increased capacities and HP ratings.









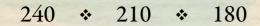
ANGLER SERIES

Create great family memories. Fishing or cruising, whichever type boating matches your family's lifestyle, there's a Bimini® designed to match your budget. Choose the Cruiser Series with loads of comfort features and amenities for exciting on-water adventures. If you're into fishing, check out our Angler Series with all the right features included standard. Either way, you'll enjoy the low family-value prices.

To accommodate your every wish, these high-value packages include stylish furniture settings accented by our custom weave carpet and exclusive DuraLux SRT™ vinyl seating with Reflex Plus™ multi-density, virgin foam. Exterior graphics are available in three contemporary color schemes designed to make a personal statement.







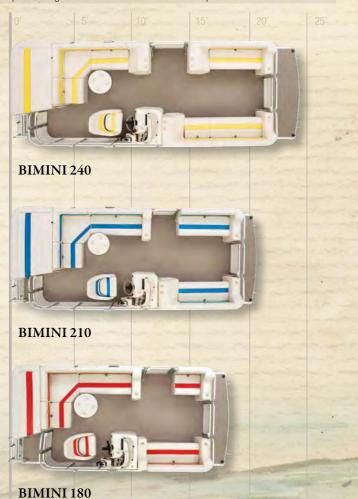
Bimini



CRUISER SERIES

Standard Package Equipment:

- 2 Bow Lounges w/ Storage
- "L" Lounge w/ Lined Storage
- Movable Pedestal Table
- Barrel Helm Chair w/ Slider
- Console w/ Tinted Windshield
- Soft-Grip Steering Wheel
- Full Teleflex® Instrumentation
- Digital AM/FM CD Stereo
- Padded Sundeck w/ Storage
- Navigation Lights
- Privacy Enclosure (210, 240)
- Bimini Top w/ Boot





Jensen® CD Stereo w/ Speakers



Acrylic Pedestal Table



Chaise Lounge w/ Storage



Attractive Rotomolded Console



Barrel Helm Chair

Specifications	BN240	BN210	BN180
Pontoon/Deck Length	24'3"/23'9" 7.4m/7.2m	21'3"/20'9" 6.5m/6.3m	18'3"/17'9" 5.6m/5.4m
Beam	8'2" 2.48m	8'2" 2.48m	8'2" 2.48m
Max. Person Capacity	15	12	9
Max. Person Weight Cap.	2000 907kg	1700 771kg	1250 567kg
Max hp Capacity	115 85kw	90 67kw	60 45kw
Pontoon Diameter	23"* .58m	23"* .58m	23" .58m

Factory package boats are available with various horsepower outboards.

* Optional 25" log on 240 and 210.





Bimini



ANGLER SERIES

Standard Package Equipment:

- 4 Pedestal Fishing Seats
- 33" / 13 Gallon Aerated Livewell
- Vertical 3-Rod Holder
- Trolling Motor Battery Storage
- 12V Trolling Motor Receptacle
- "L" Lounge w/ Lined Storage
- Movable Pedestal Table
- Barrel Helm Chair w/ Slider

- Console w/ Tinted Windshield
- Soft-Grip Steering Wheel
- Navigation Lights
- Full Teleflex® Instrumentation
- Digital AM/FM CD Stereo
- Large Padded Sundeck (214)
- Privacy Enclosure (214)
- Bimini Top w/ Boot





Large Under-Seat Storage



Vertical 3-Rod Holder



Aerated 13-Gallon Livewell



Comfortable Fishing Chairs



Built-In Tackle Box

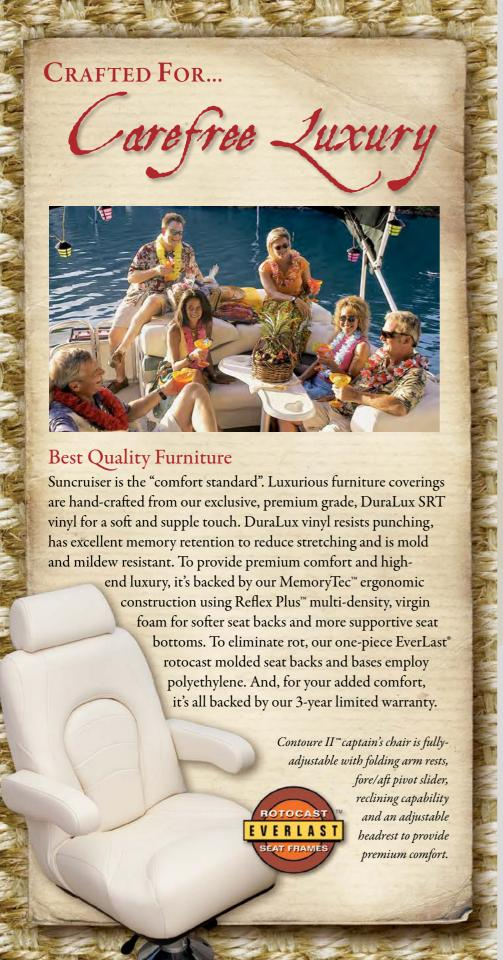


Digital AM/FM CD Stereo

Specifications	BN214	BN184
Pontoon/Deck Length	21'3"/20'9" 6.5/6.3m	18'3"/17'9" 5.6/5.4m
Beam	8'2" 2.48m	8'2" 2.48m
Max. Person Capacity	12	9
Max. Person Weight Cap.	1700 771kg	1250 567kg
Max hp Capacity	90 67kw	60 45kw
Pontoon Diameter	23" .58m	23" .58m

Factory package boats are available with various horsepower outboards.

* Optional 25" logs on 214.



Superior Log Construction



Hydrodynamic Nose Cones
High-performance nose cones are CAD
designed for the most efficient and strongest
shape possible to reduce turbulence and spray.



Double Welded Bulkheads

For your added safety, Suncruiser
pontoons are constructed with welded
interior bulkheads, which increase
internal strength and durability.



Leak Free Tested

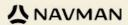
A pressure test port is located on the top of each pontoon section to ensure each separate air chamber is completely

water tight.

Teleflex Su









The Best Components

Suncruiser uses the best quality components such as Teleflex * instruments and steering, Jensen* CD stereos, Mercury* outboards & MerCruiser* stern drives, Motor Guide* trolling motors, Navman* fishfinders and Dowco* canvas. We then go a step further than the competition by utilizing Everlast* polyethylene seating construction, Olefin* Syntec* custom weave carpet and our "Industry Standard Setting" vacuum-formed composite acrylic consoles, convenience centers and various integrated components.



Enjoy Sirius' 100 commercial-free satellite radio streams featuring 60 music and 40 sports, news, weather and entertainment streams.

Standard on both Jamaica and Tahiti models. SIRIUS N

Secure Deck Construction



Exclusive One-Piece Deck
Seamless, seven-ply 3/4" marine grade pressuretreated plywood is used for maximum strength and durability. (JM and TR models)



Strongest Deck Brackets
Heavy-duty extruded aluminum "M"
brackets create a four point "saddle like"
connection to the PowerGrid" deck for
maximum strength and rigidity.



Bigger, Stronger Cross Members
Our PowerGrid" features 3 1/4" high
(JM and TR models), C-channel cross
members closely spaced the "full length"
of the deck to provide a solid, quiet ride.



Rugged Extruded Keels

Full-length keels on the bottom of the pontoons improve tracking and provide extra protection.



Maximum Buoyancy Logs

Large 25" and 23" diameter pontoons deliver better running efficiency, and provide a higher person carrying capacity.



Custom Forged Cleats

Functional bow cleats emphasize the stylish appearance of your Suncruiser.

Quality Canvas Materials



Premium Marine Canvas

Attractive color-fast fabric is mildew and UV resistant, repels water and is covered by our 5 year warranty.



Tough & Sturdy Frames

In addition to great looks, our quality extruded aluminum creates the industry's toughest and most durable frames.



Top Storage Boot

The custom fit boot features a full-width, heavy-duty zipper to completely contain and protect the canvas top and frame.



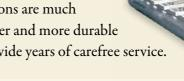


Best Design & Construction Technology

Our highly-trained, specialized technicians utilize stateof-the-art Computer Assisted Design (CAD) engineering to assemble a totally-integrated system tying pontoons,

heavy-duty cross members, one-piece pressure treated decks, rails & fencing and all furniture components into one unitized structure we call Superlock[™] construction.

As a result, Suncruiser pontoons are much stronger and more durable to provide years of carefree service.



Integrated Construction Technology creates a heavy-duty, rigid deck frame to accommodate today's heavier 4-stroke

and higher horsepower outboards.

Super-Grip Bolted Decks

Decks are securely bolted to the extruded cross member using stainless steel bolts and nylock nuts for superior holding strength.



Hi-Performance Motor Mount

HydroWedge™ aluminum motor mounts are designed to reduce spray and to perform correctly with your choice of outboard.



Attractive Corner Castings

The special powder coating creates a highly durable finish to prevent discoloration, pitting and corrosion.



Exceptional Rails and Gates

Exclusive QuietRide™ Rails

Suncruiser rails ensure a quiet, rattle-free ride. All side rails are anchored directly to the aluminum deck frame.




Heavy-Gauge Solid Hinges

Heavy-duty, extruded aluminum hinges with closed pivots ensure smooth operation.



Stainless Steel Hardware

Marine grade stainless steel throughout provides good looks, strength and corrosion resistance.



Curved Radius Trim Band

An anodized extruded aluminum trim band with rubber bumper creates a gracefully curved bow.



Stay-Dry™ Rail Spacers

Rail spacers between the deck carpet and the side rails allow water to drain, and help reduce mold and mildew.







CRUISER SERIES

ANGLER SERIES

The water runs faster on these islands. Whether your dream is skiing, fishing, cruising, or just relaxing in a far off cove, a totally new for 2007 Tahiti can deliver it all... just a bit quicker. Available in both the *Cruiser* and *Angler* series, a sporty Tahiti will add performance and style to your boating experience. When it's party time, their roomy, deluxe interiors provide maximum comfort while sleek lines deliver maximum good looks.

With designer furniture layouts in 3 contemporary color schemes and custom weave carpet, there's a Tahiti to match your specific boating lifestyle. All these amenities are set atop an all-welded, variable dead rise, deep-V hull for a soft, dry ride. Together, these special performance features make every getaway a unique adventure.





New for 2007, Tahiti luxury Cruisers are designed to give your family the comfort of a pontoon with the speed and maneuverability of a performance runabout. They provide the ultimate in

cruising experience with the finest materials, best amenities and superior fit and finish, all backed by a long list of options.

Experience our ultimate island getaway with a sporty Tahiti.


- Choice of Mercury Outboard
- DuraLux SRT[™] Vinyl Furniture
- 7-Ply Pressure Treated Deck
- All Stainless Steel Hardware
- All-Welded Deep-V Hull
- 69 Cubic Feet of Gear Storage
- Galvanized Trailer
- Inflatable Sleeper Bed & Pump
- Hydraulic Steering w/ Tilt Wheel
- Ski Tow Bar
- Mooring Cover
- Movable Drink Holders

See pages 38 & 39 for a complete list of features and options.



- Two Bow Chaise Lounges
- "L" Lounge w/ Lined Storage
- Movable Pedestal Table
- Barrel Helm Chair w/ Slider
- Console w/ Tinted Windshield
- Soft-Grip Steering Wheel
- Anti-Feedback Steering
- Full Teleflex® Instrumentation

- AM/FM CD Stereo w/ Sirius
- Padded Sundeck w/ Storage
- In-Deck Storage Lockers
- Privacy Enclosure
- Bimini Top w/ Boot
- Heavy-Duty Boarding Ladder
- Painted Bunk Trailer
- Interior Courtesy Lighting






Helm Chair w/ Pivot Slider



Chaise Lounge w/ Storage



Large Under-Seat Storage



Spacious "L" Lounge Seating



SIRIUS %

Jensen[®] CD Stereo w/ Sirius

Specifications	TH220	TH190
Deck Length	22' 6.7m	19 5.8m
Beam	8'6" 2.5m	8'6" 2.5m
Max. Person Capacity	12	10
Max. Person Weight Cap.	1660 753kg	1395 663kg
Max hp Capacity	175 130kw	150 111kw
Approx. Hull Weight	2180 989kg	1985 900kg
Fuel Capacity	38/143.8L	38/143.8L

O Suncruiser Tahiti 224 A Suncruiser **Key Design Features Key Options** The Ultimate in Versatility. New for 2007, Tahiti Anglers offer the Choice of Mercury Outboard • Navman® 4430 Fishfinder performance of a runabout combined • Motor Guide® Trolling Motor DuraLux SRT[™] Vinyl Furniture with the features of a serious fish boat. • 7-Ply Pressure Treated Deck High-Back Fishing Seat We include 2 deluxe fishing seats, rod • Hydraulic Steering w/ Tilt Wheel • All Stainless Steel Hardware All-Welded Deep-V Hull locker, large gear compartments, and bow deck Ski Tow Bar • 69 Cubic Feet of Gear Storage • Fishing Seats w/ Lure Trays aerated livewell for angling ease, plus all the amenities, comforts and deluxe seating of a luxury pontoon. With Tahiti's versatility, these sporty islands have it all! See pages 38 & 39 for a complete list of features and options.






ANGLER SERIES

Standard Package Equipment:

- 2 Pedestal Fishing Seats
- 30" / 11.4 Gal. Aerated Livewell
- 24V Trolling Motor Receptacle
- In-Deck Storage Lockers
- Two Bow Chaise Lounges (224)
- Comfortable "L" Lounge
- Movable Pedestal Table
- Barrel Helm Chair w/ Slider

- Console w/ Tinted Windshield
- Soft-Grip Steering Wheel
- Full Teleflex® Instrumentation
- AM/FM CD Stereo w/ Sirius
- Privacy Enclosure
- Bimini Top w/ Boot
- Painted Bunk Trailer
- Interior Courtesy Lighting







Acrylic Pedestal Table



SIRIUS %

Jensen® CD Stereo w/ Sirius



In-Floor Aerated Livewell



Motor Guide® Trolling Motor



"L" Lounge Seating w/ Deck Lighting

Specifications	TH224	TH194
Pontoon/Deck Length	22'	19'
	6.7m	5.8m
Beam	8'6"	8'6"
	2.5m	2.5m
Max. Person Capacity	12	10
Max. Person Weight Cap.	1660	1395
	753kg	633kg
Max hp Capacity	175	150
at	130kw	111kw
Approx. Hull Weight	2180	1985
	989kg	900kg
Fuel Capacity	38/143.8L	38/143.8L

CRAFTED FOR...

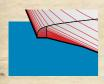
Performance



This Island's Hot!

Tahiti deck boats employ a fully-integrated design and construction technology that ensures that each and every component of the boat from gunnels to hull are bonded together in one cohesive unit. This SuperLock™ process creates a stronger, quieter hull that runs faster while providing superior handling.

V-Tech™ Performance Hulls



Variable V To deliver better performance, we employ a variable deadrise hull. This design provides stability while sitting, fast hole shots and a smoother, drier ride in rougher water.



WideTrac Extra-wide hulls provide more usable space and better overall performance. Narrower boats tend to fall off plane, while Tahiti hulls ensure that you stay on plane, even at slower speeds.



Reverse Chines Tahiti mod-V, hi-tech hulls incorporate reverse chines for a smooth, dry ride and increased stability for performance running and reduced sliding in turns.

Quality Deck Construction



IronClad" Plywood Decks
Tahiti decks feature our seven ply, 3/4"
marine grade, pressure treated plywood for
superior strength. Pressure treated marine
plywood is so long lasting it's covered by
our Lifetime Limited Warranty.
(See dealer for details.)



High-Quality Deluxe Carpet
Custom weave Syntee* marine grade
carpet made with stain and mildew
resistant Olefin* fiber is snag resistant
and coated with a UV inhibitor to
maintain its color for years to come.



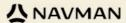
Large Storage Compartments

Extra-large rotocast, clean polyethylene storage compartments are located under all lounge seating units.

Teleflex Su









The Best Components

Suncruiser uses the best quality components from leading manufacturers such as Teleflex * steering and instruments, Navman* fishfinders, Mercury* outboards, Jensen* CD stereos, Motor Guide* trolling motors and Dowco* canvas. We then go a step farther than the competition by utilizing Everlast* polyethylene seating construction, Olefin* Syntec* custom weave carpet and our "Industry Standard Setting" vacuum-formed composite acrylic consoles and integrated components.



Enjoy Sirius' 100 commercial-free satellite radio streams featuring 60 music and 40 sports, news, weather and entertainment streams.

Standard on both Jamaica and Tahiti models. SIRIUS N

Performance Hull Construction



Performance-Matched Hulls
Hull sections are plasma arc cut from heavy-duty
.110 gauge 5052 H-34 marine grade aluminum
alloy to provide superior corrosion resistance and

hi-impact tensile strength.



PowerGrid™ Construction
The entire substructure is engineered for extra strength by using longitudinal stringers throughout the boat locked together with closely spaced, extruded aluminum transverse ribs.



Polyurethane Closed Cell Foam
To exceed level floatation requirements,
and to ensure a quiet and a rigid hull, all
available areas of the hull are "shot" with
expanding closed cell polyurethane foam
bonding together the entire unit.



Stainless Steel Hardware

All hardware and fasteners are hard marine grade stainless steel throughout for extra strength and maximum corrosion resistance, even in salt water.



Rounded/Aerated Livewells

Angler models include a bow-mounted, rounded and aerated livewell. Serious fishing features include a timer, removable divider, tempered aluminum and carpeted hatch lids with splash guard seals.



Extra Rugged Boarding Ladder

Extruded and anodized aluminum ladder provides convenient stern entry for boarding and angles out for ease of use. Wide rungs ensure secure footing while shielded hinges reduce pinch points.



Trolling Motor Receptacle

Angler models come pre-wired for easy trolling motor installation with a 24 volt wiring harness and deck mounted electric plug-in pod complete with trim and tilt switch.



Factory Built Packages

Tahiti models are delivered as water-ready packages including a choice of outboard power and a high-quality, painted bunk trailer with brakes. All models include a Teleflex* instrument package. Available fishing package includes: Motor Guide* Power Drive trolling motor, Navman* depth finder and two pedestal fishing seats.



Best Quality Furniture

Luxurious furniture coverings are hand-crafted from premium-grade,

DuraLux SRT™ top-coated vinyl for a soft and supple touch. DuraLux resists

punching, has excellent memory retention to reduce stretching

and is mold and mildew resistant. To provide premium comfort and high-end luxury it's backed by our MemoryTec™ ergonomic construction using Reflex Plus™ multi-density,

virgin foam for softer seat backs and more supportive seat bottoms. To eliminate rot, our EverLast® seating is constructed with polyethylene.

And, for added piece of mind, it's all backed by our year warranty.





Heavy-Duty Transom

Our heavy-duty transoms incorporate a treated plywood core laminated with thick .110 gauge aluminum for extra strength to handle today's more powerful and heavier outboards.



Hi-Tech Smooth Welding

Our expert craftsmen create consistent, flawless welds for the added benefit of a smooth, clean hull with all the good looks of fiberglass. In fact, many people mistake the Tahiti for glass.



State-of-the-Art Paint Systems

Hulls are hand sanded to create a proper base, then cleaned and acid etched, coated with a zinc chromate primer and baked at 250°. Following a coat of high-grade polyurethane enamel, the hull is again baked at 250°.

Deluxe Canvas Tops



Premium Marine Canvas

We use the best quality 100% solution-dyed acrylic tweed material for a tight-fitting handsome appearance. Color-fast fabric is mildew and UV resistant, repels water and is covered by our 5 year warranty.



Tough & Sturdy Frames

Our rigid radius top frames are constructed of strong 1 1/4" T-6 extruded aluminum tubing. In addition to great looks, they're the industry's toughest and most durable frames.

CANVAS ENCLOSURES Full and Half Enclosures. Whether you are looking to enjoy an overnight getaway, or protect your boat from the elements, our marine grade canvas covers are durable and attractive. Camper enclosures are custom fit and equipped w/ windows and screens to keep the outside, out. Mooring Cover Half Camper Enclosure Full Camper Enclosure† Double Bimini

Custom Weave Carpet

† Camper enclosures not to be used when engine is running



Boca Raton

"Exclusive" custom weave carpet adds a mark of distinction to your new 2007 Suncruiser.

Accessories & Options 🛸



Fishing



Navman® 4430 Fishfinder

Console mounted, waterproof, electronic fish/depth finder with temp, 4.3" screen, 600' depth, 150 watts RMS completes your fishing package.



Motor Guide[®] Trolling Motor

These 55# thrust, 12V bow mounted trolling motors provide quiet, efficient power to turn your Suncruiser angler into a stealth fishing machine.



High-Back Bolstered Fishing Seat Upgrade Experience the ultimate in fishing comfort with a high back, bolstered pedestal fishing seat.

Performance



High Performance Lifting Strakes
These unique strakes allow the pontoons to

These unique strakes allow the pontoons to lift higher in the water, reducing drag and increasing top-end speed. (On pontoons 22' and above)



XL Package with Center Log

For increased performance, a smoother ride and additional carrying capacity. Includes center log and WaveTamer* aluminum spray shield. (On pontoons 20' and above)



SeaStar® Hydraulic Steering

Enjoy the ease and precision of positive feedback hydraulic steering. Includes tilt up/down wheel for added driver comfort and control.



Our Warranty & Reputation

We are so confident in our superior construction skills and materials that we back every Suncruiser with a Lifetime Limited Warranty. Equally important, we're respected industrywide for highly dependable, trouble free products. However, if a warranty issue should occur, we're dedicated to making it as hassle-free as possible.

Check our guarantee to the original retail purchaser:

Pontoon

Lifetime Limited Warranty -

All pontoon tubes, cross-members and motor pods are warranted against defects in materials and workmanship for the lifetime of your boat.

Pontoon Rails

Lifetime Limited Warranty -

All aluminum pontoon railings are warranted for the lifetime of your boat.

Wood Deck

Lifetime Limited Warranty -

We will replace or repair all decks at a Lowe Boats facility free of charge for materials and labor for the lifetime of your boat.

Seat Back and Base

Lifetime Limited Warranty -

Everlast™ seat backs and bases are warranted for the lifetime of your boat.

See your Suncruiser dealer or contact Lowe Boats Customer Service Department for a complete copy of our product warranty including all accessories and components not manufactured by Suncruiser.

Furniture



Exclusive Contoure II[™] Helm Chair

This "fully-adjustable" chair features folding arm rests, up/down headrest, fore/aft pivot slider and reclining capability for premium comfort and style.



Dual Helm Seat

Roomy double-wide helm seat slides forward and aft for driving comfort for you and a friend. Pivots for extra convenience when stopped.



Cocktail Table

Dine or entertain conveniently with a movable bow cocktail table, which includes built-in drink holders and concealed cooler storage.



Privacy Enclosure

A convenient privacy enclosure, standard on many deck boat and pontoon models, is available as an option on all other models.



Bow Sleeper Insert

Enjoy comfortable camping with an easy-to-store onboard inflatable sleeper insert with 12V pump. Great with canvas camper option.

Entertainment & Convenience



Jensen® Radio with Satellite Access by Sirius®

Enjoy 100 streams of commercial-free satellite radio with this digital AM/FM CD stereo satellite receiver system.



Rail Mount Propane Grill

With this stainless steel propane grill, your island becomes the ideal destination for family cookouts and parties.



Convenience Center

Acrylic food-prep center matches the style of the Jamaica console, and adds the versatility of a clean cutting/prep board, sink, storage and trash receptacle.



Ski Tow Bar

Equip your Suncruiser for watersports fun and excitement. Add an optional stainless steel ski tow bar for skiing or wake boarding.




Round Bow Table

Enjoy added entertaining flexibility with a removable acrylic pedestal mount table with drink holders. Mounts between the two front lounge seats.

Stylish Color Choices

JAMAICA, TRINIDAD, BIMINI & TAHITI SERIES



Platinum is not available on Trinidad, Bimini and Tahiti models. Yellow is not available on Jamaica models.

Suncruiser® Premium Trailers

Suncruiser custom trailers are factory-matched to cradle your boat, motor securely and track surely behind your tow vehicle. Heavy-duty steel frames are all-welded with a baked-on polyester powder-coat paint and molded composite fenders. Suncruiser trailers are both NMMA certified and D.O.T. approved.

Standard & Optional Features

	JAMAICA - LUXURY								IIDAD	- VAL	UE						ВІМІ	NI - E	CONC		TAHITI - PERFORMANCI					
	/	/						/										,			/					
			5	5	5	2																				
STANDARD FEATURES	555	250	25000	50	500%	200	240	3	3	50	50%	200	200	184	785	180	240	274	270	180	180	\\ \\ \\ \\ \\ \\ \\ \\ \\ \\ \\ \\ \\	50	10	180	
Construction Features (● = Standard)	V	V	V	V	V	V	V	V	V	V	V	٧	٧				٧		V			V	V			
NMMA certified	•	•	•	•	•	•	•	•	•	•	•	•	•	•	•	•	•	•	•	•	•	•	•	•	•	
All-aluminum motor mount	•	•	•	•	•	•	•	•	•	•	•	•	•	•	•	•	•	•	•	•	•				_	
All stainless steel hardware	•	•	•	•	•	•	•	•	•	•	•	•	•	•	•	•	•	•	•	•	•	•	•	•	•	
QuietRide [™] anodized rails and fencing	•	•	•	•	•	•	•	•	•	•	•	•	•	•	•	•	•	•	•	•	•				_	
Raised rails	•	•	•	•	•	•	•	•	•	•	•	•	•	•	•	•	•	•	•	•	•				_	
One-piece plywood deck	•	•	•	•	•	•	•	•	•	•	•	•	•	•	•	•										
IronClad™ pressure treated wood deck	•	•	•	•	•	•	•	•	•	•	•	•	•	•	•	•	•	•	•	•	•	•	•	•	•	
Bolted deck construction	•	•	•	•	•	•	•	•	•	•	•	•	•	•	•	•	•	•	•	•	•				_	
Heavy-duty 5052 marine aluminum alloy	•	•	•	•	•	•	•	•	•	•	•	•	•	•	•	•	•	•	•	•	•	•	•	•	•	
High gloss multi-step paint finish																						•	•	•	•	
Ski tow ring			•		•																					
Custom weave marine carpet	•	•	•	•	•	•	•	•	•	•	•	•	•	•	•	•	•	•	•	•	•	•	•	•	•	
Oversized gates (wheelchair access)	•	•	•	•	•	•	•	•	•	•	•	•	•	•	•	•	•	•	•	•	•					
Powder coated cast corner caps	•	•	•	•	•	•	•	•	•	•	•	•	•	•	•	•						•	•	•	•	
Stainless steel mooring/ski eyes	•	•	•	•	•	•	•	•	•	•	•	•	•	•	•	•	•	•	•	•	•	•	•	•	•	
Full length extruded pontoon keels	•	•	•	•	•	•	•	•	•	•	•	•	•	•	•	•	•	•	•	•	•				_	
Reinforced stainless steel bow eye	•	•	•	•	•	•	•	•	•	•	•	•	•	•	•	•	•	•	•	•	•	•	•	•	•	
Heavy duty extruded alum. cross channels	•	•	•	•	•	•	•	•	•	•	•	•	•	•	•	•	•	•	•	•	•				_	
Heavy duty extruded alum. "M" brackets	•	•	•	•	•	•	•	•	•	•	•	•	•	•	•	•	•	•	•	•	•				_	
Anodized rails and trim	•	•	•	•	•	•	•	•	•	•	•	•	•	•	•	•	•	•	•	•	•				_	
Extruded bow cleats	•	•	•	•	•	•	•	•	•	•	•	•	•	•	•	•	•	•	•	•	•				_	
Sealed pontoon bulkheads (pressure tested)	•	•	•	•	•	•	•	•	•	•	•	•	•	•	•	•	•	•	•	•	•				_	
Special Features																									_	
Fuel tanks (gallons/liters)	30/113	30/113	30/113	30/113	30/133	30/133	24/91	24/91	24/91	24/91	24/91	24/91	24/91	24/91	24/91	24/91	24/91	24/91	24/91	24/91	24/91	38/144	38/144	38/144	38/144	
Auto bilge pump with manual override			•		•																	•	•	•	•	
Docking lights	•	•	•	•	•	•	•		•	•			•			•									_	
Navigation lights	•	•	•	•	•	•	•	•	•	•	•	•	•	•	•	•	•	•	•	•	•	•	•	•	•	
Privacy enclosure	•	•	•	•	•	•	•	•	•	220LP	204P	202LP	200LP				•	•	•			•	•	•	•	
Stern entry deck with ladder	•	•	•	•	•	•	•	•	•	•	•	•	•		•	•	•	•	•	•	•	•	•	•	•	
Storage compartments	•	•	•	•	•	•	•	•	•	•	•	•	•	•	•	•	•	•	•	•	•	•	•	•	•	
Trolling motor harness								•			•	•		•	•			•		•		•		•		
Aerated livewell (gallons)								13	13		13	13		13	13			13		13		11.4		11.4		
Black painted bunk trailer with brakes																						•	•	•	•	
Тор																										
Color coordinated bimini top with boot	•	•	•	•	•	•	•	•	•	•	•	•	•	•	•	•	•	•	•	•	•	•	•	•	•	
Helm																										
Lockable glove box	•	•	•	•	•	•	•	•	•	•	•	•	•									•	•	•	•	
Composite molded acrylic/ABS console	•	•	•	•	•	•	•	•	•	•	•	•	•	•	•	•						•	•	•	•	
Drink holders	•	•	•	•	•	•	•	•	•	•	•	•	•	•	•	•	•	•	•	•	•	•	•	•	•	
Horn	•	•	•	•	•	•	•	•	•	•	•	•	•	•	•	•	•	•	•	•	•	•	•	•	•	
Courtesy lights	•	•	•	•	•	•	•	•	•	•	•	•	•	•	•	•	•	•	•	•	•	•	•	•	•	
Tilt steering	•	•	•	•	•																					
Anti-feedback steering	•	•		•		•	•	•	•	•	•	•	•	•	•	•	•	•	•			•	•	•	•	
Switch panel with rocker switches	•	•	•	•	•	•	•	•	•	•	•	•	•	•	•	•	•	•	•	•	•	•	•	•	•	

		JAMAICA TRINIDAD															TAHITI									
	/	/					/	/									/	/								
	455	250	<550S5	300	2002	300	240	20	2	50	304	200	300	184	185	780	540	274	570	184	180	55 V	50	194	190	
Circuit breakers	•	•	•	•	•	•	•	•	•	•	•	•	•	•	•	•	•	•	•	•	•	•	•	•	•	
Tinted windshield with quick disconnect	•	•	•	•	•	•	•	•	•	•	•	•	•	•	•	•	•	•	•	•	•	•	•	•	•	
12-Volt receptacle	•	•	•	•	•	•	•	•	•	•	•	•	•	•	•	•	•	•	•	•	•	•	•	•	•	
	•	•	•	•	•	•	•	•	•	•	•	•	•	•	•	•			_		_	•	•	•	•	
Trim / tilt gauge (40 hp & larger outboards)	•	•	•	•	•	•	•	•	•	•	•	•	•	•	•	•	•	•	•	•	•	•	•	•	•	
Speedometer	•	•	•	•	•	•	•	•	•	•	•	·	•	•	•	•	•	·	•	•	•			•	<u> </u>	
Tachometer	•	•	•	•	•	•	•	•	•	•	•	•	•	•	•	•	•	•	•	•	•	•	•	•	•	
Voltmeter	•	•	•	•	•	•	•	•	•	•	•	•	•	•	•	•	•	•	•	•	•	•	•	•	•	
Fuel gauge	•	•	•	•	•	•	•	•	•	•	•	·	•	•	•	•	•	·	•	•	•	•		•	<u> </u>	
Binnacle control or concealed side mount	•	•	•	•	•	•	•		•		_		•		•		•	•	•		•	•		•	<u> </u>	
AM/FM CD stereo with Sirius access	•		•		•	•	_		_	_					_	_	_				_	_	•	•		
AM/FM CD stereo	_						•	•	•	•	•	•	•	•	•	•	•	•	•	•	•					
Emergency ignition stop switch	•	•	•	•	•	•	•	•	•	•	•	•	•	•	•	•	•	•	•	•	•	•	•	•		
Furniture	_				_								_				_									
Everlast™ furniture bases and backs	•	•	•	•	•	•	•	•	•	•	•	•	•	•	•	•	•	•	•	•	•	•	•	•	•	
Pedestal mount table with drink holders	•	•	•	•	•	•	•	•	•	•	•	•	•	•	•	•	•	•	•	•	•	•	•	•	•	
Helm seat with slider	•	•	•	•	•	•	•	•	•	•	•	•	•	•	•	•	•	•	•	•	•	•	•	•	•	
"L" Lounge (stern)	•	•	•	•	•	•	•	•	•	•	•	•	•	•	•	•	•	•	•	•	•	•	•	•	•	
Sundeck pad	•	•	•	•	•	•	•	•	•	•	204P	•	•		•	•	•	•	•		•	•	•	•	•	
Bow lounge(s)	•	•	•	•	•	•	•		•	•			•			•	•		•		•	•	•	•	•	
Convenience center		•	•	•	•																					
Aft fishing seats								•	•		•			•				•		•						
Bow pedestal fishing seats/chairs	•							•			•	•		•	•			•		•		•		•		
OPTIONAL EQUIPMENT																										
																							_			
Other Options (• = Available options)	•	•	•	•	•		•																_			
Double bimini top	•	•	•	•	•	•	•	•	•	•	•	•	•	•	•	•	•	•	•	•	•	•	•	•	•	
Mooring or playpen cover	•		_		•		•	•	•	•	•	·	•		•		•	•	•	•	•	_	•			
Contoure II helm chair													•		_	_							_			
Vinyl flooring			_		_		•	•	•	•	•	•		•	•	•						•	_		•	
Inflatable sleeper bed with 12V pump	•	•	•	•	•	•	•		•	•	00 4D		0001.0		_	•					_	•	•	•		
Privacy enclosure	_						_	_		220P	204P		200LP	•	•	•	_		_	•	•	_		_		
Ski tow bar or pylon	•	•		•		•	•	•	•	•	•	•	•	•	•	•	•	•	•	•	•	•	•	•		
Round table between bow lounges	•	•	•	•	•	•	•		•	•			•				•		•		•		_			
Dual helm seat with slider	•	•		•			•	•	•	•		•	•													
Sea Star® hydraulic steering	•	•		•		•	•	•	•	•	•	•	•									•	•	•	•	
Black painted bunk trailer	•	•	•	•	•	•	•	•	•	•	•	•	•	•	•	•	•	•	•	•	•					
Galvanized bunk trailer	•	•	•	•	•	•	•	•	•	•	•	•	•	•	•	•	•	•	•	•	•	•	•	•	•	
Choice of trailer with brakes	•	•	•	•	•	•	•	•	•	•	•	•	•	•	•	•	•	•	•	•	•	•	•	•	•	
Spare tire and bracket	•	•	•	•	•	•	•	•	•	•	•	•	•	•	•	•	•	•	•	•	•	•	•	•	•	
Docking lights								•			•	•		•	•								_			
WaveTamer [™] under-deck spray shield	•	•	Std	•	Std	•	•	•	•	•	•	•	•													
Sirius satellite receiver							•	•	•	•	•	•	•	•	•	•										
Fishing Package																										
Motor Guide® electric trolling motor							•	•			•	•		•	•			•		•		•		•		
Navman® 4430 fishfinder							•	•	•		•	•		•	•			•		•		•		•		
XL Performance Package (3 logs)																										
Center log with WaveTamer [™]	•	•	Std	•	Std	•	•	•	•	•	•	•	•													
Lifting strakes	•	•	•	•	•	•	•	•	•	•																







WWW.SUNCRUISER.COM

Lowe Boats 2900 Industrial Drive, Lebanon, Missouri 65536 417-532-9101

© 2006 LOWE BOATS, Inc.

