First Day of School - Stations Activity

Note to the Teacher:

Thanks so much for downloading these materials! This activity is designed to get students out of their seats on the first day of school as they get to know you, meet a few classmates, and clarify what they need to do to have a great year in your class.

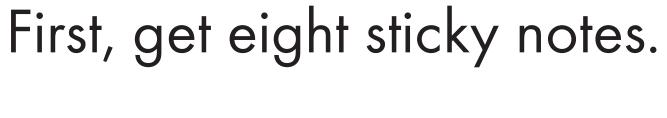
Pages #2-22 are designed to be projected for the class to see on the board. (Every PDF reader has a "slideshow" or "view full screen" mode. If you've never projected from a PDF before, just search YouTube for the name of your PDF reader software and "full screen mode" to learn how to do this. Or, even better, just ask a teenager for help and you'll be up and running in a few seconds.)


Pages #24-39 are designed to be printed and posted around your classroom before students arrive. If available, print these pages on colored paper which will help them stand out and visually guide students to the next station during the rotation rounds.

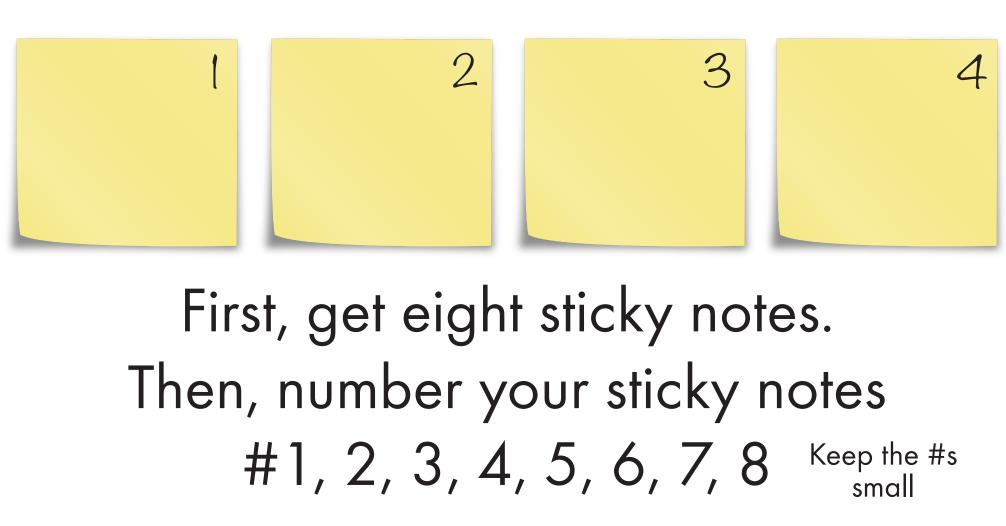
Page #40 is an optional worksheet for students to complete after the stations activity is concluded or as homework. Print one per student and use whenever it best fits into your lesson plan.


Want more materials designed to capture your students' attention? https://www.teacherspayteachers.com/Store/Laura-Randazzo












On the next slide, you'll see eight sentences for you to complete.



Do NOT write my sentence starter.

Just finish each sentence on the corresponding sticky note.

| 1. | I want to earn my high school diploma because | | | |
|-----------|---|--|--|--|
| | The most effective teachers are the ones who | | | |
| 3. | The most helpful classmates are the ones who | | | |
| 4. | One of my strengths in this subject area is | | | |
| 5. | One of my weaknesses in this subject area is | | | |
| 6. | To read and really understand a challenging text, I need | | | |
| 7. | To produce my best work, I need | | | |
| 8. | By the end of the year, I plan to achieve the following goal: | | | |

Now that the sticky notes are complete, count off 1-2-3-4-5-6-7-8 to form eight groups.

Now that the sticky notes are complete, count off 1-2-3-4-5-6-7-8 to form eight groups.

Join your group at the matching station.

Team #1 starts at Sentence #1.

Team #2 starts at Sentence #2.

Team #3 starts at Sentence #3.

And so on...

Introduce yourself to your teammates.

Introduce yourself to your teammates.

At the station, discuss your answer with your teammates. Ask each other questions about why those answers were chosen. When finished, post all of your sticky notes on the wall near the sentence starter.

You'll have two minutes before moving to the next station.

BEGIN

(A station rotation will be announced every two minutes until you've cycled through all eight sentences.)

You should now be back at your original station.

What a mess of sticky notes!

Organize the notes into similar themes or ideas.

(Example: If eight people said they want to earn their diploma because they want to get a decent job, group those answers together. If six people said they didn't want to disappoint their families, group those answers together. And so on...)

Let's discuss.

What were the three most common responses used to finish your team's sentence starter?

high school diploma because.

The most effective teachers are the ones who

The most helpful classmates are the ones who ____.

One of my strengths in this subject area is ____.

One of my weaknesses in this subject area is _____.

To read and really understand a challenging text, I need ___.

To produce my best work, l need.

By the end of the year, I plan to achieve the following goal: ____.

Finally, send a member of your team to get an index card from me.



As a team, decide the single most important thing for me, your teacher, to remember about today's discussion.

On the index card, finish this sentence:

The most important thing to remember about today's discussion is: _____.

(Again, no need to write my sentence starter. Just finish the sentence on the card.)

End of presentation

The following pages (p. 24 to 39) are intended to be printed and posted around the classroom before students arrive.

If available, print these pages on colored paper to help them stand out.

Sentence

l want to earn my high school diploma because

Sentence #2

The most effective teachers are the ones who ____.

Sentence #3

The most helpful classmates are the ones who

Sentence #4

One of my strengths in this subject area IS

Sentence #5

One of my weaknesses in this subject area

Sentence #6

To read and really understand a challenging text, Ineed


Sentence #/


To produce my best work, I need.

Sentence #8

By the end of the year, I plan to achieve the following goal:

| Welcome! Help me get to know you by completing this grid. If you run out of space on the grid for any of your answers, feel free to continue writing on the back of this sheet. | Your full legal name: | A nickname/name you prefer to be called: | Period: | |
|---|---|--|-------------|--|
| What kind of job/career are you considering for your future? | What do you like best about our school? | What do you like least about our school? | | |
| Choose five words to describe yourself: | | | | |
| 9 Your family situation. I live with: | What jobs, sports, hobbies, an | d/or passions fill your time outside of school? | | |
| Name two things that make you happy: YOUAREHE | What are a few of your favorite musical artists authors, T.V. shows, etc? | s, YouTube channels, What email address do you use r | nost often? | |





TONS OF SOLUTIONS FOR SECONDARY CLICK CLASSROOMS

http://www.teacherspayteachers.com/Store/Laura-Randazzo



Easy-to-Deliver Lesson Materials
Thought-Provoking Questions
Multimedia sizzle to grab teens' attention