



Flygt 2600 sludge pump series

MAXIMIZE UPTIME WITH VERSATILE SUBMERSIBLE PUMPS



Moving sludge and other liquids calls for versatility



Flygt 2600 sludge pump series tackle the tough challenge of moving sludge and other liquids with ease without clogging.

Radically engineered from the ground up, these robust, versatile pumps deliver unmatched wear resistance, consistent performance over time and ease of service. The result is lower total cost of ownership when buying the pumps or lower operating and maintenance costs when renting them.

More uptime

Flygt 2600 sludge pumps pass solids up to 80 mm (3.2 in) in size and solids concentrations of approximately 20% by weight, thanks to a larger inlet, pump volute, vortex impeller and side discharge. This ensures maximum uptime for temporary pumping applications.

Flexibility to adapt

Flygt sludge pumps are built on the reliable 2600 series platform with its proven design. This enables you to interchange the hydraulic ends to meet changing application requirements and reduce your spare parts inventory. That means you have one dependable pump available for many applications.



 Site drainage with solids handling



_

- Pre-treatment sand trap pumping
- Digester cleaning
- Temporary sewage pumping



- Industrial
- Light slurry and sludge
- Food processing
- wastewater Pulp and paper
- wastewater
- Fish farm waste handling
- Coal runoff sumps



 Open pit and underground dewatering
Solids-laden drainage

2

Durable multi-purpose design tackles tough jobs

It takes one tough pump to take on tough solids. Flygt 2600 sludge pumps have cutting edge features that ensure optimal, cost-effective performance under the harshest working conditions.

Dependable solids-handling

A Hard-Iron[™] (60 HRC) vortex impeller and polyurethane lined pump housing enable Flygt 2600 sludge pumps to pass large solids and solids concentrations of approximately 20% by weight with ease.

Easy to service

Fewer components, such as our unique one-piece Plug-In[™] seal, and external oil and inspection plugs make maintenance quick and easy. A watertight terminal board provides an additional barrier to water ingress.

Service made easy



Flygt Plug-In™seal provides a double mechanical seal in an easilyreplaced single cartridge.



Hard-Iron[™](60 HRC) vortex impeller Easily handles solids and reduces wear.



Polyurethane-lined pump housing Extends service lifetime and provides wear resistance.



External oil and inspection

plugs put an end to dismantling the entire pump to perform a simple seal-condition check and oil change.



Larger inlet, pump volute and side discharge design

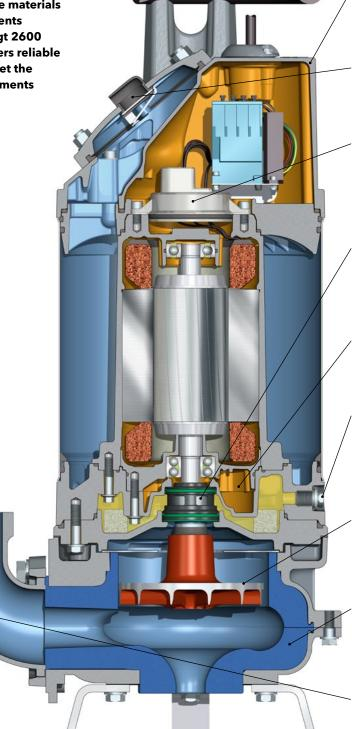
Handles solids up to 80 mm (3.2 in) in diameter and solids concentrations of approximately 20% by weight.



The watertight terminal board provides an additional barrier to water ingress. The spring-loaded, screwless design assures reliable connections and simplified wiring.

Solids-handling quality

Proven sludge hydraulic technology, durable materials and fewer components ensure that the Flygt 2600 sludge series delivers reliable performance to meet the application requirements of our customers.



Removable top

Provides easy access to electrical components.

Air valve Releases air pockets from the cooling jacket.

Terminal board

Additional barrier to water ingress. Screwless spring loaded terminal assures reliable connections and simplified wiring.

Plug-In[™] seal

Provides a double mechanical seal in an easily-replaced single cartridge.

Inspection chamber

Prolongs service intervals and extends bearing lifetime.

External oil and inspection plugs

Enables seal-condition check and oil change without dismantling the pump.

Hard-Iron™(60 HRC) vortex impeller

Handles solids and reduces wear.

 Polyurethane-lined pump housing
Provides high wear resistance and allows larger solids passage.

Adjustable side discharge

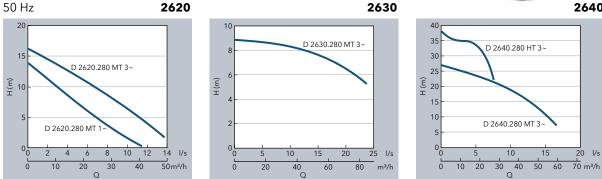
Allows larger solids passage and easy hose connection.

Broad range of performance

Portable Flygt 2600 sludge pumps are versatile and adapt to most working conditions that require dependable handling of liquids containing solids.

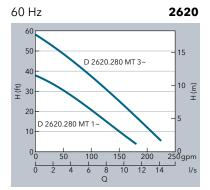


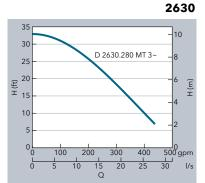
HT = High head, MT = Medium head



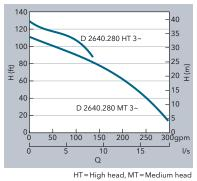
Power ratings and sizes

Model	2620.280	2620.280		2640.280	2640.280	
	MT, 1-phase	MT, 3-phase	MT, 3-phase	MT, 3-phase	HT, 3-phase	
Rating [kW]	1.5	2.2	3.8	5.6	5.6	
Voltage [V/phase]	230, 1~	400, 3~	400, 3~	400, 3~	400, 3~	
Rated current [A]	8.4	4.7	7.6	11	11	
Weight [kg]	34	34	54	56	56	
Max height [mm]	730	730	865	865	865	
Max width [mm]	375	375	480	480	480	
Discharge Ø [in]	3"	3"	4"	3"	3"	
Solids passage Ø [mm]	50	50	80	46	32	









Power ratings and sizes

Model	2620.280*		2630.280	2640.280*	
	MT, 1-phase	MT, 3-phase	MT, 3-phase	MT, 3-phase	HT, 3-phase
Rating [hp/kW]	2.4/1.8	3.5/2.6	6/4.5	8.9/6.6	8.9/6.6
Voltage [V/phase]	230, 1~	460/575/600, 3~	460/575/600, 3~	460/575/600, 3~	460/475/600, 3~
Rated current [A]	9.9	4.4/3.5/3.5	8.6/6.9/6.8	11/8.8/8.5	11/8.8/8.5
Weight [lbs]	75	75	119	123	123
Max height [in]	29	29	34	34	34
Max width [in]	14	14	19	19	19
Discharge Ø [in]	3"	3"	4"	3"	3"
Solids passage Ø [in]	2"	2"	3.2"	1.8"	1.3"

*60 Hz available in MSHA versions.

For additional specifications, see product technical documentation. With reservation for changes.

Boost versatility and performance

Choose options and accessories that simplify installation and operation and raise the performance of Flygt 2600 sludge pumps.

Options

Starters (manual and automatic) Provides thermal/magnetic overload protection, thermal contact supervision and phase sequence indication.

Outlets Enables convenient attachment of a hose or threaded connections for convenient side discharge.

SUBCAB[®] High quality submersible cable.

SUBCAB® Screened Heavy-duty rubber submersible cable.

Discharge Cast-iron available for high wear applications.

Accessories

Level regulators Controls operation by starting or stopping the pump or actuating an alarm.

Flygt pump raft Keeps pump afloat using lightweight glass-fiber reinforced polymer.

Zinc anode kits Provides extra protection against galvanic corrosion.

Pump integrated memory (PIM) Records pump performance data and stores service-related information.

FPC 100 pump control system Automatically monitors and controls the pump without the use of level sensors.



Enables vertical and horizontal pumping.



Flygt zinc anode kits

Provides extra protection against galvanic corrosion for all metal parts.



Flygt pump raft

Enables the pump to adjust to changing water levels.




A long-term commitment to quality



Boost efficiency with monitoring and control

Whether you use a single Flygt 2600 pump or multiple pumps in a series, we can supply what you need everything from pump controllers to sensors and startup equipment.





Genuine spare parts and warranty

When downtime isn't an option, rely on our global service network to deliver genuine spare parts to your worksite quickly and efficiently. All Flygt spare parts are backed by a solid 10-year availability guarantee. The strength of Flygt lies in our ability to combine dewatering products, services and application know-how that enable us to create dry workspaces for a wide range of industries, including yours.

Creative system engineering

Whatever your needs, we offer system engineering expertise. Rely on us to calculate power supply and friction losses, size pipes or optimize your pump sump design. We can also help you with pumping specifications, systems design and serial and parallel installations.

Global support and service

To provide you with outstanding support and service, we have a global service network that spans 140 countries. Our dedicated professionals are at work in over 175 service centers worldwide. Plus, we have hundreds of authorized Flygt service partners who provide topnotch service and support.

Nobody does dewatering better

From design, installation and commissioning of basic packages right up to complete installations, no other dewatering solutions provider does it all. You can buy or rent Flygt dewatering equipment or let us take responsibility for managing your dewatering project onsite. Simply put, we keep your operations moving.

Xylem |'zīləm|

1) The tissue in plants that brings water upward from the roots;

2) a leading global water technology company.

We're 12,000 people unified in a common purpose: creating innovative solutions to meet our world's water needs. Developing new technologies that will improve the way water is used, conserved, and re-used in the future is central to our work. We move, treat, analyze, and return water to the environment, and we help people use water efficiently, in their homes, buildings, factories and farms. In more than 150 countries, we have strong, long-standing relationships with customers who know us for our powerful combination of leading product brands and applications expertise, backed by a legacy of innovation.

For more information on how Xylem can help you, go to **www.xyleminc.com**





Xylem, Inc. 14125 South Bridge Circle Charlotte, NC 28273 Tel 704.409.9700 Fax 704.295.9080 www.xyleminc.com

Flygt is a trademark of Xylem Inc. or one of its subsidiaries. $\textcircled{\mbox{\sc one}}$ 2014 Xylem, Inc. JAN 2014