



You don't want convention. You're forward-thinking. You're successful. Bold. Innovative. Stylish. Finally, our industry has caught up with you and we guarantee you're about to be impressed. Fuzion is designed to be an extension of you: Thoroughly modern and sophisticated with an affinity for the mischievous and thrill seeking. Cater to your alter eqo.

Bring on the mud and dust. You've got a garage for all your toys. No need for a garage? Turn it into a 112+ sq. ft. extension of your permanent living space. Believe it or not, we are just getting started.

The floors are clean and ready for your jaw to drag from the second you step inside. Exceed your expectations and take on anything.



Electric Rear Stabilizer Jacks



16" Load Range "E" Radial Tire: with 6000 Lbs. Axles



600 Watt Stereo System with External Speakers. iPod™ and MP3 Ready.



Corian™ Countertop with Stainless Steel Sink and Covers



2500 Lbs. Tie Downs Recessed in the 1" Garage Floor Secured into Steel.













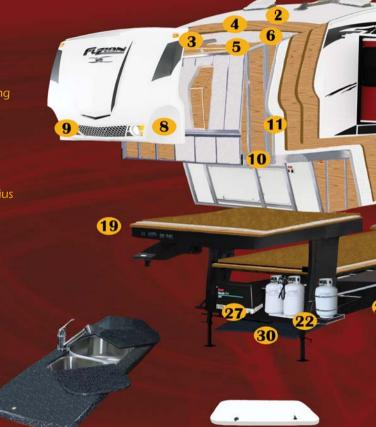
Dual Battery Trays



8' Garage Door w/ Spring Assist (High Profiles)

- 1. 15,000 Btu Air Conditioner with "Quick Cool"
- 2. Wired and Braced for a Second Air Conditioner
- 3. Ducted (and Insulated) Air Conditioning Throughout
- 4. 3/8" OSB Roof Decking
- 5. 4-1/2" Wood Trusses 16" on Center
- 6. R11 Fiberglass Insulation in the Roof and Front Cap
- 7. Dual Attic Vents
- 8. 30% Improved Front Cap Turning Radius
- 9. Loading Lights on the Front Cap
- 10. Aluminum Studs in the Sidewalls
- 11. 2" EPS Block Foam Sidewall Insulation
- 12. Fully Laminated Sidewalls
- 13. 1" Thick Insulated Baggage Doors
- 14. 16" Load Range "E" Radial Tires
- 15. Aluminum Wheels









16. 12" x 2" Electric Brakes

- 17. 6.000 Lbs Axles
- 18. Electric Rear Stabilizer Jacks
- 19. 5/8" Floor Decking
- 20. 1" Garage Floor Decking
- 21. 2,500 Lbs D-Rings in the Garage Floor (Screwed into Steel)
- 22. Triple 30 Lbs L.P. Bottles
- 23. 12 Gallon Gas/Electric DSI Water Heater
- 24. 50 Amp Service
- 25. Black Tank Flush
- 26. 35,000 Btu Furnace
- 27. On Board Generator (Optional)
- 28. 30 Gallon Fuel Station with Pump
- 29. LED Brake Lights30. Enclosed Underbelly
- 31. 10" or 12" I-Beam Chassis





Exterior Speakers



30% Improved Front Cap Turning Radius









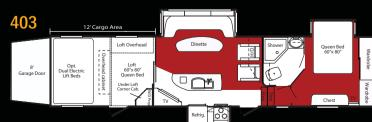




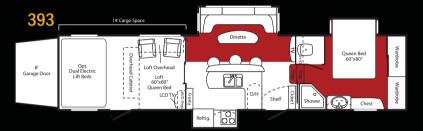










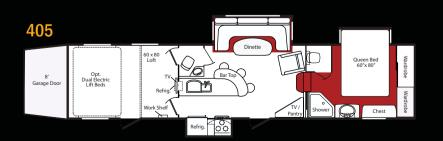


Decor Options



Midnight Metal

Floor Plans





Platinum



Fire













Interior

- 200 Watt Premium Stereo with CD/DVD Player w/ MP3 Connection, 32" Flat Panel LCD HDTV, 4 Interior Speakers, 2 All Weather Exterior Speakers, 400 Watt Amplifier, 10" Sub woofer in Enclosed Speaker Box, A & B Indoor/Outdoor Speaker Switch
- Fuzion Central Command Center
- 12 Volt Disconnect by Entry Door
- Ducted 15,000 BTU A/C with Cold Air Dump
- Wired, Braced, and Ducted for 2nd A/C in Bedroom
- Insulated A/C Duct work
- Space Saver Microwave with Hood Vent and Filter
- 3 Burner Range Top and 22" Oven
- 8 Cubic Foot Double Door LPG / Electric Refrigerator
- Raised Solid Wood Refer Panel
- Metal Paper Towel Holder (Most Models)
- Waste Basket (Most Models)
- Professional Bottle Opener with Cap Catch (Bar Models)
- Step Rail on Island (Bar Models)
- Kitchen Sink Covers (2)
- Solid Wood Cabinet Doors
- Lumber-Core Cabinetry
- Screwed Cabinetry No Staples
- Residential Cabinet Hardware
- Solid Wood Drawer Frames
- 80lb. Rated Full-Extension Ball Bearing Drawer Guides 9
- Overhead Cargo Netting
- Halogen Puck Lights
- Custom Furniture with Custom Embroidery
- Hide-a-Bed Sofa with Flip-Down Arm Rest and Built-In Cup Holders (362 and 363) 5
- Huge U-Shaped Dinette with Electric Air Mattress Hide-a-Bed, Twin 3' Pull-Out Storage Drawers, and Built-In Cup Holders (302, 363, 393, 402, 403)
- Day / Night Shades
- Cross Ventilation Throughout
- Multiple Sky Windows (Most Models)
- Vinyl Wrapped Hard Window Treatments with Fabric Inlay

- Large Ceiling Fan with Light Fixture
- 30" Wide Radius Entry Door with Screen
- Coat Closet by Entry Door with Coat Hooks (Most Models)
- Multiple Cable TV Connections
- Satellite Prep (Living Room)
- Digital Splitters Throughout for HDTV
- TV Antenna with Power Booster
- Exterior Stereo Antenna
- 60" x 80" Residential Size Queen Bed
- Deluxe Innerspring Mattress
- Storage Under Bed
- 2 Windows in Bed Slide Cross Ventilation
- Marble Patterned Shower Surround
- Neo-Angle Textured Glass Shower Enclosure
- Residential, Adjustable, Hand-Held Massaging Shower Fixture
- Skylight Over Shower
- Porcelain Toilet with Foot Flush
- Power Exhaust Fan in Commode Room
- Mirrored Medicine Cabinet
- Steel Loft Bunk Ladder
- 60" x 80" Residential Size Loft Mattress (Most Models)
- LPG Detector
- Carbon Monoxide Detector
- Fire Extinguisher
- GFI Duplex Receptacles

Exterior

- 30% Improved Turning Radius Front Cap
- Attic Vents (2)
- Step Light
- Security Lights (2)
- Cargo Ramp Loading Lights
- Compartment Lights
- LED Tail / Brake Lights





- Red Slide out End Walls
- Dual Battery Tray
- Black Clamp Ring Tinted Safety Glass Windows
- Crank Down Spare Tire and Carrier
- Detachable Ladder (Side Mount)
- Folding Entry Assist Handle with Padding
- Pull-Pin Snap Jacks on Front Landing Gear

Garage

- Safety Glass 5' Patio Door with Screen (N/A on 363, 382, 402)
- Privacy Curtain with Tie-Back (N/A on 363, 382, 402)
- Washer / Dryer Prep (N/A on 382) 4
- 22" Diamond Plate Protection on Sidewalls 4
- Metal RAM Air Vents (2)
- 8' Spring Assisted Ramp Door No Cables (7' on Mid Profiles)
- Beaver Tail
- Stainless Steel Flip-Up Work Shelf / Paper Towel Holder (Most Models)
- Full Size 30" Wide Entry Door with Screen
- Rear Screen Wall Enclosure
- Gas / Oil Resistant Tuff-Ply Flooring
- 2500lb. Rated Recessed D-Rings Screwed into Steel Chassis
- Air Conditioner Duct
- Power Exhaust Vent with Remote Control
- Clothes Hanger
- Fuel Station with 12V Pump, 30 Gallon Fuel Tank, and Static Line
- Overhead Storage Cabinets (N/A with Electric Beds on 362, 363, 402 and 403)
- Cable TV Jack
- Mini Blinds

Equipment

- 6.000lb. EZ Lube Axles
- Flipped Axles
- Low-Rise Radius Triple Entrance Step
- 16" Load Range "E" Tires
- Aluminum Wheels
- Electric 2" x 12" Brakes on Every Wheel
- 12 Gallon Gas / Electric Water Heater with Direct Spark Ignition





- 20' Electric Patio Awning 1
- Electric Rear Stabilizer Jacks 🔓
- Electric Front Jacks
- 50 AMP Service with Detachable Marine Power Cord
- 75 AMP Converter
- Water Heater By-Pass
- Black Holding Tank Flush
- Enclosed Termination Valves
- Outside Shower with Hot and Cold Water
- Generator Prep with Start / Stop Switch, Hour Meter and Fuel Gauge
- 35,000 BTU Furnace
- Triple 7.5 Gallon (30 lbs. Each) Propane Tanks 8
- Heated, Insulated, Enclosed Holding Tanks
- Hydraulic Slide-Out System with Manual Override

Construction

- 102" Wide body
- 10" or 12" Steel Twin I-Beam Chassis
- 3/8" Decking on Roof
- 5/8" One-Piece Decking in Living Area
- 1" One-Piece Decking in Garage
- 4-1/2" Wood Trussed Roof, 16" on Center
- 100% Walk-On Roof
- Aluminum Framed, Fully Laminated Fiberglass Sidewalls
- Expanded Polystyrene (EPS) Block Foam Insulation in Sidewalls
- 2" Spun Fiberglass Insulation in Roof, Floor and Front Cap
- Astro-Foil Insulation in Slide out Floors
- Aluminum Framed Floor
- 1" Thick Insulated Baggage Doors

Options

- 5500 Watt Gasoline Generator
- Electric Lift Beds in Garage with flip up Sofas (Forced in 302 and 382)
- Medallion High Gloss Exterior
- Dual Pane Windows







