GENERAL TEST EQUIPMENT

Test Methods Aniline Point and Mixed Aniline Point of Petroleum Products and Hydrocarbon Solvents ASTM D611; IP 2; ISO 2977; DIN 51775;	9
FTM 791-3601	3
Saybolt Color of Petroleum Products	_
ASTM Color of Potentian Products	/
ASTM Color of Petroleum Products ASTM D1500, D6074; IP 196; ISO 2049; FTM 791-102 45-4 1	6
Visual Examination of Used Electrical Insulating Oils	O
of Petroleum Origin in the Field ASTM D15244	5
Automated Colorimeter ASTM D156, D1209, D1544, D1925, D6166; ISO	•
2049, 4630, 6271; DIN 5033, 6162, 6174; AOCS CC 13E; USP CH 631,	
1061; PH EUR; NF M 07-003; NF T 60-104 4	7
Density, Relative Density (Specific Gravity), or API Gravity of Crude	•
Petroleum and Liquid Petroleum Products by Hydrometer Method	
ASTM D287, D1298, D6074, D6159, E100; API MPMS Chapters 9.1;	
IP 60; ISO 3675; DIN 51757	0
Water in Oils/Gas/Powders by Coulometric Karl Fischer Titration	
ASTM D1533, D4928, D6304; IP 386; API Chapter 10.95	
Automatic Flocculation Titrimeter	2
Distillation of Petroleum Products at Reduced Pressures	
ASTM D1160; ISO 6616	4
Distillation of Petroleum Products	
ASTM D86, D216, D233, D447, D850, D1078, E133; IP 123, 195; ISO 3405; DIN 51751; FTM 791-1001, 791-10155	5
Automatic Distillation System	J
ASTM D86, D285, D850, D1078; ISO 3405; DIN 51751; IP 123 56-5	7
Sulfur in Liquefied Petroleum Gases (Oxy-Hydrogen Burner) ASTM D2384	
D2747, D2784, D2785-80; GPA 2140; IP 243; ISO 4260; DIN EN415	
Traces of Volatile Chlorides in Butane-Butene Mixtures ASTM D23845	
Trace Quantities of Total Sulfur (Wickhold Apparatus) ASTM D27855	8
Sulfur in Petroleum Products (Wickbold Apparatus) IP 2435	8
Ramsbottom Carbon Residue of Petroleum Products	
ASTM D524, D6074; IP 14; ISO 4262; FTM 791-500259	9
Lead in Gasoline by Volumetric Chromate Method	
ASTM D2547; IP 77, 182, 248; ISO 20836	0
Acidity (Inorganic) of Petroleum Products by Color	_
Indicator Titration Method IP 1826	O

Test Methods Pa	ge			
Salt Content of Crude Petroleum and Products IP 7760				
Conradson Carbon Residue of Petroleum Products ASTM D189,				
D6074; ANS Z-11.25; IP13; ISO 6615; DIN 51551; FTM 791-5001	.60			
Sediment in Crude Oils and Fuel Oils by Extraction Method				
D473; IP 53; ISO 3735; DIN 51789; FTM 791-3002				
Salts in Crude Oil (Electrometric Method) ASTM D3230	.61			
Water and Sediment in Crude Oils and Fuel Oils (Centrifuge Method)				
ASTM D91, D96, D893, D1796, D2273, D2709, D2711, D4007; IP 75,				
145, 359; API 2542, 2548; ISO 3734; DIN 51793	.62			
Water and Sediment in Crude Oils by Centrifuge				
ASTM D96; API 2542; IP MPMS CHAPTER 10.4				
Ash from Petroleum Products	.63			
Activity Density Meter	C A			
ASTM D1250, D4052, D5002; DIN 51757	.04			
Rust Protection by Metal Preservatives in the Humidity Cabinet ASTM D1748, FTM 791-5310	65			
Sampling of Petroleum and Petroleum Products	.00			
ASTM D4057, D1265, D6074; GPA 2140 66	-67			
Sampling Liquefied Petroleum (LP) Gases	-01			
ASTM D1265 and GPA 2140	-67			
Freezing Point of Aqueous Engine Coolant Solution ASTM D1177				
Color of Maleic and Phthalic Anhydrides ASTM D3366				
Automatic Melting Point Range Apparatus BP Appendix 5-Method 6; GLP				
General Purpose Baths				
Water in Petroleum Products and Bituminous Materials by Distillation				
ASTM D95, E123, D244, D370; AASHTO T55, T59; API MPMS CH. 10.5;				
IP 74, 291; FTM 791-3001; ISO 3733	.72			
General Purpose Utility Heater	.72			
Refractive Index and Refractive Dispersion of Hydrocarbon Liquids				
ASTM D1218, D1747				
Calibration of Liquid-in-Glass Thermometers NBS Monograph 150				
pH / Conductivity Meters				
Automatic Titrator ASTM D664, D2896, D3227, D4739				
Automatic Calorimeter				
Automatic Filter Plugging Tendency Analyzer ASTM D2068				
Oxidation Stability of Foods, Oils, Fats, and Biodiesel Fuels	.//			



ANILINE POINT AND MIXED ANILINE POINT OF PETROLEUM PRODUCTS



Ordering Information		
Catalog No.		Order Qty
K10200	Automatic Aniline Point Apparatus, 115V 60Hz	1
K10290	Automatic Aniline Point Apparatus,	'
	220-240V 50/60Hz	
	Accessories	
250-000-33F	ASTM 33F Thermometer	
	Range: -36.5 to +107.5°F	1
250-000-33C	ASTM 33C Thermometer	
	Range: –38 to +42°C	
250-000-34F	ASTM 34F Thermometer	,
050 000 040	Range: 77 to 221°F	1
250-000-34C	ASTM 34C Thermometer	
250 000 255	Range: 25 to 105°C	
250-000-35F	ASTM 35F Thermometer Range: 194 to 338°F	1
250-000-35C	ASTM 35C Thermometer	ı
230-000-330	Range: 90 to 170°C	
K10210	Borosilicate Glass Test Cell with drain	
K10220	Heating-Cooling Tube with platinum element	
	Tracking cooming race with platfill distribute	

For NIST traceable certified thermometers, please refer to the ASTM Thermometer section on pages 184 through 191.

Aniline Point and Mixed Aniline Point of Petroleum Products and Hydrocarbon Solvents

Test Method

Aniline point is used to characterize pure hydrocarbons and to indicate the aromatic content of hydrocarbon mixtures. Equal volumes of aniline and sample or sample plus *n*-heptane are stirred together while being heated at a controlled rate. After the two phases become miscible, the mixture is cooled at a controlled rate and the temperature at which the two phases separate is the aniline point or mixed aniline point of the sample.

Automatic Aniline Point Apparatus

- Conforms to ASTM D611 and related specifications
- · For samples ranging from clear to very dark
- Temperature range 0°C to 150°C (32°F to 302°F)
- Digital temperature display

Performs aniline point and mixed aniline point determinations automatically by means of a modified thin film technique (ASTM D611 Method E). The sample-aniline mixture is directly heated by a platinum immersion heater and the aniline point is detected photoelectrically. Temperature is displayed on a large LED indicator. Built-in pressure regulator and solenoid valve permit the use of cooling air for quicker cooling cycles or to determine subambient aniline point temperatures. Aniline points as low as 0°C (32°F) can be determined with the use of refrigerated cooling air. Equipped with variable controls for heater, light source and stirrer speed. Cabinet exterior surfaces have a chemical resistant polyurethane enamel finish.

Specifications

Conforms to the specifications of:

ASTM D611; IP 2; ISO 2977; DIN 51775; FTM 791-3601; NF M 07-021

Testing Range: 0 to 150°C (32 to 302°F) Temperature Display: 0-999.9°C

Electrical Requirements: **€**

115V 60Hz, Single Phase, 0.4A

220-240V 50/60Hz, Single Phase, 0.2A

Included Accessories

Standard Borosilicate Glass Test Cell with drain

Dimensions lxwxh,in.(cm)

14½x8½x20¾ (37x22x53) Net Weight: 32½ lbs (14.7kg)

Shipping Information

Shipping Weight: 46 lbs (21kg)

Dimensions: 8.2 Cu. ft.

ANILINE POINT AND MIXED ANILINE POINT OF PETROLEUM PRODUCTS

Thin Film Aniline Point Apparatus

• Conforms to ASTM D611 and related specifications

For aniline point and mixed aniline point determinations according to Method B. Stirs aniline-sample mixture in a borosilicate glass thin film tube suspended in a heating bath. Thin film of mixture flows over a light well illuminated by a variable 6V lamp. Adjust heating rate per specifications using accessory Powertrol Heater. When lamp filament brightens inside well, allow mixture to cool until the two phases separate as indicated by obscuring of the lamp filament. Consists of thin film tube; 400mL Borosilicate Glass beaker; cover assembly with bath stirrer; sample pump rotor and cooling coil; 6V lamp with line cord; and drive motor. Positive drive pulley system rotates sample and bath stirrers. Accessory Powertrol Heater has variable stepless control and a reference dial for repeatable control of heating rate. Porcelain refractory top plate shields 1000W heater and has a positioning well for the Borosilicate Glass bath. Low voltage receptacle in heater housing accepts line cord of 6V lamp.

Specifications

Conforms to the specifications of: ASTM D611; IP 2; ISO 2977;

DIN 51775; FTM 791-3601; NF M 07-021 Bath Medium: 400mL of heat transfer fluid

(355-001-001 mineral oil is suitable for this application)

Electrical Requirements: **C €**115V 60Hz, Single Phase, 6.5A
220-240V 50/60Hz, Single Phase, 13.4A

Included Accessories

Thermometer Ferrules (2) Clamps and Support Rod

Dimensions lxwxh,in.(cm) 14½x18½x20½ (37x22x53) Net Weight: 24 lbs (10.9kg)

Shipping Information

Shipping Weight: 42 lbs (19.1kg) Dimensions: 5.7 Cu. ft.

	Ordering Information	
Catalog No.		Order Qty
K10190	Thin Film Aniline Point Apparatus,	
	115V 60Hz	1
K10191	Thin Film Aniline Point Apparatus,	
	220-240V 50/60Hz	
K10020	Powertrol Heater, 115V 60Hz	1
K10029	Powertrol Heater, 220-240V 50/60Hz	
	Accessories	
250-000-33F	ASTM 33F Thermometer	
	Range: -36.5 to +107.5°F	2
250-000-33C	ASTM 33C Thermometer	
	Range: -38 to +42°C	
250-000-34F	ASTM 34F Thermometer	
	Range: 77 to 221°F	2
250-000-34C	ASTM 34C Thermometer	
	Range: 25 to 105°C	
250-000-35F	ASTM 35F Thermometer	
	Range: 194 to 338°F	2
250-000-35C	ASTM 35C Thermometer	
	Range: 90 to 170°C	

For NIST traceable certified thermometers, please refer to the ASTM Thermometer section on pages 184 through 191.



U-Tube Aniline Point Apparatus

• Developed by Standard Inspection Laboratories

Similar to the Thin Film Aniline Point Apparatus but with 'U-Tube' aniline-sample tube and stirrer as developed by Standard Inspection Laboratories. Suitable for samples having 6.5 or lighter ASTM D1500 color. As illustrated in IP2-56, Method D. Consists of U-tube; 400mL Borosilicate Glass beaker; cover assembly with bath stirrer; sample stirrer and cooling coil; 6V lamp with line cord; and drive motor. Thermometer ferrules and mounting hardware are included. Accessory Powertrol Heater provides variable stepless control of heating rate and 6V tap for lamp.

Ordering Information		
Catalog No.		Order Qty
K10090	U-Tube Aniline Point Apparatus	
	115V 60Hz	
K10091	U-Tube Aniline Point Apparatus	1
	220-240V 50/60Hz	
K10020	Powertrol Heater,	
	115V 60Hz	
K10029	Powertrol Heater,	1
	220-240V 50/60Hz	



SAYBOLT COLOR OF PETROLEUM PRODUCTS



Specifications

Conforms to the specifications of:

ASTM D156; DIN 51411; FTM 791-101; NF M 07-003

Electrical Requirements: **C €**115V 60Hz

220-240V 50/60Hz

Included Accessories

Whole Color Standards (3)
Half Color Standard (1)
Engraved Conversion Chart

Dimensions lxwxh,in.(cm) 5½x5½x26½ (14x14x67) Net Weight: 15½ lbs (7kg)

Shipping Information

Shipping Weight: 31 lbs (14.1kg) Dimensions: 4.0 Cu. ft. Includes accessory lamp

Test Method

The Saybolt Color test is used for quality control and product identification purposes on refined products having an ASTM Color of 0.5 or less. Products in this range include undyed motor and aviation gasolines, jet propulsion fuels, naphthas, kerosene and petroleum waxes. Color is an important quality characteristic for many products, and can also be used to detect product contamination. The Saybolt Chromometer measures color by comparing a column of sample against standard color discs. The Saybolt Wax Chromometer measures color of non-fluid waxes by heating the samples during the test.

Saybolt and Saybolt Wax Chromometers

- · Conforms to ASTM D156 and related specifications
- · Three-position color standard turret
- · Tests non-fluid waxes and liquid petroleum products

Determines Saybolt Color of highly refined petroleum products. Consists of a matched set of sample and standard tube assemblies with optical viewer. Compares a sample of the product to be tested against standard color discs under a uniform light source. Reduce column height until the sample field is lighter than the color standard and convert height to Saybolt Color using chart on instrument. Three-position turret on standard tube permits convenient changing of color disc combinations. Accessory Daylight Lamp (Cat. No. K13010) provides standard light source per ASTM specifications.

For petroleum waxes, the Saybolt Wax Chromometer is equipped with heaters to keep waxes that are not fluid at ambient temperature molten during testing. Sample tube has a 200W chrome steel strip heater and a hinged cover to maintain even heat distribution. An aluminum block heater with 50W cartridge element keeps wax molten in the draincock assembly. Accessory variable transformer may be used to regulate the sample temperature. Optical viewer and stand are fully insulated from the heaters. Sample tube assembly has heat resistant fiber handles.

Ordering Information		
Catalog No. K13009 K13100	Saybolt Chromometer Saybolt Wax Chromometer, 115V 60Hz	1
K13190 K13010	Saybolt Wax Chromometer, 220-240V 50/60Hz Accessories Daylight Lamp	1
KIJUIU	Meets ASTM D156 and related test specifications for illumination of Saybolt Chromometers. Adjustable for correct positioning. Standard 60W bulb not included.	ı
K13020	Whole Color Standard	
K13029 K13032	Half Color Standard Matched Set of Tubes with Turret Assembly for K13009 Saybolt Chromometer	
K13033	Matched Set of Tubes with Turret and Draincock Assembly for K13100/K13190 Saybolt Wax Chromome	ter
279-115-005 279-230-002	Frosted Bulb, 60W, 115V Frosted Bulb, 60W, 220-240V	1

ASTM COLOR OF PETROLEUM PRODUCTS

Test Method

The ASTM color of petroleum products applies to products having an ASTM color of 0.5 or darker, including lubricating oils, heating oils and diesel fuel oils. (For products having an ASTM color lighter than 0.5, use the Saybolt Chromometer.) To determine ASTM color, the sample is compared against standard color discs in the Petroleum Colorimeter.

Petroleum Colorimeter

Conforms to ASTM D1500 specifications

Single scale, 3-field petroleum comparator designed for visual color grading by direct comparison between the sample and colored glass filters housed in test discs conforming to the chromaticity coordinates of ASTM D1500. The sample and two consecutive glasses on the color scale are viewed simultaneously, making it easier to achieve the optimum color match. For rapid color grading within predetermined color limits, the glass standards can be set to the two limiting colors so that it is easy to check that the sample is within tolerance. The tungsten halogen light source is color corrected to CIE Standard Illuminant C, giving constant lighting conditions for color grading, regardless of ambient lighting. A prism brings the three fields together to aid color grading.

Specifications

Conforms to the specifications of:
ASTM D1500, D6074; IP 196; ISO 2049; FTM 791-102
Electrical Requirements: **C €**115V 60Hz
220-240V 50/60Hz

Included Accessories

Glass Color Discs (2) Sample Container (3) Calibration Certificate

Dimensions dxwxh,in.(cm) 10.5x9x5 (25x27x18)

Shipping Information Shipping Weight: 5.5 lbs (2.5kg)

Net Weight: 3.5 lbs (1.6kg) Dimensions: 2.5 Cu. ft.



Ordering Information		
Catalog No.	Order Qty	
K13200	Petroleum Colorimeter,	
	115V 60Hz 1	
K13290	Petroleum Colorimeter,	
	220-240V 50/60Hz	
	Accessories	
K13210	Sample Container	
K13223	Replacement Tungsten Halogen Lamp, 12V 20W	

VISUAL EXAMINATION OF USED ELECTRICAL INSULATING OILS

Visual Examination of Used Electrical Insulating Oils of Petroleum Origin in the Field

Test Method

Provides an estimate of the color and condition of in-service oils by visual observation and comparison with ASTM color standards in an oil comparator.

Oil Comparator

- Conforms to ASTM D1524 specifications
- Yields results equivalent to ASTM D1500

Complete ASTM oil color test outfit for comparison of oils against ASTM color standards. Includes two color discs, ranging from 0.5 to 5.0 in 10 steps and 5.0 to 8.0 in 7 steps. Magnifying prism brings the sample and standard color fields together for side by side comparison. Portable unit is suitable for laboratory or field use. Supplied with two precision 33mm rectangular glass cells, carrying case and instructions.

Shipping Information

Shipping Weight: 10 lbs (4.5kg) Dimensions: 1 Cu. ft.

Ordering Information		
Catalog No. K13203	Oil Comparator	Order Qty 1
K13204	Accessories Daylight Illuminator, 115V Provides uniform lighting for Oil Comparator	1
K13294 K13205	Daylight Illuminator, 220-240V Rectangular Glass Cell	



PORTABLE AUTOMATED COLORIMETER



K13260 Portable Automatic Colorimeter with K13351 Cylindrical Cuvette and K13353 Rectangular Cuvettes (Both Sold Separately)

Specifications

Conforms to the specifications of:
ASTM D156, D1209,
D1544, D6045; ISO 4630, 6271;
DIN 6162; NF M 07-003;
NF T 60-104; JIS K2580
Reproducibility: ±0.2% T
(referenced to distilled water)
Reference Standard: distilled water
Data Output: RS232/printer
Light Source: krypton lamp

Dimensions lxwxh,in.(cm) 7.9x10x3.5 (20x26x90) Net Weight: 2.9 lbs (1.3kg)

Shipping Information

Shipping Weight: 10 lbs (4.5kg)

Electrical Requirements

115-240V 50/60Hz **€**

Portable Automated Colorimeter

- Conforms to ASTM D156, D1544, D1209, DIN 6162, and related international test specifications
- Measures the 4 most important color scales used for liquid chemicals, resins, oils, fuels, and fats for liquid color measurement
- · Portable design for remote applications

Single-beam filter colorimeter system utilizes reference beam path technology to measure samples over eight spectral wavelengths ranged between 400 and 700nm in comparison to 4 standard color scales. Provides photometric high precision color measurements that are objective, accurate, and consistent over a wide variety of samples required for quality control programs. Measurements are initiated by just a single key press and require less than one minute to complete. The test results can be either displayed on the LCD screen or sent to an external printer. Please contact Koehler Customer Support for assistance on additional accessories required for your application.

Color Ranges

- Saybolt Color (ASTM D156, NF M 07-003)
- Iodine Color (DIN 6162)
- Hazen Color, APHA Color, Pt/Co Color (ASTM D1209, ISO 6271)
- Gardner Color (ASTM D1544, ISO 4630)

Ordering Information		
Catalog No. K13260	Portable Automatic Colorimeter	
K13551	Accessories Starter Kit – Consists of Addista Color Standards; 50 x 10 Rectangular Cuvettes, Pk/10; Cuvette Set,	
K13550-1	10 x 11mm round glass cuvettes Thermal Printer with USB Connection	

AUTOMATED COLORIMETER FOR SAYBOLT AND ASTM COLOR



Specifications

Conforms to the specifications of:
ASTM D156, D1500, D6045,
E 308; JIS K2580; ISO 2049;
NF M 07-003
Reproducibility: ±0.25% T,
±1 Saybolt value
Spectral Range: 410-710 nm
Data Output: RS232/printer
Light Source: tungsten halogen lamp
Illuminant: CIE Illuminant C
Observer: 2°

Electrical Requirements

115-240V 50/60Hz **(€**

Saybolt and Mineral Oil Colorimeter

- Conforms to ASTM D156, D1500, D6045, and related test specifications
- · Designed for color measurement of waxes and other petroleum products

High precision spectrophotometer for objective color analysis of petroleum fuels, oils, waxes and petrochemicals according to the Saybolt and ASTM Color scales. Test results can also be displayed in terms of CIE values and spectral data. The colorimeter is rugged with a fabricated steel housing which is designed to function equally as a QC instrument within the laboratory or on 24 hour operation in a production environment. A diagnostic test routine allows users to conduct periodic checks on the instrument or to identify faults. Direct access of the precision filament lamp from outside the instrument allows for easy replacement. The colorimeter is also supplied with a colored glass filter of known Saybolt value for regular conformance testing. Equipped with integrated heater unit for melting solid samples such as fats and waxes and preventing from solidification within the cell during testing.

Dimensions lxwxh,in.(cm) 7.7x20.3x6.7 (19.5x51.5x17)

Net Weight: 17 lbs (7.75kg)

Shipping Information

Shipping Weight: 23 lbs (10.5kg)

Ordering Information

Catalog No. K13150

Automatic Saybolt and ASTM Colorimeter,

115-240V 50/60 Hz

AUTOMATED COLORIMETER

Automated Colorimeter

- · Touch-screen TFT-Color Display
- · Automatic cuvette recognition
- Data log for 500 color values, 50 color reference values, 500 photometric readings, 20 wavelength scans, 20 time scans
- Automatic zero calibration program
- · Reference Beam Technology
- Password protection, GLP documentation
- USB-Ports: 1 x Type A and 1 x Type B

High performance, microprocessor controlled spectrophotometer with a wavelength range from 380 to 720 nm for color measurement or 320 nm up to 1100 nm for routine analysis. The K13550 can carry out an exact colorimetric evaluation in conformity with several ISO/ASTM standards with just a single measurement and display the result in terms of traditional color systems such as lodine, Hazen/APHA or Gardner color numbers as well as in modern CIE-L*a*b* color values. Besides the over 20 color indexes, transmittance and absorbance can be measured at individual wavelengths, so that the K13550 can be used universally for analytical purposes in the laboratory.

Color measurement methods:

- · Iodine, Hazen, APHA, Pt/Co, Gardner-Color
- · Saybolt, Klett-color
- · Hess-Ives, ADMI, Yellowness-index
- · AOCS-Red/Yellow, Chlorophyll A
- CIE-Lab, Hunter-Lab, XYZ
- European and US Pharmacopoeia

Photometer methods:

- · Wavelength Scan 320-1100nm incl. Difference Mode
- Time Course Mode
- · Single and Multi Wavelength Mode

Ordering Information				
Catalog No	0.			
K13550	Automatic Colorimeter 115-240V, 50/60 Hz			
	Accessories			
K13551	Starter Kit			
	Consists of Addista Color Standards; 50 x 10 Rectangular			
	Cuvettes, Pk/10; Cuvette Set, 10 x 11mm round glass cuvettes			
K13552	USB-Barcode Scanner (hand-held scanner)			
K13553	Test filter set for stray light, absorbance and wavelength check			
K13554	USB-Keyboard (keyboard layout: US)			
K13253	Certified Testing solution set "Addista-Color"			
K13351	Round cuvettes 11mm, glass, disposable, pk/500			
K13353	Rectangular cuvette 50 x 10mm, plastic, disposable, pk/50			
K13349	Rectangular cuvette 50 x 10mm with caps, plastic,			
	disposable, pk/10			
K13250-1	Rectangular cuvette 50 x 10, glass, pk/1			
K13500-3	Rectangular cuvette 10 x 10, glass, pk/3			
K13550-1	Printer for K13550			
K13356	Rack for 7 50x10 cuvettes			

Please use the K13250-1 Rectangular cuvette 50×10 , glass, pk/1 or K13500-3 Rectangular cuvette 10×10 , glass, pk/3 when testing hydrocarbons for color measurements. The disposable polycarbonate cuvettes are made for aqueous samples. Please ask you Koehler Sales Representative for details.



K13550 Automatic Colorimeter with K13351 Cylindrical Cuvettes and K13353 Rectangular Cuvette (Both Sold Separately)

Included Accessories:

- Universal power supply 100-240V, 50-60 Hz, with exchangeable plug adapters for EU, GB, US, China
- Dust Cover
- User Manual

Specifications

Conforms to the specifications of:

ASTM D156, D1209, D1544, D1925, D5386, D6045, D6166; ISO 4630, 6271; DIN 5033, 6162, 6174; AOCS Cc 13e; USP Ch 631, 1061; Ph EUR; NF M 07-003; NF T 60-104

Spectral Bandwidth: 5 nm Wavelength Reproducibility: 0.1nm

Wavelength Resolution: 1nm

Scanning Speed: 12 nm/s (in steps of 1 nm) Stray Light: < 0.1% T at 340 nm with NaNO2 Color Measurement: 380-720nm in steps of 10nm Wavelength Range: 320-1100nm in steps of 1nm

Wavelength Accuracy: +/- 1.5 nm (wavelength range 340-900 nm) Photometric Measuring Range: +/- 3.5 Abs (wavelength range 340-900 nm)

Photometric Accuracy: 5 m Abs at 0.0 to 0.5 Abs

1% at 0.50 to 2.0 Abs

Photometric linearity: < 0.5% to 2 Abs

1% at > 2 Abs with neutral glass at 546 nm

Light Source: Gas-filled Tungsten (visible)

Dimensions lxwxh,in.(cm)

14.5 x 14.1 x 5.7 (36.8 x 35.9 x 14.4)

Net Weight: 14.11 lbs (6.4 kg)

Shipping Information

Shipping Weight: 18 lbs (8.2 kg) Dimensions:20x16x16in.

Electrical Requirements

115-240V, 50/60 Hz **C€**



DENSITY, RELATIVE DENSITY (SPECIFIC GRAVITY), OR API GRAVITY

Density, Relative Density (Specific Gravity), or API Gravity of Crude Petroleum and Liquid Petroleum Products by Hydrometer Method

ASTM Hydrometers

For density, relative density (specific gravity) or API gravity determination of crude petroleum, liquid petroleum products and mixtures of petroleum and non-petroleum products. For density of LPG and light hydrocarbons refer to page 103.

Specifications

Conforming to the specifications of: ASTM E100

Applicable Test Method Standards:

ASTM D287, D1298, D6074, D6158; API MPMS Chapter 9.1; IP 160; ISO 3675; DIN 51757

API Gravity Hydrometers

Standard temperature 60°F, subdivisions 0.1° API, length 330mm

	ASTM Hydrometer	Nominal API Gravity
Catalog No.	No.	Range, deg.
251-000-01H	1H	-1 to +11
251-000-02H	2H	9 to 21
251-000-03H	3H	19 to 31
251-000-04H	4H	29 to 41
251-000-05H	5H	39 to 51
251-000-06H	6H	49 to 61
251-000-07H	7H	59 to 71
251-000-08H	8H	69 to 81
251-000-09H	9H	79 to 91
251-000-10H	10H	89 to 101

Specific Gravity Hydrometers

Standard temperature 60/60°F, subdivisions 0.0005, length 330mm

	ASTM Hydrometer	Nominal Specific Gravity
Catalog No.	No.	Range
251-000-82H	82H	0.650 to 0.700
251-000-83H	83H	0.700 to 0.750
251-000-84H	84H	0.750 to 0.800
251-000-85H	85H	0.800 to 0.850
251-000-86H	86H	0.850 to 0.900
251-000-87H	87H	0.900 to 0.950
251-000-88H	88H	0.950 to 1.000
251-000-89H	89H	1.000 to 1.050
251-000-90H	90H	1.050 to 1.100

Calibrated hydrometers and thermohydrometers are available from Koehler with an ISO/IEC 17025 and ANSI/NCSL Z-540-1 Report of Calibration.

When inquiring about calibrated hydrometers and thermohydrometers, please refer to the catalog number for the corresponding hydrometer/ thermohydrometer and replace the middle three zeros in the catalog number with 004. Example: 251-000-01H API Gravity Hydrometer would be 251-004-01H Certified API Gravity Hydrometer.



API Gravity Hydrometers

Standard temperature 60°F, subdivisions, 0.1° API, length 330mm

	ASTM Hydrometer	Nominal API Gravity
Catalog No.	No.	Range, deg.
251-000-21H	21H	0 to 6
251-000-22H	22H	5 to 11
251-000-23H	23H	10 to 16
251-000-24H	24H	15 to 21
251-000-25H	25H	20 to 26
251-000-26H	26H	25 to 31
251-000-27H	27H	30 to 36
251-000-28H	28H	35 to 41
251-000-29H	29H	40 to 46
251-000-30H	30H	45 to 51
251-000-31H	31H	50 to 56
251-000-32H	32H	55 to 61
251-000-33H	33H	60 to 66
251-000-34H	34H	65 to 71
251-000-35H	35H	70 to 76
251-000-36H	36H	75 to 81
251-000-37H	37H	80 to 86
251-000-38H	38H	85 to 91
251-000-39H	39H	90 to 96
251-000-40H	40H	95 to 101

API Gravity Thermohydrometers -Thermometer in Body

Standard temperature 60°F, subdivisions 0.1° API, length 380mm, thermometer scale °F 0-150 (designation L), 30 to 180 (designation M), 60 to 220 (designation H)

	ASTM Thermohydrometer	Nominal API Gravity
Catalog No.	No.	Range, deg.
251-000-51HH	51HH	–1 to 11
251-000-51HL	51HL	-1 to 11
251-000-52HH	52HH	9 to 21
251-000-52HL	52HL	9 to 21
251-000-53HM	53HM	19 to 31
251-000-53HL	53HL	19 to 31
251-000-54HM	54HM	29 to 41
251-000-54HL	54HL	29 to 41
251-000-55HL	55HL	39 to 51
251-000-56HL	56HL	49 to 61
251-000-57HL	57HL	59 to 71
251-000-58HL	58HL	69 to 81
251-000-59HL	59HL	79 to 91
251-000-60HL	60HL	89 to 101

API Gravity Thermohydrometers - Thermometer in Stem

Standard temperature 60°F, subdivisions 0.1° API, length 380mm, temperature scale °F 30-220

	ASTM Thermohydrometer	Nominal API Gravity
Catalog No.	No.	Range, deg.
251-000-71H	71H	-1 to 11
251-000-72H	72H	9 to 21
251-000-73H	73H	19 to 31
251-000-74H	74H	29 to 41

DENSITY, RELATIVE DENSITY (SPECIFIC GRAVITY), OR API GRAVITY

Specific Gravity Hydrometers

Standard temperature 60/60°F, subdivisions 0.001 length 260mm

	ACTRA	Neminal
	ASTM	Nominal
	Hydrometer	Specific Gravity
Catalog No.	No.	Range
251-000-102H	102H	0.650 to 0.700
251-000-103H	103H	0.700 to 0.750
251-000-104H	104H	0.750 to 0.800
251-000-105H	105H	0.800 to 0.850
251-000-106H	106H	0.850 to 0.900
251-000-107H	107H	0.900 to 0.950
251-000-108H	108H	0.950 to 1.000
251-000-125H	125H	1.000 to 1.050
251-000-126H	126H	1.050 to 1.100
251-000-127H	127H	1.100 to 1.150
251-000-128H	128H	1.150 to 1.200
251-000-129H	129H	1.200 to 1.250
251-000-130H	130H	1.250 to 1.300
251-000-131H	131H	1.300 to 1.350
251-000-132H	132H	1.350 to 1.400
251-000-133H	133H	1.400 to 1.450
251-000-134H	134H	1.450 to 1.500
251-000-135H	135H	1.500 to 1.550
251-000-136H	136H	1.550 to 1.600
251-000-137H	137H	1.600 to 1.650
251-000-138H	138H	1.650 to 1.700
251-000-139H	139H	1.700 to 1.750
251-000-140H	140H	1.750 to 1.800
251-000-141H	141H	1.800 to 1.850

ASTM Metric Thermohydrometers

Standard temperature 15°C, subdivisions 0.5kg/m³, length 380mm, thermometer scale °C: -20 to +65 (designation L), 0 to 85 (designation M), 20 to 105 (designation H).

, ,		
	ASTM	
	Thermohydrometer	Density, Range
Catalog No.	No.	kg/m³
251-000-300HL	300HL	600 to 650
251-000-301HL	301HL	650 to 700
251-000-302HL	302HL	700 to 750
251-000-302HM	302HM	700 to 750
251-000-303HL	303HL	750 to 800
251-000-303HM	303HM	750 to 800
251-000-304HL	304HL	800 to 850
251-000-304HM	304HM	800 to 850
251-000-305HL	305HL	850 to 900
251-000-305HM	305HM	850 to 900
251-000-306HL	306HL	900 to 950
251-000-306HM	306HM	900 to 950
251-000-307HL	307HL	950 to 1000
251-000-307HH	307HH	950 to 1000
251-000-308HH	308HH	1000 to 1050
251-000-308HL	308HL	1000 to 1050
251-000-309HH	309HH	1050 to 1100
251-000-309HL	309HL	1050 to 1100

Hydrometer Cylinders*

- · Wide base for maximum stability
- · Convenient pour-out lip
- · Choice of glass or metal construction



	Ordering Information	
Catalog No.	Construction	Dimensions dia.xh.
K26300 K26390	Brass Brass	2½x12" (64x305mm) 2x15"
332-002-011	Glass	(51x381mm) 2x15//
	ith K26400 series baths	(51x394mm)

Calibrated hydrometers and thermohydrometers are available from Koehler with an ISO/IEC 17025 and ANSI/NCSL Z-540-1 Report of Calibration.

When inquiring about calibrated hydrometers and thermohydrometers, please refer to the catalog number for the corresponding hydrometer/thermohydrometer and replace the middle three zeros in the catalog number with 004. Example: 251-000-01H API Gravity Hydrometer would be 251-004-01H Certified API Gravity Hydrometer.

For NIST traceable certified thermometers, please refer to the ASTM Thermometer section on pages 184 through 191.



DENSITY, RELATIVE DENSITY (SPECIFIC GRAVITY), OR API GRAVITY

Constant Temperature Hydrometer Bath

- · Holds 12 hydrometer cylinders
- · Can be used for Reid Vapor Pressure immersion type cylinders
- Conforms to ASTM D323, D1298, D6074, D6158 and related specifications A versatile constant temperature bath designed for density/gravity determinations of petroleum products at temperatures of up to 195°F (90°C), and also for Reid Vapor Pressure determinations using immersion bombs. Microprocessor PID control provides quick temperature stabilization without overshoot and the unit is protected by an overtemperature control circuit that interrupts power should bath temperature exceed a programmed cut-off point. Dual LED displays provide actual and setpoint temperature values in °C/°F. Communications software (RS232, etc.), ramp-to-set and other enhanced features are available as extra cost options. Contact your Koehler representative for information.

Also available—Special bath to accommodate both ASTM D323 (Vapor Pressure of Petroleum Products—Reid Method listed on page 93) and D942 (Oxidation Stability of Lubricating Greases by the Oxygen Bomb Method listed on pages 152-153), as well as D525 (Oxidation Stability of Gasoline—Induction Method listed on pages 81-82). Please contact a Koehler Customer Service representative for additional information.

Dimensions lxwxh,in.(cm) 30x14x28 (76x36x71) Net Weight: 64 Lbs (29.0kg)

Shipping Information

Shipping Weight: 118 lbs (53.5kg) Dimensions: 11.4 Cu. ft.

Specifications

Capacity: twelve (12) hydrometer cylinders (without base) or Reid Vapor Pressure one-opening type bombs

Temperature Range: ambient to 250°F (121°C)

Temperature Control Stability: ±0.2°F (±0.17°C)

Heater Range: 0-2500W

Bath Medium: 19 gal (71.9L) water Electrical Requirements: **€** € 115V 60Hz, Single Phase, 22A 230V 50/60Hz, Single Phase, 11A

Ordering Information		
Catalog No. K26400 K26490	Order Qty Constant Temperature Hydrometer Bath, 115V 60Hz 1 Constant Temperature Hydrometer Bath, 230V 50/60Hz	
K26410	Accessories Hydrometer Cylinder 12 Borosilicate glass, 15½"lx2"dia. with 2½" lip	
250-000-61F 250-000-61C	ASTM 61F Thermometer Range: 90 to 260°F 1 ASTM 61C Thermometer Range: 32 to 127°C	

For NIST traceable certified thermometers, please refer to the ASTM Thermometer section on pages 184 through 191.

DENSITY, RELATIVE DENSITY (SPECIFIC GRAVITY), OR API GRAVITY

Constant Temperature Hydrometer Bath

- Accommodates one standard 2"x15" (51x380mm) hydrometer cylinder with base
- · Compact design saves space

Thermostatically controlled water bath with 500W copper immersion heater and hydraulic thermoregulator for operation at temperatures of up to 210 $\pm 2^{\circ}$ F (99 $\pm 1^{\circ}$ C). Holds one 2"x15" (51x381mm) hydrometer jar — top of jar extends 1½" (38mm) above the top of the bath for easy viewing of the hydrometer. Insulated double-wall construction with stainless steel tank and shelf and finished steel exterior. Has variable speed control for magnetic stirrer, temperature control dial, and on/off switches for motor and power.

Specifications

Catalog No. K26200 K26290

Temperature Range: Ambient to 210°F (99°C)
Temperature Control Stability: ±2°F (±1°C)
Bath Medium: 2 gal (7.57L) water
Electrical Requirements: **€**115V 60Hz, Single Phase, 4.3A
230V 50/60Hz, Single Phase, 2.2A

Dimensions dia.xh.(cm)

Bath Interior: 6x16½ (15x42) Overall: 9x22 (23x56)

Shipping Information

Shipping Weight: 35 lbs (15.9kg) Dimensions: 5 Cu. ft.

Net Weight: 20 lbs (9.1kg)

(*****9)	
Ordering Information	
Constant Tampovatura Lludromatar Dath 115V COLL	
Constant Temperature Hydrometer Bath, 115V 60Hz	



COULOMETRIC KARL FISCHER TITRATOR

Test Method

Determines low concentrations of water in a wide range of liquid, gas and powder samples. Used for assessing water content in petroleum and petrochemical products including oils, gasolines, solvents, and fluids as well as other products such as pharmaceuticals and cosmetics.

Coulometric Karl Fischer Titrator

- ASTM D 1533, D4928, D6304, IP 386, IP 438, API MPMS Chap. 10.9, BS 60814, ISO 10101-3, ISO 10337, ISO 12937
- Simple operation
- Multi-language display and print out
- Integral high-speed thermal printer
- · Small footprint
- Automatic Compensation of Errors

The AKF5000 offers new standards in versatility and ease of operation. Providing fast, accurate and reproducible determinations of water content in liquids, gases and powders. This easy to use titrator incorporates many state-of-the-art features. Designed to be equally suitable for meeting the routine needs of the Quality Control laboratory or the more demanding and varied requirements of research applications. Hard copies of results are provided by the built in high-speed thermal printer, along with statistics, data input parameters, sample ID numbers and time/date of analysis.

Ordering Information

Catalog No.

K90365 AKF5000 Compact Coulometric Karl Fischer Titrator,

115-240V 50/60Hz

Included Accessories

Glassware pack comprising twin port titration vessel, detector electrode, generator electrode, dessicant tube, molecular seive, stirrer bar, injection septa, funnel & 1ml glass syringe with luer needle.

Accessories

K90365-7 Gas Analysis Kit

(Comprised of gas inlet, gas outlet, seal ring & cap)

K90365-8 Carry Case

K90365-20 Formula Reagent Kit (Pack of 8 x 100ml anode reagent,

8 x 5ml cathode reagent)

K90365-35 Water Standard, 0.1 mg/ml, 5ml, pk/10 **K90365-36** Water Standard, 1.0 mg/ml, 5ml, pk/10

Specifications and Features

Titration method: Coulometric Karl Fischer titration

End point detection: AC polarisation

End point indication: Visual display/print out/acoustic beep

Display: 40 character alphanumeric backlit LCD Measuring range (possible): $1\mu g - 100mg$ water Measuring range (typical): $1\mu g - 10mg$ water

Moisture range: 1 ppm - 100%

Max. sensitivity: 0.1 µg

Max. titration speed: 2.0 mg per minute

Max. current: 400 ma

Drift compensation: Automatically controlled Start delay time: 0 - 30 minutes, user selectable End delay time: 0 - 30 minutes, user selectable

Power supply: 90-264VAC, 47-63Hz Universal input **C** €

Precision: $10-100\mu g \pm 3\mu g$, $100\mu g-1mg \pm 5\mu g$,

above 1mg ±0.5%

Calculation modes: Weight/weight, user programmable
Weight/dilution ratio, user programmable

Volume/density, user programmable Volume/volume, user programmable

Display format: µg, mg/kg, ppm, % Print format: µg, mg/kg, ppm, %

Statistics: max, mean, min values upto 99 runs Method storage: 10 user programmable methods

Sample ID number: user programmable

Printer: 42 character high-speed thermal printer Stirrer speed: Microprocessor controlled Dimensions: 250 x 245 x 120 mm

Weight: 3 kg

Language: English, Francais, Espanol, Portugues,

Deutsch and Magyar

Calendar/clock: Analysis time and date print out



AUTOMATIC FLOCCULATION TITRIMETER

Test Method

Samples of asphalt or heavy oil, or residuum are dissolved in toluene at various concentrations and titrated with iso-octane or n-heptane at controlled temperatures to determine the point of flocculation (asphaltene precipitation) and calculate the Heithaus compatibility parameters. These results are intended primarily as a laboratory diagnostic tool for estimating the colloidal stability or compatibility of asphalt, asphalt cross blends, aged asphalt, pyrolyzed asphalt, crudes, and heavy oil (residuum). The stability values will allow the refiner to increase yields by allowing longer retention time in process. The compatibility values will allow blending of crudes so as to prevent asphaltene formation during blending and storage. Both of these parameters are of utmost importance when we consider the price of crude in today's market.

Automated Flocculation Titrimeter

- Complete instrument and data acquisition system
- · Rapid, accurate and highly reproducible
- · Determines blending insolubility and solubility numbers
- Generates the data to calculate the WRI Coking Index (patent pending) to predict the proximity to coke formation during heavy oil distillation and improve distillate yield

The Automated Flocculation Titrimeter (AFT) is a highly automated, computerized instrument that acquires oil stability and compatibility parameters directly. The AFT can be used to perform ASTM D6703 test method for Automated Heithaus Titrimetry. The instrument operates as a closed system with accurately controlled temperatures between 20-100°C, important for properly determining Heithaus compatibility parameters. The flocculation point is determined spectroscopically and the results are analyzed by the data acquisition system, virtually eliminating operator error in the interpretation of endpoints. A key benefit to the user is the fact that the asphaltene concentration can be calculated by the software much faster that tradition methods and with more accuracy. The utility of the original Heithaus method has been expanded by developing multiple titration schemes. The software uses the data from the expanded method to predict the proximity to coke formation during heavy oil distillation. Many refiners stop distillation short of coke formation to avoid fouling in distillation equipment, tanks and transfer lines. The expanded AFT methodology allows the refiner to recover additional distillate without the fear of fouling. This attribute of the instrument should allow up to a 1-2% increase in yields if applied to a process. Conversely, the added benefit of being able to predict coking tendency, would prevent fouling of the process and thus decrease the use of energy in production as well as reduce down time due to having to clean vessels after fouling.

One of the primary uses of Heithaus values is to predict the compatibility (P Index) of which oils and petroleum residua or asphalts can be mixed together for shipping, processing, or in formulations without causing phase separation. This is valuable to the refiner, researcher, or asphalt jobber who supplies petroleum asphalts for highway and roofing applications because it ensures that compatible asphalt blends are supplied. Incompatible asphalts show early failure in both applications.

Coking Index (US Patent 6,773,921)-Stability also influences coke formation in the refining process. Another major use for the AFT is to acquire the data needed to employ the Coking Index. The Coking Index is a quantitative measure of the proximity to coking (fouling) during visbreaking, distillation, transfer and storage of heavy oil. This allows the petroleum refiner to optimize heavy oil processing and to recover the maximum amount of distillate, and to stop the processing before fouling occurs.

Solubility Parameter-The solubility parameter at which asphaltenes begin to precipitate and the solubility parameter of the whole oil can be calculated from the AFT data.



Specifications

Conforms to the specifications of:

ASTM D6703

220-240V 50/60Hz

Temperature Range: 20 to 100°C Electrical Requirements: **←**

115V 60Hz

Included Accessories

External Desktop PC with Data Acquisition Software Fiber Optic Spectrometer with Multi-Bandpass Detector

High and Low Flow Rate Metering Pumps

Magnetic Stirring Plates

Programmable Circulator with External Probe to Monitor Jacket

Temperature of the Sample

Reaction Vessels

Quartz Flow Cell with Temperature Stability Feature

Glassware

Thermometer Probes

Digital Variable Sample Circulator with Built in Reverse

Shipping Information

Shipping Weight: 40 lbs (18.1kg)

Dimensions: 11 Cu. ft.

Catalog No.

K47100

K47190

Dimensions lxwxh,in.(cm)

Base/Support Assembly: 12x24x36 (30.5x61x91.4)

Ordering Information	
Automated Flocculation Titrimeter, 115V 60Hz	
Automated Flocculation Titrimeter, 230V 50/60Hz	

In collaboration with Western Research Institute

DISTILLATION OF PETROLEUM PRODUCTS AT REDUCED PRESSURE

Test Method

Determines the range of boiling points for petroleum products that can be partially or completely vaporized at a maximum liquid temperature of 400°C at reduced pressures. The sample is distilled at a controlled, reduced pressure under conditions that are designed to provide approximately one theoretical plate fractionation. Initial and final boiling point is measured and a distillation curve relating volume percent distilled and the atmospheric equivalent boiling point temperature can be prepared.

VDS3000 Manual Vacuum Distillation System

- Conforms to ASTM D1160 and related specifications
- Comes standard with glassware set and accessories kit for "Turn-Key" set up and operation
- Sturdy cabinet composed of aluminum frame and cold rolled steel walls
- Control Unit can easily attach and detach from the main unit offering versatility for laboratory workspace
- Clear protective door provides added safety while allowing the operator full view of the system during testing
- Equipped with digital temperature and vacuum displays for improved measurement reading and accuracy
- Upgrade to glassware set composed entirely of quartz available upon request

The Koehler VDS3000 Manual Vacuum Distillation System is the latest design for determining, at reduced pressures, the range of boiling points for petroleum products according to ASTM D1160 and related specifications. The main body of the system or cabinet is composed of an aluminum frame and cold rolled steel walls. The base of the cabinet houses a 5 Liter Stainless Steel Surge Tank to reduce pressure fluctuations during testing. The control unit of the system features a versatile, compact, modern design. Dual temperature displays independently show both the overhead and flask temperature of the system. Built in cooling fan rapidly cools the distilling flask allowing the user to handle glassware and shorten turnaround time in between test runs. Equipped with complete glassware set and accessories kit for "Turn-Key" installation and operation of the Vacuum Distillation System.

The Standard Glassware Set consists of 500mL quartz distilling flask with thermowell, vacuum jacketed distilling column and condenser assembly, water jacketed receiving cylinder, 90° elbow adapter tube, Dewar-Type Cold Trap with 10mL graduated receiver and stopcock drain, PT100 probe adapter, PT100 vapor temperature probe and PT100 flask temperature probe. The system also includes an adjustable scissor jack, heating mantle, retaining springs, ball joint clamps, connection tubing, hose clamps, quick connect adapters and fittings for easy connection of jacketed glassware and tubing and vacuum grease.

Specifications

Conforms to the specifications of:
ASTM D1160; ISO 6616; JIS K2254
Temperature Range: Ambient to 425°C (797°F)
Temperature Display: 0.1°C resolution
Temperature Accuracy: ±0.5°C

Vacuum Range: 0.1 Torr to Atmospheric Pressure (760 Torr)

Vacuum Display: 0.1 Torr resolution Vacuum Accuracy: ± 0.2 Torr

External Circulator Temperature Range: Ambient +5°C to 150°C

Electrical Requirements: **←**

115V 60Hz 220-240V 50/60Hz



Vacuum Pump and Refrigerated Constant Temperature Circulation Bath are not included with the VDS3000 System but are available from Koehler Instrument Company, Inc. Please refer to Recommended Accessories in the Ordering Information Section for details. Side shelf for housing the Vacuum Pump and Circulation bath is also available upon request.

Shipping Information

Shipping Weight: 120 lbs Dimensions: 15 Cu.ft.

Dimensions wxdxh,in.(cm)

Cabinet: 29½x 9½ x 32½ (75 x 23.5 x 82.6) Control Box: 7½ x 9½ x 9¾ (19.7 x 23.5 24.7) Net Weight:

Cabinet: 62 lbs (28.2 kg) Control Box: 21 lbs (9.6 kg)

Ordering Information		
Catalog No) .	Order Qty
K80300	VDS3000 Manual Vacuum Distillation System	1
	115V 60Hz	
K80390	VDS3000 Manual Vacuum Distillation System	
	220-240V 50/60Hz	
	Accessories	
K80320	VDS Vacuum Pump with Kit	1
	Consists of Vacuum Pump, Hose Nozzle,	
	Centering O-Ring, Hinged Clamp, Outlet Filter,	
	Filter O-Ring, Filter Clamp, 1 Liter Vacuum Oil,	
	Connection Tubing, Hose Clamp (2)	
K33062	Standard Constant Temperature Circulation Bath,	115V 60Hz
K33063	Standard Constant Temperature Circulation Bath,	
	220-240V 50/60Hz	



AUTOMATIC AND SEMI-AUTOMATIC VACUUM DISTILLATION OF PETROLEUM PRODUCTS

Test Method

Determines the range of boiling points for petroleum products that can be partially or completely vaporized at a maximum liquid temperature of 400°C at reduced pressures. The sample is distilled at a controlled, reduced pressure under conditions that are designed to provide approximately one theoretical plate fractionation. Initial and final boiling point is measured and a distillation curve relating volume percent distilled and the atmospheric equivalent boiling point temperature can be prepared.

Automatic Vacuum Distillation System

- · Fully Automatic Operation
- Simple to Operate and Maintain
- · Vacuum Step Down Inhibits Foaming
- Easy Access to all Components
- Safety Shields & Doors Protect Operator
- Turn Key System
- · High Precision and Accuracy
- · Automatic Cleaning Cycle
- · Receiver is Easy to Remove
- PC Control

The Automatic Vacuum Distillation System is designed to make vacuum distillation easy, safe and affordable. The self contained unit is controlled by a standard PC. Fully automatic function minimizes the amount of operator time needed for the test.

The latest Windows® operating system is included along with a state of the art PC. The Windows®-based software is intuitive and guides you through the distillation step by step. All data is saved to the hard drive in standard format that can be easily opened by spread sheets or exported to LIMS. Files can be accessed through portable USB drives, Ethernet connection or written to a CD/DVD. A color printer is provided to print hard copies of the reports. Process diagrams clearly show the current equipment status. Results can be viewed as the distillation proceeds in both tables and graphs. Distillation parameters can be modified at any time during the distillation.

Semi-Automatic Vacuum Distillation System

- · Automatic Vacuum Control
- **Automatic Heat Control**
- Vapor Temperature Display
- Pot Temperature Display
- Automatic shutdown for high pot or vapor temperature

The Semi-Automatic Vacuum Distillation System features standard ASTM D1160 glassware enhanced with microprocessor control. The vacuum level, bath temperature and heating rates are programmable with up to 50 stored programs. Vapor temperature, distilling flask temperature and vacuum level are digitally displayed. Optional PC interface allows the distillation to be controlled from a PC and for data to be stored on the PC.

Specifications

Conforms to the Specifications of:

ASTM D1160; ISO 6616

Distillation Temperature Range:

Ambient to 400°C (752°F)

Condenser Temperature Range:

Ambient +5°C to 150°C

Vacuum Range:

1.00 mmHg to 50 mmHg (0.13 to 6.7 kPa)

Electrical Requirements:

220-240V 50/60Hz

Ordering Information

Catalog No.

K87170 Automatic Vacuum Distillation System, 220-240V 50/60Hz

Semi-Automatic Vacuum Distillation System, 220-240V 50/60Hz

AUTOMATIC AND SEMI-AUTOMATIC VACUUM DISTILLATION OF CRUDE OIL

Test Method

ASTM D2892 covers the procedure for the distillation of stabilized crude petroleum (see Note 1) to a final cut temperature of 400°C Atmospheric Equivalent Temperature (AET). This test method employs a fractionating column having an efficiency of 14 to 18 theoretical plates operated at a reflux ratio of 5:1.

ASTM D5236 covers the procedure for the distillation of heavy hydrocarbon mixtures having initial boiling points greater than 150°C (300°F), such as heavy crude oils, petroleum distillates, residues, and synthetic mixtures. It employs a potstill with a low pressure drop entrainment separator operated under total takeoff conditions. Distillation conditions and equipment performance criteria are specified and typical apparatus is illustrated.

Semi-Automatic Crude Oil Vacuum Distillation System Highly Automated - Minimizes operator time and makes test easier

- to perform
- · Complete System Includes all equipment needed to perform a distillation

Fully Automatic Functions include Vacuum Control, Fraction Collector, Condenser Bath Temperature, Heat Control of Column Heated Jacket, Shut Down at End of Distillation, Reflux Ratio and AET Vapor Temperature Calculation. Semi-Automatic Functions include Heat Control for Boiling Flask. Manually Controlled Functions include Measurement of Receiver Volume and Creation of Volume vs. Temperature Distillation Curve.

The Semi-Automatic Crude Oil Vacuum Distillation system can come in a wide variety of configurations with single or multiple distillation columns. Please contact your Koehler representative for required test method and configuration.

Automatic Crude Oil Vacuum Distillation System

- · Ergonomic Design makes the distillation system easy to use with easy access to all components
- The Windows®-based software is intuitive and guides you through the distillation process in a logical step-by-step fashion

The Automatic Crude Oil Vacuum Distillation System is a fully automatic crude oil distillation system that complies with ASTM D2892 and D5236. The distillation process is automated from beginning to end, minimizing the time needed to operate the equipment. Its fully customizable modular design allows for multiple configurations and easy switching from ASTM D2892 and D5236. Please contact your Koehler representative for required method and corresponding flask size and type.

DISTILLATION OF PETROLEUM PRODUCTS

Test Method

The sample is evaporated and condensed under controlled conditions, and observations are made of the temperatures at which various percentages are recovered and/or the percentages recovered at specified temperatures.

Front View Distillation Apparatus

- Conforms to ASTM D86, E133 and related ASTM and international standards
- · Choice of three different models

Front View Distillation Apparatus, Groups 1, 2 and 3—Meets all ASTM and related specifications for distillation of motor and aviation gasolines, aviation turbine fuels, naphthas, kerosenes, distillate fuels, natural gasoline, liquid hydrocarbon mixtures and other petroleum products. Consists of fully insulated stainless steel condenser and heater units. Heater unit includes flask support platform, viewing window, 1250W heater with stepless variable control, and rack and pinion heater elevation mechanism with push-turn control knob. *Please inquire about higher wattage heaters*. White receiving flask background facilitates viewing of fractions during test. Available with right-hand or left-hand heater unit for convenient pairing. Includes graduate support block and flask support boards.

Group 4 Front View Distillation Apparatus—Front View Distillation apparatus designed for testing of Grade No. 2 fuel oil, Grade No. 2-D diesel fuel oil, gas oils and other distillates requiring condenser bath temperatures of up to 140°F (60°C). Also suitable for gasolines, aviation turbine fuels, naphthas, kerosenes and other liquid petroleum products. Similar in features and construction to the standard Front View Distillation Apparatus, but equipped with a 300W copper immersion condenser heater with stepless electronic control. Available with right or left-hand heater unit. *Note: The Group 4 Apparatus can also run distillations for petroleum products categorized as Groups 1, 2 and 3.*

Specifications

Conforms to the specifications of:
ASTM D86, D216, D233, D447,
D850, D1078, E133; IP 123, 195;
ISO 3405; DIN 51751; FTM 7911001, 791-1015; NF M 07-002
Electrical Requirements: **€**

115V 60Hz 220-240V 50/60Hz

Included Accessories

Flask Support Boards A and C Graduate Cylinder Support Block

Shipping Information

Shipping Weight: 65 lbs (29.5kg) Dimensions: 13.3 Cu. ft.

Dimensions lxwxh,in.(cm) 15½x18½x19½ (39x46x50)

ASTM Distillation Thermometers		
Catalog No.	Thermometer	Range
250-000-02C	ASTM 2C Partial Immersion	−5 to +300°C
250-000-07F	ASTM 7F Low Distillation	30 to 580°F
250-000-07C	ASTM 7C Low Distillation	−2 to +300°C
250-000-08F	ASTM 8F High Distillation	30 to 760°F
250-000-08C	ASTM 8C High Distillation	−2 to +400°C
250-000-37C	ASTM 37C Solvents Distillation	−2 to +52°C
250-000-38C	ASTM 38C Solvents Distillation	24 to 78°C
250-000-39C	ASTM 39C Solvents Distillation	48 to 102°C
250-000-40C	ASTM 40C Solvents Distillation	72 to 126°C
250-000-41C	ASTM 41C Solvents Distillation	98 to 152°C
250-000-42C	ASTM 42C Solvents Distillation	95 to 255°C
250-000-102C	ASTM 102C Solvents Distillation	123 to 177°C
250-000-103C	ASTM 103C Solvents Distillation	148 to 202°C
250-000-104C	ASTM 104C Solvents Distillation	173 to 227°C
250-000-105C	ASTM 105C Solvents Distillation	198 to 252°C
250-000-106C	ASTM 106C Solvents Distillation	223 to 277°C
250-000-107C	ASTM 107C Solvents Distillation	248 to 302°C

For NIST traceable certified thermometers, please refer to the ASTM Thermometer section on pages 184 through 191.



Ordering Information

Catalog No.

Front View Distillation Apparatus

K45000Right-Hand Model, 115V 60HzK45100Left-Hand Model, 115V 60HzK45090Right-Hand Model, 220-240V 50/60HzK45190Left-Hand Model, 220-240V 50/60Hz

Group 4 Front View Distillation Apparatus

 K45200
 Right-Hand Model, 115V 60Hz

 K45300
 Left-Hand Model, 115V 60Hz

 K45290
 Right-Hand Model, 220-240V 50/60Hz

 K45390
 Left-Hand Model, 220-240V 50/60Hz

Accessories			
Catalog No.	Туре	Capacity, mL	
Flasks			
332-003-006	A	100	
332-003-001	В	125	
332-003-002	C	200	
332-003-005	D	250	
Graduates			
332-002-013	A	25	
332-002-003	В	100	
332-002-014	С	200	
Flask Support Boards	_	44/11 (0.40)	
K45410	A	1¼" (3.18)	
K45420	В	1½"(3.81)	
K45430	C	2" (5.1)	
K45440	D	2¾"(6.98)	
Miscellaneous	Desciona Ocalina Balla Inc		
K45540	Receiver Cooling Bath Jar	The diese mile/4.0	
334-002-001 Top S 334-002-002	Side Silicene Plug	· · · · · · · · · · · · · · · · · · ·	
	Side Silicone Plug op Silicone Plug, For Type C Flas	pk/10 k pk/10	
334-002-003	op silicone riug, roi Type o riasi	κ μκ/10	



AUTOMATIC DISTILLATION OF PETROLEUM PRODUCTS



Specifications

Conforms to the specifications of:

ASTM D86, D285, D850, D1078, D4737; D189 Section 10; DIN 51751; ISO 3405; IP 123; IP 195; JIS K2254I; NF M 07-002

Electrical Requirements: C €

120V 60Hz 20A 230V 50/60Hz 10A

Temperature

Distillation Range: 0 to 450°C (±0.1°C accuracy)

Condenser: -5 to 60°C (±0.1°C accuracy); closed loop system

Receiver Chamber: 0 to 60°C (±0.1°C accuracy)

Distillation Parameters:

Distillation Rate: 2 to 15mL/min in 0.1mL increments, user

selectable

Receiver Volume: 0 to 100mL (±0.01mL accuracy) by photoelectric

infrared detection of meniscus by level following system utilizing a precision stepper motor and a special calibrated glass receiver; automatic calibration of evaporated loss volume and automatic volume calibration system ensures

highest accuracy

Barometic Pressure: Automatic barometric correction utility with auto-

matic sensor, range 550 to 900 mm Hg (± 1 mm

Hg accuracy)

Dry Point Detection: Automatic dry point detection board is included

with standard equipment and only requires a dry point sensor, 200mL flask and PTFE plug for

ASTM D850 and D1078 tests.

Environment: Operates at 0 to 25°C (113°F)

Dimensions lxwxh,in.(cm) 21x21.5x27.75 (53.3x54.6x70.5)

Net Weight: 230 lbs (91kg)

Shipping Information

Shipping Weight: 260 lbs (95 kg)

Dimensions: 28 Cu. ft.

Test Method

The sample is evaporated and condensed under controlled conditions, and observations are made of the temperatures at which various percentages are recovered and/or the percentages recovered at specific temperatures.

Automatic Distillation Analyzer 5000 Series

- Conforms to ASTM D86, D285, D4737 and related international specifications
- Pt-100 RTD probe with automatic temperature calibration system (°C or °F)
- Windows®-based software package for PC control with LIMS export capabilities
- Automatic determination of initial boiling point (IBP), final boiling point (FPB), dry point and barometric and residue corrections
- Diagnostic system continuously ensures proper unit performance and user safety
- Automatic temperature and volume calibration
- Programmable distillation rate (2-15mL/min)
- Ready for distillation groups 1 4
- Networking for up to 32 units
- · Powerful CFC-free cooling and heating system
- Receiver chamber heating system up to 60°C
- · Precision level follower system with optical meniscus detector
- Integrated automatic fire extinguishing system with manual operation override

The Koehler Automatic Distillation Analyzer is designed to perform optimal distillation analyses of gasolines, fuels, oils, solvents, aromatics, napthas, kerosenes, hydrocarbons, and other volatile products to ensure conformity to rigid quality control standards. The analyzer automatically performs tests, processes results, and produces standard reports according to ASTM, ISO, and related specifications.

Two Models are Available-The Automatic Distillation Analyzer 5000 Series may be ordered for operation with an external PC (purchased separately) or may be ordered with a built-in PC, internal touch screen monitor, virtual keyboard and mouse. An easy-to-use Windows®-based PC communication software expands user capabilities for data analysis and unit control. Distillation methods and parameters can be easily created or modified. Software calculates repeatability and reproducibility as per ASTM D86 as well as standard and deviation against reference materials. Test results are displayed in real-time and can include distillation curve and temperature with or without barometric compensation and/or evaporation correction, distillation rate, heating power curve, master curve comparison, and zoom function for high resolution of heating and temperature curves. The heater compartment is rapidly cooled at the completion of a distillation run to reduce operator downtime. The analyzers are of rugged construction for instrument longevity with a modular design for easy routine maintenance.

Receiver Chamber Heating System-The receiver chamber heating system is ideal for samples that form waxes or other solids during distillation.

AUTOMATIC DISTILLATION OF PETROLEUM PRODUCTS

Dry Point Detection as Standard Feature- Dry point can be detected visually or by automatic detection for ASTM D850 and D1078 test methods. The unit is delivered ready with the PC board components already included as standard to perform the dry point analysis. Simply order the Automatic Dry Point Detection Kit for Solvents (see Ordering Information at right) which includes dry point thermocouple, 200mL flask and PTFE plug to perform dry point detection analysis automatically.

Ready for Groups 1 - 4 and more-Each Koehler Automatic Distillation Analyzer 5000 Series comes ready with the equipment, accessories and features as standard to properly run distillation groups 1 to 4 per ASTM D86 and related test specifications. No additional accessories are required. The Windows®-based software package allows simple operator selection of the programmed settings for each distillation protocol. No complicated routines are needed to set up the unit. User defined programs are easily created for customization of the analyzer.

Calculated Cetane Index-Calculated cetane index is a useful tool for estimating ASTM D4737 cetane number where a test engine is not available for determining this properly. It may be conveniently employed for approximating cetane number where the quantity of sample is too small for an engine rating. In cases where the cetane number of a fuel has been initially established, the index is useful as a cetane number check on subsequent samples of that fuel, provided its source and mode of manufacture remain unchanged. The Cetane index is automatically calculated at the end of the test if all the necessary variables are entered and is a component of the Windows®-based software which comes standard with the unit.

Carbon Residue on 10% Distillation Residue-As per section 10, ASTM D189 the procedure for carbon residue of light distillate oils can be performed.

Included Accessories

Distillation Flask, 125mL with Markings

Ceran Plate, 25mm dia. hole

Ceran Plate, 38mm dia. hole

Ceran Plate, 50mm dia. hole

3 Point Calibrated PT100 Thermometer with Cable and Plug

Special Graduated Receiver Cylinder with Base

. Wiper for Condenser Tube

Dropping Plate

Teflon Plug for 125mL Flask

Silicone Plug for Flask Side Arm

Dry Point Detection Board

Windows®-based Automatic Distillation Software



K45703-TS Automatic Distillation Analyzer with Touch Screen Display and Integrated PC

Ordering Information

Automatic Distillation Analyzer 5000 Series

Catalog No.

K45603 Automatic Distillation Analyzer, 120V 60Hz K45604 Automatic Distillation Analyzer, 230V 50/60Hz

K45703-TS Automatic Distillation Analyzer

with Touch Screen Display and Integrated PC,

120V 60Hz

K45704-TS Automatic Distillation Analyzer

with Touch Screen Display and Integrated PC,

230V 50/60Hz

Accessories

K45634 Distillation Flask, 125mL with Markings **K45635** PTFE Centering Stopper for 125mL Flask

K45655Ceran Plate, 32mm dia. holeK45656Ceran Plate, 38mm dia. holeK45657Ceran Plate, 50mm dia. holeK45656-ACeran Plate, 25mm dia. hole

K45650 PT100 Thermometer with Cable and Plug
 K45651-E Special Graduated Receiver Cylinder (with base)
 K45651-B Special Graduated Receiver Cylinder (without base)

K45601-03014 Condenser Tube Cleaning Assembly

K45668 Dropping Plate

K45654-A Flask 200mL with Silicon Plug


K45652-C Silicone Plug

K45654 Automatic Dry Point Detection Kit

for D850 and D1078



SULFUR, TRACE SULFUR, VOLATILE CHLORIDES



Specifications

Conforms to the specifications of: ASTM D2384, D2747 (Withdrawn 1985), D2784, D2785 (Withdrawn 1987); GPA 2140; IP 243; ISO 4260; DIN EN 41; NF T 60-142

Electrical Requirements: **(€** 115V 60Hz 220-240V 50/60Hz

Included Accessories

Complete Glassware Set Sample Capillary Sample Reservoir Combustion Chamber Absorber Spray Trap Cooling Bulb Stainless Steel Burner

Dimensions lxwxh,in.(cm)

Cabinet only: 15x13x18½(38x33x47) Net Weight: 40 lbs (18.1kg)

Shipping Information

Shipping Weight: 62 lbs (28.1kg) Dimensions: 11.9 Cu. ft.

Sulfur in Liquefied Petroleum Gases (Oxy-Hydrogen Burner)

Traces of Volatile Chlorides in Butane-Butene Mixtures

Trace Overtities of Tatal Sulfur

Trace Quantities of Total Sulfur (Wickbold Apparatus)

Sulfur in Petroleum Products (Wickbold Apparatus)

Test Method

Determines total sulfur in liquefied petroleum (LP) gases and in liquid petroleum products by the Wickbold oxy-hydrogen burner method. Also suitable for burning butane-butene mixtures to determine trace amounts of volatile chlorides.

Wickbold Combustion Apparatus

· Conforms to ASTM D2384, D2784 and related specifications

Burns samples in a stainless steel oxy-hydrogen burner to determine total sulfur in petroleum products in the 0.1 to 300ppm range. Tests samples which are viscous, highly aromatic or of high sulfur content with the use of appropriate solvents.

Combustion chamber and stainless steel burner are housed in an insulated chamber with hinged heat-resistant and glare-proof shield for viewing burner flame. To ignite flame, depress electronic spark ignitor handle at side of unit. Ignitor shuts off when handle is released. Built-in pressure regulators with gauges allow for accurate adjustment and monitoring of hydrogen, oxygen and nitrogen pressure. Burner is easily disassembled for cleaning.

Supplied with a complete set of Borosilicate Glass and quartz glassware, including 200mL sample reservoir, sample capillary, combustion chamber, absorber, spray trap and cooling bulb, and compression-type gas connection fittings for $\frac{1}{2}$ (6mm) 0.D. tubing. Housed in a finished aluminum cabinet. For LPG, natural gas and refinery gas samples, order accessory sample adapter.

Ordering Information				
Catalog No. K47500 K47590	Wickbold Apparatus, 115V 60Hz Wickbold Apparatus, 220-240V 50/60Hz	Order Qty 1		
	Accessories			
K47580	Gas Sample Adapter	1		
	For burning liquefied petroleum, natural and			
	refinery gases in the Wickbold Apparatus.			
	Constructed entirely of stainless steel,			
	with 150mL sample cylinder, connecting tubing			
	and all necessary valves and couplings			
K47510	Sample Capillary			
K47520	Sample Reservoir			
K47530	Combustion Chamber			
K47540	Absorber			
K47550	Spray Trap			
K47560	Cooling Bulb			
K47570	Stainless Steel Burner			

RAMSBOTTOM CARBON RESIDUE OF PETROLEUM PRODUCTS

Test Method

Determines the 'carbon residue' left after evaporation and pyrolysis of a sample oil in the Ramsbottom furnace, providing an indication of the deposit forming tendencies of fuels and guidelines for the processing of refinery products.

Ramsbottom Carbon Residue Apparatus

- · Conforms to ASTM D524 and related specifications
- Microprocessor temperature control with digital display and overtemperature cut-off

Thermostatically controlled coking furnace for five samples. Cast-iron block type furnace reaches the standard test temperature of 550°C (1022°F) rapidly and controls with ±1°C stability. Microprocessor temperature control has °C/°F switchable digital setpoint and display. Operator and equipment are protected by an overtemperature control circuit which automatically interrupts power to the unit should block temperature exceed the programmed cut-off point. Communications software (RS232, etc.), ramp-to-set and other enhanced features are available as extra cost options. Contact your Koehler representative for information. Heavily insulated stainless steel cabinet with three-layer refractory top provides excellent heat retention.

, -FF		
	Ordering Information	
Catalog No.	Order	Qty
K27100	Ramsbottom Carbon Residue Apparatus,	
	115V 60Hz	1
K27190	Ramsbottom Carbon Residue Apparatus,	
	220-240V 50/60Hz	
	Accessories	
332-007-001	Coking Bulb	5
	Borosilicate Glass, with capillary	
	Conforms to ASTM D524 specifications	
362-010-001	Sample Charging Syringe	1
382-018-001	Needle, 18 gauge, 2"	1
K27320	Coking Bulb Filling Device	1
	Convenient time saving device fills up to	
	five coking bulbs at a time. Ideal for viscous	
	fluids that are difficult to handle at room temperature.	
K27200	Control Bulb	1
	Stainless steel, with IC thermocouple.	
	May be used with a thermocouple pyrometer*	
	to verify compliance of the furnace	
1/00040	with ASTM performance requirements.	
K29310	Digital Thermometer, 115V	
K29319	Digital Thermometer, 220-240V	
	*The K29310 Digital Thermometer is suitable for	
	this purpose.	



Specifications

Conforms to the specifications of:

ASTM D524, D6074; IP 14; ISO 4262; FTM 791-5002; NF T 60-117

Furnace Type: Cast iron block Capacity: 5 coking bulbs

Maximum Temperature: 650°C (1200°F) Controller Sensitivity: ±1°C (± 2°F) Heater: 0-2400W, ceramic band heater

Electrical Requirements: **←**

115V 60Hz, Single Phase, 20.8A 220-240V 50/60Hz, Single Phase, 10.9A

Dimensions lxwxh,in.(cm)

16x21½x14½ (41x55x37) Net Weight: 64 lbs (29kg)

Shipping Information

Shipping Weight: 78 lbs (35kg) Dimensions: 8.2 Cu. ft.



Software compatible, inquire with Koehler Customer Service.



LEAD IN GASOLINE, ACIDITY, SALT CONTENT



Lead in Gasoline by Volumetric Chromate Method Acidity (Inorganic) of Petroleum Products by Color Indicator Titration Method

Salt Content of Crude Petroleum and Products

Test Method

Determines lead, acid or salt content of crude petroleum and products by extraction.

Dual Extraction Apparatus

Conforms to ASTM D2547, IP 77, 182, 248 and ISO 2083 specifications
Consists of two sets of glassware mounted on a sturdy base/upright
assembly with separate line switches, rheostats and condenser water control
valves for each. Each glassware set includes 500mL boiling flask with heating
tube, Hopkins reflux condenser with aspirator, thistle tube, 250W heating coil
and 400mL Borosilicate Glass beaker.

Specifications

Conforms to the specifications of: ASTM D2547 (Withdrawn 1989); IP 77, 182, 248; ISO 2083; NF M 07-014, 07-023

Electrical Requirements: **C €** 115V 60Hz 220-240V 50/60Hz

Dimensions lxwxh,in.(cm)

17x11x36½ (43x28x93) Net Weight: 46 lbs (21kg)

Shipping Information

Shipping Weight: 66 lbs (30kg)

Ordering Information				
Catalog No.		Order Qty		
K46600	Dual Extraction Apparatus, 115V 60Hz	1		
K46690	Dual Extraction Apparatus, 220-240V 50/60Hz			

CONRADSON CARBON RESIDUE OF PETROLEUM PRODUCTS

Test Method

Provides an indication of relative coke forming properties of petroleum oils. The residue remaining after a specified period of evaporation and pyrolysis is calculated as a percentage of the original sample.

Conradson Carbon Residue Apparatus

· Conforms to ASTM D189 specifications

A weighed quantity of sample is placed in a crucible and heated to a high temperature for a fixed period. The crucible and the carbonaceous residue is cooled in a desiccator and weighed. The residue remaining is calculated as a percentage of the original sample and reported as conradson carbon residue.

	Ordering Information				
Catalog No.		Order Qty			
K80030	Conradson Carbon Residue Apparatus	1			
	Accessories				
K80031	Porcelain Crucible				
K80032	Skidmore Crucible, with Iron Cover				
K80033	Iron Crucible, with cover				
K80034	Iron Hood, with bridge				
K80034-WT	Nickel-Chrome Triangle Wire Support				
K80035	Refractory Block				
K80036	Tripod				
K80039	Burner				

For NIST traceable certified thermometers, please refer to the ASTM Thermometer section on pages 184 through 191.



Specifications

Conforms to the specifications of: ASTM D189, D6074; ANS Z-11.25; IP 13; ISO 6615; DIN 51551; FTM 791-5001; NF T 60-116

Shipping Information

Shipping Weight: 7 lbs (3.2kg)

Included Accessories

Porcelain Crucible
Skidmore Crucible, with Iron Cover
Iron Crucible, with Cover
Iron Hood, with Bridge
Refractory Block
Nickel-Chrome Triangle Wire Support
Tripod
Burner

SEDIMENT IN CRUDE OILS AND FUEL OILS BY THE EXTRACTION METHOD

Test Method

Determines sediment content of crude oil and fuel oils by extraction with toluene.

Sediment Extraction Apparatus

· Conforms to ASTM D473 and related specifications

A test portion of the sample is placed in a refractory thimble. Toluene is gently boiled and its vapors condensed and allowed to drip into the sample funnel. The toluene washes out all of the crude oil or fuel oil leaving the insoluble residue only in the thimble. The mass of the residue is calculated as a percentage and is referred to as the sediment by extraction. Includes condenser thimble basket, water cup and extraction thimble.

Ordering Information				
Catalog No. K48300	Sediment Extraction Apparatus	Order Qty		
1140000	Accessories			
K42000	Powertrol Heater, 115V 60Hz	1		
K42090	Powertrol Heater, 220-240V 50/60Hz			
K48400	Condenser			
K48500	Thimble Basket			
K48600	Water Cup			
K48700	Extraction Thimble			



Specifications

Conforms to the specifications of:

ASTM D473; IP 53; ISO 3735; DIN 51789; FTM 791-3002; NF M 07-010

SALTS IN CRUDE ANALYZER

Test Method

Salt content is determined by measuring the conductivity of a solution of crude oil in a polar solvent when subjected to an alternating electrical current and is obtained by comparison of the resulting conductance to a calibration curve of known salt mixtures.

Electrometric Salt Determinator

- Conforms to ASTM D3230 and IP 265 test specifications
- · GOST certified
- Measures salt content, conductance, and temperature of crude oil samples, and pH measurements of aqueous samples
- Measures Salts Concentration in the range of 0 to 150 PTB (lb/1000 bbl)
- Portable for field or laboratory testing with up to 8 hours of continuous operation from internal Ni-Cd rechargeable batteries
- 18-bit analog-to-digital converter for high precision
- 24Kb RAM dedicated for data storage (about 500 test results)
- Data can be uploaded in a comma delimited format to a PC with easy to use Windows® 2000/XP/Vista – based software via an RS232 serial data port

Determines the salt content, conductance, and temperature of crude oil samples according to ASTM D3230 and IP 265 specifications. Utilizes the latest low-voltage, synchronous detection technology for conductivity measurements and a high-accuracy thermistor array to measure sample temperature. Automatically calculates salt concentration directly from acquired temperature and conductivity values. Measures conductivity over four ranges 0-2, 2-20, 20-200, and 200-1500 mS with automatic range selection. Self-calibration feature allows operator to adjust for any drift without re-entering standard temperature curves. Complete data storage of test results which is limited only by the hard drive capacity of external PC. Easy-to-read alpha-numeric display shows any four of the following parameters at one time as chosen by the operator: salts, conductance, conductance @ 25°C, pH, pH millivolts, temperature (°C or °F), internal and external battery voltages, date, time, logging ID, and ID increment value.



K23050 Salt in Crude Analyzer

Electrical Requirements C €

115V 60Hz 220-240V 50/60Hz

Dimensions lxwxh,in.(cm) 9x4.25x2.5 (23x10.8x6.5) Net Weight: 2 lbs (1kg)

Shipping Information

Shipping Weight: 6 lbs (2.75kg) Dimensions: 1.5 Cu. ft.

Ordering Information			
Catalog No. K23050	Salt in Crude Analyzer, 115/230V 50/60Hz		
K23050-9 K23050-10	Accessories Mixed Salts Solution, 100ml Mixed Salts Solution, 500ml		



WATER AND SEDIMENT DETERMINATION BY AUTOMATIC CENTRIFUGE

Test Method

Centrifugation provides a convenient means of determining sediment and water content in crude oil, fuel oils, middle distillate fuels, and biodiesel. Also used in determining the precipitation number, demulsibility characteristics, trace sediments, and insolubles in used lubricating oils.

Automatic Heated Oil Test Centrifuge

- Choice of long, short, pear, or finger rotor assembly to accommodate corresponding centrifuge tubes
- Accommodates four (4) centrifuge tubes of 6 or 8" conical ASTM types, long, short, pear or finger tubes
- Automatic control of acceleration ramp, centrifugation speed, and timing functions.
- 4½" LCD Touch Screen Control Panel
- Substantial Insulation for Reduced Heat Loss.
- Precise balancing, Quiet Operation
- · Large, clear, top opening lid
- · Class 1, Division 2 explosion resistant rating

Fully automatic bench top centrifuge designed expressly for petroleum testing applications. Features a 4½" LCD touch screen control panel. This integrated touch screen can be used to turn the heat on and off, set the duration of the test, set the RCF/RPM values and choose the type of rotor assembly and corresponding glassware to be used during the test. The motor speed mechanism allows the user to simply set the desired speed and the instrument will attain that speed. This mechanism calculates RPM based on the given RCF and type of Rotor selected. The large, clear, top opening lid provides for easy access to the rotor and tube holders and for cleaning of the unit. The lid has a 18½" diameter viewing window allowing the operator to view inside the chamber for checking the status of the rotor and checking for possible spillage of the centrifuge tubes. Molded PTFE cushions provide for maximum protection and easy positioning of the tubes.

Safety Features

The Centrifuge comes equipped with a Safety Lockout Mechanism. Upon emergency shutdown the door is locked and cannot be unlocked until the unit comes to a complete stop, the unit is turned back on, and the stop/unlock key is pressed on the touch screen display. Furthermore, the centrifuge cannot start while the door of the chamber is open and the latch is not engaged. The "Nitrogen Purge" feature allows for a slow release of Nitrogen into the bowl of the centrifuge. This feature requires an external Nitrogen Gas source and can easily connect to an Inlet port located at the back of the unit

Specifications

Conforms to the specifications of:

ASTM D91, D96, D893, D1796, D1966, D2273, D2709, D2711, D4007, D5546; IP 75, 145, 359; API MPMS Chapter 10.4, API 2542, 2548; ISO 3734; DIN 51793: NF M 07-020

Capacity: Four (4) oil test centrifuge tubes: long (100mL), short (100mL), pear (100mL), or finger tubes (12.5mL)

Maximum Speed: 2200 RPM

Maximum RCF: 1327 (long); 1170 (short); 865 (pear-shaped)

Timer: 0 to 999 min Set Speed: 200 - 2200 RPM Speed Readout: 0 - 2200 RPM

Temperature Control: ambient to 93°C (200°F)

Temperature Readout: Digital Brake: Automatic Dynamic

Electrical Requirements C€

115V 60Hz, 10A 230V 50/60Hz, 5A

Dimensions lxwxh,in.(cm)

23x30x13½ (51x76x34) Net Weight: 93 lbs (42 kg)

Shipping Information

Shipping Weight: 110 lbs (50 kg) Dimensions: 11.2 Cu. ft.



	Ordering Information
Catalog No.	
K60002	Automatic Heated Oil Test Centrifuge, 115V 60Hz
	with Long Tube Rotor Assembly
K60092	Automatic Heated Oil Test Centrifuge, 230V 50/60Hz
NCUUUU CT	with Long Tube (RA*)
K60002-ST K60092-ST	Automatic Heated Oil Test Centrifuge, 115V 60Hz, Short Tube (RA*) Automatic Heated Oil Test Centrifuge, 230V 50/60Hz
KUUU92-31	with Short Tube (RA*)
K60002-PT	Automatic Heated Oil Test Centrifuge, 115V 60Hz , Pear Tube (RA*)
K60092-PT	Automatic Heated Oil Test Centrifuge, 230V 50/60Hz
	with Pear Tube (RA*)
K60002-FT	Automatic Heated Oil Test Centrifuge, 115V 60Hz , Finger Tube (RA*)
K60092-FT	Automatic Heated Oil Test Centrifuge, 230V 50/60Hz
	with Finger Tube (RA*) *Rotor Assembly
	Accessories
	Rotor Assembly for Long Tubes
K61101	Centrifuge Tube, Long, 100mL, 8", marked in mL
K61106	(ASTM D91, D96, D893, D1796, D4007) Centrifuge Tube, Long, 100mL, 8", marked in 200 parts (ASTM D96)
K61110	Centrifuge Tube, Long, 100mL, 8", marked in Zuo parts (ASTM D90)
KUTTIU	1mL above 10mi (ASTM D96, D4007)
K61112	Centrifuge Tube, Long, 100mL, 8", marked in 200 parts
	every 2 parts above 20 parts (ASTM D96)
K61109	Centrifuge Tube, Cone-Shaped, 100mL with capillary tip
	capable of measuring 0.01 mL and readable by estimation to 0.005%
	(ASTM D2273, D2709) (K61153 cushion required for each tube)
K61153	PTFE cushion for Long Tubes w/capillary tip (Req. for K61109 tubes)
K61102	Rotor Assembly for Short Tubes
KUTTUZ	Centrifuge Tube, Short, 100mL, 6", marked in 200 parts every 4 parts above 20mL (ASTM D96)
K61105	Centrifuge Tube, Short, 100mL, 6", marked in mL (ASTM D96)
K61107	Centrifuge Tube, Short, 100mL, 6", marked in mL every
	2mL above 10mL (ASTM D96)
K61108	Centrifuge Tube, Short, 100mL, 6", marked in 200 parts (ASTM D96)
K60002-PT-1	Rotor Assembly for Pear Tubes
K61104	Centrifuge Tube, Pear, 100mL, marked in mL (ASTM D1966)
K61152	Centrifuge Tube, Pear, 100mL, with tube tip having graduations
VC1111	of 0.01mL over the range 0 to 0.2mL (ASTM D2709)
K61111	Cork Stopper for Centrifuge Tubes Rotor Assembly for Finger Tubes
K61141	Centrifuge Tube, Finger Tube (API 2542)
1.01171	Continugo Tubo, Filigor Tubo (Al 12042)

WATER AND SEDIMENT DETERMINATION IN CRUDE OIL BY CENTRIFUGE

Test Method

For the determination of water and sediment of crude oil by centrifuge method during field custody transfers. This test method is considered the most practical method for field determination of sediment and water.

Portable Oil Test Centrifuge

- Two Models Available: Two (2) place 12VDC & Four (4) place 115/230VAC
- Accommodates either two 6" conical centrifuge short tubes or four short cone / finger centrifuge tubes, model dependent
- · Integrated Tube Holder / Pre-heater / Timer. Model Dependent
- · Switchable Temperature Display between °C and °F
- · Opening in Top Lid for Speed Calibration by Portable Laser Tachometer

Specifications

Conforms to the specifications of: ASTM D96; API MPMS Chapter 10.4, API 2542 Test Capacity: K60094: Two (2) short cone centrifuge tubes K600X5/K600X6: Four (4) short cone or finger centrifuge tubes Speed Range: 300 – 1800 RPM RCF Range: 20 - 700 Temperature Control: Ambient to 160°F (71.1°C)

Electrical Requirements: 12V DC 40, 115VAC 60HZ, 220-240VAC 50/60Hz €€

Ordering Information			
Catalog N	No. Accessories		
K61102	Centrifuge Tube, Short, 100mL, 6", marked in 200 parts every 4 parts above 20mL		
K61105 K61107	Centrifuge Tube, Short, 100mL, 6", marked in mL Centrifuge Tube, Short, 100mL, 6", marked in mL every 2mL above 10mL		
K61108 K61141 K61111	Centrifuge Tube, Short, 100ml, 6", marked in 200 parts Centrifuge Tube, Finger Tube, 12.5mL Cork Stopper		



	Oraciniy iniornation
Catalog No.	
K60094	Portable Heated Oil Test Centrifuge, 12V DC 40A
K60005	Heated Oil Test Centrifuge, 4-Place, 115V 60Hz
K60095	Heated Oil Test Centrifuge, 4-Place, 220-240V 50/60Hz
K60005-FT	Heated Oil Test Centrifuge, 4-Place, Finger Tube RA, 115V 60Hz
K60095-FT	Heated Oil Test Centrifuge, 4-Place, Finger Tube RA,
	220-240V 50/60Hz
K60005-FT8	Heated Oil Test Centrifuge, 8-Place, Finger Tube RA, 115V 60Hz
K60095-FT8	Heated Oil Test Centrifuge, 8-Place, Finger Tube RA,
	220-240V 50/60Hz
K60006	Heated Oil Test Centrifuge, 4-Place, w/Timer, 115V 60Hz
K60096	Heated Oil Test Centrifuge, 4-Place, w/Timer, 220-240V 50/60Hz
K60006-FT	Heated Oil Test Centrifuge, 4-Place, Finger Tube, w/Timer,
	115V 60Hz
K60096-FT	Heated Oil Test Centrifuge, 4-Place, Finger Tube, w/Timer,
	220-240V 50/60Hz

ASH FROM PETROLEUM PRODUCTS

Test Method

Determines the amount of ash in distillate and residual fuels, gas turbine fuels, crude oils, lubricating oils, waxes, and other petroleum products.

Programmable Ashing Furnace

- Six Complete Air Exchanges per Minute
- · Incoming air preheated for enhanced temperature uniformity
- Digital PID Temperature Control
- Store up to 9 different programs
- Integrated Timer
- Maximum Temperature of 1100°C

Specifications

Conforms to the Specifications of: ASTM D482, D874, D3174, D4422, D5184; IP4, IP163, ISO 3987, ISO 6245; NF M 07-045; DIN 51352, DIN 51575 Temperature Range: Ambient - 1100°C Temperature Accuracy: ± 3°C

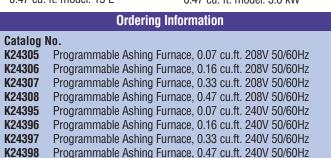
 Oven Volume:
 Power:

 0.07 cu. ft. model: 3 L
 0.07 cu. ft. model: 1.2 kW

 0.16 cu. ft. model: 5 L
 0.16 cu. ft. model: 2.4 kW

 0.33 cu. ft. model: 9 L
 0.33 cu. ft. model: 3.0 kW

 0.47 cu. ft. model: 3.6 kW





Programmable Ashing Furnace

Electrical Requirements: **€** 208V, 50/60Hz, Single Phase

240V, 50/60Hz, Single Phase

Dimensions wxdxh,in.(cm) Net Weight: lbs (kg) 0.07 cu. ft. model: 14.96x14.57x29.53 (38x37x75) Net Weight: 44.1 (20) 0.16 cu. ft. model: 17.33x18.50x33.46 (44x47x85) Net Weight: 77.2 (35) 0.33 cu. ft. model: 18.90x21.66x35.44 (48x55x90) Net Weight: 99.3 (45) 0.47 cu. ft. model: 18.90x25.59x35.44 (48x65x90) Net Weight: 121.3 (55)



AUTOMATIC DENSITY METER

Test Method

Density is a fundamental physical property that can be used in conjunction with other properties to characterize the quality of crude oils, light and heavy fractions of petroleum and petroleum products. The test method covers the determination of the density or relative density of crude oils, petroleum distillates and viscous oils that can be handled in a normal fashion as liquids at test temperatures between 15 and 35°C.

Specifications

Conforms to the specifications of:

ASTM D1250, D4052, D5002, D5931; DIN 51757

Measurement Ranges:
Density: 0 to 3 g/cm3
Temperature: 0°C to 90°C
Pressure: 0 to 10 bars

Measurement Modes: Continuous, Single, Multiple

Accuracy:

K86200: Density: 0.00005 g/cm3 Temperature: 0.03°C K86201: Density: 0.0001 g/cm3

Temperature: 0.05°C

Repeatability:

K86200: Density: 0.00001 g/cm3

Temperature: 0.01°C K86201: Density: 0.00005 g/cm3

Temperature: 0.02°C Resolution: Density: 0.00001 g/cm3

Temperature: 0.01°C

Minimum Sample Volume: 1 ml, approximately

Wetted Materials: Borosilicate glass, Teflon (PTFE, ECTFE)

Display: 10.4 inch diagonal, 800-600 pixels, color, Flat Panel Monitor with Resistant Touch Screen Interface, 200 bit brightness, gasketted for spill protection.

Communication Interface:

K86200: Touch Screen User Interface

3 – USB Ports 2 – RS232 Ports

Ethernet Port for Network Connection Keyboard, Bar Code Scanner,

Mouse, Network Capabilities

K86201: Touch Screen User Interface

3 – USB Ports 1 – Cat. 5 Port 2 – RS232 Ports

Keyboard, Bar Code Scanner, Mouse, Network Capabilities

Video and Magnification: Video assisted view of cell, capable of

approximately 10X magnification

Internal Memory: 2 GB Non-removable Compact Flash

Electrical Requirements: **€** 85 to 260 VAC; 48 to 62 Hz 150- 200 Watts

.00 _00

Included Accessories

Quick Start Guide IQ/OQ/PQ Documentation

Desiccant Luer Syringes

Filling Nozzles Connecting Fittings & Tubing

NIST Standards Manual



Dimensions lxwxh.in.(cm)

91.44cm (L) x 48.26 cm (W) x 45.72 cm (H)

Shipping Information

Shipping Weight: 70 lbs. (31.75 kg)

	Ordering Information	
Catalog No.	Ord	ler Qty
K86200	Automatic Density Meter, Model A	1
K86201	Automatic Density Meter, Model B	1
	Accessories	
K86202	21 CFR Part 11 Option	
K86203	Refractometer Control Module	
K86204	Heated Interface Attachment	
K86206	Bar Code Scanner - USB	
K86207	Fluke Hart Thermometer Kit	
	Consists of Handheld Digital Thermometer,	
	Temperature Probe, and Calibration Certificate	
K86208	Inkiet USB Printer Kit	
	Includes Inkjet Printer and USB communication ca	ble
K86209	Laser USB Printer Kit	
	Includes Laser printer and USB communication ca	ble
K86210	40 Column Serial Printer Kit	
	Includes 40 Column Serial (RS232) Printer,	
	Null Modern Cable, and Adapter	

RUST PROTECTION BY METAL PRESERVATIVES IN THE HUMIDITY CABINET

Test Method

Tests the ability of metal preservatives to prevent steel panels from rusting under conditions of high humidity. Polished steel panels are immersed in the sample oil and then suspended in the humidity cabinet for a specified test period.

Humidity Cabinet

• Conforms to ASTM D1748 and FTM 791-5310 specifications

Produces a moisture saturated atmosphere with continuous condensation at a constant 120°F (48.9°C) for 33 steel test specimens. Test panels are suspended on a ½rpm rotating stage. Air flow and water level control systems maintain required conditions inside the cabinet per Mil. Spec. and ASTM specifications. Air temperature is maintained at $120 \pm 2^{\circ}F$ (48.9 $\pm 1.1^{\circ}C$) by a digital LCD electronic controller. A continuous heater circuit assists the control heater in bringing the cabinet up to temperature prior to testing. Overtemperature protection is provided by an adjustable digital thermostat which cuts off power to the cabinet in case of overheating.

Cabinet interior is stainless steel lined and all interior components are of stainless steel or chrome plated steel construction. Hinged cover consists of two layers of desized cotton cloth mounted on a metal frame. Oil and condensate dripping from the specimens are collected in a drip pan and piped to an external drain.

Ordering Information			
Catalog No.		Order Qty	
Humidity Cabi	inet		
K35200	Humidity Cabinet,		
	115V 60Hz	1	
K35295	Humidity Cabinet,		
	220-240V 50Hz		
K35296	Humidity Cabinet,		
	220-240V 60Hz		
	Accessories		
K35210	Steel Test Panels	33	
	Soft temper low carbon cold rolled steel,		
	surface ground on both faces		
	to a 10-20 micro-inch finish.		
	2x4x1/8"(51x102x3.2mm)		
380-240-002	Aluminum Oxide Cloth, 240-grit	1	
	For test panel preparation.		
	Pack of 50		
250-000-09F	ASTM 9F Thermometer		
	Range: 20 to 230°F	1	
250-000-09C	ASTM 9C Thermometer		
	Range: -5 to +110°C		

For NIST traceable certified thermometers, please refer to the ASTM Thermometer section on pages 184 through 191.





Specifications

Conforms to the specifications of: ASTM D1748; FTM 791-5310 Capacity: 33 rust test specimens Water Level Control: 8 in. (203mm)

Temperature Control Stability: ±2°F (± 1.1°C) (air temperature)

Heater Range: 0-1500W

Air Metering: $0.878 \pm 0.02832 m^3/h$ at standard temperature

and pressure (31±1 ft³/h) Air Distribution: 20-diffuser manifold Rotating Stage: ½rpm

Electrical Requirements: **€** 115V 60Hz, Single Phase, 13.0A

220-240V 50Hz or 60Hz, Single Phase, 6.8A

Included Accessories

Monel Test Specimen Hooks (33 sets)

Dimensions lxwxh,in.(cm) 32x28x41½ (81x71x105) Net Weight: 206 lbs (93.4kg)

Shipping Information

Shipping Weight: 279 lbs (126.6kg)

Dimensions: 41 Cu. ft.



SAMPLING OF PETROLEUM AND PETROLEUM PRODUCTS AND LP GASES



Sampling of Petroleum and Petroleum Products Sampling Liquefied Petroleum (LP) Gases

Test Method Standards

All samplers conform to ASTM D4057 (formerly ASTM D270), D6074 or ASTM D1265 specifications.

Sample Thief (Bacon Bomb)

- · Obtains bottom samples or samples from any level
- · Four different capacities
- · Plated brass, stainless steel or acrylic construction
- · Standard Viton O-ring seal
- Optional metal-to-metal seal

Obtains samples from storage tanks, tank cars and drums. When the thief strikes the bottom of the tank, a plunger assembly opens to admit the sample. The plunger closes again when the bomb is withdrawn, forming a tight seal. Samples can be taken at any depth with the use of a secondary trip line, or extension rods may be added for obtaining samples at levels of up to 18"(46cm) off the bottom. Equipped with plunger locking cam for tight closure during transport (except for 4 oz 1½" dia. model). Special models include a 4 oz (118mL) 'pencil' model for sampling through small diameter pipes and openings, and clear acrylic samplers with plated brass plunger and end pieces. Modified samplers can be supplied for special applications – we invite your inquiries.

Specifications and Ordering Information							
Catalog No.	Capacity oz(mL)	Construction	Seal	Outside Diameter (O.D.)in.(cm.)	Overall Length in.(cm)	Shipping Weight Ibs(kg)	
K27700	32 (946)	plated brass	Viton O-ring	3% (8.6)	15½ (38.5)	13 (5.9)	
K27701	32 (946)	stainless steel	Viton O-ring	3% (8.6)	15½ (38.5)	13 (5.9)	
K27790	16 (473)	plated brass	Viton O-ring	2¾ (7)	121/32 (30.6)	9 (4.1)	
K27795	16 (473)	plated brass	Metal Seat	2¾ (7)	121/32 (30.6)	9 (4.1)	
K27791	16 (473)	stainless steel	Viton O-ring	2¾ (7)	121/32 (30.6)	8 (3.6)	
K27792	16 (473)	acrylic	Viton O-ring	2¾ (7)	121/32 (30.6)	8 (3.6)	
K27780	8 (237)	plated brass	Viton O-ring	25/16 (5.9)	10½ (25.8)	5 (2.3)	
K27785	8 (237)	plated brass	Metal Seat	25/16 (5.9)	101/2 (25.8)	5 (2.3)	
K27781	8 (237)	stainless steel	Viton O-ring	25/16 (5.9)	101/2 (25.8)	5 (2.3)	
K27782	8 (237)	acrylic	Viton O-ring	25/6 (5.9)	10½ (25.8)	5 (2.3)	
K27770	4 (118)	plated brass	Viton O-ring	1% (4.7)	911/16 (24.6)	4 (1.8)	
K27771	4 (118)	stainless steel	Viton-O-ring	1% (4.7)	911/16 (24.6)	4 (1.8)	
K27772	4 (118)	plexiglass	Buna N O-ring	1% (4.01)	911/16 (24.6)	3 (1.4)	
K27760	4 (118)	plated brass	Viton O-ring	1% (2.8)	13¼ (33.7)	3 (1.4)	
K27761	4 (118)	stainless steel	Viton O-ring	1% (2.8)	13¼ (33.7)	3 (1.4)	
K27762	4 (118)	acrylic	Viton O-ring	1% (2.8)	13¼ (33.7)	3 (1.4)	

Sample Thief Extension Rods

Installs in sample thief plunger assembly. Stainless steel with threaded end.

Catalog No.	Length in. (cm)	Application
K277-EXT1	1 (2.5)	
K277-EXT2	2 (5.1)	
K277-EXT3	3 (7.6)	32,16 and
K277-EXT6	6 (15.2)	8 oz models
K277-EXT12	12 (30.5)	
K277-EXT18	18 (45.7)	
K277C-EXT1	1 (2.5)	
K277C-EXT2	2 (5.1)	
K277C-EXT3	3 (7.6)	4 oz models
K277C-EXT6	6 (15.2)	
K277C-EXT12	12 (30.5)	
K277C-EXT18	18 (45.7)	

All-Levels Sample Thief

Similar to the standard 16 oz (473mL) Sample Thief (Bacon Bomb), but equipped with an adjustable needle valve opening instead of a plunger to control rate of flow during 'all-levels' and 'running' sampling from storage tanks. Plated brass construction.

	Ordering Information
Catalog No. K27800	All-Levels Sample Thief

Adjustable-Level Sample Thief

Takes samples at depths up to 12" (30.5cm) from bottom. Similar to the standard 16 oz (473mL) Sample Thief (Bacon Bomb), but with built-in graduated extension rod adjustable between 0-12" (30.5cm). Plated brass construction.

	Ordering Information
Catalog No. K27900	Adjustable Level Sample Thief
K2/900	Aujustable Level Sample miel

SAMPLING OF PETROLEUM AND PETROLEUM PRODUCTS AND LPG

Drum Thief (Sampling Tube)

· Choice of plated brass or stainless steel construction

For tube sampling from barrels and drums. Takes bottom samples or all-levels samples. 40" Long x 11/4" dia. (102x3.2cm). Maximum sample capacity of 24 oz (710mL). Shipping Weight: 6 lbs (2.7kg).

Ordering Information

Catalog No.

K27400 Drum Thief, plated brass K27401 Drum Thief, stainless steel

Weighted Beaker

- Capacity 32 oz. (946mL)
- Choice of ¾" or 1½" (19 or 38mm) opening

For beaker sampling from tank cars, tank trucks, shore tanks, ship tanks and barge tanks. Copper or stainless steel construction with weighted bottom. Includes handle and chained cork. Takes all level samples, running samples, and top, upper, middle, lower and outlet samples. Select 3" (19mm) opening for light crude oils, light lubricating oils, kerosenes, gasolines, transparent gas oils, diesel fuels, and distillates, or 1½" (38mm) for heavy crude and fuel oils, heavy lubricating oils and nontransparent gas oils. Shipping weight: 6 lbs (2.7kg).

	Ordering Information
Catalog No.	
K27600	Weighted Copper Beaker,
	with ¾" opening
K27610	Weighted Copper Beaker,
	with 1½" opening
K27601	Weighted Stainless Steel Beaker,
	with ¾" opening

LPG Sample Containers

- Two-valve type with 20% outage tube
- · Built-in pressure relief valve
- Conforming to ASTM D1265 and GPA 2140 specifications

Welded stainless steel cylinders for obtaining representative samples of liquefied petroleum (LP) gases. Two-valve type (¼ IPS), with 20% outage tube and built-in pressure relief valve factory preset between 540 to 600psi (38-42 kg/cm²).

Ordering Information		
Catalog No.		
K27851	LPG Sample Cylinder, 150mL	
K27852	LPG Sample Cylinder, 300mL	
K27853	LPG Sample Cylinder, 500mL	
K27854	LPG Sample Cylinder, 1000mL	
K27856	LPG Sample Cylinder, 3000mL	

Core-Type Sampling Thief (Tulsa Oil Thief)

- Obtains bottom samples or samples from any level
- · Butterfly valve on bottom for easy sampling
- · Stainless steel and brass construction
- Three Petcocks for draining at different levels

The K28100, Core-Type Sampling Thief is used to manually obtain samples of a liquid, semi liquid or solid state whose vapor pressure at ambient conditions is below 101kPa (crude oil, etc.)

	,	,
		Ordering Information
Catalog No. K28100	Core-Type	e Sampling Thief







Specifications

Conforms to the specifications of: ASTM D4057

Capacity: 33oz.

Empty Weight: 6.187 lbs.

Sample Container Material: Polycarbonate

Markings: Every inch from 3" to 14"

Distance from tank bottom to inlet valve: 1.729"

Max height: 21" Max length: 4.7' Max width: 4.2"



FREEZING POINT OF AQUEOUS ENGINE COOLANT SOLUTION

Test Method

Determines the freezing point of aqueous engine coolant solutions by cooling a sample with continuous agitation until a plateau is observed in a time-temperature curve.

Freezing Point Apparatus

• Conforms to ASTM D1177 specifications

Determines freezing points of aqueous engine coolants. Includes 200mL freezing tube with drilled cork, outer flask, motorized stirrer, clamps and stand. Similar to K29700 Freezing Point Apparatus.

Electrical Requirements: **←**

115V 60Hz 220-240V 50Hz 220-240V 60Hz

	Ordering Information	
Catalog No.		Order Qty
K29750	Freezing Point Apparatus, 115V 60Hz	1
K29758	Freezing Point Apparatus, 220-240V 50Hz	
K29759	Freezing Point Apparatus, 220-240V 60Hz	
250-000-75F	ASTM 75F Thermometer Range: -35 to +35°F	1
250-000-76F	ASTM 76F Thermometer Range: -65 to +5°F	

For NIST traceable certified thermometers, please refer to the ASTM Thermometer section on pages 184 through 191.



COLOR OF MALEIC AND PHTHALIC ANHYDRIDES



Dimensions lxwxh,in.(cm) 12x12x21 (31x31x54) Net Weight: 65 lbs (30 kg) Electrical Requirements: **C €** 115V 60Hz 220-240V 50/60Hz

Shipping Information

Shipping Weight: 76 lbs (35 kg) Dimensions: 9 Cu. ft.

Test Method

Molten samples of maleic or phthalic anhydride are compared with Platinum-Cobalt color standards for determining sample purity and the qualitative stability in the presence of contaminants. High color content normally indicates contamination.

Anhydride Purity Bath

- Conforms to ASTM D3366 specifications
- · Redundant overtemperature protection circuitry
- · Microprocessor-based temperature controller

Electrically heated aluminum block features a microprocessor-based temperature controller with overtemperature protection circuitry and a dual LED temperature display. The heating unit provides temperature stability, heating rates, and minimal temperature gradients which exceed ASTM specifications, and is housed in an insulated steel cabinet with a chemically-resistant painted finish. Up to six samples can be tested at a time using Nessler tubes. Visual color comparisons are made against solutions of Platinum-Cobalt color standards. (Please refer to pages 44-47 for Koehler's line of color measurement and comparison instrumentation.)

	Ordering Information	
Catalog No.		Order Qty
K56300	Anhydride Purity Bath, 115V 60Hz	1
K56390	Anhydride Purity Bath, 220-240V 50/60Hz	
K56306	Nessler Tubes	6

AUTOMATIC MELTING POINT RANGE APPARATUS

Automatic Melting Point Range Apparatus

Test Method

The melting point of a crystalline solid is the temperature at which the solid to liquid phase transition occurs, referenced at one atmosphere (1 ATM) of pressure.

- · Conforms to BP Appendix 5 Method 6 and GLP specifications
- Readily interchanged between automatic and manual detection of melting point ranges
- Intelligent Lamp Intensity Control with Soft Start
- Storage capacity for up to 20 sample tests
- User-interactive software and data entry, including easy alphanumeric entry of sample name, ID number, and date
- · User selectable operating modes:
 - AUTO detection mode: Start/end of melting point range is automatically detected by a photosensing infrared device. The melting process is recorded and viewed on-screen in real-time by a CCD camera.
 - MANUAL detection mode: Start/end of melting point range can be selected manually with a key-press by user. Sample melting point can be determined as per BP method by 'Heat & Cool' temperature function. As above, the melting process is recorded and viewed on-screen in real-time by a CCD camera.

The Automatic Melting Point Apparatus is the latest technology for microprocessor-based determinations of melting point ranges of crystalline, powdered and polymeric materials, and is used to assess sample purity. Requires approximately 5mg of sample spread uniformly on a glass slide, covered with a glass coverslip. The slide is placed on a uniformly heated, round furnace and subjected to a heating profile as required by the user. Precise temperature control gives reproducible results to within 1%. The unit contains an automatic temperature safety cut-off feature if no melting points are detected 15°C above the expected melting point or if the oven reaches 315°C. The melting process is magnified, recorded, and viewed on-screen in real-time by a CCD camera. The change in physical appearance of the sample with respect to temperature is recorded, and the start/end of melting is observed automatically. A representation of the entire process can be printed out in graphical form for validation.

Dimensions lxwxh,in.(cm)

Main Unit: 16½x12½x13 (42x31x33) Monitor: 8x5½x5½ (20x14x14) Net Weight: Main Unit: 22 lbs (10 kg)

Monitor: 1.8 lbs (0.8 kg)

Shipping Information

Weight: 29 lbs (13 kg) Dimensions: 3.6 Cu. ft.

	Ordering Information	
Catalog No.		Order Qty
K90100	Automatic Melting Point Range Apparatus, 115V 60Hz	1
K90190	Automatic Melting Point Range Apparatus, 220V 50Hz	
	Accessories	
K90100-1	Glass slides (pack of 500)	
K90100-2 K90100-3	Cover slips (pack of 1000) Sampling jig	



K90190 Automatic Melting Point Range Apparatus

Specifications

Conforms to the specifications of: BP Appendix 5-Method 6; GLP

Visual Image: 10x magnified displayed on monitor Temperature Range: ambient + 5 to 315°C Heating Rates: 0.2, 0.5, 1.0, 2.0, 3.0, 6.0, 12.0°C/min

Temperature Readability: 0.1°C

Cooling Time: 20 minutes (300°C to ambient)
Temperature Accuracy: ±0.5°C (ambient + 5 to 200°C)

±0.8°C (200 to 315°C)

Sample size: 5 mg (approximately)

Sample Holder: Glass Slide ≤1mm ±0.02mm thick Sample Cover: Glass Coverslip ±0.17mm thick Temperature Sensor: Pt-100 (2 wire RTD) Test Storage: Up to 20 tests with parameters

Electrical Requirements: **C €** 115V, 60Hz, Single Phase 220V, 50Hz, Single Phase



GENERAL PURPOSE BATHS

Constant Temperature Water Baths

- Accurate Microprocessor Control
- Three User-defined Temperature Preset Buttons
- · Redundant Safety Backup
- Front Panel Lockout
- Electronic Calibration

Economical constant temperature water baths offer superior temperature control, range, and uniformity. Bath fluids can be controlled at temperatures as high as 100°C (60°C without cover) with 0.1°C precision and +/- 0.2°C uniformity. Bath temperature is displayed continuously on a bright, easy-to-read LED panel in your choice of °C or °F. Set point temperature is recalled with just the touch of a button. Three user-defined temperature preset buttons allow for quick selection of often used temperature set points.

Dual thermostats provide optimum protection for your work and water bath. The high limit alarm alerts you if bath temperature exceeds your pre-set limit. A secondary Safety Set thermostat guards against thermal runaway, automatically disconnecting heater power should bath temperature get too high or the liquid level drop too low.

The Constant Temperature Water Baths are also designed for operating convenience. The steeply gabled, polycarbonate cover accommodates glassware of varying heights and tilts out of your way when loading or removing samples, allowing condensate to drain neatly back into the bath.



K33056 General Purpose Water Bath, 10L

Specifications

Temperature Control: 0.1°C setpoint and °C/°F switchable LED display

Temperature Stability: +/- 0.2°C

Temperature Range: Ambient to 100°C with cover,

Ambient to 60°C without cover

		Or	dering Information		
Catalog No.	Capacity	Electrical Requirements C €	Overall Dimensions LxWxH	Opening Dimensions LxWxH	Shipping Weight
K33050	2L (0.5 gal)	120V, 50/60Hz, 2.5A	8.94x7.90x8.13 in	5.31x5.88x5.81 in	11 lbs
K33051		240V, 50/60Hz, 1.25A	22.71x20.07x20.65 cm	13.49x14.94x14.76 cm	4.99 kg
K33052	2L shallow	120V, 50/60Hz, 2.5A	9.44x13.65x8.13 in	5.81x11.69x2.50 in	12 lbs
K33053	(0.5 gal)	240V, 50/60Hz, 1.25A	23.98x34.67x20.65 cm	14.76x29.69x6.35 cm	5.44 kg
K33054	5L (1.3 gal)	120V, 50/60Hz, 4.2A	9.44x13.65x8.13 in	5.94x11.75x5.94 in	15 lbs
K33055		240V, 50/60Hz, 2.1A	23.98x34.67x20.65 cm	15.09x29.85x15.09 cm	6.80 kg
K33056	10L (2.6 gal)	120V, 50/60Hz, 4.2A	15.43x14.90x8.13 in	11.69x12.75x5.94 in	23 lbs
K33057		240V, 50/60Hz, 2.1A	39.19x37.85x20.65 cm	29.69x32.39x15.09 cm	10.43 kg
K33058	20L (5.2 gal)	120V, 50/60Hz, 8.3A	15.19x21.65x8.13 in	11.50x19.50x5.88 in	30 lbs
K33059		240V, 50/60Hz, 4.15A	38.58x54.99x20.65 cm	29.21x49.53x14.94 cm	13.61 kg
K33060	28L (7.3 gal)	120V, 50/60Hz, 8.3A	15.19x21.65x10.13 in	11.63x19.56x7.94 in	33 lbs
K33061		240V, 50/60Hz, 4.15A	38.58x54.99x25.73 cm	29.54x49.68x20.17	14.97 kg

GENERAL PURPOSE BATHS



Constant Temperature Circulating Baths

• Above Ambient Temperature Control

- · Available in Three Different Capacities: 6, 13, and 28 Liter
- · Large Reservoir Opening
- Microprocessor temperature control with °C/°F digital temperature set and display
- · Adjustable Over-Temperature protection and Low-Liquid Cutoff

Programmable Model - Constant temperature circulating bath provides precise temperature control stability of $\pm 0.01^{\circ}C$ and features time/temperature programming, remote probe capability, and a variable speed pressure/suction (duplex) pump. An RS232 interface and PC programming software are standard while LabViewTM drivers and Excel® macros provide even greater programming and data logging conveinience. A full graphic LCD display and multi-language help menus simplify operation and set-up.

Standard Model - Economical constant temperature circulating bath model. Microprocessor temperature control ranges from 5°C to 150°C with ± 0.05 °C stability. This model features a bright set-and-read LED display with a readout accuracy of ± 0.5 °C, three user-defined set point buttons, and a 2-speed pressure (simplex) pump suitable for closed loop applications.

Specifications

Temperature Range:

K33064, K33065: +5°C to 200°C All Other Models: +5°C to 150°C

Temperature Stability:

Programmable Model: ±0.01°C Standard Model: ±0.05°C

Readout Accuracy:

Programmable Model: ±0.25°C Standard Model: ±0.5°C Temperature Readout: °C or °F

Pressure Flow Rate:

Programmable Model: 30 lpm max. (60 Hz) 22 lpm max. (50 Hz)

Standard Model: 2-speed, 9 or 15 lpm

Suction Flow Rate:

Programmable Model: 22 lpm max. (60 Hz)

15 lpm max. (50 Hz)

Standard Model: N/A

Heater:

Programmable Model: 1100 Watts (60 Hz)

2200 Watts (50 Hz)

Standard Model: 1100 Watts (60 Hz)

1600 Watts (50 Hz)

			Ordering Inform	nation		
Catalog No.	Model	Capacity	Electrical Requirements	Overall Dimensions LxWxH	Working Access LxWxD	Shipping Weight
K33062 K33063	Standard	6L (1.6 gal)	120V, 50/60Hz 240V, 50/60Hz	14.25x8.25x8.14 in 37.5x21x35.6 cm	5.25x5.25x5.5 in 13.3x13.3x14 cm	24 lbs 11 kg
K33064 K33065	Programmable	6L (1.6 gal)	120V, 50/60Hz 240V, 50/60Hz	14.25x8.25x8.14 in 37.5x21x35.6 cm	5.25x5.25x5.5 in 13.3x13.3x14 cm	30 lbs 14 kg
K33066 K33067	Standard	13L (3.4 gal)	120V, 50/60Hz 240V, 50/60Hz	15.5x10.88x14.75 in 39.4x27.6x37.5 cm	5.25x8.5x7.75 in 13.3x21.6x19.7 cm	31 lbs 14 kg
K33068 K33069	Programmable	13L (3.4 gal)	120V, 50/60Hz 240V, 50/60Hz	15.5x10.88x14.75 in 39.4x27.6x37.5 cm	5.25x8.5x7.75 in 13.3x21.6x19.7 cm	40 lbs 18 kg
K33070 K33071	Standard	28L (7.3 gal)	120V, 50/60Hz 240V, 50/60Hz	22.75x13.19x14.75 in 55.8x33.5x37.5 cm	12.13x10.38x8 in 30.8x26.4x120.3 cm	42 lbs 19 kg
K33072 K33073	Programmable	28L (7.3 gal)	120V, 50/60Hz 240V, 50/60Hz	22.75x13.19x14.75 in 55.8x33.5x37.5 cm	12.13x10.38x8 in 30.8x26.4x120.3 cm	50 lbs 23 kg



WATER IN PETROLEUM PRODUCTS & BITUMINOUS MATERIALS BY DISTILLATION



Dean & Stark Moisture Test Apparatus

Conforms to ASTM D95 and related specifications
 Consists of 400mm condenser, 10mL receiver, 1000mL flask and mounting equipment.

	Ordering Information
Catalog No. K31830	Dean & Stark Apparatus

Test Method

Determines the water content in petroleum products, tars, emulsified asphalts and other bituminous materials by the distillation method.

Distillation Apparatus

 Conforms to ASTM D95, E123, D244 and related specifications Consists of still, ring burner, glassware and all mounting hardware.

Specifications

Conforms to the specifications of:

ASTM D95, E123, D244, D370*; AASHTO T55, T59; API MPMS Ch. 10.5; IP 74, 291; FTM 791-3001; ISO 3733; NF T 60-113

*requires different glassware–information is available upon request.

Shipping Information

K31800: Shipping Weight: 10 lbs (4.5kg)

Dimensions: 1.3 Cu. ft.

K31810/K31820: Shipping Weight: 18 lbs (8.2kg)

Dimensions: 2.8 Cu. ft.

Ordering Information		
Catalog No.		Order Qty
K31800	Metal Still	1
	Plated brass and copper, with lid and	
	clamp assembly, gasket and O-ring seal.	
K31910	Ring Burner, 5" (12.7cm) dia.	1
K31810	Glassware Set	1
	Includes 400mL condenser, 10mL and 25mL	
	receiving traps	
K31820	Mounting Equipment	
	Consists of stand and connecting hardware	

GENERAL PURPOSE HEATER

Utility Heater

- For general laboratory applications
- · Precise, reproducible settings
- 1000W or 1250W nichrome heater option
- · Accepts flat bottom and round bottom beakers and flasks

Variable control electric heater designed for efficient, reproducible heating of flat bottom and round bottom beakers and flasks. Electronic unit control with reference dial permits fine temperature adjustment and accurate repeatable settings. Includes porcelain refractory heater with nichrome element (1000W or 1250W) and refractory support plate that reverses to accept different size beakers and flasks. Polished stainless steel housing has cooling vents and two dovetail clamps to accommodate accessory support rod. Line switch and 6ft. (1.8m) three-conductor line cord and plug are included.

Electrical Requirements: €€


115V 60Hz 220-240V 50/60Hz

Dimensions lxwxh,in.(cm) 5x5x10 (12.7x12.7x25.4) Net Weight: 4½ lbs (2.0kg)

Shipping Information

Shipping Weight: 8 lbs (3.6 kg) Dimensions: 1.5 Cu. ft.

Ordering Information		
Catalog No. K42000 K42001 K42090 K42091	Utility Heater, 115V 60Hz, 1000W Utility Heater, 115V 60Hz, 1250W Utility Heater, 230V 50/60Hz, 1000W Utility Heater, 230V 50/60Hz, 1250W	



REFRACTIVE INDEX OF PETROLEUM PRODUCTS

Test Method

Refractive index is a fundamental physical property that is used in conjunction with other properties to characterize pure hydrocarbons and their mixtures. It is a useful property for concentration measurements, purity determinations and chemical identification.

Automatic Petroleum Refractometer

- Conforms to ASTM D1218, D1747 and D5006 test specifications
- Electronic heating and cooling Peltier system eliminates the need for a circulating water bath
- Automated and precise refractive index measurements
- Rugged sapphire prism
- Designed for samples ranging from clear to highly colored, dark and opaque
- Clear graphical LCD display with on-screen instructions and full menu operation
- Multipoint calibration routines maximize accuracy
- RS232C and centronics communication ports

The Koehler Automatic Refractometer uses precision optics and superior image analysis to extend the repeatability and accuracy of refractive index measurements for petroleum products. Subjectivity is removed from tests results because no manual activities such as aligning shadowlines or reading analog scales are necessary. Opaque hydrocarbons present no problem for this unit which uses reflected light measurement technology as opposed to manual refractometers which are of the transmission type. The dual temperature control system and flat, easy clean sample area make the instrument ideal for viscous or sticky samples.

Two models are available. Models K27550 and K27560 conform to ASTM D1218 and D1747 (maximum temperature 100°C) and measures to the fifth decimal place refractive index or one hundredth place in percent solids. The K27550 also has a built in data storage system with secure electronic signature recording.

The refractometer incorporates numerous innovations designed to improve the accuracy of petroleum product testing. A 589 nanometer filter gives true Sodium D-Line refractive index readings. The large graphical LCD is easy to read and provides complete sample analysis documentation including the reading, temperature and scale name of the screen.

Set-up, diagnostic and calibration routines are displayed with easy to follow step-by-step instructions. User-developed customer calibration curves may be programmed allowing automatic temperature correction and direct percent concentration, percent reaction completion, etc. This unit has been used successfully throughout the petrochemical industry.

Ordering Information		
Catalog No.		
K27550	Automatic Petroleum Refractometer for D1218 and D1747	
	110-240V 50/60Hz	
	Includes data storage	
K27560	Automatic Petroleum Refractometer for D1218 and D1747	
	110-240V 50/60Hz	
Accessories		
K27504	Calibration Fluid,	
	Certificate of NIST traceability included.	
K27505	Refractometer Communication Software Package,	
	with real-time data export into Microsoft® Excel.	



K27550 Automatic Refractometer

Specifications

Measurement Scales:

Refractive Index (RI)

BRIX (% sucrose)

Temperature Corrected RI

Temperature Corrected BRIX

Ten User-Programmable Scales

Illumination: 589nm light emitting diode with interference filter

(estimated life: 100,000 hrs)

Range:

Dissolved Solids: 0 to 95% solids Refractive Index: 1.29000 to 1.70000nD

(nD - Sodium D-Line Refractive Index)

Readability:

Standard Mode: 0.1% Solids 0.0001nD Extended Mode: 0.01% Solids 0.00001nD

Precision:

Standard Mode: ±0.02% Solids ± 0.00002nD

Extended Display Mode: Refractive Index Standard Oils ± 0.00002

Typical clear aqueous samples, % Solids Temperature Compensated,

as sucrose ±0.02%

Calibration Fluid: refractive index standard oil, NIST traceable

nominal value 1.495 RI, 67.61 BRIX

Sample Types: Transparent, translucent or opaque

Prism Assembly: Stainless steel, synthetic sapphire sealed with

solvent-resistant epoxy

Calibration:

1 point - Water only

2 point - Water and refractive index or Brix standard

Electrical Requirements: (€

110-240V 50/60Hz

Dimensions lxwxh,in.(cm)

15½x10x4½ (39½x25½x11½)

Net Weight: 23 lbs (10½kg)

Shipping Information

Shipping Weight: 30 lbs (14kg)

Dimensions: 5 Cu. ft.



CALIBRATION OF LIQUID-IN-GLASS THERMOMETERS

Thermometer Calibration Bath

- Calibrates thermometers, temperature controllers and other temperature instruments against a factory certified thermometer traceable to NIST standards
- Verifies accuracy of routine thermometers
- For temperatures between ambient to 200°C (–30°C with the use of circulated refrigerated coolant)
- Digital temperature control with temperature uniformity of ±0.02°C
- Built-in ice bath for performing ice point calibrations
- Meets the requirements of NBS Monograph 150

Constant temperature calibration bath for liquid-in-glass thermometers, dial thermometers, digital thermometers and other temperature measuring instruments. Consists of an oil bath with digital electronic control providing temperature uniformity of $\pm 0.02^{\circ}$ C in the range -30° C to $\pm 200^{\circ}$ C. Accessory Standard Thermometer is calibrated and certified traceable to NIST standards. Turntable rack inserts in bath to immerse six thermometers or temperature probes and the standard thermometer. Bath depth of 12" (30.5cm) accommodates all partial immersion thermometers and most 15" total immersion thermometers.

Features digital setpoint and display (°C/°F switchable) of bath temperature for maximum convenience, and overtemperature control to prevent accidental overheating. Built-in cooling coil permits circulation of tap water or refrigerated coolant to permit operation at sub-ambient temperatures or to facilitate rapid cool down for multi-point calibrations. Equipped with drains for oil bath and ice bath.

Dimensions: lxwxh,in.(cm) 28x24x21(71x61x53) Net Weight: 52¾ lbs (23.9kg) **Shipping Information**

Shipping Weight: 66 lbs (30kg) Dimensions: 8.2 Cu. ft.

Specifications

Temperature Range: -30°C to +200°C

For sub-ambient temperatures, refrigerated recirculating coolant

is required from an external source. Temperature Uniformity: ±0.02°C

Temperature Limit Control: -16.7°C (30°F) above setpoint and

204°C (400°F) maximum Heater Range: 0-750W Circulator: ½0 hp impeller

Working Depth: Oil Bath: 12" (30.5cm) Ice Bath: 10½" (26.7cm)

Electrical Requirements: **C** €

115V 60Hz 220-240V 50/60Hz

	Ordering Information	
Catalog No.		Order Qty
K26500	Thermometer Calibration Bath,	
	115V 60Hz	1
K26590	Thermometer Calibration Bath,	
	220-240V 50/60Hz	
	Accessories	
K26501	Standard Thermometer,	
	certified traceable to NIST Standards	1
	at 0, 20, 37, 56, 80, 100, 121, 140,	
	160, 180 and 200°C	
K26503	Thermometer Magnifier(10X)	1
K26502	Thermometer Carrying Case,	1
	holds K26501 Standard Thermometer	

PH / CONDUCTIVITY METERS

pH Meter

This bench-top pH meter is an ideal help in every laboratory for routine or R&D level measurement. This instrument measures pH, mV and has 40- point data memory storage. Instrument has two operating modes -

1. Standard mode

GLP mode: 40 data readings can be stored, printed and scanned on display.For GLP mode, additional entries of sample name and ID number can be stored.

The optional Data logging function enables the user to store 24 data points consisting of pH, temperature and time readings. For example, as required in kinetic study or in any chemical reaction. Time intervals from 1min. to 1Hr. in steps of 1min. are available. User entries of pH limit values make the data more defined and informative.

Conductivity Meter

Koehler offers the perfect choice of a bench top conductivity meter for measurements in the laboratory - whether routine or at the R & D level. The conductivity meter offers better operating comfort and measuring confidence in all areas of application. Due to a user selective temperature function, the instrument calculates the conductivity at the reference temperature $25 \pm 0.1\,^{\circ}\text{C}$ with a linear function.

Conductivity is an important factor in water analysis for quality of drinking water, direct ionic concentration measurement in pharmaceutical preparations, waste water treatment plants, pollution control in lakes & rivers, boiler feed water and oceanography to determine salinity and TDS.

Specifications

Temperature Range: 0 to 150°C
Temperature Resolution: 0.1°C
Temperature Accuracy: ± 0.2°C
Display: 20 x 2 line back-lit LCD

Keyboard: Aphanumeric splash water-proof polyester soft keys Output: 1 – Parallel Port for Printer, 1 – RS232C for PC Environmental Operating Temperature: Ambient to 45°C

Relative Humidity: 5 to 90% non-condensing

Electrical Requirements: ()

115V 60Hz 230V 50Hz

Dimensions wxdxh,in.(cm) 12x8.7x27.6 (30.5x22x70)

Net Weight: 4.85 lbs (2.2kg)

Catalog No. K90601 pH Meter, 115V 60Hz K90691 pH Meter, 230V 50Hz K90602 Conductivity Meter, 115V 60Hz K90692 Conductivity Meter, 230V 50Hz K90603 pH / Conductivity Meter, 115V 60Hz K90693 pH / Conductivity Meter, 230V 50Hz

AUTOMATIC TITRATION

Test Method

For determination of Total Acid Number (TAN), Total Base Number (TBN), Mercaptan Sulfur and Karl Fischer Water Content of petroleum products, lubricants and transformer insulating oils. Titration is the fundamental chemical analysis procedure whereby the concentration of a chemical substance in solution is determined by reacting it with a measured amount of another chemical. The Auto titrator performs this analysis using a motor driven dispenser, stirred reaction vessel and electrodes which sense the completion of reaction by measuring the potential difference between two electrodes. Automatic Titration increases accuracy, repeatability and reproducibility as well as minimizing errors in calculation and documentation.

Automatic Titrator

The Automatic Titrator is capable of performing a wide range of Titrations:

- · Acid-base or aqueous titration
- Redox titration
- · Complexometric titration or EDTA titration
- · Blank titration
- Silver Assay titrations
- Non-aqueous titration
- · Argentometric or Precipitation titration
- Voltametric / KF Titration
- · Back titration

The Automatic Titrator is provided with two-point auto calibration and standardization (zero offset). The instrument is capable of displaying pH and mV of the sample, with temperature compensation. The Automatic Titrator can accept a variety of electrodes to cater to various applications in different fields. The liquid path is comprised of Teflon tubing, a Teflon lined valve and gas tight burette with a Teflon plunger head. It creates a chemically inert system for any sensitive analysis. The instrument is supplied with high speed vortex stirrer with digital speed indication. This specially designed stirrer provides excellent homogenous mixing of samples. An optional magnetic stirrer is also available.

Ordering Information		
Catalog No. K90500 K90590	Automatic Potentiometric Titrator, 115V, 60Hz Automatic Potentiometric Titrator, 230V, 50Hz	
Accessories		
K90500-1	Karl Fischer Titrator Burette Assembly	
K90500-2	Filter Desiccant Dryer Tube	
K90500-3	Magnetic Stirrer with Holding Ring	
K90500-4	Magnetic Stirrer with Electrode Arm	
K90500-5	Vessel Heating / Cooling Accessory	
K90500-6	pH Checker	



Specifications

Conforms to the Specifications of: ASTM D664, D2896, D3227, D4739

Principle: Volume determination by equivalence point, end point or pH STAT.

Control: Microcontroller based mV range: ± 3200 mV.

Accuracy: ± 0.1 mV (± 0.0016 pH). Amplifier input impedance: > 10 ohms

Burette Resolution: 1/5000 for 5 ml, 1/10000 for 10 ml, 1/5000 for 25 ml.

Filling time: Less than 20 seconds

Keyboard: Alphanumeric splash waterproof polyester soft keys. Display: 40 \times 2 line back lighted liquid crystal display (LCD).

Titration Head: Manual stand with swiveling arm.

Stirrer System: Microcontroller based variable speed, high torque vortex stirrer with digital indication. (Magnetic Stirrer optional)

Sensors:

Electrodes for Potentiometric titration - (pH, Ion, Redox, Argentometric).
a) Any combination electrode. b) Differential Electrode System comprising sensing (Indicator) Electrode with BNC Connector and Reference Electrode with 4mm Banana Connector.

Electrode for KF/Voltametric titration with BNC/TNC Connectors.

Temperature sensor (PRT/PT100)

Calibration: 3-point Calibration with user entered buffer values

and standardization with 7 pH buffer.

End Point detection: a) Potentiometric b) Voltametric c) Thermometric and Photometric.

Cut-off criteria: a) Volume b) End point c) mV/pH.

Methods:

Titrations:

a) Acid base b) Nonaqueous c) Redox d) Preciptiation

e) Complexometric f) back titration

KF titration (Optional)

Results: a) Molarity b) % Assay(wt), c) % volume (ml) d) ppm e) mg/l f)mg/g g)g/l h) meq/l i) mol/kg j) TAN and TBN for oil samples.

Method Storage: 50 methods with parameters.

Titrant Molarity storage: 20 values Input/Output Peripheral Interface:

(a) Parallel Port: 1 - for printer

(b) Serial Port: 2 - for Balance & PC

Electrical Requirements: C €

115V, 60Hz 230V, 50Hz



HEAT OF COMBUSTION OF LIQUID HYDROCARBON FUELS BY BOMB CALORIMETER

Test Method

Heat of combustion is determined in this test method by burning a weighed sample in an oxygen bomb calorimeter under controlled conditions. The heat of combustion is computed from temperature observations before, during and after combustion with proper allowances for thermochemical and heat transfer corrections. Either isothermal or adiabatic calorimeter jackets can be used.

Automatic Calorimeter

The automatic calorimeter is the latest system for determining gross calorific values of liquids and solid fuels. A higher level of automation with extremely simple handling characterizes this device.

In addition to the Isoperibolic measurement procedure, a Dynamic (reduced-time) mode is also available for the user. Different working temperatures can be selected for both procedures based on the temperature of the connected water.

To provide a supply of cooling water, the calorimeter can be connected to a standard thermostat or an appropriate permanently installed water connection, with a connection valve. The unit is equipped with a very convenient operating panel through which operation of the device takes place. The graphical display with active back lighting displays the appropriate status messages. The temporal course of a measurement that has been started and all current parameters of the weighed in sample can be constantly monitored and are arranged to be clearly visible.

Connections for analysis scale, printer, sample rack for identifying and managing samples are already integrated into the basic device. The network connection and the special configuration for data exchange can be implemented at any time with LIMS.

In combination with special halogen-resistant decomposition vessels quantitative decompositions can be performed to determine halogen and sulfur content.

Dimensions lxwxh,in.(cm)

17½x17¾x19¾ (440x450x500) Net Weight: 66 lbs (30 kg)

Specifications

Conforms to the specifications of:

ASTM D240; D4809; D5865; D1989; D5468; E711; ISO 1928;

DIN 51900; BS1016

Measurement range: 40,000 J

Measuring mode: Isoperibolic 25°C; Isoperibolic 30°C;

Dynamic 25°C; Dynamic 30°C

Isoperibolic Measuring Time: Approximately 22 min Dynamic Measuring Time: Approximately 7 min

Oxygen Operating Pressure: 30 bar

Cooling Medium: Water via line, flow through quantity 60 + 10 liters / hour

Water Operating Pressure: 1 - 1.5 bar max.

Water Test Pressure: 10 bar

Interfaces: Serial (RS232); Parallel; Keyboard; Sample rack; External monitor

Ordering Information		
Catalog No. K88800 K88890	Automatic Calorimeter, 115V 60Hz Automatic Calorimeter, 220V 50Hz	
Accessories		
K88800-1 K88890-1 K88800-2	Cooling water supply unit, 115V 60Hz Cooling water supply unit, 220V 50Hz Pressure Gauge, Oxygen To reduce the pressure of the oxygen cylinder to 30 bar	
K88800-3 K88800-4	Standard Decomposition Vessel Decomposition Vessel, Halogen Resistant For quantitative decomposition determine halogen and sulfur content	
K88800-5	Connection valve Required for permanently installed water connection	

AUTOMATIC FILTER PLUGGING TENDENCY ANALYZER (FPT)

Test Method

Determines the Filter Plugging Tendency (FPT) of distillate fuel oils where the end use demands an exceptional degree of cleanliness. This test is applicable to fuels within the viscosity range of 1.50 to 6.00 mm2/s (cSt) at 40°C. The test is not applicable to fuels that are not clear and bright because water interferes with the measurement of filter plugging. Causes of poor filterability might include fuel degradation products, contaminants picked up during storage or transfer, or interaction of the fuel with the filter media. Any of these could correlate with orifice or filter system plugging, or both.

Automatic Filter Plugging Tendency Analyzer

- Integrated Cooling System equipped with a single stage gas motor compressor CFC free
- Measuring device complete with support for filter, Beakers, PT100 sensor Class A, level sensor, pressure gauge, tubes and joints.
- Pump 20 mL/min
- 6.4" TFT/LCD built-in touch screen panel PC for the managing of the analyzer by means of Lab-Link Software
- USB connection to an external printer or external PC
- Storage capacity for more than 60,000 analysis

Specifications

Conforms to the specifications of:

ASTM D2068; IP 387 Electrical Requirements: **€** 115V 60Hz 220-240V 50/60Hz



KLA-6 Automatic Filter Plugging Tendency Analyzer (FPT)

Ordering Information

Catalog No.

KLA-6 Automatic Filter Plugging Tendency Analyzer (FPT),

115V 60Hz

KLA-6 (220) Automatic Filter Plugging Tendency Analyzer (FPT),

220-240V 50/60Hz

Accessories

KLA-1820-8013 Glass Fibre Filters, pk of 100 **KLA-PT100-CAL** Calibration Box and Cables

KLA-DB-KIT Kit of Connectors and Cables for Cold range

OXIDATION STABILITY OF FOODS, OILS, FATS AND BIODIESEL FUELS

Test Method

For the determination of the oxidation stability of samples (solid, semisolid, or liquid), in order to determine product quality and obtain value added information related to the fat oxidation processed in samples of foods, oils, fats and Biodiesel Fuels.

Oxidation Test Reactor

The Oxidation Test Reactor is a versatile instrument suitable for a wide range of oxidation stability and shelf-life applications including:

- Prediction of the oxidation stability during shelf-life studies, by analyzing the product at defined time intervals and building an experimental curve
- · Evaluation of the adequacy of storage conditions
- · Evaluation of an optimal packaging solution
- Comparison of the oxidation stability of different formulas for food preparations
- Evaluation of the oxidative stability of vegetable oils of different botanical origin
- · Evaluation of the effectiveness of antioxidants
- Information on product oxidation when the oxidation flex is not visible, especially for products with a low fat content (4-5%). In this case, product oxidation can be achieved by combining the Oxidation Test Reactor with the gas chromatographic technique.

The Oxidation Test Reactor is a complete solution, controlled entirely by the Windows®-based oxidation software capable of providing high added value information concerning fat oxidation processes in foods, oils, fats and biodiesel fuels.

The Oxidation Test Reactor works directly on the whole sample without the need for preliminary fat separation, and is suitable for the determination of the quality and the state of preservation of the sample.

An extremely simple and intuitive instrument equipped with two separate titanium chambers in order to analyze the same sample in duplicate or different samples at the same time, under the same conditions.

The stability of the sample is determined by accelerating the oxidation process using high temperatures (from Ambient to 110°C) and a pre-determined oxygen pressure. Oxygen is consumed during fat oxidation and it is this decrease in oxygen pressure that enables us to obtain useful information concerning the sample.

The intuitive software controls the entire process in a user friendly way and the operator can record data in a database, compare tests, export the data to an Excel file, filter and order the data quickly and easily.



Specifications

Based on the Specifications of: ASTM D942: IP 142

Temperature Range: Ambient to 110°C Number of Oxidation Chambers: 2

Chamber Capacity: 100mL Pressure Range: 0 – 8 bar

Interface: USB

Overpressure: Safety Valve

Out of Range Temperature: Visual Alarm

Damaged Probe: Visual Alarm Electrical Requirements: *← €* 220-240VAC, 50/60Hz

Included Accessories

Oxidation Software USB Cable Sample Holder (6) Spacer (4)

Dimensions wxdxh,in.(cm) 14.6 x 19.4 x 7.6 (36.5x48.5x19) Net Weight: 36.3 lb (16.5 kg)

Ordering Information Catalog No. K83100 Oxidation Test Reactor, 220-240V 50/60Hz



ADDITIONAL ACCESSORIES

Additional equipment, materials and/or reagents are required to perform some Traces of Volatile Chlorides in of the test procedures in the preceding pages. Please refer to the applicable test method for further information, or contact Koehler for assistance. ASTM D2384 **Aniline Point and Mixed Aniline Point of** Mercuric Thiocvanate Nitrogen Petroleum Products and Hydrocarbon SolventsPages 42-43 Potassium Nitrate Nitric Acid ASTM D611; IP 2, ISO 2977; DIN 51775; FTM 791-3601 Saturated Calomel Electrolyte Iron Wire Mercury-Calomel Mixture Hydrogen Pipets, 10mL and 5mL Silver Nitrate Hydrogen Peroxide Laboratory Balance Bromthymol Blue Indicator Gelatin Oven Sodium Carbonate Acetone **Rubber Suction Bulb** Hydrochloric Acid **Titration Equipment** Safety Goggles Perchloric Acid Oxygen Plastic Gloves Agar Powder Vacuum Source Aniline Calcium Sulfate or Sodium Sulfate, anhydrous Ramsbottom Carbon Residue n-Heptane Air Supply (for Automatic Aniline Apparatus) ASTM D524; IP 14; ISO 4262; FTM 791-5002 Saybolt Color of Petroleum ProductsPages 44, 46-47 Desiccator ASTM D156; DIN 51411; FTM 791-101 Strainer (100-mesh) Analytical Balance Acetone or other Solvent Calcium Chloride Soap Syringe Qualitative Filter Papers Distilled Water Sediment in Crude Oils and Fuel Oils by the Extraction Method......Page 61 **ASTM Color of Petroleum Products** (ASTM Color Scale)......Pages 45-46 ASTM D473; IP 53; ISO 3735; DIN 51789; FTM 791-3002 ASTM D1500; IP 196; ISO 2049; FTM 791-102 Desiccator Toluene Solvent Kerosene (for dark samples) Analytical Balance Distilled Water **Rust Protection by Metal Preservatives Distillation of Petroleum Products** in the Humidity Cabinet......Page 65 at Reduced PressuresPages 53-54 ASTM D1748; FTM 791-5310 ASTM D1160 Silica Sand Toluene Nitrogen Petroleum Naphtha Cyclohexane Balance Precipitation Naphtha n-Tetradecane n-Hexadecane Methyl Alcohol 1L Beaker Calcium Chloride Air Supply **Boiling Chips** Silicone Fluids Water Supply **Sulfur in Liquefied Petroleum Gases** (Oxy-Hydrogen Burner)......Page 58 Freezing Point of Aqueous Engine Coolant SolutionPage 68 **ASTM D1177** ASTM D2784 Glass Wool Oxygen Hydrogen Solid Carbon Dioxide Nitrogen Sulfuric Acid Liquid Nitrogen Isopropanol Acetone Hydrogen Peroxide Glycerin Methylene Blue Vacuum Source Alcohol Distilled Water Thorin Carbon Dioxide Perchloric Acid Barium Chloride Dihydrate Spectrophotometer Denatured Ethyl Alcohol Sodium Hydroxide Hydrochloric Acid Barium Perchlorate Low Sulfur Acetone

Fleisher's Methyl Purple Indicator

Safety Shield