

Get Smart with Cisco Smart Accounts

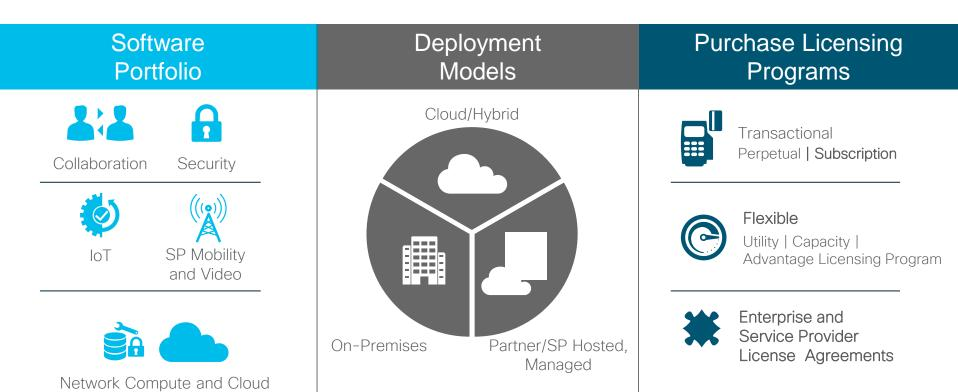
Joao Seixas September 22th, 2020

Agenda




- ✓ Overview About Cisco Smart Accounts and Smart Licensing
- ✓ Demonstration
- ✓ Q&A
- ✓ Where to get more info

Cisco Software Framework Simplicity, Flexibility, Value

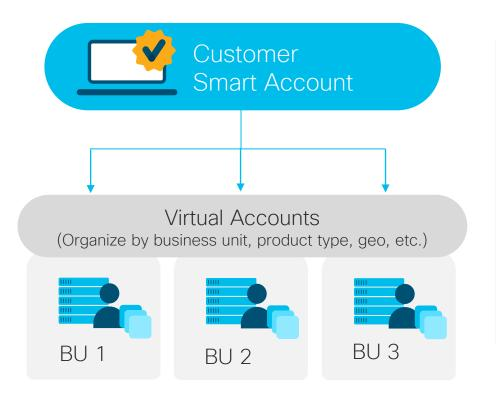


Accessing Smart License starts with Smart Accounts



Smart Accounts are Foundational to Smart Licensing

How should I set up my Smart Account? Organize your account - Users, Virtual Accounts, other settings



Organize your licenses the way you want with Virtual Accounts

Virtual Accounts can be set up by business unit, product, geography or other destination - you decide what works best for your organization.

The result: Better utilization and more efficient planning.

Cisco Software Licensing

Traditional Licensing (PAK)



Physical / Electronic delivery Customers get confused



PAK Registration
Manually register each device.



Device-Specific Licenses are specific to only one device.



Locked Use only what you paid for.



Limited View
Customers do not know what they own.

Smart Licensing (SL)



Digital Fulfillment
Automatic license provisioning



Easy Registration
No PAKs. Easy activation. Ready to use.



Company-Specific Flexible licensing. Use across devices.

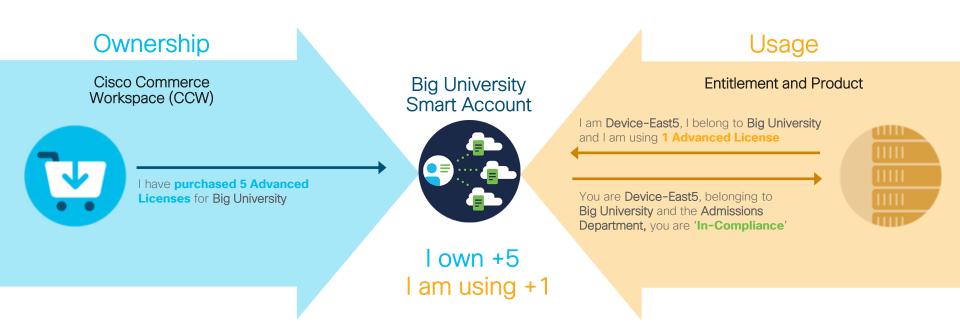


Unlocked Add users and licenses as needed.



Complete View Software, services, and devices in easy-to-use portal.

How Does Smart Licensing Work with Smart Accounts?



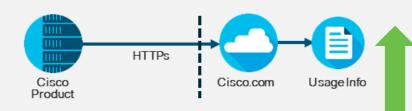
Deploying Smart License Enabled Products

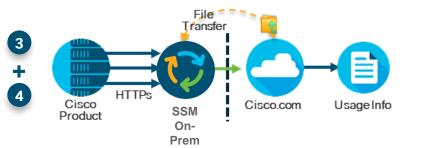
Access To Cisco

Cisco product sends usage information directly over the

internet or through a HTTP Proxy Server. No additional

components are needed.





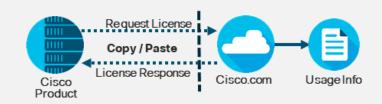
Access Through An On-Premise License Management

Cisco products send usage information to **Smart Software Manager locally installed**. Periodically, exchange information **automatically** in connected environments or **manually** in

disconnected environments.

No Access – License Reservation

Use copy/paste information between product and Cisco.com to manually check in and out Licenses. Functionally equivalent to current node locking, but with Smart License tracking.



Smart License Transformation & FAQ



My Cisco Entitlements

http://www.cisco.com/go/mce



Complete visibility In real time On one platform



Plan, track, and control usages to maximize ROI



Manage user roles and access to protect your investments

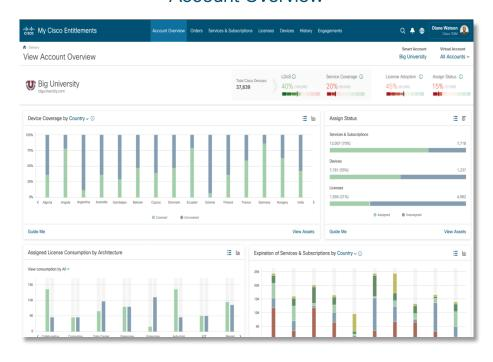


See cross-portfolio licenses, devices and metrics live

My Cisco Entitlements (MCE)



Account Overview



Learn how to work in MCE

Learn how to <u>navigate</u> MCE by watching a video

Understand MCE user roles

You can learn how to <u>edit</u> Virtual Account assignments See <u>how</u> to open a support case

Examples of what you can do


Order software upgrades from the 'Licenses' tab

Assign Virtual Accounts from 'Services and Subscriptions'

Perform eDelivery/Orders functions such as: <u>access orders</u>, <u>manage orders</u>, <u>send OBA</u>, and <u>download digital assets</u> from the 'Orders' tab

Questions






Demo



- ✓ Create Virtual Accounts
- ✓ Add users
- √ Registration Token
- ✓ View Smart License usage
- ✓ Transfer licenses
- **✓** Run reports

Questions





Smart Account and Licensing Support Contacts



Hardware Support

https://www.cisco.com/c/en/us/support/web/tsd-cisco-worldwide-contacts.html



Licensing Support

Open a support case via Support Case Manager (SCM) https://www.cisco.com/go/scm. Click here to learn more!



Smart Licensing Training & Documents

Access <u>live training here</u>

Access a <u>comprehensive list of training documents here</u>
Access additional training documents here



My Cisco Entitlements

See your licenses, devices and metrics in one place http://www.cisco.com/go/mce

cisco