Global Scenario, market potential & Business opportunities in Essential oil, Fragrance & Flavour

S.V.Shukla

Fragrance & Flavour Development Centre, Kannauj (UP)





Trade in Medicinal & Aromatic Plants

- Mostly Dried form (95-100%)
- Small & Medium Size Industry
- Cross Trading between Companies
- Original Source not Known

Essential Oils

Major Producers

Brazil

China

Egypt

India

Mexico

Guatemala

Indonesia

Consumers

United States of America

Western Europe

Japan



Largest Global Market Places

- **China**
- France
- Germany
- **Italy**
- **Japan**
- Spain
- United Kingdom
- United States of America



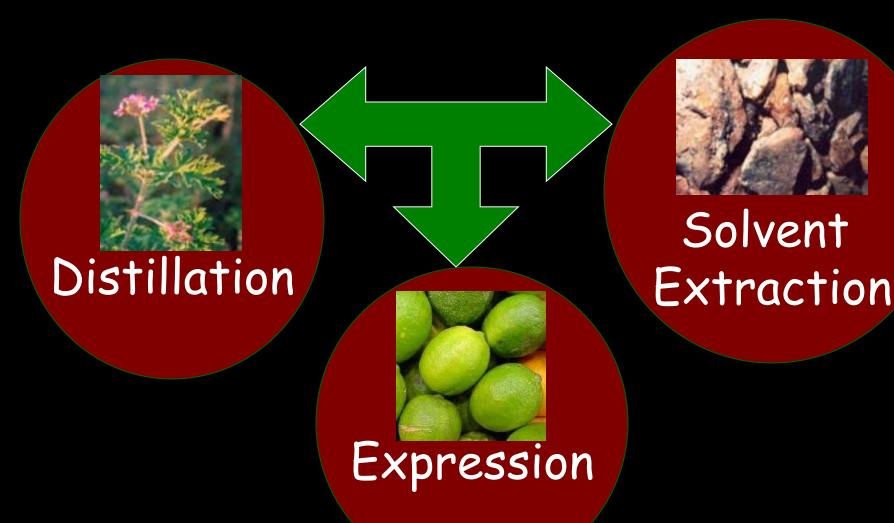
Global Essential Oils: An Overview

- *Nearly 300*
- Only 50% is Cultivated
- Rest from by-products of a primary industry or are harvested from natural wild plants
- Total Production: 1,20,000 Tons
- Rs. 16000 Crores or 4 billion US dollars.

Out of these

•110 essential oil comprises of 95% of global consumption in fragrance & flavour industry.

Modes of Obtaining Natural Aroma Extract



Types of Distillation of Essential Oils



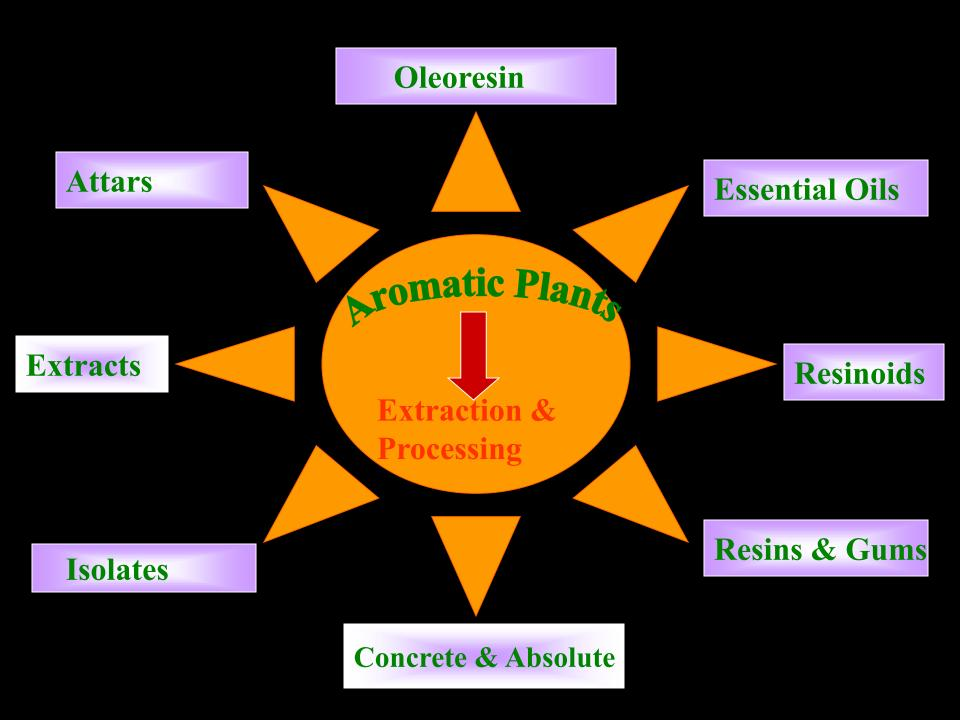
Hydro
Distillation
(Flowers)



Hydro-Steam
Distillation
(Herbs)



Steam
Distillation
(Woods)



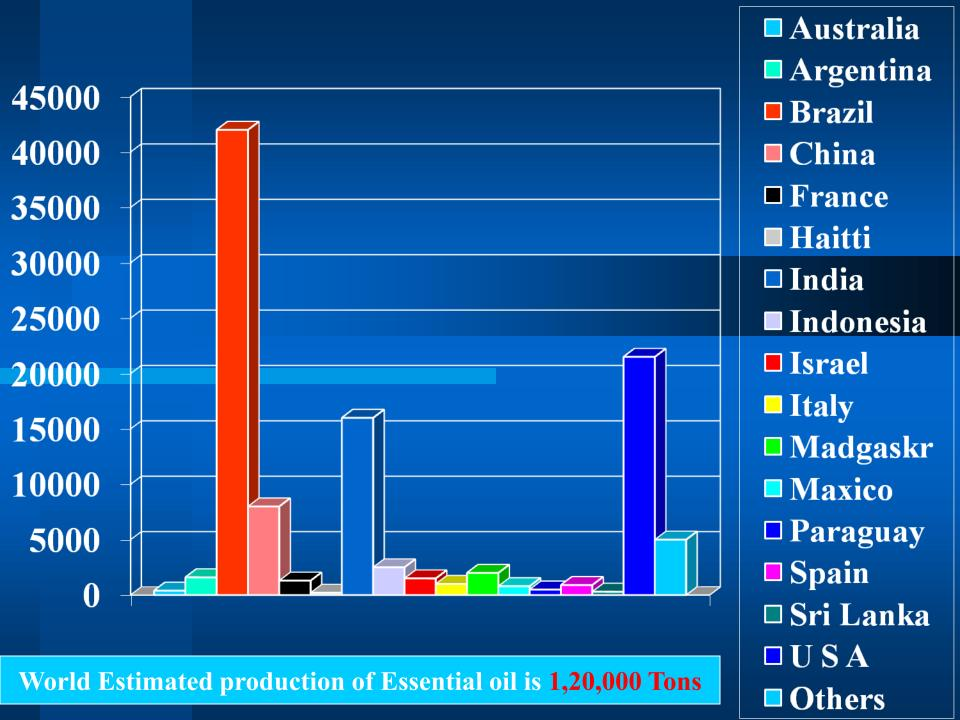
World Trade in Essential Oils

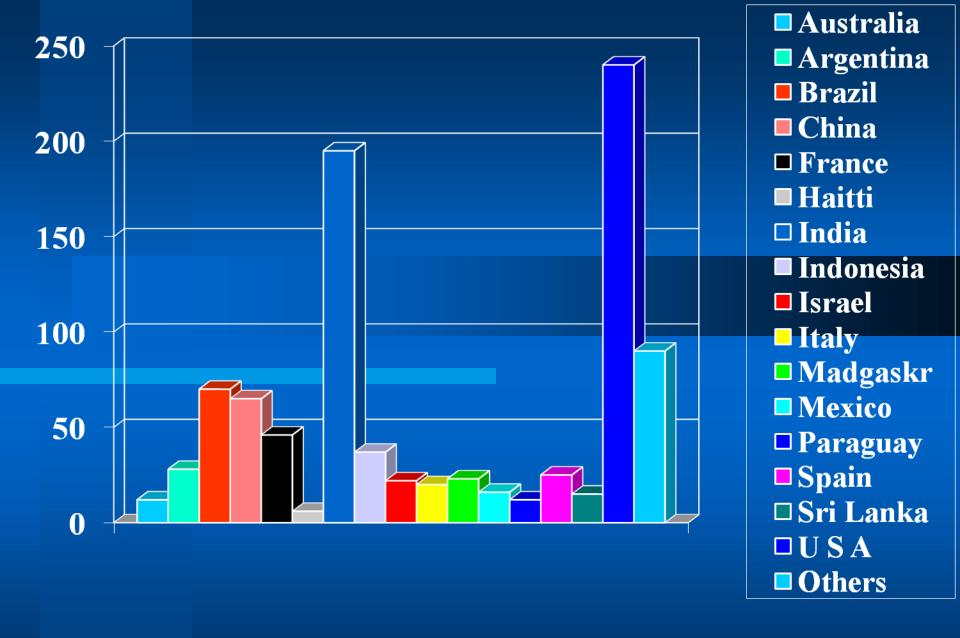
Major oils

Large Quantity
Low Price
10 Oils
80% Trade

Minor oils


Small Quantity
High Price
150 Oils
20% Trade





World Estimated production of Essential oil is 4 Billion US \$

India in Global Scenario of Essential Oils



India – Major Exporter of

- Spice Oleoresins
- Mentha arvensis (Menthol mint)
- Floral Absolutes



India – Exports

- Medicinal & Aromatic Plants
- Processed Plant Drugs

To

75%

France

Germany

Japan

United Kingdom

United States

Switzerland

25%

Pakistan

Spain

Bangladesh

Major Essential Oil Produced in India

- Ajowan
- **■** Angelica
- **■** Artemisia
- Caraway
- **■** Celeryseed
- Cinnamon Bark
- **Citronella**
- Coriander

- **Cornmint**
- **-Cumin**
- **Frankincense**
- **Ginger**
- **■Lemongrass**
- **■Patchouli**
- Rose
- **Sandalwood**



Status of Major Essential Oil for Consumption in Fragrance & Flavour Industry

	in Fragrance & Fravour maustry						
S.	Name of oil	Annual global	Country of Origin				
	I tulifie of on		Country of Origin				
N		consumption					
0		(tons)					

Cornmint Oil

Spearmint Oil

Peppermint Oil

Cedarwood Oil

Cedarwood Oil

Citronella Oil

Texas

China

3.

4.

5.

6.

16000

1500

4000

2900

800

3000

	Name of oil	Annual global	Country of Origin
N	7,001110 07 07	consumption	
		(tons)	
1	Orongo oil	20000	Drozil IICA Spain Igrae

	Name of oil	Annual global	Count	ry of O	rigin	
N		consumption				
		(tons)				
1.	Orange oil	30000	Brazil,	USA,	Spain,	Israel,

Mediterranean countries

China, USA, Mexico, Central

Taiwan, South & Central America

China, India,

Java,

India, China, Brazil.

USA, India, China

USA

America.

Srilanka,

8.	Lemon-Oil	5000	USA, Italy, Argentina, Spain, Brazil.
9	Eucalyptus Oil	5000	Chinam Spain, Portugal, Brazil, Australia, South Africa.
10	Coriander Oil	700	Russia, Ukraine, Egypt.
11.	Litsea cubeba and Lemongrass oils	2200	China, India, West Indies, Central America, Africa.
12	Clove Oil	2200	Indonesia, Madagascar, Tanzania, Malayasia, Srilanka
13.	Sassafras Oil	1500	Brazil
14	Sassafras Oil	800	China.
15.	Patchouli Oil	900	Indonesia, India.
16.	Cedarleaf Oil-Thuja Oil	140	USA, Canada.
17.	Lime	1600	West India, Mexico, Iran, Brazil, USA

18	Camphor Oil	800	China, Taiwan, Japan.
19	Rosemary	300	Spain, Tunisia, Morocco
20	Star anise Oil	400	China, Vietnam
21	Anise Seed Oil	110	Eastern Europe
22	Mandarin & Tangerine Oils	300	Italy, Brazil, Spain, Argentina, USA
23	Vetiver Oil	260	Indonesia, Haiti, Reunion, India, China.
24.	Lavender Oil	420	France, Bulgaria, Tasmania, China, Maldeva.
25	Lavandin Oil	1200	France
26	Spike lavender oil	100	Spain
27	Petitgrain Oil	250	France, Italy, spain, North Africa.
28	Geranium Oil	600	China, Reunion, Madagascar, Egypt, India
29	Chinese cinnamon-Cassia	180	China.

30	Nutme	g Oil	180	Indonesia, India, West India.
31	Grapef	ruit Oil	250	USa, Argentina, Israel
32	Dill se	ed, Weed Oil	140	India
33	Fennel	Oil	120	China, Egypt, Greece.
34	Berga	mot Oil	120	Italy, Brazil, Spain, Ivory coast.
35.	. Tea tre	e Oil	250	Australia, Africa
36.	. Ginger	Oil	120	India, Malayasia, Taiwan, Australia, Fiji.
37.	. Clary Oil	sage & Sage	50	Russia, USA, Spain, France
38.	. Piment	to Oil	50	Jamaica
39	Thyme	Oil	50	Spain, France, Morocco, Algeria
40	Marjor	am Oil	50	Spain, Europe

40	Marjoram Oil	50	Spain, Europe
41	Basil Oil	50	Reunion, Comores, Madagascar, France Egypt, India
42	Juniper berry oil	50	Croatia, Nepal, Europe, USA
43	Celery Oil	50	France, India, Hollan, Hungary, China.
44	Palm rosa Oil	60	India, Seychelles, Pakistan, Comoro islands.
45	Rosewood Oil	100	Brazil
46	Sandalwood Oil	100	India, Austrialia, Indonesia
47	Srilanka cinnamon Oil	-	Srilanka, India , Seychelles, Madagaskar, Comoro islands
48	Cardamom Oil	1	India, Gutemala.
49	Guiac wood Oil	60	Paraguay, Argentina.
50	Gurjun balsam oil	1	South and East Asia
51	Labdanum Oil	50	Spain, Mediterranean countries

52	Laurel leaf Oil	_	Mediterranean countries
53	Ylang Ylang Oil	100	Java, Comoro islands, Madagaskar
54	Chamomile Oil	50	Eastern Europe, Egypt, Italy, France, Morocco.
55	Aromoise Oil	15	Morocco, Germany, Hungary, India, China, Japan, France.
56	Tagetes Oil	-	Zimbabwe, South Africa, India
57	Tarragon Oil	10	France, Italy.
58	Galbanum Oil	10	Iran.
59	Worm wood oil	15	Italy
60	Davana Oil	3	India.
61	Caraway Oil	10	Asia, Europe, North Africa, USA
62	Cumin Oil	10	India, Egypt, Iran.
63	Ajwon Oil	-	India.

64	Bay Oil	20	West Indies, Dominica, South America
65	Valerian Oil	1	China, India
66	Tonka bean absolute		Venezuela, South America
67	Cade Oil	15	Portugal, Yugoslavia
68	Copaiba balsam oil	1	Amazon basin
69	Cypress Oil	1	France, Algeria.
70	Violet leaf absolute	1	France
71	Black currant absolute	-	Tasmania
72	Garlic Oil	_	China, Mexico, Egypt
73	Mimosa absolute	1	France, Morocco
74	Orris root Oil	5	Italy, Morocco
75	Hyssop Oil	1	Bulgaria, Europe
76	Perilla Oil	-	Japan.

77	Savory Oil	-	Hungary, France, Yugoslavia, Germany
78	Catnip Oil	-	USA
79	Mellisa Oil	_	Bulgaria
80	Pennoroyal Oil	15	Europe
81	Muhuhu Oil	5	Kenya, Uganda
82	Yarrow Oil	-	Germany Hungary France and Yugoslavia
83	Calamus Oil	10	Europe, India
84	Cajeput Oil	50	Australia, Vietnam
85	Neroli Oil	3	Tunisia
86	Rose Oil	20	Bulgaria, Turkey, Morocco, France
87	Cassie absolute	-	Lebanon, Morocco, Egypt and France

88	Carrot Seed Oil	ı	France, Hungary, Nederlands
89	Parsley Seed and Herb Oils	-	USA, Germany, France, Holland, Hungary, Egypt
90	Angelica root and seed oils	1	Europe
91	Lovage root, seed, herb oils	-	Belgium, Czechoslovakia, France, Germany, Holland, Hungary, Yugoslavia.
92	Celery herb oil	-	India, China, Netherlands, USA, Hungary
93	Agarwood Oil	-	India, Vietnam, Japan, Cambodia, Thailand.
94	Boronia Oil	1	Australia
95	Jatamansi Oil	1	India
96	Buchu Oil	1	South Africa
97	Jasmine absolute	15	China, India, Egypt, Morocco
98	Tube rose absolute	-	India, Egypt, France

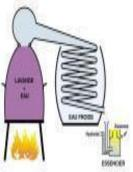
99	Champaka Oil	1	India
100	Amyris Oil	-	Caribbean countries, Mexico
101	Cypress Oil	1	France Algeria
102	Carnation Oil	1	France, Italy, Egypt, Kenya.
103	Cubeb Oil	ı	Srilanka, Sunda islands
104	Elemi Oil	ı	Philippines
105	Nagarmotha Oil	ı	India, Nepal
106	Costus root oil	ı	India, Syria, Persia
107	Cistus Oil	ı	Greek islands.
108	Cedar wood Oil	1	Central and South America
109	Cabreuva Oil	10	Brazil, Paraguay, Chile, Argentina
110	Ambrette Seed Oil	1	India

World's 20 Top Most Utilized Essential Oils

- Orange
- Cornmint
- **■** EucalyptusCineole-type
- Citronella
- Peppermint
- Lemon
- Eucalyptus citronella type. Grapefruit
- Clove leaf
- Cedarwood (US)
- Litsea cubeba

- **■**Spearmint
- **■**Cedarwood (Chinese)
- **■**Lavandin
- ■Sassafras(Chinese)
- **■**Camphor
- **■**Coriander
- **■Patchouli**
- ■Sassafras(Brazil)
- **■Lime distilled(Brazil)**











Has Created Scents

Man has Manufactured Perfume

Perfume

Scent + Man

AROMATIC PLANTS



ROOTS Vetiver, Angelica, Orris



WOODS Sandalwood, Rosewood, Cedarwood



RHIZOME Ginger, Nagarmotha,



BARK Cinnamon, Cassia



FLOWER Lavender, Rose, Jasmine etc.



SEEDS Celery seed, Anise, Fennel, Nutmeg

AROMATIC PLANTS



LEAVES & FLOWERS Mint, Patchouli, Geranium etc.



LEAVES & STEM

Cinnamon, Patchouli, Petitgrain, Geranium etc.




GUMS/EXUDATIONS

Benzoin, Labdanum, Myrrh, Styrax



FRUITS

Lemon, Bergamot, Orange etc.



Modes of Utilisation of

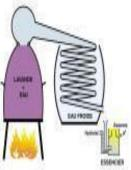
AROMATIC

PLANTS

Extracts

After extraction









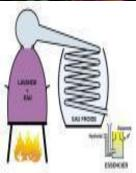
Utilisation of Rose



Rose absolute/Rose oil



Utilisation of Natural Fragrant raw material in fragrance/flavour formulation



~10%



Quantitatively Not Significant









Food
Products
Salad
Gulkand
Jam/Cooking

Aromatic Plants as such





Cosmetics

Facepack

Hair/Body colour



Respect/Love
Garland
Bouquet
Valentine Day

Aromatic Plants as such

Miscellaneous Rope,hat, cooler



Ornamental
Garland Bouquet Decoration

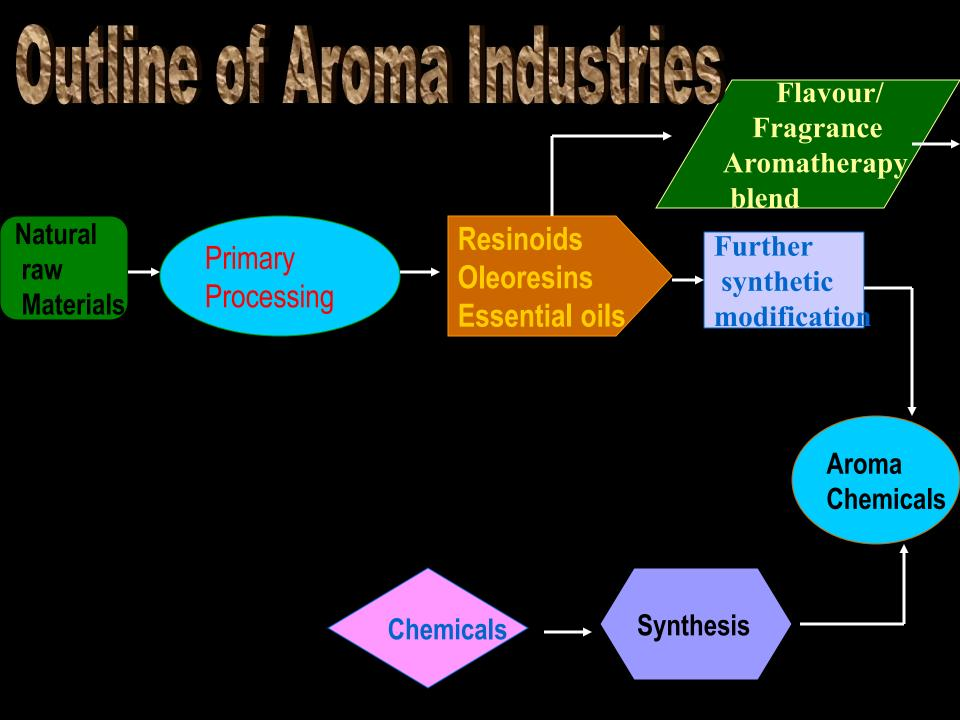




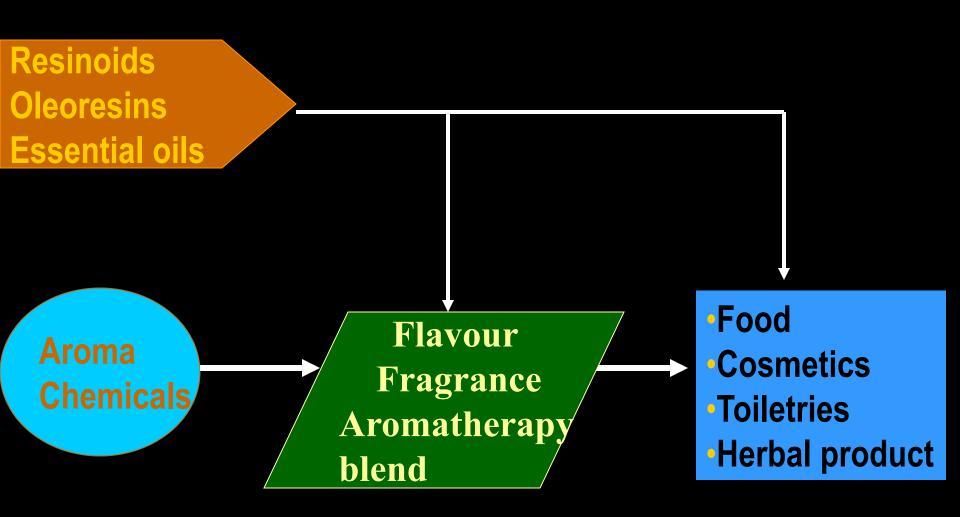


Utilization of Aromatic Plant after extraction





Outline of Aroma Industries



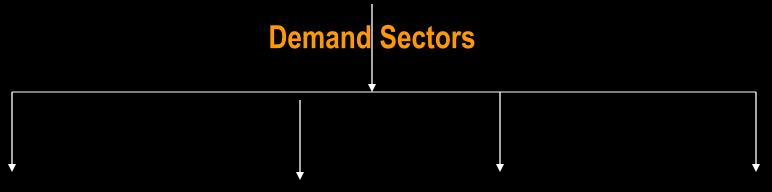
Reasons for Increasing Demand of Essential Oils, Fragrance & Flavour

- **Fashion**
- Lust to remain youthful
- ■Back to nature movement
- ■Increasing popularity of Aromatherapy
- ■Increase in number of social institution
- Awareness about cleanliness
- ■Increased consumption of Beverages
- ■Demand for spicy food

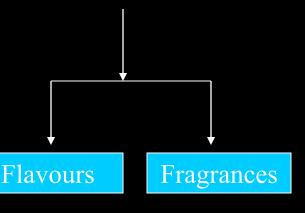


World Trade in Essential Oils, aroma Chemicals, Fragrance & Flavour

Item	% of Value Chain	US \$ Billion
Aroma Chemicals	12	1.8
Essential Oils & Natural Extracts	12	1.8
Flavour	41	6.2
Fragrance	35	5.3
Total	100	15.5



Isolates & Aroma Chemicals



Flavours

- Toothpaste
- Soft Drink
- •Biscuit
- •Ice-cream
- Medicine

Fragrances

- •Soap
- •Cream
- Perfume
- •Hair Oil
- •Agarbatti
- •Talcum Powder
- •Room Freshener •Burn

Pharmaceuticals (Aromatherapy)

- •Cough
- •Cold
- •Headache
- •Skin care
- •Hair care

Global Fragrance & Flavour Market

21 billion US \$

40% is with following

1.International flavour & fragrance 2.Symrise

3. Firemenich

4. Quest International 5. Givaudan

Indian Fragrance & Flavour Market

225 Million US \$

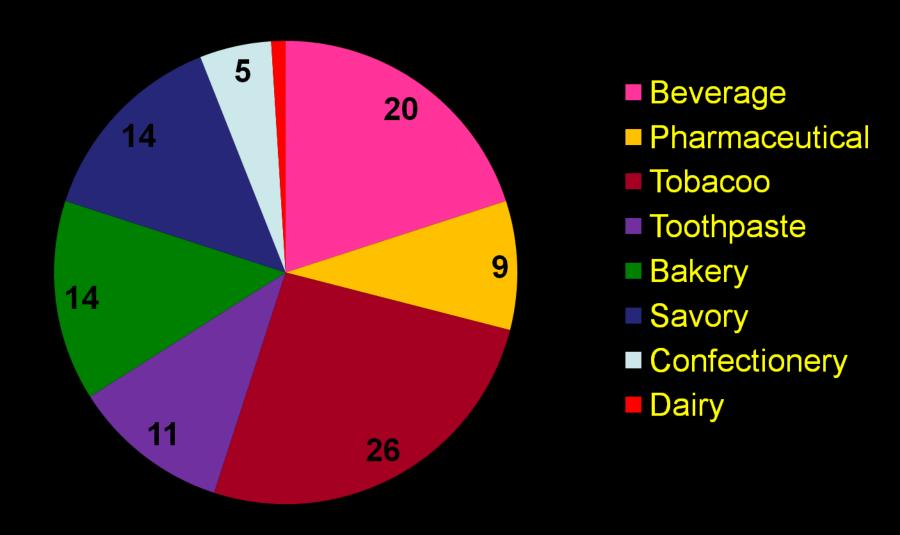
```
75% market is with
```

1.International flavour & fragrance
2.Symrise
3.Firemenich

4. Quest International 5. Givaudan

45 % Flavour 55 % Fragrance

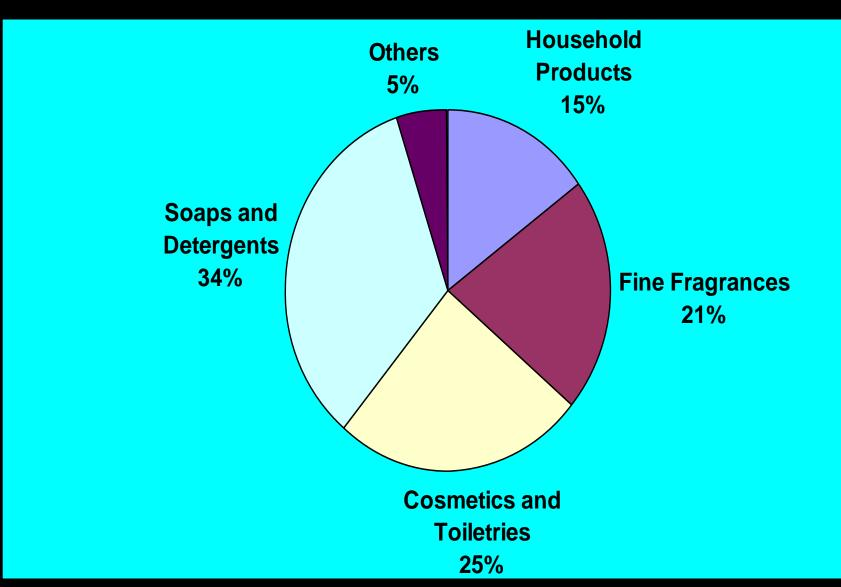
Indian Flavour Market Break Up Sales Wise



Indian Fragrance Market Break Up Sales Wise



FRAGRANCES END-USE MARKET



FLAVOURS END-USE MARKET

