Grade 2 Remote Learning Pack

Term 3 Week 9

me :
me :

Grade: 2____

Remote Learning

To begin Term 3, 2020, all students will be learning remotely. Grade 2 students are able to contact their teacher through ClassDojo or by email (listed below).

The work program for each week can be found on the school website, on ClassDojo and also in this take home pack.

It is recommended that each day consists of:

- 45-60 minutes of literacy activities (reading, spelling and writing)
- 30-45 minutes of numeracy activities
- 30-45 minutes Additional learning areas, play-based learning and physical activity

Contact Emails:

2JK	Miss Jess Kerlin	Jessica.Kerlin@hestalbanssth.catholic.edu.au
2JM	Miss Julie Murnane	Julie.Murnane@hestalbanssth.catholic.edu.au
2TT	Miss Thy Tran	Thy.Tran@hestalbanssth.catholic.edu.au
2VF	Ms Vivian Faraj	Vivian.Faraj@hestalbanssth.catholic.edu.au

Spelling Words for Week 9

	Group 1	Group 2	Group 3	Group 4
Wk 9	1. Thumb 2. With 3. Thank 4. Thin 5. Thick 6. Thorn 7. Three 8. Maths 9. Birth 10.Teeth	 Bed Bedding Bedroom Red Shed Shedding Fed Ten Sent Wet 	 Wetting Wettest Exception Best West Fret Fretting Fretted Pet Fled 	 Fresh Fresher Freshest Freshness Stretch Stretcher Mention Centre Flexible Stretchable

Remember if you are looking for more work to do, you can use StudyLadder.

Monday 7th September, 2020

Reading: Poetry

Let's revisit *Couplets:* a pair of lines in a verse that rhyme and have the same meter, or rhythm. Lines have the same number of syllables. We often find couplets in nursery rhymes.

Practise counting syllables in a line:

My name is tree ((4 syllables)
Look at us three	(4 syllables)

Fly-ing high in the sky (5 syllables) I will play I spy (5 syllables)

I will not eat them in a house (8) I do not like them with a mouse I do not like them here or there I do not like them ANY-WHERE

Task: Read the poems and find the rhyming pairs.

A Little Seed

A little seed for me to sow

A little soil to make it grow

A little hole, a little pat,

A little wish, and that is that,

A little sun, a little shower.

A little while -

'i know it is wet and the sun is not sunny. but we can have lots of good fun that is funny!'

And then, a flower!


Make a list of the Rhyming pairs Eg. sow and grow

How many syllables in each line?



Make a list of the Rhyming pairs Eq. bump and jump

How many syllables in each line?



Make a list of the Rhyming pairs.

How many syllables in each line?

Then print it oເ	ıt, take a screen	shot or write	it out belo)W.	, ,	
•						
3						
:						
<u> </u>						

Experiment with this poem generator website: https://www.poem-generator.org.uk/rhyming-couplets/



Reminder: A couplet is a two line poem that rhymes and each line has the same number of syllables.

How to write a couplet

- 1. First, choose a topic and come up with the first line of your poem.
- 2. Next, list some words that rhyme with the last word in your first line.
- 3. Then, write the second line of your couplet. Make sure to use one of the rhyming words from your list so that both line endings rhyme.
- 4. Finally, count the number of syllables (use your fingers or clap your hands) to make sure that it has the same meter as the first line. If you like, make an illustration for your couplet.

Task 1: Watch this video about rhyming https://www.youtube.com/watch?v=RVophT8naUM

	in tracer and trace about my many accessors water tracer.	
Task	2: Write 3 words that rhyme with	
1.	Red:	
2.	Sight:	
	Everyday:	
	Sky:	—
	The pretty fish is red	ipiei
2.	My eyes saw a beautiful sight	
3.	I use my pencil everyday	
4.	The rainbow stretches through the sky	

EARLY FINISHERS: Now write your own Couplet poem with at least 4 lines. Don't forget to send it to your teacher.



Write your spelling words 3 times.

You can write it on paper and photograph it, OR you can type it into a word doc or on Class Dojo.


Write the words in your best	Write the words in	Write the words using different
handwriting,	<i>fancy</i> writing	colours - that is rainbow writing.

Maths

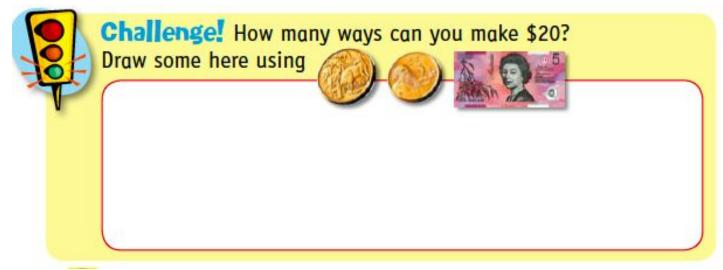
Focus of the Week - We are learning to count and order money in order of its value. *Warm Up*

Work out and count by 5s. https://www.youtube.com/watch?v=amxVL9KUmq8
Dancing 2s https://www.youtube.com/watch?v=OCxvNtrcDIs

Write the value of these notes and coins. Don't forget to write dollars (\$) or cents (c).




Now do this challenge: show \$20.00 as many ways as you can.



Counting and Ordering Notes (A)

1) How much is the total of each of the collections of notes?










- Order these amounts of money from smallest to largest.
 - a) \$10, \$20, \$100, \$5, \$50
 - b) \$20, \$5, \$2, \$10, \$30
 - c) \$10, \$3, \$15, \$12, \$20

How many of each coin would you need to make \$1?



How much money is in this collection?



Religion: God's creation

Sing: Follow the link and sing along with the "God Created you and Me" song https://www.youtube.com/watch?v=OFY8LPXBtM8

Watch the creation story again: https://www.youtube.com/watch?v=teu7BCZTgDs					
Write and draw: 'Wha	at do you lov	e about Goo	l's creation?	,	

Tuesday 8th September, 2020

Reading: Poetry

Today we revisit *acrostic poems*. These are **poems** where certain letters in each line spell out a word or phrase. *Acrostic poems* don't have to rhyme.

The purpose of an acrostic poem is to describe a particular topic.



The best way to create an acrostic poem is to think of the topic and then brainstorm as many words to describe it. You can then use these words to create an *acrostic poem*.

Here is a poem I created using the website www.readwritethink.org/files/resources/interactives/acrostic/

STEP 1: BRAINSTORM



STEP 2: Use the words from the brainstorm to make the acrostic poem using the letters from our topic word

poem. Your po	you brainstormed to help write your acro eem should be about the topic word and e ould begin with a letter from the word.	
	Garden	beautiful
G reen gras	s everywhere	birds
	lace to have fun	green
فتستناك		— fun
R elaxing p	lace to be	relaxing
D angerous	insects might be around	no worries
E ndless bi	rds chirping	dangerous insects
N ice and p		blissful
A		

The Final Product!

acrostic poems

DV: 2VF

G	reen grass everywhere	
A	mazing place to have fun	
R	elaxing place to be	
D	angerous insects might be around	
E	ndless birds chirping	<u> </u>
N	ice and peaceful	

Remember you can use this website to help you create your poem: www.readwritethink.org/files/resources/interactives/acrostic/



Today we are writing another **Acrostic Poem**. This time, it will be about your favourite season or animal or character.

Look at the example I have given you. My favourite season is SUMMER. You need to write your chosen subject going down and then write adjectives (what like) or nouns that describe it, using the letters in the word.

Example:

TASK: Write your own ACROSTIC POEM. You could write it about your favourite season OR character OR animal.

Brainstorm a list of words about your chosen topic:	Write your Acrostic Poem here.
	A creation a construction of the contract of t

EARLY FINISHERS: Create a new Acrostic poem, write sentences/phrases about your favourite season or character or animal for each letter in the name.



- 1. Pick five (5) of your spelling words.
- 2. Look up your 5 words in a dictionary (online or book/hardcopy) and **write the meaning** of each word in <u>your workbook</u>, on <u>a sheet of paper</u> or upload it <u>digitally</u>.

Here is an example:


1. Coin: a flat disc or piece of metal with an official stamp, used as money.

Maths

Warm Up

Work out and count by 5s. https://www.youtube.com/watch?v=amxVL9KUmq8
Dancing 2s https://www.youtube.com/watch?v=OCxvNtrcDIs

Focus of the Week - We are learning to count and order money in order of its value.



\$1 is the same as 100c! \$1.00 = 100c

Is your mind blown?? Let's work this out -

Fun Fact: - There are 50 combinations to make \$1 using different Australian coins.



Here are some of the ways to make \$1.00. Can you think of any more?



five 20c coins makes 100c, or \$1



two 50c coins makes 100c, or \$1

How many 10c coins would make 100c, that is \$1? Write your answer here:



How many 5c coins would make 100c, that is also known as \$1?




Did you know you can also make \$1 using different combinations of coins??

Try it with real coins at home



these coins add up to 100 cents, or \$1.00

What other coins can add up to 100 cents (\$1, or 1 dollar)? Write them here:



You might like to get more practice using these websites -

Counting

Maths - page 2: here's a reminder to keep practicing Addition (Number Bonds) to 30... order hands to 39 just Use the clues to help you work out the correct answer... Maths - page 2: here's a money challenge for you My highest value coin is 20 I am more than 30 cents. Both my coins have the I am less than 80 cents. CHALLENGE 1 same value. Who am I? cents.



Sing: Follow the link and sing along with the "God Created you and Me" song https://www.youtube.com/watch?v=OFY8LPXBtM8

Watch the creation story again: https://www.youtube.com/watch?v=teu7BCZTgDs

Walk and Talk: 'What do you love about God's creation?'

Go for a walk around the backyard or to a nearby park with your parents. Look at the wonderful things God has created. Talk to your family about the things God has created. Choose 1 or 2 things that you can bring back with you (or take a photo of), for example a bird, a leaf, a feather or dirt.

Show and Tell

Things I saw Make a list of all the things you saw that God has created.	Things to share 1. Glue in and write about the thing that you collected/took a photo of on your walk. 2. Tell me WHY you chose this to show and talk about.

Wednesday 9th September, 2020

Physical Education

Holy Eucharist PS Home Learning: Physical Education

Hi students and parents, please don't hesitate to contact me for any help or support on: heribert.herrera@hestalbanssth.catholic.edu.au

STAY SAFE:) Mr. Herrera PE Teacher

P-2 Activities (MUST DO) Week 9 Term 3 (7th –11th September 2020)

Session 1 Fitness Circuit Activities W9 T3	Warm Up FIRST: WILF: I am looking for students to warm up correctly. WATCH THIS VIDEO https://www.youtube.com/watch?v=pnKCGY9ZocA&list=PLyCLoPd4VxBvPHOpzoEk5onAEbq40g2-k&index=6 The Body Coach TV:
	WILF: I am looking for students to move quickly over a short distance. Focus: 2 feet in and out/4 step in & out/ wide and narrow WATCH THIS VIDEO https://www.youtube.com/watch?v=plmrFWw0Fxw&feature=emb_logo
	Key Questions: Parents: 1: Which exercise did you find easy?
Session 2 Yoga W9 T3	Warm Up FIRST: WATCH THIS VIDEO https://www.youtube.com/watch?v=pnKCGY9ZocA&list=PLyCLoPd4VxBvPHOpz oEk5onAEbq40g2-k&index=6 The Body Coach TV:
	WILF: I am looking for students to learn some basic YOGA poses. WATCH THIS VIDEO:
	https://www.youtube.com/watch?v=wVhHPtrrSGE&list=PL8snGkhBF7njTT4a7uq DiUB1qPBI4ZOBL&index=5
	Key Questions: Parents: 1: Which Yoga pose did you like the most?
Session 3 Gymnastics W9 T3	Warm Up FIRST: WILF: I am looking for students to learn some basic gymnastic shapes.
	WATCH THIS VIDEO: https://www.youtube.com/watch?v=ZrUu80mW89g
	Key Questions: Parents: 1: Which gymnastic shape did you find easy to do?

Optional Activities:

Option 1: Walk/Run/Bike Ride/ Kick a ball with an adult or sibling.

Option 2: 60 Second Physical Activity Challenges



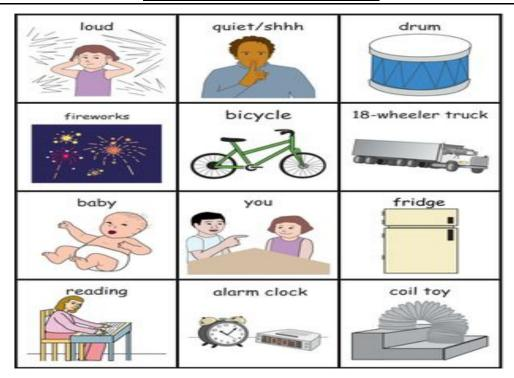




SOUND!

<u>Damian.OBree@hestalbanssth.catholic.edu.au</u>

LOUD AND SOFT SOUNDS



Which of these sounds are loud and which ones are soft?

You can cut them out and paste them on another piece of paper in 2 groups or you can or put an **L** next to the **loud** sounds and an **S** next to the **soft** sounds.

Now listen, sing and dance to this fun story about musical sounds all around us!

https://www.youtube.com/watch?v=Uiv5CXmbvc8





HOLY EUCHARIST SCHOOL

1A Oleander Drive St Albans South





Visual Arts Term 3 Week 9 GRADES 1 & 2

shobha.hickey@hestalbanssth.catholic.edu.au

Learning Intention:

This week you will create a shadow picture. Experiment going out in the sun or in the home with the light bulb shining and see how it makes different shadows.

Colour your picture if you wish. Art is about colour Look at these pictures to get some ideas about shadows



Watch these videos to see what light helps with creating



Shadows - drawing with toys

Step 1 https://www.youtube.com/watch?v=d1qpu2Fh7Fo

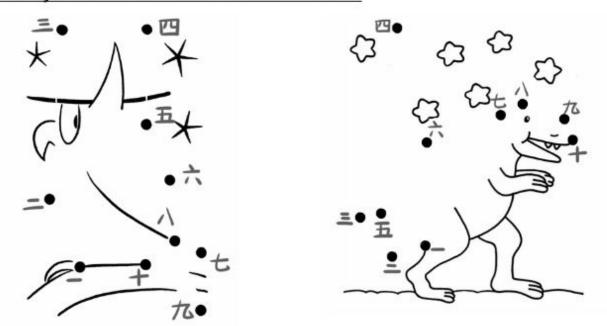
video 2 https://www.youtube.com/watch?v=8JxLyGhKto4 short

https://www.youtube.com/watch?v=r4EHOooALFA

Save your samples of your work in the Visual Art folder for Term 3, Week 9. I am looking forward to see them.



Activity 1: Connect the dots in the correct order!



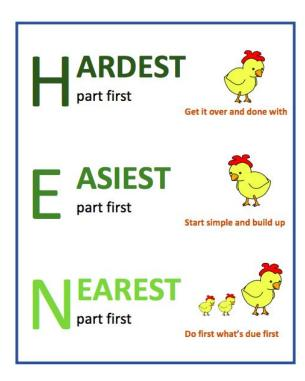
Activity 2: Spot the difference and circle the Chinese words for the body parts that look different.



鼻子bí zi	手指 shǒu zhǐ	头发 tóu fǎ
脚jiǎo	耳朵 ěr duǒ	眼睛 yǎn jīng
牙齿yá chǐ	头 tóu	眉毛méi máo

Have fun and be safe! - Miss Sun

<u> Highway Heroes</u>



Last week in Highway Heroes we learnt the HEN Strategy for Approaching a task.

It helps you to decide how to get going – what to do first.

Deciding how to start something by using your HEN's Choices is HIGHWAY HERO behaviour. Children who think about what to do first - and then do it – will arrive at their Learning Destination by using their Highway TOOL of The Triple A 4 Approach.

Everybody does things differently – and your HEN Choice might be different to your friend's choice

Look at the scenarios below and then decide if you will choose the Hardest, Easiest or Nearest task first. Circle the H, E or N. In the last box, write which activity you chose to do first.

Your Mum has asked you to tidy up your bedroom and the bathroom before your friend comes over for a play. Your bedroom		
is a disaster. The bathroom has a few clothes on the floor.	N	
The playroom is a mess! You built cubbies	Н	
and forts during the weekend, and there are blankets and sheets everywhere. There are also 4 puzzles to put away		
At the end of Physical Education your teacher asks you to help pack away before it starts to rain. There are bean bags to pick up, balls to collect and flags to bring in.		
Your teacher has asked you to finish off some work before recess. She wants one piece of work finished before you go outside. You have 20 spelling words to write out and you have a science sheet to finish with only two answers to go.		

Thursday 10th September, 2020

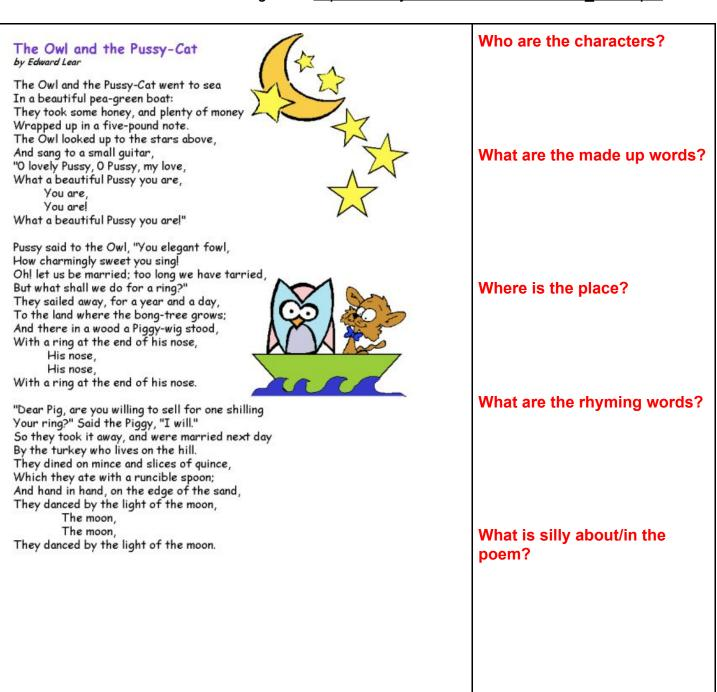
Reading: Poetry

Let's visit *Nonsense or humour poems*. These are funny poems with made-up words, characters or places. They often rhyme but they do not have to.

Watch the video of Michael Rosen's nonsense poems to remind you about these poems. https://www.youtube.com/watch?v=kt28bVw0xYw

Read the nonsense poems below and then answer the questions.

You could also listen to it being read: https://www.youtube.com/watch?v=bO okl5HrpQ





We are focusing on **Humour/ Nonsense Poem**. Remember this is a silly poem! It has made-up words, characters and places.

1A5K 1: FIII	in the missing wo	rds using the word ban	K.	
		WORD BA	ANK:	
boat	coat	fleas	goat	seas
	The	ere once was a loony o	ld,	
	,	Who wanted to sail a _		
		Across the seven	,	
	\	With a crew of trained _	,	
	While	e wearing a long captai	n's	
TASK 2: Fill	in the missing wo	rds using the word ban	k.	
		WORD BA	ANK:	
way		car	day	far
	I	was riding a horse one	e	
	When	he suddenly stopped o	n the	-
		Along came a		
		My horse went		
TASK 3: Wr	ite your own silly p	ooem in this box. It mu	st be at least 4 lines:	



Words in a sentence:

- 1. Use the five (5) spelling words that you **didn't** use on Tuesday.
- 2. Write these words in a great sentence which has "who" "what-doing" and "what" as well as "where" "when" "what-like" (adjectives) or "how-doing" (adverbs).
















Here is an example:

1. Oil. In the kitchen, Mum poured the oil into the frying pan to cook some yummy chicken last night.

write the words and sentences on the lines below:




Focus of the Week - We are learning to count and order money in order of its value. *Warm Up*

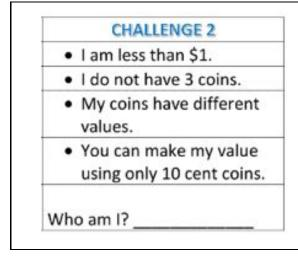
Work out and count by 5s. https://www.youtube.com/watch?v=amxVL9KUmq8 NEW VIDEO -

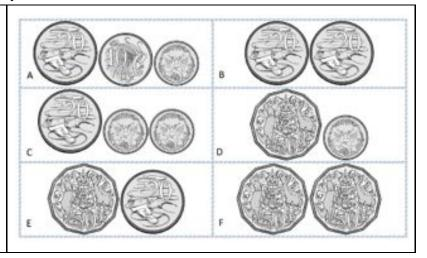
Count together by 10s (counting workout) https://www.youtube.com/watch?v=W8CEOIAOGas

I Draw one coin to match.



Here's a new money challenge for you Use the clues to help you work out the correct answer...





How Many Coins Make...?

1. How many	10 8	make		?	
2. How many		make		?	
3. How many		make		?	
4. How many		make	M 2 5	?	
5. How many		make		?	
6. How many	10	make		?	
7. How many		make	- S	?	
8. How many		make	10	?	

...here's a reminder to keep practicing Addition (Number Bonds) to 30...



We are learning about healthy eating and living

Watch this video about food groups: https://tinyurl.com/y4knpd4n

We as humans, need different food groups to help us grow and stay healthy. There are 5 main groups. Each one does a different job in the body.

Using what you learnt from the video, write down <u>AT LEAST 3</u> foods that belong in each Food Group.

<u>Carbohydrates</u> Give us energy.	Protein Help our muscles and organs stay healthy.
<u>Dairy</u> Give us calcium and vitamin D for strong bones and teeth.	Fats Give us energy, help our brains and keep us warm.
Fruit and \ Provide our bodies with essential vitamins an	

Friday 11th September, 2020

Reading: Poetry

We are revisiting *Shape poetry or Concrete poetry*. This is a poem that is shaped like the thing you're writing about. Here is a video that might help: https://www.youtube.com/watch?v=0Zc0tBtotrM

How to write the poem:

- Choose an object to be the subject for your poem. This could be your favorite animals or favorite foods.
- Draw a simple outline of its shape.
- Write your poem normally. Try to describe how the subject makes you feel.




Help me to finish writing my shape poem.

Topic: ICE CREAM

Brainstorm of words: Yummy, delicious, smooth, creamy, sweet, drip drip drip, cold, colourful, summertime, satisfying.

What other words can you think of that describe ice-cream? Write your list below.

Now continue to write the words around the outside of the cone.





We are creating our own **SHAPE POEM**.

Task: Your task is to choose any subject you like to create a SHAPE POEM about.

- 1. Draw the outline of your chosen subject for your SHAPE POEM (for example, a dog).
- 2. Write everything you know about that subject AROUND the outline (for example, write everything you know about a dog AROUND the outline of your dog drawing. (See the ice-cream from the reading activity as an example).

in a community of the c
What is your topic/ subject:
Now brainstorm a list of words that describes your chosen topic/subject:
Draw and write your SHAPE POEM here.

Spelling Test: Ask someone to test you on this week's spelling words. Good luck!

Do your test here:

1	5	9
2	6	10
3	7	Have did you as 2. Calays in the
		How did you go? Colour in the stars for each correct word:
4	8	***

Maths

Warm Up 1

Work out and count by 5s. https://www.youtube.com/watch?v=amxVL9KUmq8 NEW VIDEO -

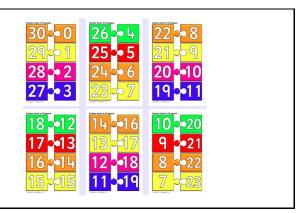
Count together by 10s (counting workout) https://www.youtube.com/watch?v=W8CEOIAOGas

Warm up 2 Number of the Day

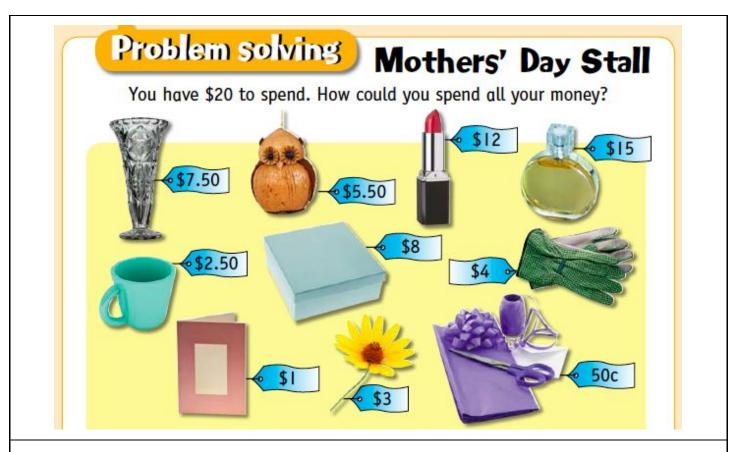
CHOOSE YOUR OWN 3-digit N	UMBER:	
Write in words		
10 less	12 more	Odd or Even
Round to the nearest 10	Expanded form: +	+ = 300 + 60 + 5)
Count by fives: 80, 85, 90,		_,,

Addition (Number Bonds) to 30 Answer these quick questions:			
27 +	= 30	20 +	= 30
15 +	= 30	14 +	= 30
19 +	= 30	9 +	= 30

Don't forget to keep practicing



Focus of the Week - We are learning to count and order money in order of its value.

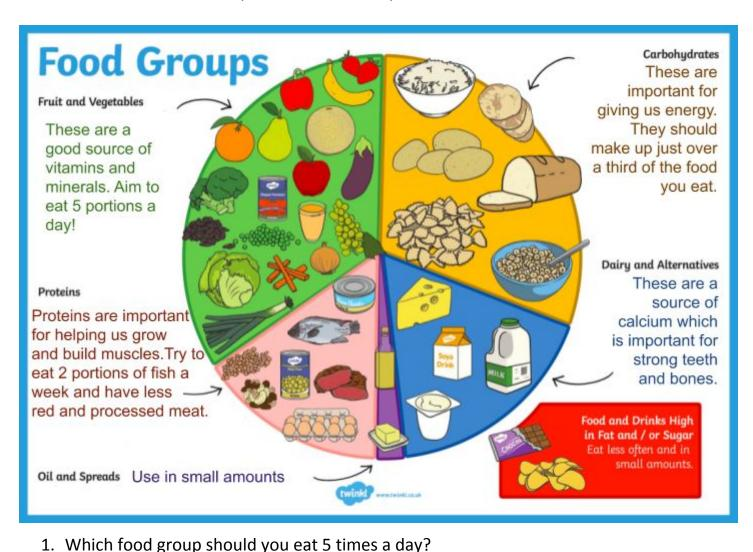


Draw and write your answers here:

Check your answers using Addition.



Re-watch this video about food groups: https://tinyurl.com/y4knpd4n and then read this information about Food Groups and answer the questions below.



- 1. Which rood group should you cut 5 times a day.
- 2. What are Carbohydrates important for?
- _____

3. Which food group helps to build muscles?

5. Why should you eat Chocolate and Chips less often?

- _____
- 4. Name 2 things that you should use in small amounts?

- 6. What do you think it means when it says 'Dairy and Alternatives'?