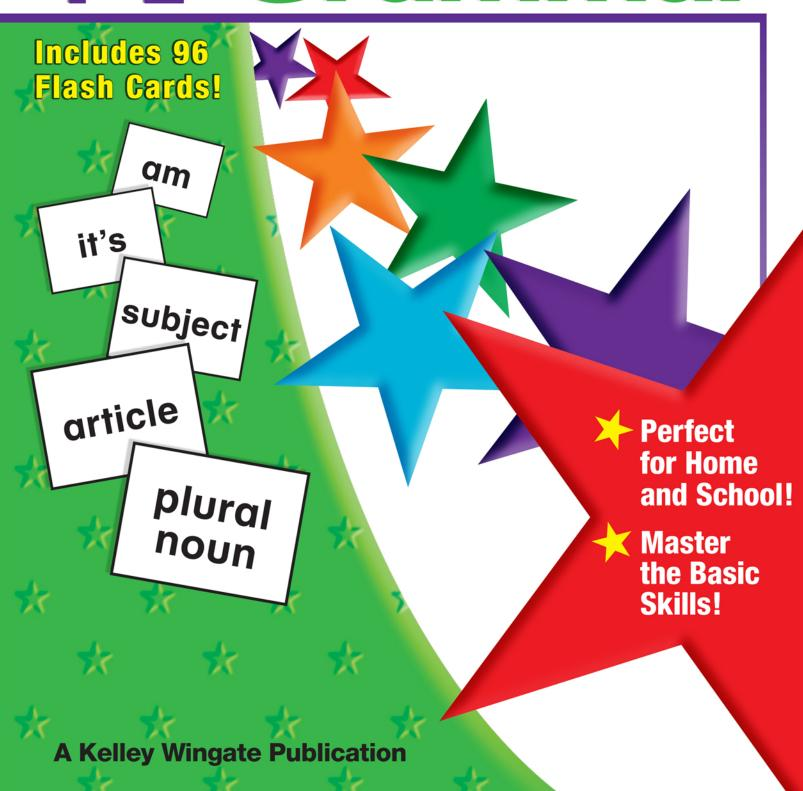


GRADES

1-2 Grammar




Grammar: Grades 1-2

Table of Contents

Nouns and Pronouns Nouns4	Parts of Speech Review60
	Sentences
Proper Nouns 10	Sentences
Plural Nouns15	Word Order64
Nouns Review21	Declarative Sentences
Pronouns	Interrogative Sentences69
Verbs	Exclamatory Sentences72
Verbs	Imperative Sentences74
Past Tense Verbs31	Sentences Review76
Past Tense Irregular Verbs35	Subjects
Past Tense Verbs Review38	Subjects Review80
State-of-Being Verbs: <i>Am, Is,</i> and <i>Are</i>	Predicates
State-of-Being Verbs: Was and Were42	Predicates Review84
Verbs: Has and Have44	Style and Punctuation
Verbs Review46	Capitalization85
Adjectives	Capitalization Review88
Adjectives47	Ending Punctuation89
Adjectives: Size and Shape49	Contractions
Adjectives: Color and Number50	Possessives95
Adjectives: Senses51	Editing
Adjectives After State-of-Being Verbs52	Proofreading98
Adjectives Review54	Writing
Adjectives That Compare56	Letters101
Articles58	Answer Key 104

© 2009, Carson-Dellosa Publishing Company, Inc., Greensboro, North Carolina 27425. The purchase of this material entitles the buyer to reproduce worksheets and activities for classroom use only—not for commercial resale. Reproduction of these materials for an entire school or district is prohibited. No part of this book may be reproduced (except as noted above), stored in a retrieval system, or transmitted in any form or by any means (mechanically, electronically, recording, etc.) without the prior written consent of Carson-Dellosa Publishing Co., Inc.

Ready-to-Use Ideas and Activities



The activities in this book have been developed to help students master the basic skills necessary to succeed in grammar. These skills include learning about basic parts of speech, sentence components, and other grammar skills such as subjects and predicates. The activities have been sequenced to help ensure successful completion of the assigned tasks, thus building positive self-esteem, as well as the self-confidence students need to meet academic challenges. The activities may be used by themselves, as supplemental activities, or as enrichment material for a grammar program.

As you read through the activities listed below and go through this book, remember that all children learn at their own rate. Although repetition is important, it is critical that we keep sight of the fact that it is equally important to build children's self-esteem and self-confidence to become successful learners. If you are working with a child at home, set up a quiet, comfortable environment where you will work. Make it a special time to which you each look forward. Do only a few activities at a time and end each session on a positive note.

Flash Card Ideas

Cut apart the flash cards provided in the back of this book and use them for basic skill and enrichment activities. You can use them in the following ways or create your own way to use them.

• Write some or all of the flash card words where they can be seen and divide students into groups. As students look at the list of words, describe a word from the list. Begin with the part of speech, and then use synonyms, antonyms, spelling characteristics, a definition, how the word makes you feel, what kind of emotion it evokes, or anything else you can think of that describes the word. The team who correctly guesses the word first wins one point. After each word is guessed correctly, cross it off the list and go on to another. You can either have the group try to guess the word together or rotate guessers, giving everyone a chance. Continue playing to a certain number or until only one word remains.


Ready-to-Use Ideas and Activities

Create a bingo sheet with five rows and five columns of blank squares. Write
 FREE in the middle square. Make enough copies to give one to each student.
 Write the flash card words as a list where students can see them. Have students
 choose 24 words from the list and write the words in the empty spaces of their
 bingo cards.

When students have finished filling out their bingo cards, make the flash cards into a deck. Call out the words one at a time. If a student has the word on his card, he should mark an *X* through the word to cross it out. The student who first crosses out five words in a row—horizontally, vertically, or diagonally—wins the game when she shouts, "Bingo!"

To extend the game, continue playing until a student crosses out all of the words on his bingo sheet.

- Give each student three or four cards. Call out a part of speech (noun, verb, adjective, etc.) and have students hold up words that belong to that category.
- Have students categorize the words into designated groups. Use the categorized groups to create sentences.
- Have students alphabetize the cards as they read the words aloud.



Nouns

A **noun** is a word that names a person, place, or thing.

Examples: Person Place Thing mom park swing

dentist office tooth

Write each noun in the correct column.

. 1 . 1 .		
plate	desert	cloud
prince	store	rabbit
aunt	letter	officer
gym	city	friend

Person	Place	Thing

- I. My aunt owns a store in the country. (3)
- 2. The cloud is shaped like a rabbit. (2)
- 3. The letter is from my friend. (2)

Nouns

A **noun** is a word that names a person, place, or thing.

Write each noun in the correct column.

glass	town	captain
kite	breeze	chief
beach	shell	kitchen
boy	dancer	station

Person	Place	Thing

- I. She put the glass in the kitchen. (2)
- 2. The kite sailed with the breeze. (2)
- 3. The boy found a pink and white shell at the beach. (3)

Nouns

A **noun** is a word that names a person, place, or thing.

Write each noun in the correct column.

artist forest paint airport	circus balloon doctor plane	bird stepmom adult library
airport	piane	library
		•

Person	Place	Thing

- I. The artist likes to use blue paint. (2)
- 2. The plane left the airport. (2)
- 3. The clown at the circus gave me a balloon. (3)

Nouns and Pronouns

Nouns

A noun is a word that names a person, place, or thing.

- I. My grandfather drove to the store. (2)
- 2. The cat quickly climbed the tree. (2)
- 3. I have a penny in my pocket. (2)
- 4. The duck had a black body and a green head. (3)
- 5. My dad walked around the lake with our dog. (3)
- 6. The ground was wet from the rain. (2)
- 7. Please open the gate for your brother. (2)
- 8. My friend likes to fly a kite at the park. (3)
- 9. I used a paddle to row the boat. (2)
- 10. The fastest runner won the race. (2)

Name _____

Nouns and Pronouns

Nouns

A **noun** is a word that names a person, place, or thing.

Circle each noun in the word box below. Some words will not be circled.

palace moon	apple	mud bike
green	run camera	sit
bank take	wet hero	funny ask
luke	Helo	usk

Write a noun in each sentence below. Use the nouns that were circled above.

- I. The rain turned the dirt to _____.
- 2. I took a picture of my family with a ______.
- 3. The tires on the _____ needed air.
- 4. I put the money I saved in a ______.
- 5. The _____ of the story was a man who helped people.
- 6. The king and queen live in a _____.
- 7. I ate an _____ with my lunch.
- 8. The night sky is bright because the _____ is full.

Name _____

Nouns and Pronouns

Nouns

A **noun** is a word that names a person, place, or thing.

Circle each noun in the word box below. Some words will not be circled.

baker	song	drive
barn	hold	vet
city	grow	library
skip	quiet	gift
umbrella	help	sunny

Write a noun in each sentence below. Use the nouns that were circled above.

- I. The red box with a bow was a _____.
- 2. I used my _____ to stay dry.
- 3. We sang a _____ in the car.
- 4. The cows are in the _____.
- 5. We take our dog to the _____ every year.
- 6. I like to read at the _____.
- 7. The _____ sold us fresh bread.
- 8. I have lived in this _____ my entire life.

Name

Nouns and Pronouns

Proper Nouns

A **proper noun** names a specific person, place, or thing. Proper nouns begin with a capital letter.

Names given to people and pets are proper nouns.

Example: I have a hamster named Zeke.

Use capital letters to write the name of each person correctly.

- I. cindy lewis _____
- 2. parker jones _____
- 3. ms. cohen
- 4. dan li
- 5. mr. finley
- 6. ellen garza

Underline the proper noun in each sentence.

- 7. My cat Fifi likes to sleep all day.
- 8. Julie is my best friend.
- 9. I share a computer with Angelo.
- 10. I made a bed for my dog Spot.

Name Nouns and Pronouns

Proper Nouns

A **proper noun** names a specific person, place, or thing. Proper nouns begin with a capital letter.

Names of places are proper nouns.

Example: My aunt lives in New York City.


Use capital letters to write the name of each place correctly.


- I. the corner store
- 2. miller park
- 3. jameston airport
- 4. mexico
- 5. first stop shop
- 6. los angeles, california

Underline the proper noun in each sentence.


- 7. I like to visit Jefferson Library.
- 8. Woodland School is where I will go next year.
- 9. My grandma lives in Paris, France.
- 10. Roberto's is my favorite place to eat.

Answer Key






Nouns and Pronouns Nouns A \boldsymbol{noun} is a word that names a person, place, or thing. Write each noun in the correct column. forest balloon stepmom paint doctor adult plane library airport Place Thing Person artist forest paint doctor balloon circus adult airport bird stepmom library plane Circle the nouns in each sentence. The number tells you how many nouns I. The artist likes to use blue paint (2) 2. The plane left the airport (2) 3. The clown at the circus gave me a foalloon (3) CD-104309 • © Carson-Dellosa



Answer Key



		Nouns	
	A noun is a word	d that names a persor	n, place, or thing.
Circle eac			words will not be circled.
	(baker)	song	drive
	barn	hold	(vet)
	City	grow quiet	(library)
	skip	help	sunnv
2. I used	my <u>umbrella</u>	_ , ,	
2. I used a		_ to stay dry. in the car.	٠
2. I used a 3. We sar 4. The co	my umbrella ng a song ws are in the e our dog to the	_ to stay dry in the car. barn _ vet every	· year.
2. I used a 3. We sar 4. The co	my <u>umbrella</u> ng a <u>song</u> ws are in the	_ to stay dry in the car. barn _ vet every	· year.
2. I used a 3. We sar 4. The co 5. We tak 6. I like to	my umbrella ng a song ws are in the e our dog to the	_ to stay dry in the car. barn _ vet every	year.
2. I used at 3. We sar 4. The cor 5. We tak 6. I like to 7. The	my	_ to stay dry in the car. barn _ vet every	
2. I used at 3. We sar 4. The cor 5. We tak 6. I like to 7. The	my	_ to stay dry in the car. barn _ vet every prary _ lus fresh bread.	
2. I used at 3. We sar 4. The cor 5. We tak 6. I like to 7. The	my	_ to stay dry in the car. barn _ vet every prary _ lus fresh bread.	
2. I used at 3. We sar 4. The cor 5. We tak 6. I like to 7. The	my	_ to stay dry in the car. barn _ vet every prary _ lus fresh bread.	

Nouns and Pronouns **Proper Nouns** A **proper noun** names a specific person, place, or thing. Proper nouns begin with a capital letter. Names given to people and pets are proper nouns. Example: I have a hamster named Zeke. Use capital letters to write the name of each person correctly. Cindy Lewis I. cindy lewis Parker Jones 2. parker jones Ms. Cohen 3. ms. cohen Dan Li 4. dan li Mr. Finley 5. mr. finley Ellen Garza 6. ellen garza Underline the proper noun in each sentence. 7. My cat Fifi likes to sleep all day. 8. Julie is my best friend. 9. I share a computer with Angelo. 10. I made a bed for my dog Spot. CD-104309 • © Carson-Dellosa

Nouns and Pronouns **Proper Nouns** A proper noun names a specific person, place, or thing. Proper nouns begin with a capital letter. Names of places are proper nouns. Example: My aunt lives in New York City. Use capital letters to write the name of each place correctly. The Corner Store I. the corner store Miller Park 2. miller park Jameston Airport 3. jameston airport Mexico 4. mexico First Stop Shop 5. first stop shop Los Angeles, California 6. los angeles, california Underline the proper noun in each sentence. 7. I like to visit Jefferson Library. 8. $\underline{\text{Woodland School}}$ is where I will go next year. 9. My grandma lives in Paris, France. 10. Roberto's is my favorite place to eat. CD-104309 • © Carson-Dellosa