


#### **UNIT OBJECTIVES**

- talk about personal achievements
- talk about qualities that employers look for
- make and respond to introductions
- write a comment on a blog post
- practice a job interview

# AND WE'RE OFF!



#### START SPEAKING

- A Look at the picture. Where is the man? What is he about to do? How do you think he feels? Why?
- B PAIR WORK Think of a new activity you are about to start or that you have started recently (a new job, a new sport, a new course, etc.). What is it? How do you feel about it? For ideas, watch Andres's video.
- C GROUP WORK Report three things your partner told you to your group.

Do you feel the same as Andres?





1.1

# THIS IS ME!

#### **LESSON OBJECTIVE**

talk about personal achievements

# 1 LANGUAGE IN CONTEXT

A PAIR WORK Look at the pictures and describe the three people.

Then read the blog post, which is a response to a social media challenge, "Five things about me." Which person wrote it? Why do you think that?



Here is my answer to the latest blog challenge!

(If I get 1,000 likes, my boss will donate \$1,000 to charity. So please like my list!)

- 1 Every year I set myself a goal of learning a new skill. I've done a lot of different things. Last year I learned to play chess. This year I've been learning computer animation and design.
- People tell me I have a great sense of humor, and I love to tell jokes!
- 3 A few years ago, while I was working at a summer camp, a girl came screaming out of her cabin because she saw a huge spider on her bed. I hate spiders, but I faced my fear, went in there, and caught that spider. I felt so brave!
- 4 I'm saving money to open a small studio where I can teach art classes. I've always wanted to run my own business. I love working with my hands, and I want to do something I can really take pride in.
- 5 This year I'm going to run a marathon. I don't want to win a medal or break a record or anything. I just want to finish! I'm sure I can rise to the challenge!







# 2 VOCABULARY: Describing accomplishments

A 103 Read the post again and find the right verb to complete the expressions. Listen and check.

1	pride in something	5	to a challenge	9	your fear
2	a goal for yourself	6	a marathon	10	a medal
3	a sense of humor	7	a business	11	a record
4	with your hands	8	a lot of likes	12	a joke

- B Now go to page 141. Do the vocabulary exercises for 1.1.
- C PAIR WORK Complete the sentences as many times as possible using the expressions in exercise A. Then compare your sentences with a partner. How many things do you have in common?
  - 1 I have never ...

2 I would/wouldn't like to ...

I have never told a joke in English.

PAIR WORK Imagine you are going to do the blog challenge. What five pieces of information would you choose to share?



- 3 GRAMMAR: Tense review (simple and continuous)
- A Complete the descriptions of different tenses. Use the sentences in the grammar box to help you. Which tense describes ...

1 past experiences with no specific past time given? present perfect

2 an action in progress in the past?

3 a completed action in the past?

4 a habit or repeated action in the present?

5 an action in progress in the present?

**6** an action that started sometime in the past and is still continuing?

#### Simple and continuous tenses

simple present Every year I **set** myself a goal of learning a new skill.

present continuous I'm saving money to open a small studio.

simple past I **faced** my fear, **went** in there, and **caught** that spider. past continuous I **was working** in a summer camp when it happened.

present perfect I've done a lot of different things.

present perfect continuous This year I've been learning computer animation.

- B Now go to page 129. Look at the grammar chart and do the grammar exercise for 1.1.
- C Choose five time expressions from the box and write sentences that are true for you.

at the moment at 8 o'clock this morning never every day last year for the last three months now once a week since I was a child when I got home yesterday

It was raining when I left the house this morning.

- D GROUP WORK Read your sentences to your group.
  How many of your sentences are the same or similar?
- 4 SPEAKING
- A PAIR WORK Read the sentences and discuss which ones are true for you. If they are false, explain why.
  - 1 I won a medal when I was in high school.
  - 2 I've been studying English for more than 10 years.
  - 3 I once got more than 100 likes for a post on social media.
  - 4 I'm saving money to go on vacation next year.
  - 5 I have never been afraid of anything.
- B GROUP WORK Report back to the class on the five things you learned about your partner.

Juan runs marathons, and he's won five medals for running. He's been studying English for three years. He doesn't like social media, so he's never ...






# 1.2 THE RIGHT CANDIDATE

#### **LESSON OBJECTIVE**

 talk about qualities that employers look for

# 1 LANGUAGE IN CONTEXT

- A 101 Look at the picture. Where are the people? What do you think their relationship is? What do you think they're talking about? Listen to their conversation to check your answers.
- B 1.04 Listen again and read the script. Do you think she'll get the job? Why or why not?



#### 1.04 Audio script

- A She was so nice. She'd be good with customers **polite**, friendly, relaxed. She had a lot of **enthusiasm** too, really positive about working with us.
- **B** And she seemed pretty **ambitious** too, you know? She wants to be **successful** in her job, and she's looking for a challenge.
- A Yeah, and I really like it when candidates show curiosity about how things work here. It shows she's confident. I mean, she's not afraid to ask questions, to be truthful about what she doesn't know.
- **B** No paid work **experience**, but she has other **qualifications**.

- A Yeah, she's working on that community art project at the moment and really loving it. That shows **creativity**, too.
- B Remember when she was talking about working with kids? She said, "I'm being really careful with how I use social media with them." That's great it shows she's a responsible person.
- A Totally! And she seemed to be pretty independent, too. Like, she doesn't need someone to tell her what to do all the time.
- B Yeah. Well, I think we've found the right person for the job.

# 2 VOCABULARY: Describing key qualities

A 105 Complete the chart with the **bold** words from the conversation. Listen and check.

adjective	noun	adjective	noun	adjective	noun
ambitious	ambition	enthusiastic		qualified	
	confidence	experienced			responsibility
creative			independence		success
curious			politeness		truthfulness

- Now go to page 141. Do the vocabulary exercises for 1.2.
- C PAIR WORK Match four words from the chart with the definitions below. Then write short definitions for four others. Read them to another pair. Can they guess the word?
  - 1 belief in your own abilities
- 3 describing someone who can do things on their own
- 2 describing someone who doesn't lie
- 4 the education, training, and experience needed (pl)
- D Which qualities in the chart above do you think are most important for a new employee? A boss? A friend? Why?



# GRAMMAR: Dynamic and stative verbs

- Circle all correct answers to complete the rules. Use the sentences in the grammar box to help you.
  - 1 Dynamic verbs describe ...
    - **a** an action in progress.
- **b** an opinion.
- **c** a plan.

- **d** a personal quality.
- **e** a preference.
- **2** Stative verbs describe ...
  - **a** an action in progress.
- **b** an opinion.
- c a plan.

- **d** a personal quality.
- **e** a preference.
- 3 ... verbs usually are <u>not</u> used in the continuous form. **a** Dynamic
  - **b** Stative
- **c** Both dynamic and stative

- **4** Some verbs, such as *be* and *think*, ...
  - **a** are only dynamic.
- **b** are only stative.
- **c** can be dynamic and stative.

### Dynamic and stative verbs

**Dynamic** She's working on a community art project.

She's thinking of looking for a new job.

I'm being really careful with how I use social media.

She wants to be successful in her job. Stative

I think she'd be good with customers.

She's a responsible person.

- В Now go to page 130. Look at the grammar chart and do the grammar exercise for 1.2.
- PAIR WORK Look at the verbs in the pairs of sentences. What's the difference in meaning?
  - 1 a I love chocolate cake!
    - **b** I'm loving this chocolate cake.
  - 2 a She studies really hard for her exams.
    - **b** She's studying really hard for her exams.
  - 3 a I think swimming is a great sport.
    - **b** I'm thinking of going swimming.

#### **INSIDER** ENGLISH

Some stative verbs (love, like, hate) can also be dynamic to talk about enjoyment at the moment.

I'm loving it!

# **SPEAKING**

PAIR WORK Think of job interview questions you could ask to find out if a job applicant has each of the qualities in the box. Then practice asking and answering the questions. What did you find out about your partner's key qualities?

> Do you prefer to work alone or on a big team?





1.3

# **WE GO WAY BACK**

#### **LESSON OBJECTIVE**

make and respond to introductions

# 1 FUNCTIONAL LANGUAGE

- A PAIR WORK Look at the picture. Where are these people? What is the relationship between the people? What are they saying to each other?
- B 1.06 Read and listen to two conversations at the party. Which people know each other? Which people are meeting for the first time?



#### 1.06 Audio script

1 Rosa Hi, I don't think we've met before. You're new here, right? I'm Rosa.

Mike Hi, Rosa. Nice to meet you. I'm Mike. And yes, I just started today.

Rosa So this is your first day! Welcome to the company! Do you know anyone here?

Mike Well, I've met a couple of people, but there are a lot of people I don't know yet.

Rosa Ok, let me introduce you to some people.

2 Rosa Hey, Ricardo, do you know Mike?

Ricardo No, I don't. Hi, Mike. Nice to meet you!

Mike Hi, Ricardo. Great to meet you, too.

Ricardo Hey, have you met Pedro? He studied in Atlanta and then worked there for about six

years. Pedro, come over here!

Pedro What's up? Hi, Mike! How are you settling in?

Mike Hey, Pedro. Great thanks.

Rosa Do you two know each other?

Mike Yeah, Pedro was the first person I met this morning.



C Complete the chart with the **bold** expressions from the conversations.

Meeting someone for the first time	Introducing someone to a coworker or friend			
I don't think we've 1	Do you <sup>3</sup>	anyone here?		
before.	Let me <sup>4</sup>	you to some people.		
You're <sup>2</sup> here, right?	Have you ⁵	Pedro?		
Is this your first day?	Do you two <sup>6</sup>	each other?		

D 1.07 PAIR WORK Complete the conversation with expressions from the chart, and check your accuracy. Listen and check.

Then practice it with a partner.

	om the chart, and check your accuracy. Listen and chenen nen practice it with a partner.	ck.
Α	Hi, I'm Dana. I don't think <sup>1</sup>	
В	No, we haven't. Nice to meet you, Dana, I'm Steve.	
Α	Hi, Steve. You're <sup>2</sup>	, right?
В	Yes, that's right. It's my <sup>3</sup>	
Α	Hey, welcome! Let me 4	



Use *meet* for introductions. Use *know* for an ongoing relationship.

Nice to know you. ✗ Nice to meet you. ✓ Do you two know each other? ✓



# 2 REAL WORLD STRATEGY

A 101 1.08 Listen to two introductions. Do the people already know each other?

#### **RESPONDING TO AN INTRODUCTION**

When someone is introducing you to another person, they usually start by asking, *Have you met / Do you know* [name]? You can respond with these expressions.

Yes, we met this morning! Nice to see you again.

Yeah, we go way back. How's it going?

I'm not sure, but hi, I'm ...

No, I haven't / don't. Hi, I'm ...



В	1) 1.08 Read the information in the box above. Listen again and complete the conversations.				
	1 A Do you two know each other?	2	Α	Have you met Chris?	
	B Sure do!		В		
	C		C	Hi, Toni. Good to meet you.	
	A Really? I had no idea.				
C	GROUP WORK Work in groups of three. Student B decides which answer to give. St			•	

C PAIR WORK Say the words in exercise 3B to your partner. Does your partner say the letter y clearly?

- PRONUNCIATION FOCUS: Saying the letter *y*
- A 109 Listen and repeat. Focus on the letter y.
  - 1 Hi Yolanda.
  - 2 Have you met Ricardo yet?
- B 1.10 Listen. Who says the letter y? Write A or B.

 1 Yolanda
 3 yet
 5 yeah

 2 you
 4 year
 6 yellow

2 you \_\_\_ 4 year \_\_ 6 yellow \_\_\_

# 4 SPEAKING

PAIR WORK You are at a party together. Student B is a famous person (decide who together). Student A introduces Student B to the class with only a first name. The class greets Student B and asks questions until they figure out who he or she is.

Hi, this is Maite.

Hi, Maite, nice to meet you. Your face looks familiar. Are you an actor?





# **FLIPPING YOUR JOB INTERVIEW**

#### **LESSON OBJECTIVE**

write a comment on a blog post



- **READING**
- **PREDICT** Look at the picture. What are the people waiting for? How are they feeling?
- В READ FOR GIST Read the article from a job search site. Match each heading to the correct section in the article and write it there.

Questions = Answers The big day A two-way street

# Flipping your 9



# 🦍 job interview



Finally! You've landed an interview for a great job. You've done your homework, prepared answers for all the usual questions, done your research on the company, its products, and its customers. There's nothing left to do but cross your fingers and hope. Or is there?

B

A job interview is not a one-way conversation. The company is looking for the right candidate, but you're also looking for something – the right job for you.

Come prepared with a few questions that show you are serious about the job. Think about how you want to develop your skills, your training interests, the types of projects you'd like to work on. You can also ask about the social side, if it's a fun place to work – though maybe not in so many words!

C

Your answers to their questions are important, but the questions you ask will also help you make a good impression. If you ask about training opportunities, they know you want to learn. If you ask about career paths, they know you have long-term goals. If you ask your interviewer about their own career, they know you are a person who respects their coworkers. Flip the interview! Be confident and ask the questions that will help you decide if this is the job for you.

- Read the article again. Choose the best summary.
  - a The article recommends different ways to impress an interviewer.
  - **b** The article suggests a different way to prepare for a job interview.
  - **c** The article explains what happens after a job interview.
- **INFER MEANING** Explain the meaning of the **bold** phrases. D
  - 1 You've landed an interview for a great job.
  - 2 You've done your homework, prepared answers for all the usual questions ...
  - 3 There's nothing left to do but **cross your fingers** and hope.
- GROUP WORK THINK CRITICALLY Do you agree with the ideas in the article? Do you think this is a good approach in all job interview situations? Why or why not?

I'm not sure this is good advice because ...

I disagree. I think this is good advice because ...

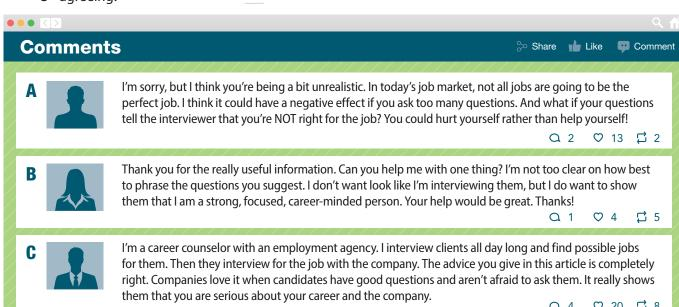


## 2 WRITING

Α	Read the comments or	the article.	Which one is
---	----------------------	--------------	--------------

asking for more information? \_\_\_disagreeing?

3 agreeing?



- B WRITING SKILL Read the comments again. Find phrases used for the following purposes.
  - 1 to agree:
  - 2 to disagree:
  - **3** to show appreciation:



- Write your own comment in response to the article. Use appropriate phrases for agreeing, disagreeing, and/or showing appreciation.
   Write 50–75 words.
- D GROUP WORK Share your comment with your group. Do you agree with each other's comments? Why or why not?

#### **REGISTER** CHECK

In both formal and informal writing, use phrases like *a bit* and *a little* to soften a negative comment or opinion.





# TIME TO SPEAK Job interviews

#### **LESSON OBJECTIVE**

Tour Guide, full-time

We are looking for a local guide to work with international visitors at our hotel. You will be

practice a job interview



A

**PREPARE** Read the ad for a tour guide or use your phone to find another ad. What do you think are the main requirements for the job in each of the categories? Make notes.

education experience personal qualities skills

B Work in two groups.

**Group A:** You work for the employer. Decide on the questions to ask the candidates.

Group B: You have applied for the job. Prepare yourself for the interview (come up with any qualifications and experience you want) and think about questions you can ask about the job and the company.

PRESENT Each student from Group A interviews a candidate from Group B.

**Student A:** Take notes on the answers given by Student B.

**Student B:** Make a note of any information you get about the job and the company.

AGREE Work again with your original group from exercise B.

**Group A:** Report back on the various candidates and choose the best candidate.

**Group B:** Report back on the various companies and choose the best employer.

Share your decisions with the class and explain your choices.







To check your progress, go to page 153.

## **USEFUL PHRASES**



#### **PREPARE**

A college degree probably isn't necessary, but ...

A tour guide needs to be friendly, organized, ...

Previous experience would be ...



#### **PRESENT**

Why do you want to be a ...?

Do you have any previous experience? In the past, I have ...



#### **AGREE**

I think ... is the best candidate. She studied history, ...

... would be a good employer because ...

I wouldn't want to work for ... because ...