# HAYS CISD STAAR RESULTS 2017

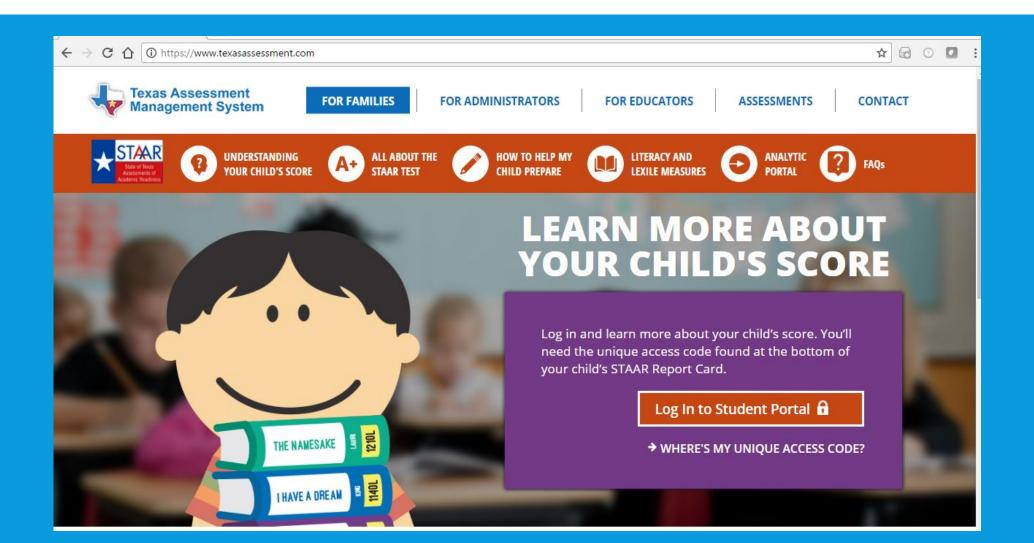
### STAAR

- State of Texas Assessment of Academic Readiness
- First administered in Spring of 2012
- Reading in grades 3-English II (10<sup>th</sup>)
- Math in grades 3-Algebra I (8<sup>th</sup>/9<sup>th</sup>)
- Writing in grades 4 & 7
- Science in grades 5, 8, & Biology (9<sup>th</sup>)
- Social studies in grades 8 and U.S. History (11<sup>th</sup>)
- Passing standard remained constant from 2012-2015; increased in 2016

## CHANGES TO STAAR IN 2017

- Only one form of test—paper or online (no more STAAR A or STAAR L)
- Enhanced online supports
- New labels for performance standards
- CSR (Confidential Student Report) now SRC (STAAR Report Card) available online at <u>www.texasassessment.com</u> as of June 30 for grades 3-8 (already available for STAAR EOC exams)

# ENHANCED WEBSITE WWW.TEXASASSESSMENT.COM

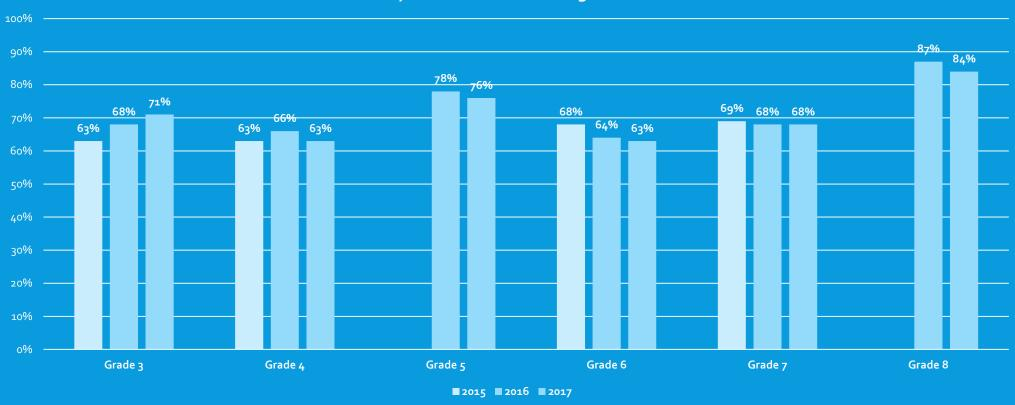


## LABELS FOR STAAR PERFORMANCE 2017

Previous Label	New Label	New Symbol	Student Result
Level I: Unsatisfactory	Did Not Meet Grade Level	8	<u>Did Not Pass</u> No basic understanding of course expectations is shown, student may need significant support next year.
Phase-in Level II: Satisfactory	Approaches Grade Level		Passed Some knowledge of course content but may be missing critical elements, student needs additional support
Final Level II: Postsecondary Ready	Meets Grade Level		Passed Strong knowledge of course content, student is prepared to progress to next grade.
Advanced	Masters Grade Level	R	Passed Mastery of the course knowledge and skills is shown, student is on track for college and/or career.

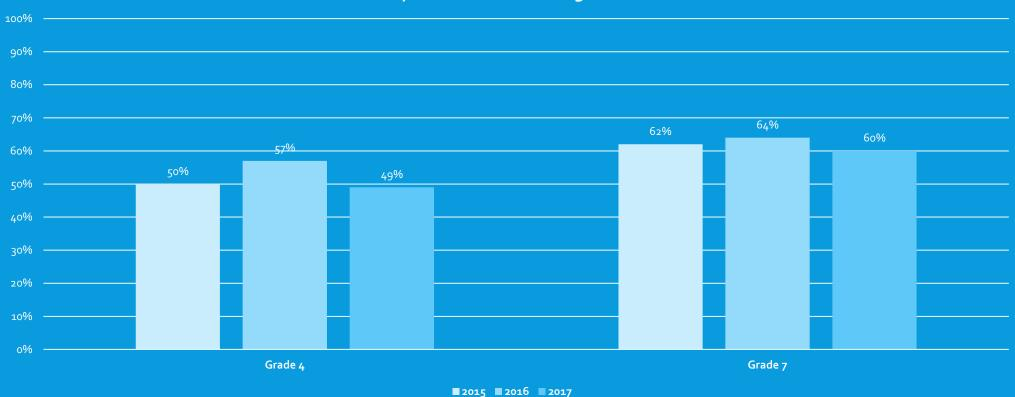


#### **Hays CISD STAAR Reading Scores**



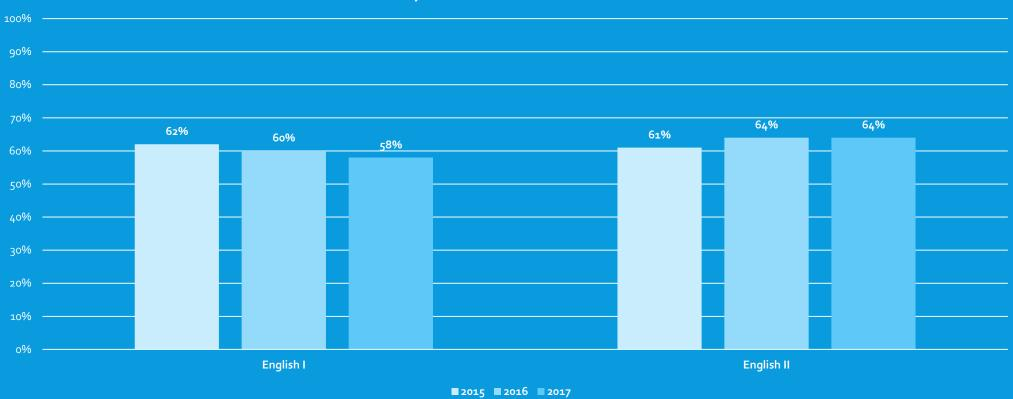


#### **Hays CISD STAAR Writing Scores**



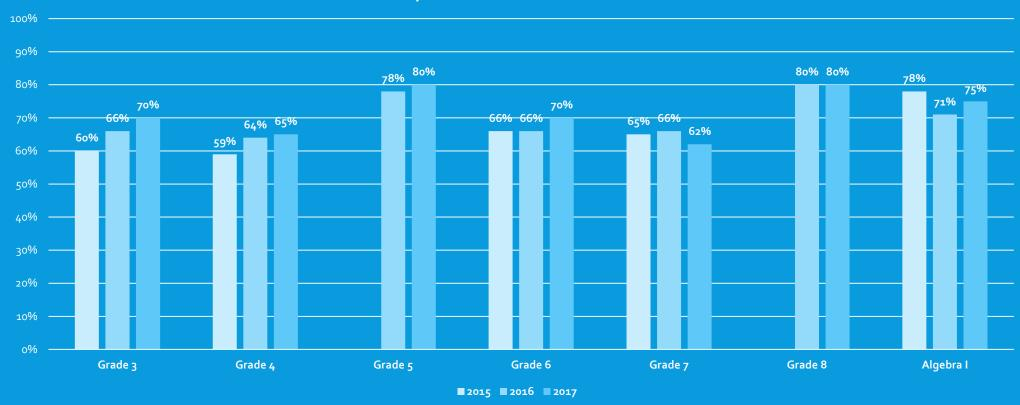


#### Hays CISD STAAR ELA Scores



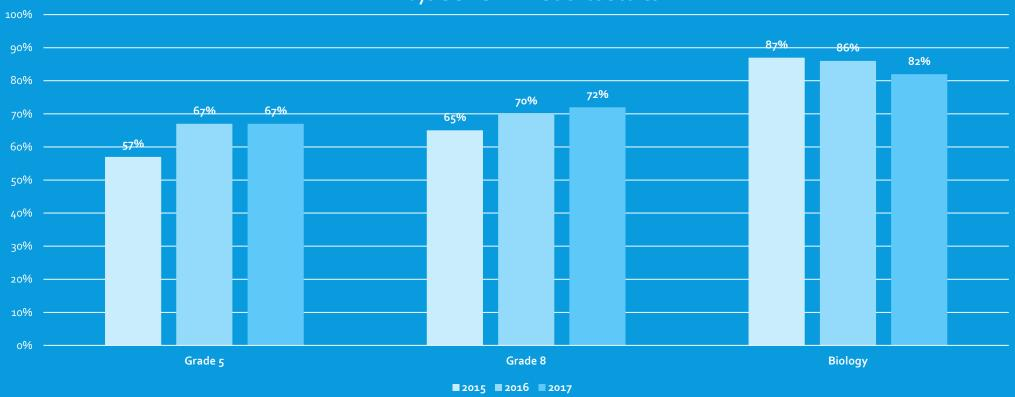


#### Hays CISD STAAR Math Scores





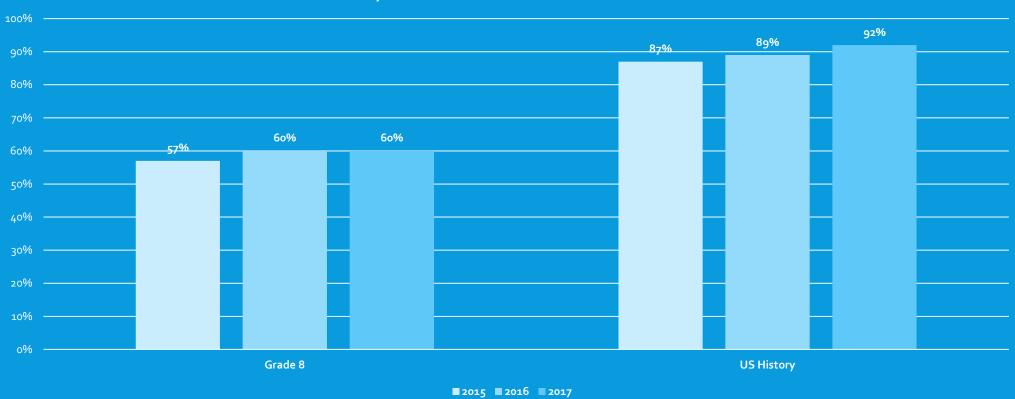
#### Hays CISD STAAR Science Scores



## STAAR SOCIAL STUDIES (=)



#### Hays CISD STAAR Social Studies Scores



## **CELEBRATIONS**

- Growth in both reading and math in grade 3
- Growth in math grades 3-6
- Growth in grade 8 science
- Growth in U.S. History

## AREAS OF CONCERN

- Lowest scores are in writing
- Challenge with writing also evident in English I and English II scores
- Dip in reading scores

## **NEXT STEPS**

- Parent notification letters
- Further analysis of data for C.N.A. to C.I.P. (Campus Needs Assessment to Campus Improvement Plan) retreat June 27-28
- State Accountability Reports released in early August