

ACKNOWLEDGEMENTS

We would like to thank the many people who supported the development of this resource.

They included: Justin Hancock (Bish Training and DO...), Alice Hoyle (Off the Record Bath and North East Somerset and DO...), Abi Carter and Amanda Ely (CHIVA), the CHIVA Youth Committee, Christian Dolan, Ian Govendir, Jo Josh, Angelina Namiba, Juno Roche, Jennifer Sutton (Mencap), Kerry Harris (Prior Park School), Heather House (AKS Lytham), Charlotte Shaw (Frederick Gough School) and all those who responded to our PSHE educators' survey.

We are grateful to Reckitt-Benckiser for supporting and funding this project.



WHO CREATED THIS PACK?





NAT (National AIDS Trust) is the UK's HIV policy and campaigning charity, dedicated to transforming the UK's response to HIV. We champion the rights of people living with HIV and campaign for change - shaping attitudes, challenging injustice, and changing lives. We believe everyone deserves health and equality and we won't let HIV stand in the way.



involved in RSE.

DO... is a programme created to address the need for quality Relationships and Sex Education in schools. It was developed in collaboration with a panel of experts, and supported by Durex. The resources provided by DO... are designed to support everyone

CONTENTS

INTRODUCTION	05	LESSON PLAN #1	
HIV in the UK: the reality	05	HIV: THE FACTS	18
Why should schools teach about HIV?	05	ACTIVITIES	20
How can this pack help me?	06	Prompt cards (handout)	25
		Facts about HIV (handout)	26
HOW IS HIV RELEVANT TO YOU?	07		
School leaders and		LESSON PLAN #2	
PSHE/RSE coordinators	07	LIFE WITH HIV	30
Becoming an HIV-friendly school	07	ACTIVITIES	32
Teachers	80	Scenario 1 – Jordan (handout)	35
		Scenario 2 – Ali (handout)	36
FAQS	09	Scenario 3 – Kaya (handout)	37
FAQs about HIV	09	TEACHERS NOTES	38
FAQs about teaching with this resource	13		
		LESSON PLAN #3	
BEFORE YOU GET STARTED	15	TAKING ACTION ON HIV STIGMA	43
Establishing a Group Agreement	15	ACTIVITIES	45
Self-reflection exercise	17	Timeline (handout)	50
		QUIZ	52
		GET INVOLVED!	54

INTRODUCTION

We hope this pack will provide teachers and other educators with the tools to:

- Engage students in an exciting and informed discussion about HIV
- Enable them to understand the need for empathy and understanding towards people living with HIV
- Help them get involved in the fight to eliminate HIV.

HIV IN THE UK: THE REALITY

There are around 100,000 people living with HIV in the UK today. Effective treatment now means people living with HIV in the UK can have a normal life expectancy and they can't pass the virus on.

However, HIV remains a serious issue. Many people still don't know how to protect themselves and others from HIV. And people living with HIV continue to experience stigma & discrimination.

The **2015 UK Stigma Survey** found that, while two-thirds of 1,576 participants felt positive about their life and in control of their health, in the past year around half had felt shame, guilt or self-blame in relation to their HIV status and one in five had felt suicidal.

1 in 8 people living with HIV in the UK are unaware of their HIV status, which poses considerable risks to their own health and increases the risk of passing HIV on to others.

In an **Ipsos MORI survey** of attitudes and knowledge on HIV amongst the general public, only 45% could identify all the correct routes of HIV transmission without misidentifying any incorrect routes and 7% were unable to identify any of the correct routes of HIV transmission.


Improved awareness of the realities of living with HIV today and how the virus is and is not transmitted are vital to reduce stigma, ensure people living with HIV are treated fairly and with respect, and prevent people from acquiring HIV.

WHY SHOULD SCHOOLS TEACH ABOUT HIV?

Schools are in a unique position to shape the next generation's response to HIV. It is important that schools provide comprehensive relationships and sex education (RSE) so that young people have the knowledge and confidence to make informed decisions that support their health and wellbeing. But schools



This pack complements <u>DO...</u>, an RSE resource to which NAT is a partner. This provides guidance and resources for delivering a comprehensive and high quality RSE programme in your school. The activities within this pack can be used within, in addition to or independently of the DO... lessons.



can also help to prevent HIV stigma and discrimination. Schools should recognise and proactively challenge HIV prejudice.

HIV is a health inequality which disproportionately affects already marginalised groups in the UK. HIV stigma intersects with other important issues, including racism, homophobia, and women's rights. Learning about HIV can and should go beyond the scientific facts. It is a topic that can frame and introduce other useful and challenging discussions amongst young people in the safe environment of the classroom.

HOW CAN THIS PACK HELP ME?

This pack provides:

- Guidance for school leaders, PSHE coordinators and teachers on HIV
- A series of lesson plans aimed at KS3-4 students, including projects, games and quizzes (these can be taught as stand-alone lessons or as a series of lessons on HIV)
- Activities designed to supplement current RSE and PSHE programmes of study.

HOW IS HIV RELEVANT TO <u>YOU</u>?



SCHOOL LEADERS AND PSHE/RSE COORDINATORS

Under the law, HIV is classified as a disability from the point of diagnosis. This means that people living with HIV are protected from discrimination under the Equality Act 2010. Schools have additional duties under the Public Sector Equality Duty to have due regard to:

- Eliminate unlawful discrimination
- Advance equality of opportunity between people who share a protected characteristic and those who don't
- Foster or encourage good relations between people who share a protected characteristic and those who don't.

BECOMING AN HIV-FRIENDLY SCHOOL

Despite these protections, cases are still reported of children living with HIV being excluded from their school and teachers living with HIV feeling forced to leave their jobs. To tackle this, schools can exercise their Public Sector Equality Duty by teaching students to challenge HIV stigma and discrimination and be supportive towards people living with HIV.

For further guidance on becoming an 'HIV-Friendly' school, including developing policies and procedures on disclosure of HIV, confidentiality



Crucially, HIV education should be treated as one element of a comprehensive sex and relationships education. The DO... programme can offer valuable support to school leaders, including:

- Efficient ways to incorporate quality RSE into the school timetable
- Practical guidance on how to build a

- great RSE programme
- Advice on how to update your RSE policy and further your safeguarding policy
- How to collaborate with stakeholders, including parents and governors
- How to build or expand your wholeschool approach to ensure that RSE is able to support everyone.

To access the DO... programme for school leaders, <u>click here</u>.

and supporting students living with HIV, please read the CHIVA (Children's HIV Association) guidance on 'HIV in Schools'. A summary of the guidance is available here.

TEACHERS

In the UK, around 97% of HIV acquisition is through sexual activity. Schools can play an important role in preventing sexual acquisition of HIV by providing young people with accurate, relevant information about HIV. Since 2018, relationships and sex education has statutory status within the curriculum in England & Wales. **Government guidance** states that schools should cover HIV within this subject, including:

- The different routes of HIV transmission
- How risk can be reduced through safer sex (including through condom use)
- The importance of and facts about testing
- Key information about treatment
- The impact of HIV on those living with it
- How to get further advice, including how and where to access confidential sexual and reproductive health advice and treatment.

Teaching about HIV also provides opportunities for discussion around sexuality, sexual orientation, gender identity, healthy and unhealthy relationships, prejudice and discrimination, equality, and a range of other topics that could be touched upon in Science, PSHE and Citizenship lessons. This pack gives you some suggestions on how you can cover these topics, and provides links to additional resources.

also coordinates 'RSE for Schools' – a private Facebook group created exclusively for UK teachers that allows teachers to:

- Access peer-to-peer advice on statutory RSE
- Share ideas and experiences on teaching great RSE in schools
- Learn how colleagues have approached their objectives
- Access links, resources and useful tools
- Access free expert support
- Participate in member only discussion threads on key topics.

REQUEST TO JOIN HERE.



Of course, teaching about HIV shouldn't be done in isolation – it's really important that it is embedded within a comprehensive RSE programme. DO... can help teachers provide this through:

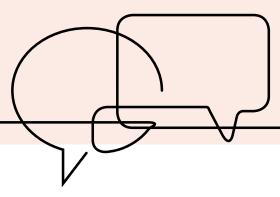
Guidance on Ofsted requirements

- Opportunities for self-reflective preparation prior to teaching
- Inspiring lesson plans and valuable guidance on dealing with challenging topics
- Advice and useful links for young people to further information on sex and relationships
- Sources of further training and support.



There is also a lot of information about HIV in the <u>information sheet</u> provided for Lesson 1 HIV: The Facts in this pack. If you can't find the information you're looking for here, make sure you check there.

FAQS



FAQS ABOUT HIV

Are HIV and AIDS the same thing?

No. When someone is described as living with HIV (Human Immunodeficiency Virus), they have the HIV virus in their body. A person is considered to have developed AIDS (Acquired Immune Deficiency Syndrome) when the immune system is so weak it can no longer fight off a range of diseases with which it would normally cope.

How is HIV passed on?

HIV can be passed on through some bodily fluids such as semen, vaginal fluids, blood, breast milk and rectal secretions. The most common way HIV is transmitted is through sex without a condom. It can be passed on through direct sharing of needles or other drug injecting equipment. Discarded needles are not considered an HIV risk as HIV does not survive well outside the body. A small number of people living with HIV in the UK acquired it before or soon after birth ('vertical' transmission), but this is preventable by treatment through pregnancy and so is very rare in the UK.

What is not an HIV transmission risk?

HIV cannot be passed on through casual or day-to-day contact, or kissing, spitting, sharing a cup or plate. HIV is not passed on through mutual masturbation such as fingering or hand-jobs. HIV cannot be passed on through saliva, sweat or urine, because these bodily fluids do not contain enough of the virus to infect another person.

How is HIV transmission prevented?

When used correctly, condoms worn on the penis or condoms worn in the vagina or anus are effective against HIV transmission when having vaginal or anal sex. A condom or dental dam can also be used during oral sex, although the risk of HIV transmission in oral sex is extremely low. Free condoms are available at sexual health clinics, which can be located via the **FPA website**.

A person can also take Pre-Exposure Prophylaxis, or PrEP, to prevent themselves from acquiring HIV. PrEP is a medication which is highly effective at preventing HIV transmission, when used as directed. Unlike condoms, PrEP does not protect against other STIs or pregnancy. PrEP is not yet routinely available on the NHS but some people can access it via the IMPACT trial or buy it online. Click here to read more about PrEP.

For injecting drug users, HIV transmission can be avoided by always using clean needles, syringes or any other injecting equipment.

Who is at risk of HIV?

Anyone who has sex without a condom could be putting themselves at risk. However, some groups in the UK are disproportionately affected by HIV.

- Around 1 in 25 men who have sex with men (including gay men and bisexual men) is living with HIV compared to around 1 in 525 people in the UK population overall. This is because the likelihood of HIV transmission is higher through anal sex versus vaginal sex
- Among heterosexuals, black African and Caribbean women and men are disproportionately affected by HIV
- People who inject drugs are at risk of acquiring HIV if they share injecting equipment.

While it is important to understand the impact of HIV on specific groups, remember that 25% of people diagnosed with HIV in the UK are not in any of these groups.

Is the risk of HIV transmission always the same during sex?

There are varying degrees of risk in relation to HIV transmission, depending on the sexual activity and how much HIV is in the body of the person living with HIV (the 'viral load').

If a person has recently acquired HIV, or is not aware or on treatment for another reason, the level of HIV in their body will be higher and the chances of passing HIV on to another person are therefore higher. If a person is diagnosed with HIV and is on treatment, the level of HIV in their body will be greatly reduced and in most cases will reach what is clinically referred to as an 'undetectable viral load'. This means they cannot pass on HIV, even during sex without a condom.

What should someone do if they think they've been exposed to HIV?

If someone thinks they have been exposed to HIV, they should go and get a free and confidential test at their local sexual health clinic. They could also get a self-sampling kit or a self-testing kit if they would rather test at home. To find out more about HIV testing click here.

If it is within 72 hours of possible exposure to HIV, they can ask for Post Exposure Prophylaxis (PEP) treatment from a sexual health clinic or A&E. PEP is not guaranteed to prevent HIV infection but the sooner it is taken the more effective it can be.

How long does it take to get test results?

It is possible to get an HIV test with accurate results from 4 weeks after potential infection. Results can be returned between 60 seconds and 2 weeks, depending on the test type.

Why is it important to get tested?

If someone thinks they have been exposed to risk of HIV, they should not wait— there are vital benefits to finding out they have HIV as soon as possible. Firstly, they will be able to start treatment as soon

as they need it, which makes it more effective in helping them live a long, healthy and active life. Secondly, if they know they have HIV they can take the right steps to prevent passing it on to others by practising safer sex. Once treatment has reduced their viral load to undetectable levels (this usually takes around six months) there is no longer any risk of them passing on HIV, even when having sex without a condom.

What are the benefits of HIV treatment?

HIV treatment is known as anti-retroviral therapy (ART) and is extremely effective. An HIV positive person on treatment can lead a full and active life and, if diagnosed promptly, has a normal life expectancy.

HIV treatment also has preventive benefits. People who take HIV medication daily as prescribed can achieve an 'undetectable' viral load. Achieving and maintaining an undetectable viral load means they cannot pass the virus on to others, even if they are not using condoms. 96% of people living with HIV who are on treatment in the UK have an undetectable viral load. This has been really important in preventing the spread of HIV and reducing HIV stigma.

There may be some side effects from treatment, but these are less common with newer treatments and are increasingly well managed. Some people living with HIV also experience problems which cannot be helped by their HIV treatment (such as emotional and psychological difficulties). Those who do not know they have HIV until



they have had it for a long time are at a much higher risk of other long-term illnesses and mortality. This is why it's always best to know your HIV status and get tested if you feel you may have been at risk.

Treatment also prevents vertical transmission of HIV —in the UK today, most women with HIV will give birth to HIV negative babies because they are receiving HIV treatment during their pregnancy.

Why do some people find it difficult to tell others they have HIV?

Not everyone wants to talk about their personal health information, and that includes some people with HIV. Unfortunately, in today's society there is also still a lot of stigma around HIV and many people hold myths and misconceptions about HIV and how it is transmitted. Some people also hold prejudicial views about people living with HIV. This means many people living with HIV prefer not to tell others about their HIV status because they have fears about how people will react.


Can people with HIV still work?

Effective HIV treatment means most people diagnosed nowadays with HIV are able to work just like everyone else. It is illegal to discriminate against someone in recruitment or employment because they are living with HIV.

People living with HIV can do almost any job, including working in the medical profession. However, because of the need to take regular medication people living with HIV cannot join the army, navy or air force. This also applies to a number of other long-term health conditions but the rules may change in the future.

Can people living with HIV have relationships with people who are HIV negative?

person and an HIV negative person cannot enjoy a relationship together, and many do. people living with HIV in the UK have an



undetectable viral load and cannot pass on HIV during sex, even when not using condoms. If someone living with HIV doesn't have an undetectable viral load, they can use condoms or their partner can take PrEP to prevent HIV transmission.

Both HIV negative and HIV positive people should also consider using condoms and undergo regular sexual health checks, particularly when embarking on new relationships, to protect against other STIs.

FAQS ABOUT TEACHING WITH THIS RESOURCE

Is it likely that I will have a student living with HIV in my class?

There are just under 1,000 children living with HIV in the UK. The number of children affected by HIV - i.e. they have a family member living with HIV - is estimated to be much higher, at around 25,000. So it is certainly possible that you may have a student living with or affected by HIV in your class. A survey of paediatric HIV health teams in 2015 showed that in 89% of cases, schools had not been informed that they had a pupil living with HIV. It is therefore important when teaching RSE to be aware that there may be students living with or affected by HIV in the room and to ensure the correct information is provided in a non-stigmatising manner.

What should I do if a student tells me that they or a family member has HIV?

Firstly it is important to be aware that a child living with HIV in a school:

- Poses no risk
- Presents no additional insurance issues
- Requires no additional resources.

What they do face is a high level of stigma.

It is important to be aware of the impact that this stigma can have on their wellbeing, and the additional complications that managing a long-term health condition may present to a family.

The first time you think about how to deal with a student telling you that they or a family member have HIV should not be the first time it happens. The CHIVA guidance on 'HIV in schools' gives useful information on the processes that should be in place to respond to this kind of situation, including: establishing consent if the information has been shared by a third party; holding a meeting to discuss the student's support needs; and drawing up a support plan.

I'm worried I might get inappropriate questions from students if I teach about HIV, what should I do?

You can create a safe learning environment for all pupils and ensure questions are answered appropriately by establishing a group agreement with your class. The DO... lesson guidance has a section on group agreements which is replicated in this pack on page 16. If a question is appropriate, but you don't know the answer, it's absolutely okay to say you don't know but you can help them to find out. You can also field difficult questions by responding with other, more open questions, or by having an anonymous question box for students which gives you more time to review and think of a suitable answer.

I'm not an expert on HIV, is it ok for me to teach it?

Absolutely! You don't need to be an expert to teach about HIV. This pack will give you plenty of the information needed to teach about HIV and related areas, such

as stigma and discrimination, and if you'd like to know more you can check out the resources below:


- NAT browse our 'We Inform' section for information and policy reports about HIV-related issues
- NAM Aidsmap has a range of booklets and information pages providing accessible, comprehensive and accurate information about HIV
- UNAIDS provides useful information and data on HIV in the international context.

Training can also help you become a more confident teacher and it's a great opportunity to meet other teachers who are in the same place as you. Take a look at the **DO... 'Further training'** page to see what the members of the DO... collaboration can offer you.

WHAT ARE KEY THINGS TO REMEMBER WHEN TALKING ABOUT HIV?

DO say HIV and, if relevant, HIV and AIDS.	DON'T say AIDS (unless you really mean it) or HIV/AIDS.
■ DO refer to 'people living with HIV' and to HIV as a long-term condition, remembering that people diagnosed with HIV in good time have the same life expectancy as anyone else.	■ DON'T refer to 'HIV sufferers' or 'HIV victims' or to HIV as a 'death sentence' or a 'terminal disease'.
DO say 'acquisition' and 'acquired' when referring to HIV transmission.	DON'T say 'infected' or 'contracted' when talking about HIV transmission.
■ DO remember lots of people living with HIV are heterosexual (roughly half in the UK) and that HIV disproportionately affects groups that face wider prejudice such as gay and bisexual men, trans people and people from BAME groups.	■ DON'T imply that only gay men can acquire HIV.
■ DO emphasise that people living with HIV can't pass it on if they're on effective treatment. But underline the importance of condoms in preventing all other STIs.	■ DON'T say that people living with HIV must always use condoms if they want to have sex.

BEFORE YOU GET STARTED



DO... has comprehensive <u>lesson</u>

guidance which we'd strongly recommend reading before teaching the lessons in this pack. The guidance contains useful advice and techniques for quality RSE delivery and covers topics like establishing ground rules, confidentiality and support for students. For ease of reference, we've replicated their guidance on establishing a group agreement below but there is also a lot of other useful information, including:

- Confidentiality and young people
- Different learning methods
- Different learning needs
- Start where they are at age appropriateness
- Embedding gender and sexual diversitynot just adding it on
- Promote tolerance and respect for difference and diversity
- Faith and values
- Use of language
- Asking and answering questions

- Assessment and evaluation
- Supporting young people in accessing services guidance.

ESTABLISHING A GROUP AGREEMENT

Why it's needed

Teachers and students feel safer and work more effectively if they have worked together to decide upon a group agreement or set of ground rules. This helps reduce anxiety and embarrassment but also sets the tone for the programme of lessons, allowing everyone to feel that they can participate if they wish. It also reduces the risk of unintended personal 'disclosure' from both students and teachers – it's not appropriate for a teacher to disclose details about their sex life (though some teachers do choose to be open to students about their sexuality).



It's much better to get students involved in creating the group agreement. So maybe start with a couple of ground rules and then ask students to complete the rest e.g. 'What behaviours would you not like to see happen during the programme?'

This group agreement should be one of the very first things you do before you start working through the any lesson plans. You can either ask students to come up with their own group agreement or use the example below as a guide.

EXAMPLE GROUP AGREEMENT

We will be open

We can talk openly and honestly but we shouldn't talk about our own or others' personal/private lives. We can discuss general situations as examples but must not use names or identifying descriptions.

The classroom is a safe space

We can feel safe discussing general issues relating to relationships and sex within this space. And we know that, as long as we are not at risk, our teachers will maintain a certain level of confidentiality. Outside of the classroom, we are aware that other people may feel uncomfortable with such discussions.

We will be nice and respectful

It's okay for us to disagree with another person's point of view but we will not judge, make fun of, or put down anybody.

We won't be forced to get involved

We'll always encourage everyone to get involved in the lesson but no-one will be forced to do anything they don't want to, and no-one will be put on the spot.

Remember, we are all different

We all have different identities, backgrounds and experiences so try to remember that during the lessons.

We will listen to others and share our points of view

Everyone has the right to share their point of view and it will be listened to.

We will try to use respectful language

Nobody should be intentionally disrespectful to others. If we use disrespectful language unknowingly, we will discuss this in class to help each other understand why it's disrespectful.

Asking questions

We know that there are no stupid questions. It's okay not to know everything and it's okay to get things wrong – even if you are the teacher.

SELF-REFLECTION EXERCISE

Teaching about HIV can be challenging because of the topics, opinions and questions that may arise. But the skills it can help to develop are essential and exploration of values and attitudes through the lens of HIV can be highly rewarding for teachers and students. Reflecting on your own personal feelings about HIV, relationships, sex, education and society before entering the classroom, can greatly enhance your teaching.

This self-reflection exercise has been created to make you comfortable about preparing and delivering quality lessons about HIV; it is designed to be used ahead of teaching with this pack.

Click <u>here</u> for five other self-reflection exercises from DO... that you can complete to help you address any concerns or anxieties you have before you teach RSE in the classroom.

ACTIVITY

Think carefully about what you know about HIV and write down your thoughts.

This could include:

- What you were taught at school about HIV
- How HIV is passed on
- Who has HIV
- What HIV is and what AIDS is
- What people living with HIV can and can't do
- What effect HIV has on someone living with HIV.

Once you have written down everything you can think of, have a read through the FAQs about HIV in the next section:

- Was there anything that surprised you?
- Have you learned anything new?
- Where were you right and where were you wrong?
- If you were wrong, what might have influenced your thinking?
- If you were right, where did you get this information?

Take home message:

Unpacking what we know about HIV – particularly in terms of the messages we received in our own relationships and sex education – can help us evaluate where prejudice may have influenced our understanding of the condition.

LESSON PLAN#1 HIV: THE FACTS

IV is not well understood in the UK.

Research conducted by Ipsos MORI found that only 45% of the public can correctly identify all correct routes of HIV transmission without misidentifying incorrect transmission routes. The survey also found an alarming increase in the numbers of people who believe in myths about how HIV is transmitted. Myths about HIV strengthen stigma and discrimination against people living with HIV. Teaching students the facts about HIV enables them to stay healthy in their relationships and combat stigma. This is particularly important for students who may be at greater risk of acquiring HIV, including LGBT+ students.

This lesson would work particularly well if taught following DO...'s <u>Lesson 5 on Safer Sex</u>.

RESOURCES AND LINKS:

- ► NAT
- ► Body and Soul

 'The FACTory' videos
- ► FPA 'HIV'
- ► NHS 'HIV and AIDS'
- ► Terrence Higgins Trust
- NAM Aidsmap

HIV: THE FACTS

KEY LEARNING AIMS

- Understand the transmission routes of HIV and the various methods that can protect people from acquiring HIV
- Increase feelings of responsibility for maintaining and monitoring personal physical health
- Identify, evaluate and independently access reliable sources of information, advice and support for sexual health.

KEY LEARNING OBJECTIVES FOR STUDENTS

Write the lesson objectives on the board (without ALL, MOST, SOME) so you can refer to them later

- ► ALL students will be able to: explain what HIV is and how it can be passed on
- MOST students will be able to: recognise that risk of acquiring HIV can be reduced and are able to identify different HIV prevention methods
- SOME students will be able to: identify and access local health

services for advice and support for HIV prevention and testing.

EQUIPMENT

- Whiteboard or flipchart
- Print outs of prompt cards (one card per group of 5-6 students)
- Access to computers or print outs of information sheet (2-3 copies per group of 5-6 students)
- Paper, felt-tip pens and collage materials.

TEACHER'S NOTES

- ► Ensure you have ground rules set up with the class
- ➤ Familiarise yourself with FAQs on HIV provided in this pack. You can use these as a reference during class in case you're asked a question that you're not sure about
- ▶ Be mindful of the possibility that you may have a student living with or affected by HIV in your classroom
- The aim of this lesson is to impart the key facts about HIV in an engaging way that encourages students to use their own research skills to find out information
- Consider including the before/after assessment/evaluation activity.



ACTIVITIES

STARTER

ACTIVITY 1: STRUCTURED DISCUSSION (5-10 MINS)

- 1. Explain to the class that a recent survey has found that less than half of the general public in the UK know how HIV is passed on.
- 2. Write on the board 'Why might this be a problem?' Ask students to call out their responses and write them on the board.
- 3. Briefly review the responses and make sure these key points have been picked up:
- ▶ So that people know how to protect themselves from acquiring HIV
- ► So that people don't treat others unfairly
- ► To reduce fear (and stigma) around HIV.

MAIN

► ACTIVITY 2: INDEPENDENT RESEARCH (20-30 MINS)

- 1. Explain to the class that the Government has decided that a new public health campaign is needed to address the lack of knowledge about HIV amongst the UK population. They want young people to help with the campaign, and so the class is going to conduct a research project to examine some key topics about HIV in the UK. Mixed ability groups of 5 or 6 are going to be allocated a key topic which they must research. The key topics will be:
- ▶ What is HIV?
- ► HIV in the UK
- ► How HIV is passed on
- ▶ How to find out if you have HIV
- ▶ How HIV is treated.
- 2. Depending on the amount of time you have and whether you have access to the internet, you can ask students to conduct their research using the information sheet provided or using the internet. You could also ask the class to do the research at home for homework and bring to the next session.

If conducting research on the internet, they should use the following websites to find out information on their topics (there is a lot of misinformation on the internet so it is best to use these verified sources):

- ► NAT www.nat.org.uk
- ▶ Body and Soul 'The FACTory' videos https://www.youtube.com/user/bodysoulcharity
- ► FPA, 'HIV' https://sexwise.fpa.org.uk/stis/hiv
- NHS 'HIV and AIDS' https://www.nhs.uk/conditions/hiv-and-aids/
- ► Terrence Higgins Trust www.tht.org.uk
- NAM Aidsmap http://www.aidsmap.com
- 3. Hand out the prompt cards for each key topic (and details of the reputable websites if the task is set for homework) and ask the students to use the information sheet or search the internet links provided to find information on their key topics.




It may be helpful to instruct participants to assign specific roles to each group member to encourage participation (e.g. group leader, researchers, designers, creatives, etc.) This also works to support individual participants either to strengthen or develop a particular skill or to differentiate by ability where some roles may be too challenging for some lower ability or SEN students. Support and check that this is happening.

- 4. If using the internet, show students how to save the search results to use in their presentation so that they have a log of the sources they have used; explain that these can later be used as references. Encourage students to make judgements about sources and their accuracy while choosing subject matter to support their stance.
- 5. Ask students to review what they have gathered to see if it has given them the information they need.

► ACTIVITY 3: PRESENTATION DESIGN (30 MINS)

- 1. Once the research is complete, ask students to think about how they could present their findings to the public and prepare a short presentation. Their presentation could take the form of an infographic, a short video (they could film on their phones), a comic strip, poster or anything else that is visual, eye-catching and can get information across to the public in an accessible way.
- 2. Students should then create their visual presentation in the time remaining with the equipment available. They could also do this task for homework if needed.



PLENARY

► ACTIVITY 4: SHARING THEIR FINDINGS (30 MINS)

- 1. Ask each group to present to the class. When they present what they find they should also be asked to explain where they found their information from, either verbally or as references.
- 2. During the presentations, take note of anything you think is not correct or has been misunderstood. At the end of all the presentations return to these points and discuss the facts to ensure that all students are given correct information on all the topics.
- 3. Answers to the questions within the prompt cards are provided in the worksheet. You can use this information to check the accuracy of the answers that students provide in their presentations. You can also use the FAQs provided at the beginning of this pack for further reference.
- 4. You can then explain that by conducting their own research, students have contributed to improving their knowledge about HIV. (You may find it useful to come back to the idea of a public information campaign when teaching Lesson 3 Taking Action on HIV Stigma).



If the students are happy for you to do so, please do send us their presentations. We'll announce a winner for each topic on World AIDS Day (1st December) every year and each winning presentation will be featured on our World AIDS Day website.

You can email presentations to info@nat.org.uk or post them to NAT, Second Floor Aztec House, 397-405 Archway Road, London, N6 4EY.

ASSESSMENT AND EVALUATION



ASSESSMENT:

Ask students to complete the sentence: 'One thing I know now that I didn't know before this lesson is...'



EVALUATION:1

When one group is presenting their research findings, ask the other groups to assess their peers by either completing a peer assessment sheet below OR considering the following questions and providing verbal feedback:

- Did the presentation contain accurate and relevant information?
- Was the information presented in an interesting and engaging way?
- ▶ Did the presentation include well-articulated personal reflections and ideas?
- Were questions answered appropriately?



The peer assessment sheet on the next page enables students to rate their own performance and their peers. Peers should assess first, with the student conducting their own self-assessment at the end. Students should choose an overall verdict of basic, better, or best based on whichever category they have used most for the assessment criteria. For the final level, you can then use your own judgement based on the presentation, self and peer assessment grades to determine the overall grade.

OPTIONAL EXTENSION ACTIVITIES

- The presentations which your students have designed can be used to form a classroom display which will reinforce their learning and act as a reminder of the key facts about HIV.
- 2. Ask students to conduct research with other classes or their family and friends to find out their levels of HIV knowledge. They could test them by asking them to complete a quiz, or design a questionnaire to get their views.
- Contact your local sexual health clinic and ask them to visit the school to speak
 to students in more detail about how they can access HIV prevention methods
 and testing.



ASSESSMENT CRITERIA FOR HIV PRESENTATION

Name	Final Level	
Self-Assessment Level Awarded	Peer Assessment Level Awarded	
Comments:		

	BASIC	BETTER	BEST
Appropriate selection of relevant information	Contains little or none of the required information.	Contains most of the required information.	Contains all or almost all of the required information.
Appropriate interpretation of relevant information	Shows weak understanding in selecting and interpreting appropriate information.	Shows fair understanding in selecting and interpreting appropriate information.	Shows clear understanding in selecting and interpreting appropriate information.
Design	Information is presented but not in a logical, visually attractive or clear way.	Information is clearly laid out with mostly suitable design/presentation to enhance presentation.	Information is well supported with suitable design/presentation. If a visual presentation style is chosen, it is visually appealing using appropriate pictures that complement the text / narrative.
Keywords	Some keywords are incorrectly explained.	Most keywords are explained.	All keywords are explained.
Referencing	Some inappropriate or inaccurate sources of information used.	Recommended websites used.	Recommended websites used as well as additional, appropriate sources of information which are clearly explained.

	Peer Assessment Level	Peer Assessment Level	Peer Assessment Level	Self Assessment Level	Final Level
Verdict on presentation overall (Basic, Better, or Best)					

PROMPT GARDS

▶ GROUP 1 — WHAT IS HIV?

- ▶ What do the letters 'HIV' stand for?
- ▶ Are HIV and AIDS the same thing?
- ► What does the HIV virus look like under a microscope?
- What symptoms might someone experience if they have recently acquired HIV?
- ▶ What are the symptoms of HIV if left untreated?

► GROUP 2 — HIV IN THE UK

- When was the first case of HIV diagnosed in the UK?
- ► How many people are living with HIV in the UK?
- ► How has this changed over time?
- How many people were diagnosed with HIV last year?
- ▶ How does HIV affect young people?

► GROUP 3 — HOW HIV IS PASSED ON

- ► What are the different ways that HIV can be passed on?
- ► How can HIV not be passed on?
- What are the different ways to prevent HIV from being passed on?
- ▶ What else can HIV prevention methods protect you from?
- Where can you go to access HIV prevention methods?

► GROUP 4 — HOW TO FIND OUT IF YOU HAVE HIV

- Why might someone think they might have HIV?
- Where can you go to find out if you have HIV?
- ▶ How long does it take to find out if you have HIV?
- ► How often should you be checking if you have HIV?

► GROUP 5 — HOW HIV IS TREATED

- ▶ What is HIV treatment called?
- ► How does HIV treatment work?
- ► What are the benefits of taking HIV treatment?
- ▶ What does U=U mean?
- ➤ Are there any side-effects of HIV treatment?



FACTS ABOUT H

The Human Immunodeficiency Virus (HIV) was first discovered in 1987. Scientists identified it as the cause of AIDS (Acquired Immune Deficiency Syndrome) - a disease which had been killing people by the thousands across the world.

HIV and AIDS are not the same thing. When someone has HIV, this means the virus is living in their body. A person is considered to have developed AIDS when their immune system is so weak it can no longer fight off a range of diseases with which it would normally cope.

When a person first gets HIV, their symptoms might resemble those of a heavy cold or flu. They commonly involve multiple symptoms that all occur at the same time. They last about a week and then resolve.

The symptoms of HIV can differ from personto-person and some people may not get any symptoms at all for many years.

Without treatment, the virus will get worse over time and damage the immune system. A person living with HIV at a late stage of infection is more likely to get serious infections that they would otherwise be able to fight off. If a person develops certain serious infections, they are said to have AIDS.

SYMPTOMS CAN INCLUDE:

- WEIGHT LOSS
- CHRONIC DIARRHOEA
- NIGHT SWEATS
- ► A FEVER
- A PERSISTENT COUGH
- ► MOUTH AND SKIN PROBLEMS
- REGULAR INFECTIONS
- SERIOUS ILLNESSES OR DISEASES

HOW HIV IS PASSED ON ▶►

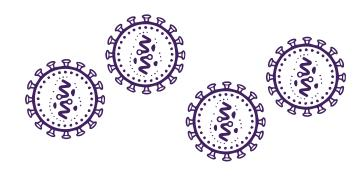


HIV IS AN INFECTIOUS DISEASE WHICH MEANS IT CAN BE PASSED ON FROM ONE PERSON TO ANOTHER.

HIV CAN BE PASSED ON THROUGH **SOME BODILY FLUIDS** SUCH AS SEMEN, VAGINAL FLUIDS, BLOOD, AND BREAST MILK.

THE MOST COMMON WAY HIV IS TRANSMITTED IS THROUGH SEX WITHOUT A CONDOM. IT CAN BE PASSED ON THROUGH DIRECT SHARING OF INFECTED NEEDLES OR OTHER INJECTING DRUG EQUIPMENT. A SMALL NUMBER OF PEOPLE LIVING WITH HIV IN THE UK ACQUIRED IT BEFORE OR SOON AFTER BIRTH ('VERTICAL' TRANSMISSION).

HIV CANNOT BE PASSED ON THROUGH DAY-TO-DAY CONTACT, OR KISSING, SPITTING OR SHARING A CUP OR PLATE.



CLEAN NEEDLES

People who inject drugs should always use clean needles to avoid acquiring HIV from others.

CONDOMS

When used correctly, condoms worn on the penis or condoms worn in the vagina or anus are effective against HIV transmission when having vaginal or anal sex. Condoms can also protect against other STIs and pregnancy.

Free condoms are available at sexual health clinics. Condoms can also be purchased online or in pharmacies and supermarkets.

TESTING

Getting tested regularly for HIV if you are sexually active means that you can be sure of your HIV status.

If you know you are HIV positive you can access treatment to prevent you passing HIV on to others and to stop you from getting sick. If you are HIV negative then you can continue to take steps to protect your sexual health.

Tests are free and confidential at sexual health clinics. Self-testing kits can be ordered online for those who would rather test at home.

PREP AND PEP

PrEP and PEP are pills that you can take to avoid getting HIV. PrEP is taken before having sex, and it stops transmission of HIV even if having sex without condoms. However, unlike condoms, PrEP does not protect against other STIs or pregnancy.

PEP is taken if you've had sex without a condom and think there was a risk that you've been exposed to HIV. It is effective up to 72 hours after exposure to HIV.

PEP is available on prescription from your GP or hospital. PrEP is not yet routinely available on the NHS but some people can access it via medical trials or buy it online.

HOW TO PREVENT

UNDETECTABLE

If a person living with HIV has an 'undetectable' viral load because they are on treatment, then they are non-infectious and they can't pass HIV on.

HIV organisations across the world are supporting a campaign called 'U=U' which means 'Undetectable equals Untransmittable'. This is a campaign to publicise the fact that a person living with HIV who has an undetectable viral load cannot transmit HIV to their partners.



TESTING FOR HIV

If someone thinks they have put themselves at risk of HIV infection, they should go and get a free and confidential HIV test at their local sexual health clinic or order a self-testing kit online if they prefer to test at home. Someone may believe they have been exposed to HIV if they have had sex without using a condom or PrEP, or if they have injected themselves using a needle previously used by someone else.

It is possible to get an HIV test with accurate results from 4 weeks after potential infection. Results can be returned from between 60 seconds to 2 weeks, depending on the test type.

Guidance recommends that people in highrisk groups who are having unprotected sex with new and casual partners should test every 3 months. High-risk groups include black African people and gay and bisexual men. However, anyone who is sexually active should be getting an HIV test at least once a year.



1981

The first case of AIDS was reported in the UK.

1987

The HIV is discovered by scientists in France and the USA.

2005

People continued to acquire HIV so new diagnoses steadily increased reaching a peak of almost 8000 in 2005.

2018

There are now around 100,000 people living with HIV in the UK. The latest figures show that 4,363 people were diagnosed with HIV in the UK in the last year.

LINE

1990s

The number of people living with HIV increased significantly due to the introduction of HIV treatment which meant that people were no longer dying of AIDS.

2017

It was reported that there has been a significant decline in new diagnoses of HIV for the first time as a result of increased testing, using HIV treatment as a prevention method and the use of PrEP by HIV negative people.

HIV TREATMENT

HIV treatment is called anti-retroviral therapy (ART for short). It may also be referred to as anti-retroviral treatment or highly-active anti-retroviral therapy/treatment (HAART).

ART stops the HIV virus from replicating so it cannot damage the immune system. ART suppresses the virus to very low levels to the point where it can no longer be picked up by a test – this is when someone is described as having an 'undetectable' viral load.

HIV treatment is extremely effective and an HIV positive person on treatment can now lead a full and active life and has a normal life expectancy.

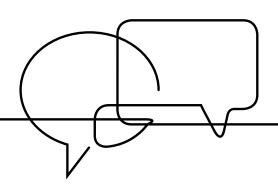
There may be some side effects from treatment, but these are less common with newer treatments and are increasingly well managed. Common side effects include diarrhoea, nausea or vomiting, headache, rash and tiredness. Some people living with HIV also experience problems which can't be helped by their HIV treatment (such as emotional and psychological difficulties) but the benefits of being on treatment are huge.

Those who do not know they have HIV until they've had it for a long time are at a much higher risk of other long-term illnesses and may not live as long as other people. This is why it's always best to know your HIV status and get tested if you think you could have been exposed to HIV.

HIV treatment also has preventive benefits. Effective HIV treatment reduces the level of HIV in the body to what is clinically referred to as an 'undetectable viral load' (this normally takes around six months from starting treatment). If someone's viral load is undetectable, that means that they cannot pass on HIV, even when having sex without condoms.

Treatment also prevents vertical transmission of HIV —in the UK today, most women with HIV will give birth to HIV negative babies because they are receiving HIV treatment during their pregnancy.

There are just under 1,000 young people living with HIV in the UK. The majority of these young people acquired HIV through vertical transmission and have lived with it since birth. Growing up with HIV can be difficult for young people. They may feel unable to talk about HIV with friends, siblings and other family members for fear of stigma. It can also present extra concerns when considering relationships, school and accessing healthcare.



LESSON PLAN #2 LIFE WITH HIV

IV is a highly stigmatised condition and experiences of direct discrimination are common amongst people living with HIV. Many people living with HIV choose to keep their HIV status private as a result of this. Encouraging students to empathise with the experiences of people living with HIV gives them the opportunity to consider how their own identity is influenced by other people's perceptions of them, understand the right to privacy, and recognise the impact of stereotyping, bullying and discrimination on individuals and communities.

There is considerable crossover between this lesson and DO...'s <u>Lesson 1: Let's Start with You</u>. You could teach this lesson after having taught the DO... lesson, or mix-and-match the activities to adapt the DO... lesson to have a focus on HIV.

RESOURCES AND LINKS:

- ► NAT 'Real Life

 Stories' of people
 living with HIV.
- ► BBC Three video

 'Things not to say to
 someone who's HIV
 positive' provides
 insight into the
 questions people living
 with HIV would rather
 not be asked
- ▶ Body & Soul's 'Life in my Shoes' this is a six-lesson resource based around a film 'Undefeated' which focuses on HIV stigma and increasing empathy amongst students for people living with HIV.
- ► Bish 'How Do You Feel About You' discusses self-esteem more generally.

LIFE WITH HIV

KEY LEARNING AIMS

- Recognise that identity is affected by a range of factors, including the media and a positive sense of self
- Understand the impact of stereotyping, prejudice, bigotry, bullying, and discrimination on individuals and communities living with HIV
- Exhibit respect and supportive behaviour towards people living with HIV.

KEY LEARNING OBJECTIVES FOR STUDENTS

Write the lesson objectives on the board (without ALL, MOST, SOME) so you can refer to them later:

- ALL students will be able to: identify things that make people living with HIV feel good or bad about themselves
- ► MOST students will be able to: demonstrate empathy and be able to model positive behaviours towards people living with HIV
- ➤ **SOME** students will be able to: champion the rights of people living with HIV to live without stigma and encourage others to be good allies.

EQUIPMENT

- Whiteboard or flipchart
- Print outs of scenario cards (two copies of each)
- Coloured pens and paper
- Post-it notes.

TEACHER'S NOTES

- Ensure you have ground rules set up with the class
- Familiarise yourself with FAQs on HIV provided in this pack. You can use these as a reference during class in case you're asked a question that you're not sure about.
- Be mindful of the possibility that you may have a student living with or affected by HIV in your classroom
- Let students choose their own partners for the activities in this lesson
- The aim of this lesson is to encourage students to empathise with the experiences of people living with HIV
- Consider including the before/after assessment/evaluation activity.



ACTIVITIES

STARTER

ACTIVITY 1: STRUCTURED DISCUSSION (10-15 MINS)

- 1. In pairs, ask students to think about two questions the first is 'Why are people sometimes judged?' and the second is 'Why do people sometimes judge others?'. Ask them to discuss what might happen and how that person might feel. Explain that they might have some personal experience of this which they can use as inspiration, but they should describe these as general situations without using names or identifying descriptions (as per the ground rules).
- 2. Ask students to share the examples they've come up with and write these on the board.
- 3. Ask students the following questions:
- Are you surprised by any of these examples?
- Why do you think people behave in this way?
- ▶ How might they behave differently?

TIP

When students are discussing the questions you've posed to them, you can use this as an opportunity to explain the term 'stigma' to them. If they give examples of people judging others on the basis of their gender identity, skin colour, sexual orientation, etc. you can explain that these are all examples of prejudice and that there are different names for different prejudices – e.g. transphobia, racism, sexism, homophobia etc. When people living with HIV are judged and treated badly because of prejudice and assumptions about HIV, we call this 'HIV stigma'.

MAIN

► ACTIVITY 2: SCENARIO CARDS (15 MINS)

Below is an in-depth realistic scenario with a series of questions which students should answer. The questions should encourage students to feel empathy with the characters and understand the impact that stigma can have on individuals and groups of people. There are also notes available for you for every scenario to aid the discussion.



...the characters in the first two scenarios are purposefully non-gendered, and none of the scenarios make any reference to ethnicity or sexual orientation. This is to give students the chance to think about how they imagine the characters, and consider any assumptions they may make about them.

- 1. Ask the students in pairs to join another pair so they are now in groups of 4. Print off copies of each of the scenarios and place them in different parts of the room.
- 2. Each group will take turns at a different scenario (there will probably be two groups per scenario), discuss their answers and then draw a picture of the person featured and write their responses to the questions inside or around them in thought bubbles.
- 3. After having spent about 5-6 minutes on each scenario, ask students to return to their seats. Each group should present their drawings to the class and display them at the front for comparison.
- 4. Ask the class to discuss the similarities and differences between their responses, and whether any of the other group's responses has changed their mind about a particular question. For each scenario discuss what identity the students imagined the person might have, e.g. ethnicity, sexual orientation, gender identity etc. Challenge assumptions and encourage students to explore why they might think this.

PLENARY

► ACTIVITY 3: SELF-REFLECTION (10 MINS)

- 1. Ask students to reflect on what they have learned in this lesson about the impact of judging others and treating people badly because they are different.
- 2. Ask them to write on a post-it note one way they will try to be mindful of this in the future. You can give them example phrases such as:
- I will be mindful to...
- I will always try to...
- I will take care to...
- I will take care not to...
- I need to...
- ► I will celebrate...
- 3. They can take a photo of the post-it on their phones [if they have them] and share it with us on social media @NAT_AIDS_Trust (Twitter), @nationalaidstrust (Instagram) or NAT (National AIDS Trust) (Facebook). You can use the hashtag #MyHIVPledge. The post-its could also form a classroom display to serve as a reminder to the class.

ASSESSMENT AND EVALUATION



The plenary activity is a great way of assessing what students have learned from the lesson. Alternatively, you could also ask students to complete post-it notes with 'Think', 'Feel', and 'Do' on as they exit the lesson. They should share one thing they think as a result of the lesson, one thing they feel as a result of the lesson and one thing they will do as a result of the lesson.



Ask participants to respond to simple evaluation questions using their bodies. For example; hands up/hands down; thumbs up/thumbs down; stand up/sit down; stand in different corners of the room with each corner representing a different response (e.g. great/good/ok/not very good).

Try using questions such as:

- What did you think of today's lesson? (Good, OK, Not so good)
- Did you learn anything new in this session? (Yes, No)
- ► Which activity did you find most useful? (List of activities)

If you need evidence of learning / impact you can nominate someone to count and write down numbers of responses.

OPTIONAL EXTENSION ACTIVITIES

- Invite a guest speaker living with HIV to talk to students about their experience of living with HIV. If you are based in London, Brighton or Glasgow you could get in touch with <u>THT's Positive Voices</u> project to arrange a speaker. Alternatively, see if there is a local HIV organisation in your area that might be interested in visiting your school by checking <u>NAM Aidsmap's E-atlas</u>.
- 2. Body & Soul's educational resource 'Life In My Shoes' consists of a central film, 'Undefeated', and a comprehensive set of activities associated with the film that can be used either independently or as a learning journey through 5 distinct stages. You can develop what students have used in this lesson further by watching the film and having a class discussion, or using some of the activities in their pack. Watch the trailer here.

SCENARIO 1 — JORDAN


I've been living with HIV for 6 years now. When I got the test result back as positive, I was so upset. I hated myself at first, but I've now come to terms with my diagnosis and I have stopped feeling bad about myself because of it. It helps knowing that HIV isn't a death sentence any more – in fact, I have a normal life-expectancy and because I have an undetectable viral load I can't pass on HIV, even if I have sex without condoms.

My family are super supportive and I haven't felt the need to tell my employer because I'm really healthy and my HIV doesn't affect my work. One thing that is tough though is the way the media talks about HIV. The only time I ever see HIV in the news is either when there's a feature about an African country (you'd think that HIV doesn't exist in the UK!) or if someone living with HIV has done something criminal - I don't understand why, even when the story has nothing to do with HIV, the person is often identified as being HIV positive. It's depressing because there are so many people living with HIV in the UK who are just leading normal lives and our stories never get told.

Saying that, I try not to get too down about the lack of understanding about HIV. I go to a support group at my clinic every fortnight and I always leave feeling great about myself and ready to take on the world. I've also started volunteering with a charity to speak to young people about HIV – I think education is key to tackling the fear and ignorance that surrounds HIV.

THINK ABOUT:

- Who (or what) in this story is making Jordan feel good?
- Who (or what) in this story is making Jordan feel bad?
- Why do you think Jordan has told some people about their HIV and not others?
- Why do you think how people living with HIV are talked about in the media is important to Jordan?
- What are your feelings towards Jordan after reading their story?



SCENARIO 2 — ALI


I've had a terrible week. I'd been switched onto some new meds a couple of weeks ago, and they've taken some getting used to. I decided I would tell my boss about my HIV, so that I can get time off to go to my GP and clinic whilst I was still adjusting to my new treatment. I was a bit nervous about how they would react but I knew that HIV is classified as a disability under the law and they're not allowed to discriminate against me.

Seems they didn't know about that though. When I told my boss his face went pale. He told me that I'd put our customers at risk by not telling him earlier, and that they'd need to conduct a risk assessment. I knew that was completely unnecessary – you can't get HIV from day-to-day contact – but they insisted. Yesterday I was called into the office and fired.

I know I could take them to court for discrimination, but I'm not sure if I can face the stress and the expense. The most frustrating thing is that it shouldn't have to come down to taking people to court – if people were just better educated, they wouldn't be scared of HIV. It's so exhausting having to deal with prejudice every day.

THINK ABOUT:

- Who in this story is making Ali feel bad?
- Why do you think Ali's boss reacted the way he did?
- What impact do you think this discrimination has had on Ali?
- Where might Ali be able to get support?
- What are your feelings towards Ali after reading their story?



SCENARIO 3 — KAYA


When I was diagnosed with HIV 18 years ago I was devastated: I thought I wouldn't live to see my young children grow up and that HIV would have a terrible impact on my life. I realise now how wrong I was. HIV has never been a barrier to me doing anything - in fact I've had two more children, both of whom are HIV negative and I expect to live into old age like anyone else.

Telling other people can still be hard, because I'm worried about how they'll react. You can be pleasantly surprised though. My best friend was fantastic when I told her – she said that she loved me and that she was there to support me in whatever way I wanted. She was also really conscious of the fact that this was my personal information and she didn't tell others about my HIV status without my permission.

The people who don't react well are usually like that because they don't know anything about HIV and they're scared. That's understandable, but it's not fair that people living with HIV should have to do all the educating. I think the Government needs to do more to educate people about HIV.

THINK ABOUT:

- Who (or what) in this story is making Kaya feel good?
- Who (or what) in this story is making Kaya feel bad?
- Why might Kaya be worried about how people will react when she tells them she has HIV?
- What was good about the way Kaya's best friend reacted when told about HIV?
- What are your feelings towards Kaya after reading her story?



TEACHER'S NOTES

These notes will help you to break down the scenario into various topics so that you can identify areas to explore in more depth with your students. Topics you could consider discussing relating to the scenario are in [square brackets] and further discussion prompts are included below.

SCENARIO 1

JORDAN

I've been living with HIV for 6 years now. When I got the test result back as positive, I was distraught. I hated myself at first **[self-stigma]**, but I've now come to terms with my diagnosis and I have stopped feeling bad about myself because of it. It helps knowing that HIV isn't a death sentence any more – in fact, I have a normal life-expectancy and because I have an undetectable viral load I can't pass on HIV, even if I have sex without condoms.

My family are super supportive and I haven't felt the need to tell my employer because I'm really healthy and my HIV doesn't affect my work **[right to privacy]**. One thing that is tough though is the way HIV is portrayed in the media. The only time I ever see HIV in the news is either when there's a feature about an African country (you'd think that HIV doesn't exist in the UK!) or if someone living with HIV has done something criminal – I don't understand why, even when the story has nothing to do with HIV, the person is often identified as being HIV positive **[impact of media on identity]**. It's depressing because there are so many people living with HIV in the UK who are just leading normal lives and our stories never get told.

Saying that, I try not to get too down about the lack of understanding about HIV. I go to a support group at my clinic every fortnight and I always leave feeling empowered and ready to take on the world. I've also started volunteering with a charity to speak to young people about HIV – I think education is key to tackling the fear and ignorance that surrounds HIV **[ignorance and stigma]**.

TEACHER'S PROMPTS

Who (or what) in this story is making Jordan feel good?

Students should recognise the support that Jordan has received from their family and their support group, and how this has helped increase their self-worth. It's likely that Jordan gets different kinds of support from these different people – knowing that their family love them regardless of their status is really important, but it can also be really helpful to speak about their experiences of HIV with others who know how Jordan feels because they are HIV positive too. Students might also discuss how Jordan's understanding of HIV makes Jordan feel better because they know that they can still live a long and healthy life, and effective treatments mean they can't pass on HIV.

Who (or what) in this story is making Jordan feel bad?


Students should be able to recognise that Jordan does not like the narrow way that the media portrays people living with HIV. Students might also recognise that Jordan initially experienced self-stigma after their diagnosis – "I hated myself at first". Self-stigma arises when people living with HIV internalise the prejudicial messages they receive from peers and society. Ask students why they think people living with HIV might experience self-stigma.

Why do you think Jordan has told some people about their HIV and not others?

Students might discuss that Jordan doesn't feel the need to tell their employer because their HIV doesn't affect their work. Jordan shares this information with people who can offer them support, such as their support group and family. Students should recognise that people living with HIV have a right to privacy and do not need to tell others about their HIV unless they think it's relevant.

Why do you think the portrayal of people living with HIV in the media is important to Jordan?

Ask students how they think the media might influence young people like them – whether it's how young people are portrayed, photo-shopped images of models or pressure to have the right phone/clothes etc. Following this discussion, students should identify that Jordan feels that the media provides limited representation of people living with HIV. This might make the public think that HIV doesn't exist in the UK,



or only bad people get HIV. How might the media portray people living with HIV in a more positive light? What impact would this have on people living with HIV?

What are your feelings towards Jordan after reading their story?

Students should empathise with Jordan because the media can shape their identity and influence their feelings too. They might also be supportive of Jordan's decision to educate others about HIV in order to tackle stigma.

SCENARIO 2

ALI

I've had a terrible week. I'd been switched onto some new meds a couple of weeks ago, and they've taken some getting used to [treatment side-effects]. I decided I would tell my boss about my HIV, so that I can get time off to go to my GP and clinic whilst I was still adjusting to my new treatment. I was a bit nervous about how they would react but I knew that it's illegal for them to discriminate against me for having HIV [Equality Act].

Seems they didn't know about that though. When I told my boss his face went pale. He told me that I'd put our customers at risk by not telling him earlier, and that they'd need to conduct a risk assessment. I knew that was completely unnecessary - you can't get HIV from day-to-day contact - but they insisted. Yesterday I was called into the office and fired **[employment discrimination]**.

I know I could take them to court for discrimination, but I'm not sure if I can face the stress and the expense. The sad thing is I'm probably going to be more cautious about telling anyone about my HIV now. It's so exhausting having to deal with prejudice every day [impact of discrimination].

TEACHER'S PROMPTS

Who in this story is making Ali feel bad?

Students should recognise that Ali's employer has discriminated against them. Discrimination against people living with HIV is illegal under the Equality Act 2010 (and previously under the Disability Discrimination Act 1995). Students might recognise that this treatment is unfair because there is no risk of Ali passing on HIV to their customers. They might also mention that Ali's boss did not consider Ali's feelings or try to find out more about HIV.

Why do you think Ali's boss reacted the way he did?

Students might suggest that Ali's boss is scared of HIV and worried that Ali is a risk to his customers. They might also suggest that Ali's boss had preconceptions about people living with HIV that may have affected the way he treated Ali. Some people believe inaccurate myths about HIV and how it is passed on. Students should recognise that fear and ignorance contribute to discrimination.

What impact do you think this discrimination has had on Ali?

Students will see that Ali's experience has made them more nervous about being open about their HIV status. Students should also mention how Ali feels "exhausted" by the stigma; they might discuss the impact that discrimination can have on people's mental health.

Where might Ali be able to get support?

Students can discuss this with each other and use their phones to do some research about support services. Ali might want to seek legal advice. Also HIV support organisations usually offer a range of support, including 1-2-1 peer support, workshops on telling others about your HIV and various social activities that can make people feel better about themselves and reduce isolation. Support can also be found through online services or helplines like THT Direct. Ali might also find it useful to read information and quides online for people living with HIV.

What are your feelings towards Ali after reading their story?

Students might talk about feeling sorry for Ali because of the horrible experience they've had at work. How do they think people or organisations might make it easier for people living with HIV to tell others about their HIV status? For individuals, this could include discussing HIV openly with others, wearing a red HIV ribbon, or posting on social media about HIV. For organisations, it could include having HIV-friendly policies, displaying posters and information about HIV in public, and providing HIV training to their staff.

SCENARIO 3

KAYA

When I was diagnosed with HIV 18 years ago I was devastated: I thought I wouldn't live to see my young children grow up and that HIV would have a terrible impact on my life [misconceptions about HIV]. I realise now how wrong I was. HIV has never been a barrier to me doing anything - in fact I've had two more children, both of whom are HIV negative [ability to have children] and I expect to live into old age like anyone else.

Telling other people can still be hard, because I'm worried about how they'll react **[stigma]**. You can be pleasantly surprised though. My best friend was fantastic when I told her – she said that she loved me and that she was there to support me in whatever way I wanted. She was also really conscious of the fact that this was my personal information and she didn't tell others about my HIV status without my permission **[right to privacy and confidentiality]**.

The people who don't react well are usually like that because they don't know anything about HIV and they're scared. That's understandable, but it's not fair that people living with HIV should have to do all the educating. I think the Government needs to do more to educate people about HIV.

TEACHER'S PROMPTS

Who (or what) in this story is making Kaya feel good?

Students should identify that Kaya's best friend made her feel good by supporting her and protecting her confidentiality. They might also discuss how Kaya's realisation that she can have children and live a long life whilst living with HIV will make her feel good.

Who (or what) in this story is making Kaya feel bad?

Students should recognise that the stigma surrounding HIV makes Kaya feel bad because she finds it difficult to tell others about her condition. Some people react badly, and Kaya doesn't think it should be her responsibility to educate all of them. She thinks the Government should be doing more.

Why might Kaya be worried about how people will react when she tells them she has HIV?

Encourage the students to think back to the first activity they did in this lesson – why do they think people judge others? Kaya mentions that people who react badly are those who don't know enough about HIV. There are clearly a lot of people who don't know very much about HIV and this can make it difficult for people living with HIV to be open about their status.

What was good about the way Kaya's best friend reacted when told about HIV?

Kaya's best friend responded in a loving and supportive way – this was really important because Kaya had already mentioned that she finds it tough telling other people about her HIV and she is nervous about how they might react. Kaya's best friend clearly understood this and behaved with empathy. She also protected Kaya's right to confidentiality – this is really important for people living with HIV as their HIV status is private information and should only be shared with their permission.

What are your feelings towards Kaya after reading their story?

Students might express understanding towards Kaya's fears about confidentiality and telling others, and recognise that they should model the behaviour of Kaya's best friend should anyone tell them they are living with HIV. They might also agree with Kaya that more needs to be done to educate others about the realities of HIV today, and that responsibility shouldn't lie solely with people living with HIV.

LESSON PLAN #3 TAKING ACTION ON HIV STIGMA

ountries around the world, including the UK, have pledged to eliminate HIV stigma by 2020. Schools can contribute to these efforts by providing information on HIV and adopting participatory learning approaches that can help students to identify and challenge HIV stigma. Teaching that HIV stigma can manifest at the individual, community and societal level enables students to recognise the multifaceted nature of discrimination and how they, as active citizens, can oppose and reduce HIV stigma.

RESOURCES AND LINKS:

- NAT HIV <u>Activists</u> Network
- ► HIV Conversations is a website featuring conversations with people living or working with HIV all of whom work in different ways to improve the lives of people living with HIV
- Youth Stop AIDS are a youth-led movement campaigning for a world without AIDS
- ► Equality and Human Rights Commission 'Champions' this video features young people who are working with the Commission as equality and human rights champions, pledging to take action to tackle discrimination.

TAKING ACTION ON HIV

KEY LEARNING AIMS

- Understand the unacceptability of HIV stigma and discrimination
- Learn the history of HIV activism and recognise their role as active citizens in countering HIV stigma and discrimination
- Recognise the need to challenge stigma and discrimination and know of ways to safely do this when they witness or experience it in their own lives.



KEY LEARNING OBJECTIVES FOR STUDENTS

Write the lesson objectives on the board (without ALL, MOST, SOME) so you can refer to them later:

- ALL students will be able to: recognise how other forms of stigma and discrimination, such as homophobia and racism, have influenced attitudes towards people living with HIV
- ► MOST students will be able to: explain the role of activism in changing attitudes towards people living with HIV within society at large
- ➤ **SOME** students will be able to: act upon this knowledge by engaging in their own HIV activism.

EQUIPMENT

- Video screening equipment
- Print outs of HIV timeline cards (one per group of 4 students)
- Flipchart paper and pens.

TEACHER'S NOTES

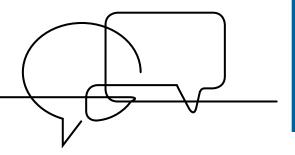
- Ensure you have ground rules set up with the class
- ➤ Familiarise yourself with the FAQs on HIV provided in this pack. You can use these as a reference during class in case you're asked a question that you're not sure about
- ▶ Be mindful of the possibility that you may have a student living with or affected by HIV in your classroom
- ➤ The aim of this lesson is to enable students to become active citizens in challenging HIV stigma and discrimination
- Consider including the before/after assessment/evaluation activity.

ACTIVITIES

STARTER

ACTIVITY 1: VIDEO DISCUSSION (15-20 MINS)

- 1. Explain that you are going to be discussing how we, as individuals, can make a difference in the fight against HIV. HIV has a long history of activism, and the following videos give a taste of what that activism has looked like and why it has taken place.
- 2. Ask students to consider the following questions whilst watching the videos:
- ▶ How do you think people felt at the time when HIV first appeared in the US?
- Why do you think the US government was so slow to respond to the HIV epidemic?
- What different tactics can you see the activists using?
- What impact do you think the activism featured in these videos has had?
- How do you think activism might have changed since the 1980s?
- How did the videos make you feel?
- 3. Play the following videos to the class (they are both around 2 mins long):
 - a. The first is a trailer to the documentary 'United in Anger', which highlights the work of activist group ACT UP who demanded access to HIV treatments and protested the inaction of government and pharmaceutical companies in the 1980s and 90s. You can access the video here.
 - b. The second is a clip which showcases the campaign for PrEP by NAT alongside other activists when the NHS refused to fund the drug. This video demonstrates that there are still barriers to ending the HIV epidemic and activism is necessary to overcome these. You can access the video here.
- 4. Once you have watched the videos, lead a discussion with the class based on the questions posed above.



TEACHER'S NOTES

The discussion should highlight that the slow response to the HIV epidemic was largely due to who HIV predominantly affected - gay and bisexual men, black Africans and people who inject drugs - people who are already marginalised in society. Discuss how historical, cultural and religious attitudes towards sex and LGBT people influenced the response to the HIV epidemic and enabled stigma to flourish. Consider how these attitudes persist today and may have influenced the controversy around PrEP. Students may also highlight how the current economic climate and public service cuts have influenced funding decisions by the Government and the NHS.

HIV activists have used a range of tactics to achieve their goals. ACT UP used protest, direct action (such as 'die-ins', road blocks and banner drops) and taught themselves about the latest scientific developments around HIV so they could challenge pharmaceutical companies and the medical community. In the fight for PrEP, activists bought PrEP online and doctors supported them to take it safely, NAT took the NHS to court, and people protested in the streets. Changes in technology have influenced how activism is carried out, with many HIV activists utilising social media to call for PrEP on the NHS and challenge HIV stigma.

HIV activists have played a crucial role in holding governments to account over their response to the HIV epidemic. The work of ACT UP and other activists in the 1980s and 1990s meant that people knew how they could protect themselves from acquiring HIV, those living with HIV could access treatments more quickly, and they knew about the latest developments in treatment and testing. This work continues today with activists and patient advocates working alongside clinicians and NGOs to promote the best possible care for people living with HIV and the elimination of HIV acquisition.

MAIN

ACTIVITY 2: TIMELINE SORT (10-15 MINS)

- Put students into groups of up to four. Give each group a copy of the HIV timeline in the accompanying handout. If you have time, print them onto card, cut them up and keep each set separate. If you don't have time to cut them out, just give each group a copy to use as a handout.
- 2. Explain that each card represents an event in the history of HIV, but the cards aren't in the right order. The students need to consider what is happening on each card and when they think it may have taken place. Ask them to note a possible year of occurrence on each of their cards.
- 3. Give them 5 minutes to sort the cards into the right order. You can then ask students to share the order in which they've placed cards on the timeline (either by asking a student to come to the front of the class and put them in order by blu-tacking them to the whiteboard, or by doing this yourself and asking students where each card should go).
- 4. You can then share the correct order (below). You can surprise students with the 'Yet to happen' events, emphasising the ongoing need for action on HIV and HIV stigma.
- 1982 Within the UK over 100 people are diagnosed with AIDS and scientists identify the virus which will later become known as HIV.
- 1987 ACT UP (AIDS Coalition to Unleash Power) protests are held across the USA in response to the high cost of HIV treatment.
- 1987 Princess Diana opens the first HIV ward in a UK hospital and is pictured holding hands with a man living with HIV.
- **1991** The red ribbon is chosen as the symbol of HIV awareness.
- 1993 A giant pink condom is placed on the Luxor Obelisk in Paris to raise HIV awareness.

- 2010 The Equality Act is passed and gives further legal protection against discrimination for people living with HIV.
- **2016** The National AIDS Trust successfully challenges NHS England in the courts, overturning their decision not to consider providing the HIV prevention pill, PrEP.
- 2017 For the first time, London clinics report a drop in new cases of HIV.
 The success is put down to increases in testing and treatment and people buying PrEP online.

Yet to happen – New HIV treatment options are developed so people living with HIV don't have to take medication every day.

Yet to happen - HIV transmission is eliminated in the UK.

ACTIVITY 3: ACTIONS AGAINST HIV STIGMA (20-25 MINS)

- 1. Place three large pieces of flipchart paper around the classroom (either stuck on the wall or on different tables). One should have 'What can you do?' written at the top, the next 'What can you ask your community to do? E.g. churches, schools, local businesses', and the third 'What can you ask your government to do?'
- 2. Still in their groups, ask students to go to each piece of paper in turn and answer the question at the top of the paper by writing at least one thing that could be done to take action on HIV and HIV stigma.
- 3. Make sure groups spend an equal amount of time at each sheet of paper. At first, they might struggle to come up with ideas so give them some prompts:
- Teaching their friends and parents about HIV
- Using social media to educate others
- ► Challenging HIV stigma when they see it in person or online
- Creating a campaign or fundraising activity for World AIDS Day
- Supporting local HIV organisations by fundraising or volunteering
- Asking their school to become an 'HIV-Friendly School'
- Writing to their MP about the need to address HIV stigma and discrimination
- ► Signing online petitions about HIV related issues
- Going on a protest
- ➤ Joining in hashtag campaigns against HIV stigma you can suggest they go away and research #LetsEndIt, #ItAintOver, etc.
- Challenge other forms of prejudice linked to HIV stigma, like homophobia and racism, when they come across it
- You can also find other ideas and national days of action in the 'Get Involved!' section of the pack.



HIV activism over the years has stood out because of its creativity. You can inspire students by sharing with them examples of <u>ACT UP posters</u>, the work of artist <u>Keith Haring</u>, the <u>AIDS memorial quilt</u>, amongst many others. It's easy to find images online, and you might even be able to find an exhibition of HIV activist art which you could visit on a school trip.

PLENARY

ACTIVITY 4: BECOMING AN HIV ACTIVIST (10 MINS)

- 1. Display the flipchart paper in front of the class and ask students to read out the actions they have suggested.
- 2. Ask the students to each choose their favourite action from the three sheets of paper that they think they would like to do as an individual, for their community and government.
- 3. In groups of four, students should then discuss the strength, weaknesses, opportunities and obstacles for each action (see diagram below for how they can record this discussion for each action). Each group should then vote on which action they should take forward.
- 4. Encourage students to share the actions they have voted for and the key points from their discussion with the rest of the class.

STRENGTHS	WEAKNESSES
OPPORTUNITIES	OBSTACLES

ASSESSMENT AND EVALUATION IDEAS



Ask the students to complete the following sentence: 'If someone asked my advice on how to take action on HIV and HIV stigma, I would tell them...'



Create a diagram or poster of a scale from 1-10. Ask students to rate their experience of the lesson by placing different coloured stickers on the scale. For example, they could rate how likely they are to take action on HIV and HIV stigma as a result of the lesson. You could also ask them to do the same at the beginning of the lesson, and then see if they feel differently at the end of the lesson.

OPTIONAL EXTENSION ACTIVITIES

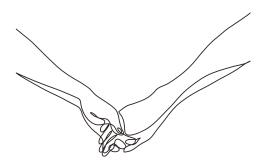
- Ask students to research and write a profile on an HIV activist or activist group who
 has achieved change at the individual, community or societal level. You could let
 them choose anyone they want or suggest the activists below and ask them to
 choose one:
- Mercy Ngulube
- ► ACT UP
- Sir Elton John
- Prudence Nobantu Mabele
- Treatment Action Campaign
- Marsha P Johnson

- Magic Johnson
- Diana, Princess of Wales
- Annie Lennox
- NAT (National AIDS Trust)
- Keith Haring
- Elizabeth Taylor
- 2. If students identify a campaign or activity they would like to do to take action on HIV stigma, encourage them and provide support to facilitate this. For example, you could help them to write to their MP, speak to the school governors or present an assembly to the wider school.

TIMELIME



For the first time, London clinics report a drop in new cases of HIV. The success is put down to increases in testing and treatment and people buying PrEP online.




Princess Diana opens the first HIV ward in a UK hospital and is pictured holding hands with a man living with HIV.



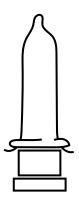
The red ribbon is chosen as the symbol of HIV awareness.




ACT UP (AIDS Coalition to Unleash Power) protests are held across the USA in response to the high cost of HIV treatment.




Within the UK over 100 people are diagnosed with AIDS and scientists identify the virus which will later become known as HIV.



A giant pink condom is placed on the Luxor Obelisk in Paris to raise HIV awareness.



The National AIDS Trust successfully challenges NHS England in the courts, overturning their decision not to consider providing the HIV prevention pill, PrEP.



The Equality Act is passed and gives further legal protection against discrimination for people living with HIV.



New HIV treatment options are developed so people living with HIV don't have to take medication every day.



HIV transmission is eliminated in the UK.

QUIZ

You can use this quiz as an additional assessment tool following Lesson 1 HIV: The Facts or as a stand-alone activity.

The quiz is available on <u>Kahoot</u> and there are two versions of the quiz – one for <u>KS3</u> and one for <u>KS4</u>.

KS3 QUIZ

1. HIV STANDS FOR...

- A. Human Illness Virus
- B. Human Immunodeficiency Virus
- C. Harmful Illness Vector

2. HIV CAN BE PASSED ON BY...

- A. Sex without condoms or without PrEP
- **B.** Sharing needles
- **C.** Vertical transmission (during pregnancy or breastfeeding without treatment)
- All of the above

3. HOW MANY PEOPLE ARE LIVING WITH HIV IN THE UK?

- A. Around 100,000 people
- B. Around 2 million people
- C. Around 6000 people

4. HOW CAN YOU PROTECT YOURSELF FROM HIV?

- A. Not sharing cups and cutlery
- B. Condoms, PrEP and PEP, getting tested for HIV regularly
- C. Not kissing anyone

5. WHERE CAN YOU ACCESS FREE CONDOMS AND SUPPORT ABOUT HIV?

- A. Your doctor
- B. Your local sexual health clinic
- C. Both of the above

6. CAN YOU GET TESTED FOR HIV?

- A. Yes
- B. No

7. WHAT ARE THE BENEFITS OF HIV TREATMENT?

- A. It prevents sickness and gives you a normal life expectancy
- **B.** It suppresses the virus so that you can't pass it on
- C. Both of the above

8. CAN SOMEONE LIVING WITH HIV HAVE A BABY?

- A. Yes they just need to make sure they're on HIV treatment
- B. Yes but the baby needs to be delivered by surgery
- C. No



KS4 QUIZ

1. HIV STANDS FOR...

- A. Human Immune Virus
- B. Human Immunodeficiency Virus
- C. Harmful Immunodeficiency Virus

2. HIV CAN BE PASSED ON BY...

- A. Sex without using condoms or PrEP
- Sharing needles and injecting equipment
- Vertical transmission (during pregnancy or breastfeeding)
- **D.** All of the above

3. HOW MANY PEOPLE ARE LIVING WITH HIV IN THE UK?

- A. Around 100,000 people
- B. Around 2 million people
- C. Around 6000 people

4. HOW CAN YOU PROTECT YOURSELF FROM HIV?

- A. Only condoms can protect you from HIV
- B. Condoms and PEP
- Condoms, PrEP and PEP, getting tested regularly

5. WHERE CAN YOU ACCESS FREE CONDOMS AND SUPPORT ABOUT HIV?

- A. Your doctor
- B. Your local sexual health clinic
- **C.** Both of the above

6. HOW OFTEN SHOULD YOU GET TESTED FOR HIV IF YOU ARE SEXUALLY ACTIVE?

- A. At least once a year
- B. Every four weeks
- C. You don't need to test for HIV unless you're at high-risk

7. WHAT ARE THE BENEFITS OF HIV TREATMENT?

- A. It prevents sickness and gives you a normal life expectancy
- **B.** It suppresses the virus so that you can't pass it on
- C. Both of the above

8. CAN SOMEONE LIVING WITH HIV HAVE A BABY?

- A. Yes they just need to make sure they're on HIV treatment
- B. Yes but the baby needs to be delivered using surgery
- C. No

GET INVOLVED!

If you and your students are feeling inspired by the information and lessons in this pack, you can do more! See below for ways you can get more involved with NAT:

FUNDRAISE FOR NAT

NAT is completely independent, so we can challenge injustice wherever we see it—always led by the issue and not where the money is. However, this also means our work is only possible because of the generosity of our supporters.

Hundreds of schools hold fundraising events for NAT on World AIDS Day each year and it couldn't be easier to do. Take a look at the <u>fundraising page</u> on the World AIDS Day website and get ideas from our <u>fundraising pack</u>. You can also order free, awareness-raising red ribbons for your school from our <u>online shop</u>.

If you can't find what you need or need some inspiration, contact our fundraising team at fundraising@nat.org.uk or call us on 020 7814 6767 – they'll be happy to help.

VOLUNTEER WITH US

If you think you can spare some time, please get in touch and let us know what you're good at.

We'd love to hear from you!

We offer challenging and rewarding volunteering opportunities with continuing training and support, based at home or in our London office. Check out the Volunteering page on our website for more information and to discover current volunteering opportunities.

HIV ACTIVIST

The NAT HIV Activists Network allows you to add your voice to our movement—enabling us all to fight harder for the rights of people affected by HIV and drive improvements in HIV education, prevention and testing. Members must be aged 16 or over.

Being a member involves taking quick, simple e-campaign actions to challenge injustice. NAT identifies current issues, contacts you with background information and resources, and tells you what you can do. You can take action on as much or as little as you like.

Just some of our successful actions include:

- Forcing the NHS to re-consider its decision to refuse to fund PrEP
- Fighting fake news about HIV
- Demanding that relationships and sex education (RSE) is statutory and LGBT-inclusive.

Anyone living in the UK with the desire to bring about change can join. For more information and to sign up to the network, take a look at the HIV Activists page on our website.

NATIONAL DAYS OF ACTION

There are many annual awareness raising and remembrance dates each dedicated to addressing issues affecting people living with, affected by or vulnerable to HIV. Relating your own activity to one or more of the annual awareness raising or remembrance dates will raise the profile of your activity and present an opportunity to explore important issues with students. You can find out more about each awareness day by researching them online.

JANUARY

FEBRUARY

LGBT History Month

World Day of Social Justice

MARCH

- Women's **History Month**
- International Women's Day
- 31st -International Transgender Day of Visibility

APRIL

17th -World Health Day

MAY

17th -International Day Against Homophobia, Transphobia, and Biphobia

JUNE

- **LGBT Pride Month**
- Mid-June⁵ Men's Health Week

JULY

AUGUST

12th - International Youth Day

SEPTEMBER

- 5th -International Day of Charity
- 23rd -Bi Visibility Day
- Late September⁶ Sexual Health Week

OCTOBER

- **Black History Month**
- 10th -World Mental Health Day

NOVEMBER

- 16th-20th -Anti-bullying Week
- Mid-November⁷ Trans Awareness Week
- 19th -International Men's
- Late November⁸ National HIV Testing Week
- 20th -Transgender Day of Remembrance

DECEMBER

- 1st -World AIDS Day
- 10th -International Human Rights Day



As dates change slightly each year, check exact dates at the Men's Health Forum website.

As dates change slightly each year, check exact dates at FPA's website.

As dates change slightly each year, check exact dates at GLAAD's website.

⁸ As dates change slightly each year, check exact dates at HIV Prevention England's website.

SHAPING ATTITUDES CHALLENGING INJUSTICE CHANGING LIVES

NAT is the UK's leading charity dedicated to transforming society's response to HIV.

We provide fresh thinking, expertise and practical resources.

We champion the rights of people living with HIV and campaign for change.

www.nat.org.uk

Aztec House, 397-405 Archway Road, London, N6 4EY
T: +44 (0)20 7814 6767 E: info@nat.org.uk
National AIDS Trust is a Registered Charity
No. 297977 and a Company Limited by Guarantee
No 2175938, (registered in England and Wales)
Registered Office: Aztec House, 397-405 Archway Road, London, N6 4EY



