#### **HOLIDAY HOMEWORK**

#### CLASS 2



#### Dear Students,

Holidays are always a welcome break from the normal routine and we all look forward to them. It gives us the opportunity to pursue all those activities that we enjoy but never find enough time to indulge in. Here are the ways by which you can make your holidays fun and learning at the same time:

- Go for a walk, talk about things you see around.
- •Play indoor games like ludo, carromboard, scrabble etc.
- •Help parents in small household chores like dusting of the house, cleaning wardrobes and watering the plants.
- •Speak in English as much as possible.
- Use the golden words 'sorry', 'please', 'thank you' and 'excuse me' extensively.

•Read extensively and here are few suggested titles:

- a. Rumpelstiltskin
- b. Beauty and the Beast
- c. The Frog Prince
- d. The Ugly Duckling



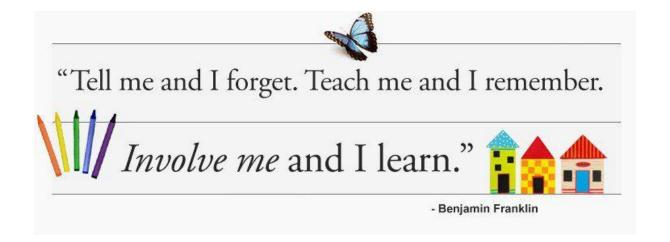
- e. Sleeping Beauty
- f. Aladdin and the Magic Lamp
- g. The Gingerbread Man
- h. Pinocchio
- i. Ali Baba and the forty thieves



Suggested TV channels: Animal Planet, POGO, Discovery Channel, Disney, Nickelodeon

<u>Suggested places to visit</u>: Zoo, Railway Museum, Lotus Temple, Traffic Training Park, Qutub Minar.

- Complete all the activities during the vacation.
- All the work should be handwritten.
- Original drawings / illustrations and creative use of material will be appreciated.
- Parents are requested to just guide the children to complete the task on their own.



**ENGLISH** 1. From the story books you have read display the new words you have learnt on a 'Word Tree'.



#### To make a Word Tree:

- Take a small, old bowl and fill it with mud.
- •Now fix a twig or a branch of a tree in it.
- •Cut leaves out of different coloured A4 sheets.
- Write one word that you have learnt on each leaf. Stick these leaves on to the branches of your 'Word Tree'.
- Attach at least three leaves every week of your summer holidays.

2. **WORD CHOP: The** table below contains words that have been chopped in half. Find the pieces that fit together and write them in the answer area below:

respon	regul	worm	ехег	
vaccin	tape	habi	arian	
shel	veterin	ani	ter	
mals	lic	sible	ation	
heart	tat	wild	ence	
ations	cise	ation	life	
thy	medic	heal	worm	
ach of these 14 wor	ds has been split into	two. Can you put the	hem back together :	again?
ach of these 14 wor	ds has been split into	two. Can you put the	hem back together	again?

- 3. **Kangaroo Words**: Make as many words as possible from the following words and display each one of them in the form of a wall hanging.
- a. BEAUTIFUL
- b. SEDIMENTATION
- c. DELIGHTED
- d. NOTICES

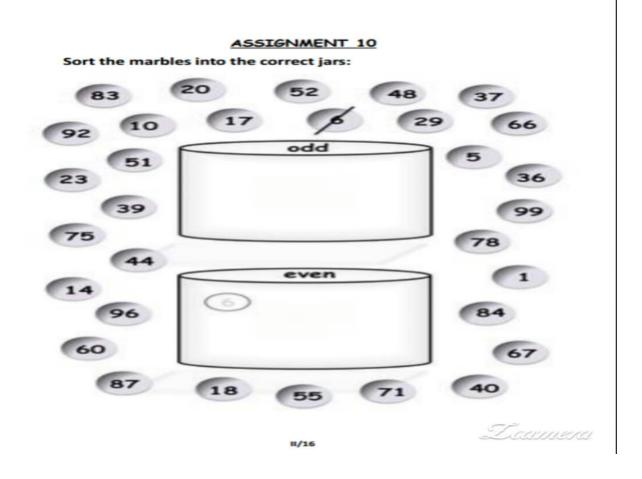
# **MATHS**

### **General Instructions:**

Take the print out of the following and solve:

### **ACTIVITY 1**





### **ACTIVITY 2**

### **CALENDAR DISCOVERY**


The Season is\_\_\_\_\_

OCTOBER 2015						
Sunday						
				1	2	3
4	5	6	7	8	9	10
11	12	13	14	15	16	17
18	19	20	21	22	23	24
25	26	27	28	29	30	31

- a. How many days are there in October? \_\_\_\_\_
- b. On what day did October end? \_\_\_\_\_
- c. What was the day on 1 November 2015? \_\_\_\_\_
- d. How many Sundays are there in the calendar given above?
- e. What was the date on the second Saturday? \_\_\_\_\_
- f. What was the date 3 days after the 7th of October? \_\_\_\_\_

# **ACTIVITY 3**

Make a wall hanging using any four geometrical shapes with their properties written on it.



 Mention five ways each in which you plan to clean your surroundings and save water during the holidays. Click pictures and paste them in your scrap file.






 Grow any one plant in your garden. Click photographs of the different stages and paste them in your scrap file.



 Make an Animal Pictionary. Write facts about any five animals and paste their pictures in your scrap file. Example :- their food, habitat, general characteristics (3-4 lines).



Note:- Same scrap file can be used for the homework given above.

## अवकाश गृहकार्य

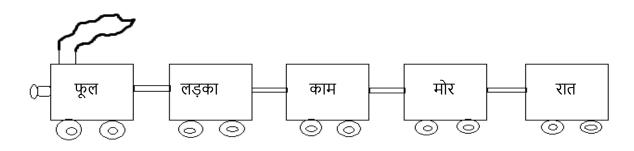
कक्षा - २

हिंदी

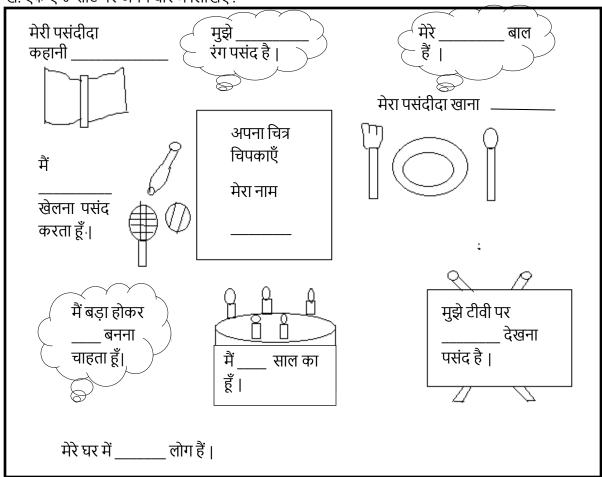
यह कार्य ए-४ शीट पर करें ।

- क. नीचे दिए गए पांच शब्दों की शब्द सीढ़ी बनाएँ।
- १. किताब २. खरगोश ३. महल ४. आसमान ५. मुकुट

जैसे:



ख. एक ए-४ शीट पर अपने बारे में लिखिए :-



## ग. जंगल बुक फिल्म में से अपने किसी एक पसंदीदा किरदार का चित्र चिपकाएँ और उसका नाम लिखिए |





मेरे पसंदीदा किरदा	र का नाम
, ,	
आपको यह किरदा	र क्यों पसंद आया, दो या तीन वाक्यों में लिखकर बताइए
गरो गर किञ्चाञ्च	प्राचित प्रापंद अपूरा क्योंकि



**ART**: Do pgs. 11 and 15 **CRAFT**: Do pgs. 8, 12 and 36

**COMPUTER:** Make a scene in MS Paint, take out a coloured print out and paste it in your computer notebook.





