

Agenda AHA/Visit Alexandria Fall 2016 Meeting September 9, 2016

- 1. Introductions/What's new at your hotel?
- 2. Research Update
 - a. Economic, Tourism, and Digital Marketing Trends
 - b. National, Regional, and Local Lodging Data and Outlook
 - c. Alexandria Hotel Development Update
 - d. VisitAlexandriaVA.com Alexandria Visitor Data
- 3. 2016-17 Events
 - a. Wedding Showcase
 - b. MGM Update
 - c. IPW Plans—June 2017
 - d. Health Professionals Network Meeting—September 2017
- 4. Marine Corps Marathon shuttle
- 5. Questions/Needs?



Fall 2016 Hotels Outlook

September 9, 2016
Vito Fiore, Director of Marketing & Research
Visit Alexandria



Economic Trends

- Spending moves from Goods → Services
- Retail, restaurant spending falling
- Travel and leisure spending rises (+8.6% over last year)
- ADR, RevPAR at record highs
- Occupancy near records but beginning to nudge downward
- Lodging supply growth exceeding demand growth

Source: Smith Travel Research; Wall Street Journal "Where We Spend Is Upending Traditional Retail", August 12, 2016



Tourism Trends



Source: "State of the American Traveler" July 2016 Report, Destination Analysts



Tourism Headwinds

- Economic stagnation
- Reduced business travel demand
- Increased supply, esp in upper midscale/upscale (limited service, leisure hotels)
- Airbnb adds to supply/competition
- ADR driven RevPAR: Will near-record occupancy keep driving rate higher, or will occupancy declines lead to ADR drop as well?

Source: "State of the American Traveler" July 2016 Report, Destination Analysts

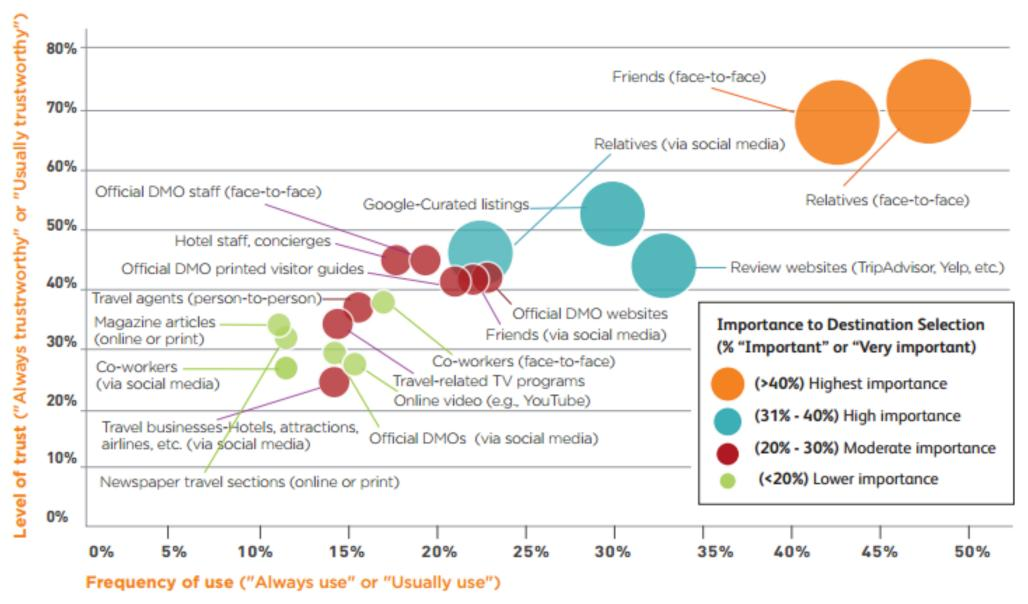


Tourism Trends

- More than half of millennial travelers expect to increase their number of trips and amount of travel spending in the next 12 months (more than any other generation)
- 53% of destination selections are influenced significantly by word of mouth, and 90% of those are via personal conversations (face-to-face or telephone)
- Emerging technologies like virtual reality, augmented reality, voice activated AI, and beacons may be the future, but are still rarely used today

Source: "State of the American Traveler" April 2016 and July 2016 Reports, Destination Analysts

Trust Me, Use Me, Value Me
A visualization of the trust levels, usage rates and importance of the key resources used in travel research



Source: "State of the American Traveler" April 2016 Report, Destination Analysts

Jse of Cutting-Edge Tech Solutions (Past 12 months)	USED FOR ANY REASON	USED FOR LEISURE TRAVEL
Voice-activated intelligent assistant (e.g., Siri or Cortana)	21.5%	12.2%
Full virtual reality headset to view 3D content (e.g., Occulus, HoloLens)	12.3%	4.9%
Smart Watch or other wearable device (e.g., Smart Bands/ Smart Clothing)	11.8%	6.6%
Voice-activated Smart Speaker (e.g., Amazon Echo)	11.0%	5.9%
Simple virtual reality/augmented reality headset to view 3D content (e.g., Google Cardboard)	9.0%	7.3%
iBeacon or Eddystone technology or similar solution on mobile phone (allows Apps to receive personalized content from nearby vendors)	7.7%	6.1%
None of these	69.3%	69.6%

Source: "State of the American Traveler" April 2016 Report, Destination Analysts



Digital Marketing Trends

- Google Changes to Search Results → Urganic Traffic
- Don't be digitally contestable do what Google, Yelp, TripAdvisor can't
- Content marketing grows up
 - Gauge organic and boost what catches fire
 - True viral content is rare; dollars are needed (native + social)
 - Video 5 times more impactful on visitation than banner inspiration, not booking
- Brand is authentic, not manufactured. What do people say about us?

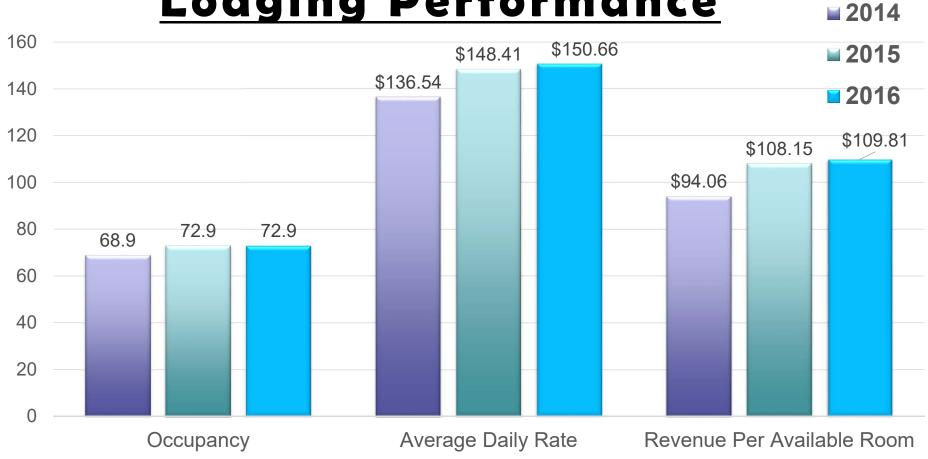


116 11			0044	
	Otolc	IIII		
U.S. H	Otels	 Julie	401 0	"

Metric	No.	Status	Remarks
OCC	65.5%	≜0.6%	RECORD
ADR	\$121	▲3.6 %	RECORD
REVPAR	\$80	▲4.3 %	RECORD
AVAIL ROOMS	1.8B	▲1.4 %	RECORD
OCC ROOMS	1.2B	▲2.0 %	RECORD
ROOM REV	\$146B	▲ 5.7%	RECORD
			© 2016 STR. All Rights Reserved.



FY2014-FY2016 Alexandria Lodging Performance

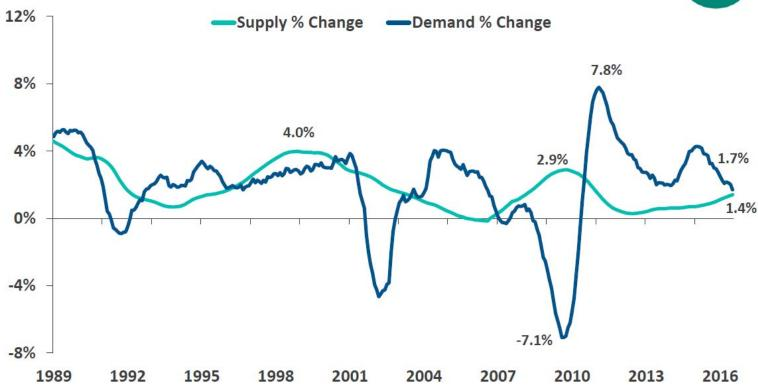


Source: Smith Travel Research reports prepared for Visit Alexandria



Demand Growth Slows as Supply Growth Increases to 1.4%





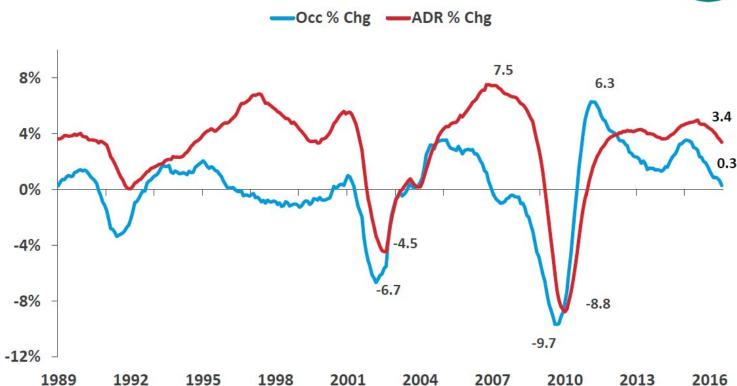
Total U.S. – Room Supply / Demand % Change 12 MMA January 1989 to July 2016

© 2016 STR. All Rights Reserved.



Occupancy Growth Rapidly Approaching 0%





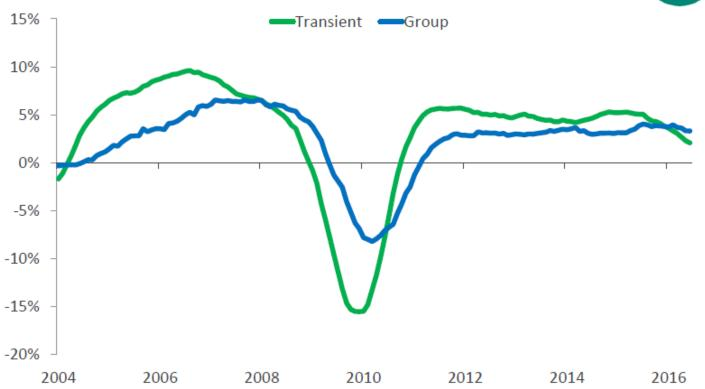
Total U.S. – Occupancy/ADR % Change 12 MMA January 1989 to July 2016

© 2016 STR. All Rights Reserved.



Transient Rate Growth Slower than Group, First time since 2010





Transient & Group ADR % Change, 12 MMA, 1/2003 - 6/2016

© 2016 STR. All Rights Reserved.





Washington DC Metro Market: Construction Is Heating Up

<u>Phase</u>	<u>2016</u>	2015	% Change	
In Construction	3.7k	2.6k	42%	
Final Planning	4.5k	3.9k	15%	
Planning	2.3k	3.2k	-28%	
Under Contract	10.6k	9.8k	8%	

^{*}Washington, DC Metro Market, Pipeline, by Phase, June 2015 and 2016

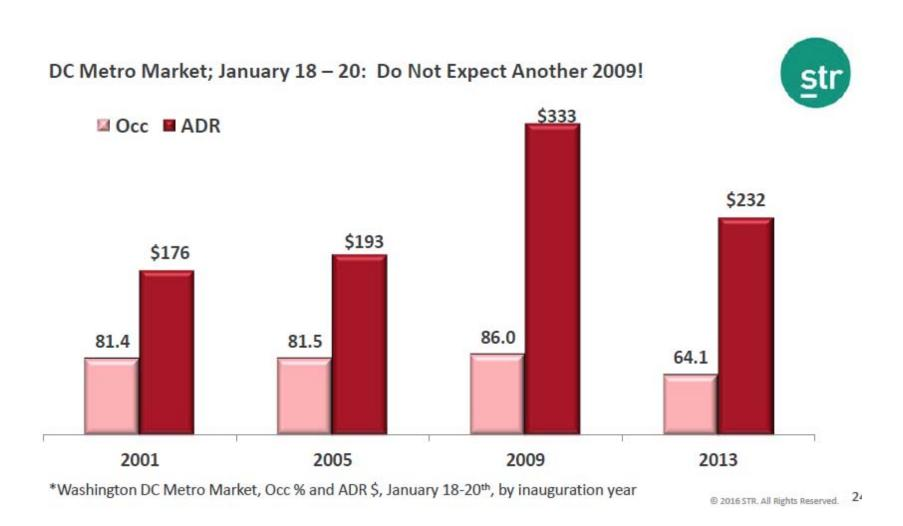


Major Group Business in DC

- October 16-18, 2016 American College of Surgeons Professional Association
- November 11-15, 2016 Confidential
- January 8-10, 2017 Confidential
- March 6-9, 2017 Confidential
- March 16-19, 2017 American College of Cardiology
- April 1-4, 2017 American Association for Cancer Research
- April 24-27, 2017 Natl Cable & Telecommunications Assoc.
- May 18-23, 2017 American Thoracic Society
- June 3-7, 2017 IPW
- July 8-13, 2017 Confidential
- November 10-14, 2017 Society for Neuroscience
- January 6-9, 2018 American Historical Assoc + Confidential

"









DC Metro Market RevPAR Forecast

2016

+4.4%

2017

+ 5.2%

Possible 2017 Factors: Inauguration, Pent-up Election Year Demand



National Lodging Forecast 2016-2017

Outlook			
	2016 Forecast	2017 Forecast	
Supply	+1.6%	+2.0%	
Demand	+1.6%	+1.6%	
Occupancy	0.0%	-0.3%	
ADR	+3.2%	+3.1%	
RevPAR	+3.2%	+2.8%	

Source: STR/Tourism Economics

Last Spring's

RevPAR

Forecast:

2016: 5.0%

2017: 4.5%



Supply on the upswing: Hotel openings

■ Hilton Garden Inn on Prince St — 109 rooms. Opened March 2015.



Holiday Inn Alexandria - Carlyle –
 207 rooms – April 2016



■ **Hotel Indigo** – 121 rooms – 220 S. Union St on waterfront. Opening Spring 2017.





Supply on the upswing: Development Pipeline

- Old Colony Inn 49 → 94 rooms and a new restaurant; likely more upscale
- Gateway at King and Beauregard 144 rooms
- Carlyle Plaza II 250K sf of hotel entitled, but residential portion will be developed first
- Towne Motel 26 → 98 rooms entitled but no further details
- **1611 King Street** 7 story hotel on parking lot and current adjacent small office. In concept.
- Oakville Block B (across from Potomac Yard) In concept, will be part of Phase 2 with other retail/residential around 2020.
- Robinson Terminal North 125 rooms ON HOLD, no trophy hotel could be secured.
 Source: City of Alexandria, Alexandria Economic Development Partnership



Supply on the upswing: Post-2020 Potential Development

- Landmark Mall 800K sf approved
- The Exchange at Potomac Yard up to 170 rooms approved
- Hoffman Block 9A 170K sf approved
- Mark Center/Beauregard 400K sf approved
 - 100K sf approved at Southern Towers
 - 125K sf approved at Town Center
 - 175K sf approved at two separate sites at Seminary & Beauregard
- Braddock Road Metro up to 100K sf
- Potomac Yard North 170 rooms (area plan currently being updated)

Source: City of Alexandria, Alexandria Economic Development Partnership

Destination Attributes Important to Visiting Alexandria

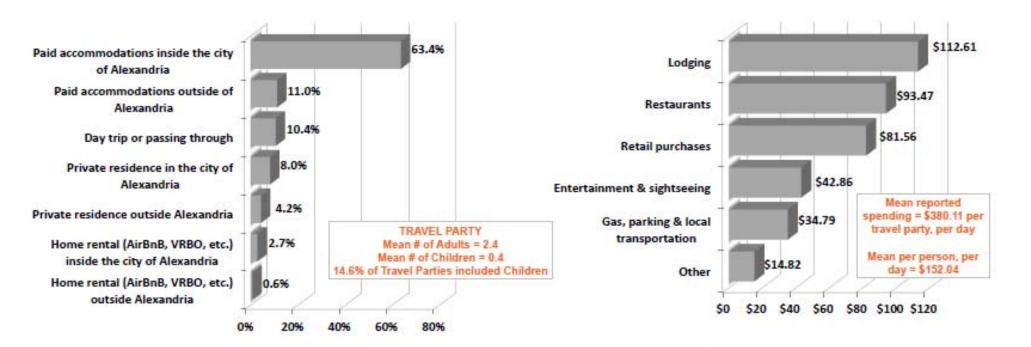
Which of the following were IMPORTANT to your decision to make this visit to Alexandria, VA? (Select all that apply)

Walkable and easy to get around	67.9%
Proximity to Washington, DC	59.8%
Historic significance	53.6%
Clean and safe	52.1%
Restaurants, cuisine, food scene	49.7%
Well-preserved 18th & 19th century architecture	47.9%
Access to metro/public transit	46.4%
Easy to get to by car, train, plane	45.8%
Waterfront location	44.6%
Unique shopping opportunities	36.3%
Overall ambiance and atmosphere	34.5%
Museums and historic sites	31.8%
Friends/family in the area	25.6%
Good deal on hotel/attractions	23.8%
Alexandria is uncontrived and authentic	22.3%

Place of Stay & Spending

While on this trip, where did you stay while in Alexandria? (Select all that apply)

While on this trip, approximately how much IN TOTAL did you spend PER DAY while in Alexandria on each of the following?



23

Source: VisitAlexandriaVA.com 2016 Website ROI Study, prepared by Destination Analysts;
N= 336

Spending—Hotel Guests vs. Other Places of Stay vs. Day-Trippers

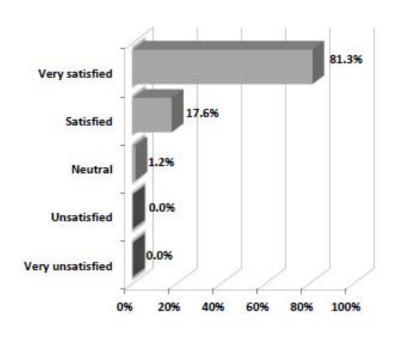
The table at right shows the breakout of estimated spending per day while in Alexandria based on responses to the Website Follow-Up Survey. The table compares hotel guests who stayed in paid commercial lodging inside the city of Alexandria, non-hotel overnight guests who stayed overnight in the city of Alexandria in a home rental or private residence, and day-trippers who stayed in accommodations outside the city of Alexandria.

	Hotel Guests	Non-Hotel Overnight Guests	Day-Trippers
Lodging	\$152.43	\$0.00	\$0.00
Restaurants	\$100.79	\$96.97	\$75.13
Retail Purchases	\$78.29	\$87.17	\$88.27
Entertainment & Sightseeing	\$43.60	\$63.65	\$32.70
Gas, Parking & Local Transportation	\$37.59	\$42.47	\$22.47
Other	\$13.93	\$5.00	\$19.76
Mean Spending Per Day, Per Travel Party	\$426.64	\$295.26	\$238.34
Mean Spending Per Day, Per Person	\$183.77	\$126.54	\$108.10
Mean Travelers Covered by Spending	2.3	2.3	2.2
Base	208	36	86

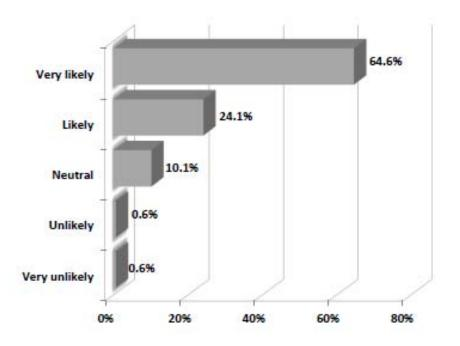
While on this trip, approximately how much IN TOTAL did you spend PER DAY while in Alexandria on each of the following?

Satisfaction & Likelihood to Return

In general, how satisfied were you with your visitor experience in Alexandria? (Select one)



How likely are you to return to Alexandria? (Select one)



34

Thank you!

EXTRAORDINARY

Alexandria



Agenda AHA/Visit Alexandria Fall 2016 Meeting September 9, 2016

- 1. Introductions/What's new at your hotel?
- 2. Research Update
 - a. Economic, Tourism, and Digital Marketing Trends
 - b. National, Regional, and Local Lodging Data and Outlook
 - c. Alexandria Hotel Development Update
 - d. VisitAlexandriaVA.com Alexandria Visitor Data
- 3. 2016-17 Events
 - a. Wedding Showcase
 - b. MGM Update
 - c. IPW Plans—June 2017
 - d. Health Professionals Network Meeting—September 2017
- 4. Marine Corps Marathon shuttle
- 5. Questions/Needs?