How Important is Tourism in The Bahamas?



The Tourism Satellite Account Perspective

Bahamas Tourism in 2003

May 17, 2006



Global Insight

- **Premier** economic analysis & forecasting, global intelligence, and consulting organization
- Most comprehensive coverage of countries, regions, and industries available from any single source
- Common analytical framework and a consistent set of assumptions
- Broad range of capabilities include:
 - Tourism Market Analysis
 - Feasibility & Risk Assessment
 - Destination Analysis & Impact
- Demographic Analysis
- Performance Benchmarking
- Strategic & Tactical Planning Tools
- Global Insight has the **best track record** among all commercial forecasters.

Benefits of a TSA

- Compares government support of the tourism sector with government revenue generated by tourism.
- Allows policy-makers to compare the size & growth of tourism to other industrial sectors.
- Enables analysts to assess long-term health of the tourism sector via capital investment and government support.
- Provides an accepted international standard for benchmarking.
- Quantifies how other industry sectors benefit from tourism.

Tourism Satellite Accounting

- The Tourism Satellite Account is the international (UN/WTO, OECD) standard for measuring the contribution of tourism to an economy
- The tourism 'industry' is not measured in standard economic accounting systems.
- 'Industry' is a supply-side concept: the focus is on what is being produced.
- But 'Tourism' is a *demand-side* concept: the focus is on who's buying products - the visitor.
- Tourism affects parts of many industries



T&T Industry and Economy

- Travel & Tourism Industry
 - The direct effect of travel demand
 - Focus of the TSA

ACCOMMODATION CATERING, ENTERTAINMENT RECREATION, TRANSPORTATION & OTHER TRAVEL RELATED SERVICES

Travel & Tourism Economy

The flow-through effect of travel demand across the economy

PRINTING/PUBLISHING, UTILITIES, FINANCIAL SERVICES, SANITATION SERVICES FURNISHINGS AND EQUIPMENT SUPPLIERS, SECURITY SERVICES, RENTAL CAR MANUFACTURING, TRANSPORTATION ADMINISTRATION, TOURISM PROMOTION, SHIP BUILDING, AIRCRAFT MANUFACTURING, RESORT DEVELOPMENT, GLASS PRODUCTS, IRON/STEEL, COMPUTERS, FOODS, BEVERAGE SUPPLY, LAUNDRY SERVICES, OIL/GAS SUPPLY, WHOLESALERS, UTILITIES, CONCRETE, MINING, PLASTICS, CHEMICALS, TEXTILES, METAL PRODUCTS, WOOD

The TSA provides both a narrow & a broad understanding of the Tourism "Industry"





2003 Bahamas Tourism TSA Results

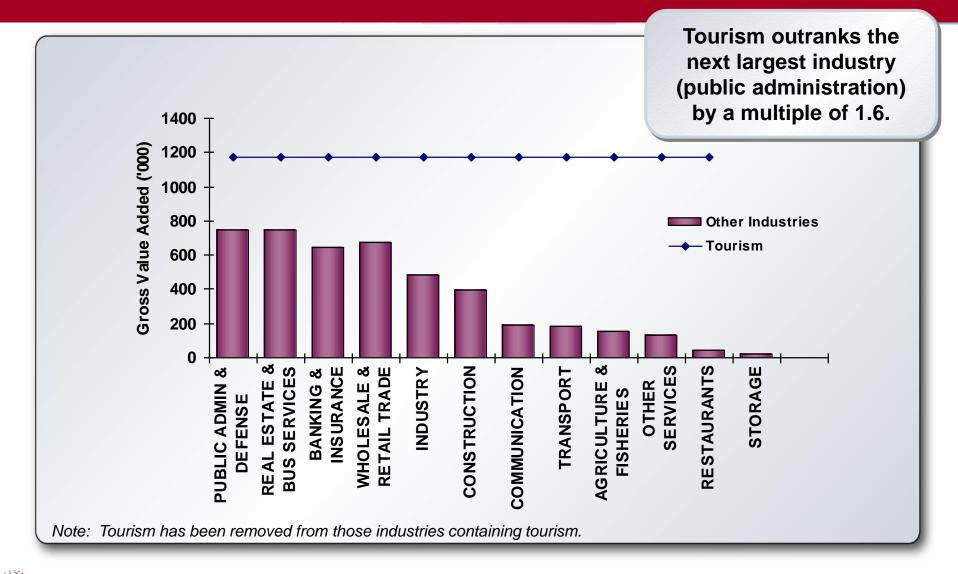


Direct Tourism Accounts for 21.3% of Total Bahamas GDP

Industry	Value Added ('000)	Percentage of Industry Contribution to <i>Total</i> Value Added	Percentage of Industry Contribution to <i>Tourism</i> Value Added	
Hotels & Restaurant	488,704.9	8.9	41.7	
Real Estate	274,131.8	5.0	23.4	
Other Tourism Services	225,705.1	4.1	19.2	
Air & Other Transport	107,251.6	1.9	9.1	
Mfg. & Retail Trade	65,280.6	1.2	5.6	
Public Administration	11,627.4	0.2	1.0	
Total Non-Tourism Industries	4,330,932.3	78.7	2.55	
<i>Tourism</i> Gross Value Added	1,172,701.4	21.3 *	100.0	
<i>Total</i> Gross Value Added	5,503,633.7	100.0	1,244.62	
	accounts	At \$1.17billion, core tourism accounts for 21.3% of total Bahamas GDP in 2003		



Tourism Is The Largest Single Industry In The Bahamas

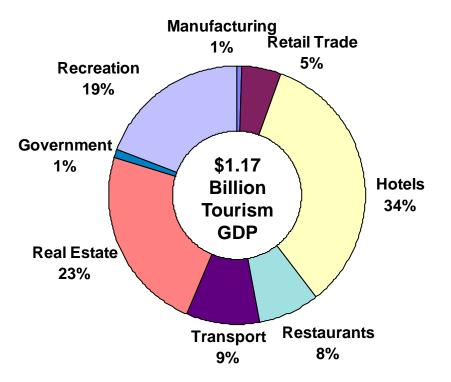




Tourism Touches Many Industries

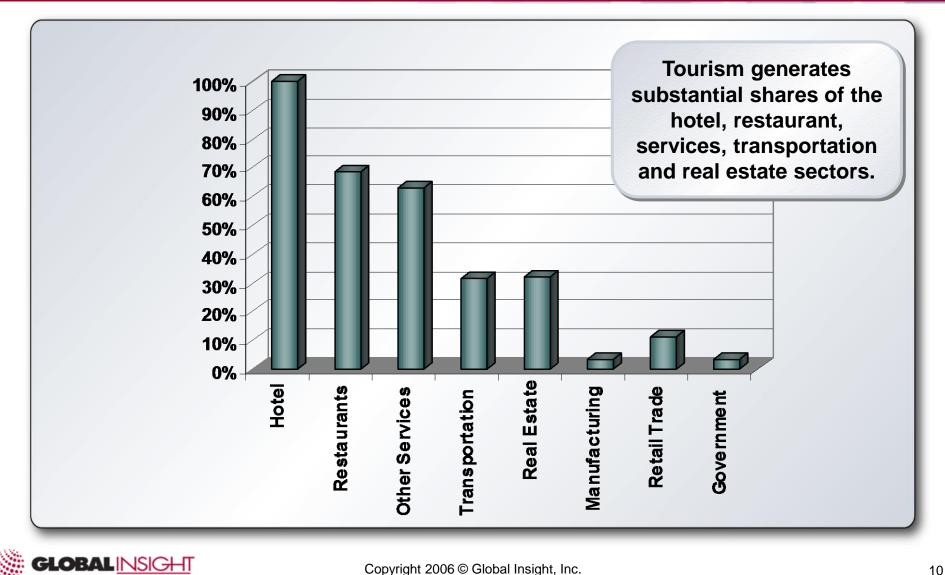
Distribution of Direct Tourism GDP by Industry

- Tourism generates direct economic value in various sectors such as hotels, restaurants, and transportation.
- However, tourism also generates direct economic output in other sectors such as real estate, government, and manufacturing.





Tourism Share of Related Industries



Breaking Down Tourism Expenditures

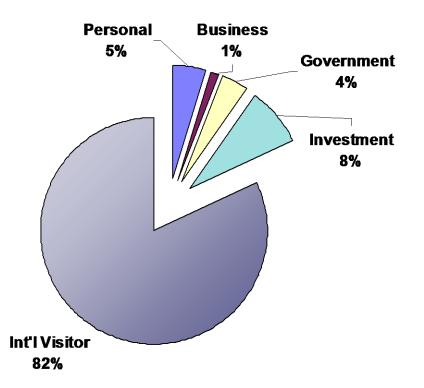
- Domestic Personal In-country travel expenditures of Bahamas residents
- Domestic Business Travel Bahamas businesses' spending within the local economy on travel
- Government Spending Bahamas Ministry of Tourism Budget, transportation functions related to tourism, publicly funded attractions and funding for security in tourismintensive areas
- Investment Construction of hotels, attractions, tourism infrastructure, operating and transportation equipment
- International Spending of international visitors to the Bahamas

Breaking Down Tourism Expenditures – \$2.2 Billion

International visitors represent by far the largest portion of tourism expenditures in the Bahamas with 82% of spending.

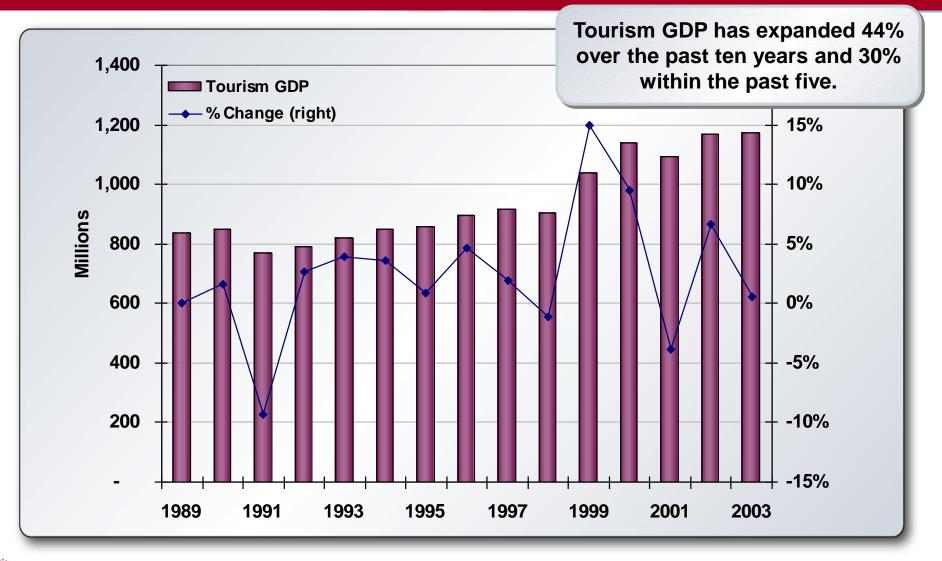
	Millions
Domestic Personal	\$109
Domestic Business	\$22
Government	\$88
Investment	\$189
Int'l Visitor	\$1,838
Total	\$2,246

* Numbers may differ due to rounding



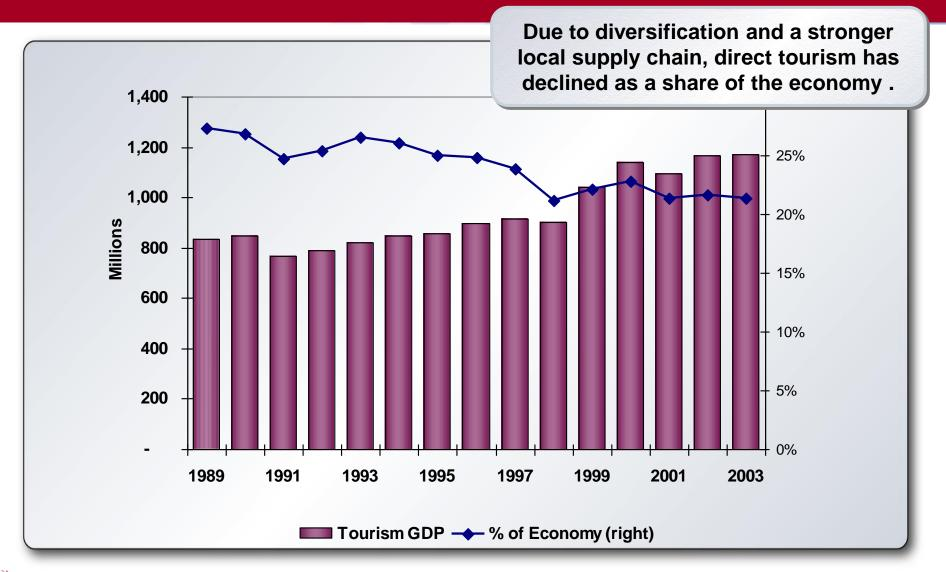


Tourism GDP: An Engine of Growth





Tourism GDP: Losing Share Due To Diversification

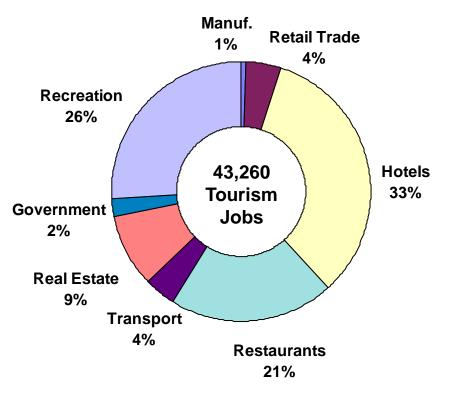




Tourism Also Generates Employment

Distribution of Direct Tourism Employment by Industry

- Tourism generated 43,260 jobs in the Bahamas in 2003, 28% of all jobs.
- \$699 million in wages are related to tourism jobs, 27% of all wages.





Core Tourism -- Summary

- In 2003, the direct impact of travel & tourism was \$1.17 billion.
 - 21.3% of Gross Domestic Product
- 43,260 jobs were created by travel & tourism economic activity.
 - 28% of total employment
- Approximately \$699 million in wages & salaries was generated by travel & tourism in 2003.
 - 27% of all wages





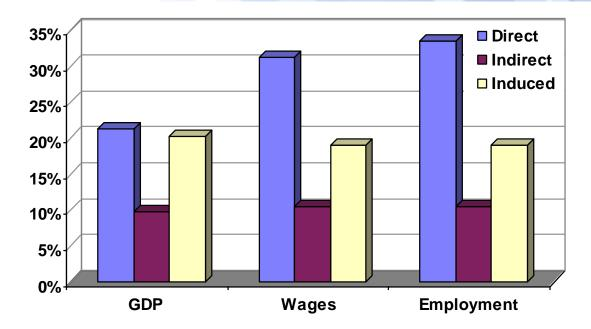


2003 Bahamas Tourism Total Impact Results



Copyright 2006 © Global Insight, Inc.

Total Tourism Economic Impact: \$2.8 billion



- Tourism's total economic contribution tallied \$2.8 billion in 2003, comprising 51% of Bahamas GDP.
- This economic activity generated \$1.6 billion in local wages or 61% of all wages.
- In terms of employment, tourism is the catalyst for 97,383 jobs, or 63% of the employment base.



Tourism Generated Taxes

Tourism generated \$468 million in taxes in 2003.

Tourism Generated Taxes			
Category	Tourism Tax \$	% of Total	
Import Duties	\$223,274,957	48%	
Departure Tax	\$70,279,661	15%	
Import Stamp Tax	\$52,538,701	11%	
Immigration Fees	\$23,121,440	5%	
Hotel Occupancy	\$22,266,964	5%	
Realty Transactions	\$16,463,208	4%	
Business License	\$15,240,845	3%	
Casino	\$13,522,586	3%	
Property Tax	\$10,132,333	2%	
All Other	\$20,888,968	4%	
Total	\$467,729,665	100%	





Thank You!



Copyright 2006 © Global Insight, Inc.