







How to complete the 3 training certificates and submit a background check (NEW)

Thank you for participating in Washington Youth Soccer!!!

As a Volunteer/Coach/Administrator/Staff we need your assistance in creating a safe environment for all involved.

- There are 4 compliance items that are required by either State or Federal law to be completed *prior* to your participation.
- Without completion your local club can not allow you participate.

Required:

- 1. SafeSport Certification
- 2. Concussion Certification
- 3. Sudden Cardiac Arrest Certification
- 4. Risk Management Application (RMA) approval
- A. You must complete the 3 certifications, **before** submitting your RMA
- B. Applications for the next fall season will open 4/1 and applications for new spring coaches will begin 2/1 you will be able to upload the 3 certificates while submitting your RMA

TABLE OF CONTENTS

Page:

#4. Tips and Tricks

#5. SafeSport (SS) Training


#10. Sudden Cardiac Arrest (SCA) Training and Concussion Compliance (CC) Training

#18. How to Upload Certificates and submit RMA-Affinity



Please watch for the icon for other tips and tricks along the way

- A. Once you complete all 3 certificates go to the background checking webpage (refer to pg. 19) to upload your certificates.
- B. If you do not have an existing Affinity UN and PW, please complete all 3 certificates and then go to the Background check webpage (refer to pg. 19), where you will be able to create a UN and PW and upload your certificates.
- C. If you have an expired photo/certificate uploaded and it needs to be deleted, you must contact your association/club registrar. Only your association or state administrator can delete the image.
- D. If you accidently upload an incorrect photo/certificate, only your association or state administrator can delete the image.



Website:

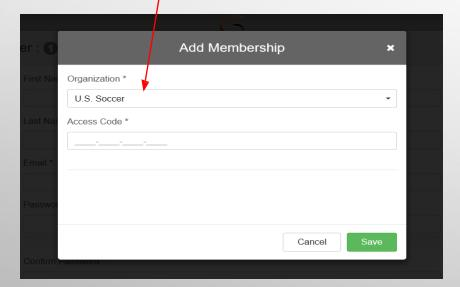
https://safesport.org/authentication/register?to kea=ee57337f-31f9-421d-b095-82fc8c8c4c41

Organization: US Soccer

Access Code: YC3E-6P5G-YYIL-CS2M

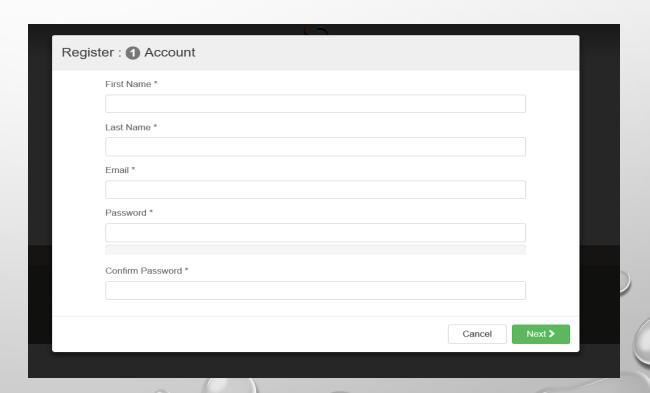
1. Enter the Organization and Access Code

2. Click Save



Verify your name and email MATCH your Affinity profile

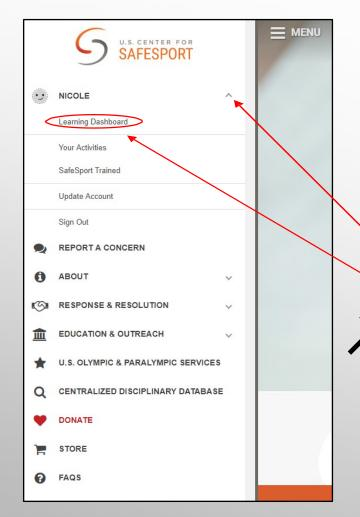
- 3. Register your **LEGAL** First Name and Last Name
- 4. Enter your email address
- 5. Create a password

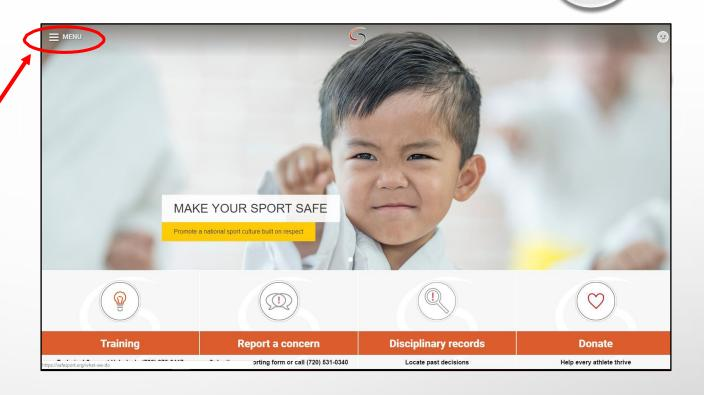




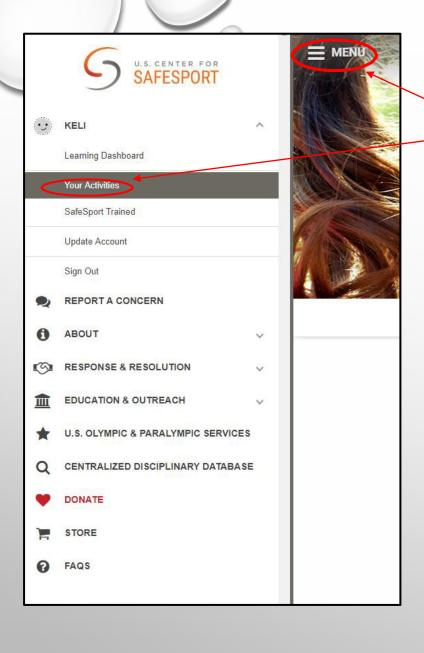
There are many resources on the website please take a few minutes and explore.

6. Click on Menu






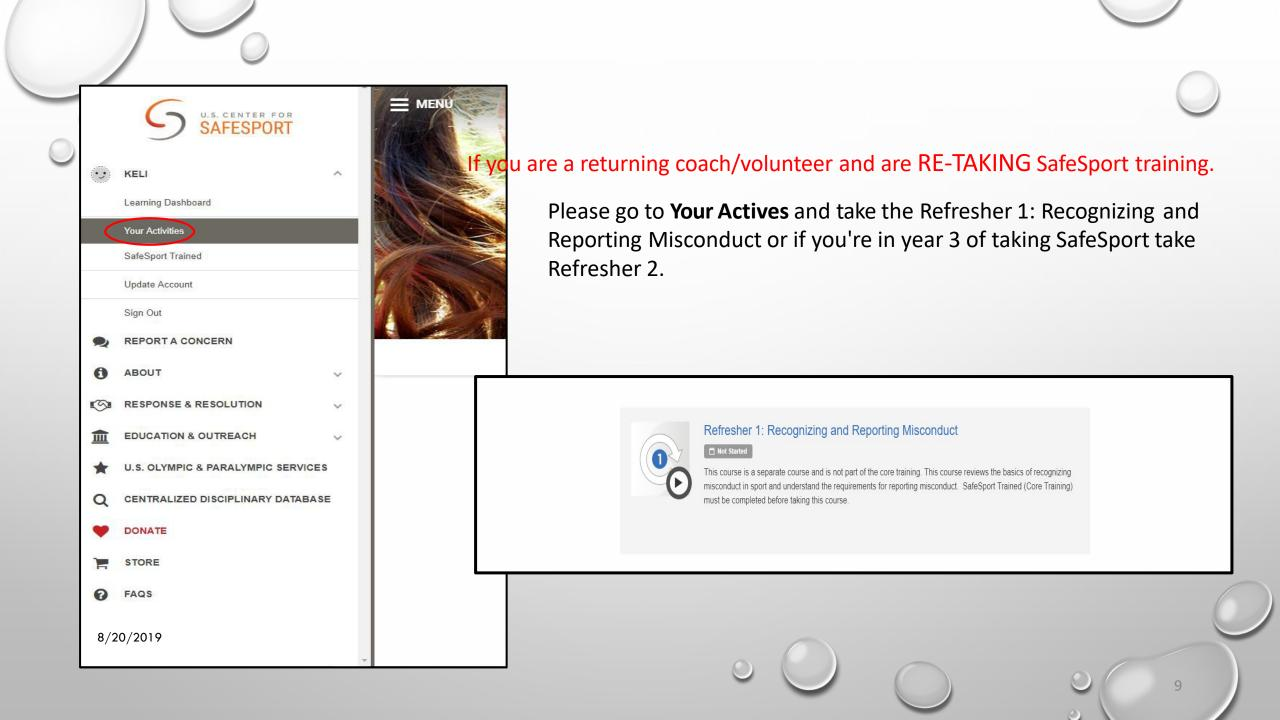
- 7. Click the arrow next to your name
- 8. Click on Learning Dashboard
- If this is the first year you are completing SafeSport, you have 3 training videos to watch.
- Emotional and Physical Misconduct
- Sexual Misconduct Awareness Education
- Mandatory Reporting



Once all 3 videos are complete:

- 9. Go back to Menu
- 10. Click Your Activates
- 11. Click on Certificate download and save





Concussion

Sudden Cardiac Arrest

Recertification:
Annual

Cost: Free

Time: Approx. 15 min

Recertification: every 3 years

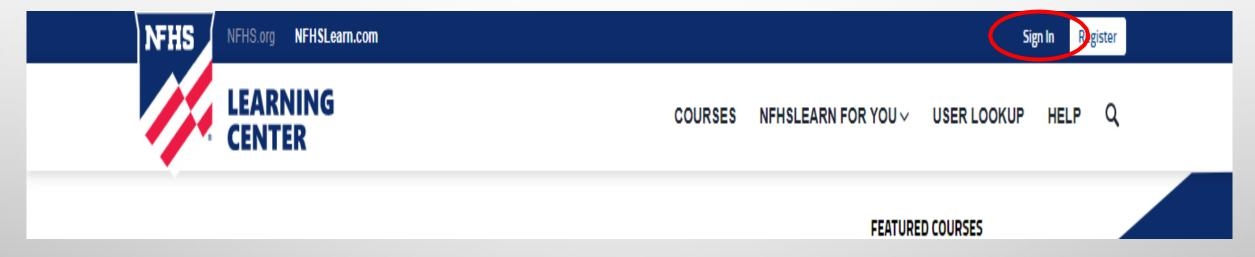
Cost: Free

Time: Approx. 15min

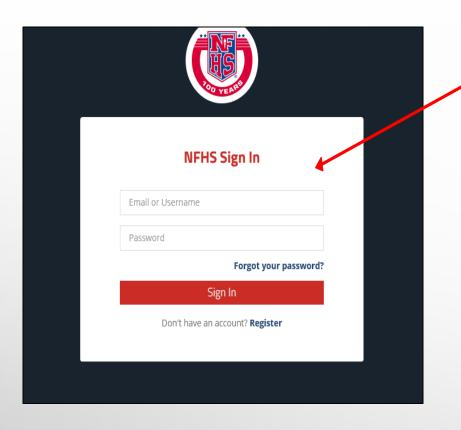
Concussion (CC) and Sudden Cardiac Arrest (SCA) trainings are taken on the same website

Website: https://nfhslearn.com/

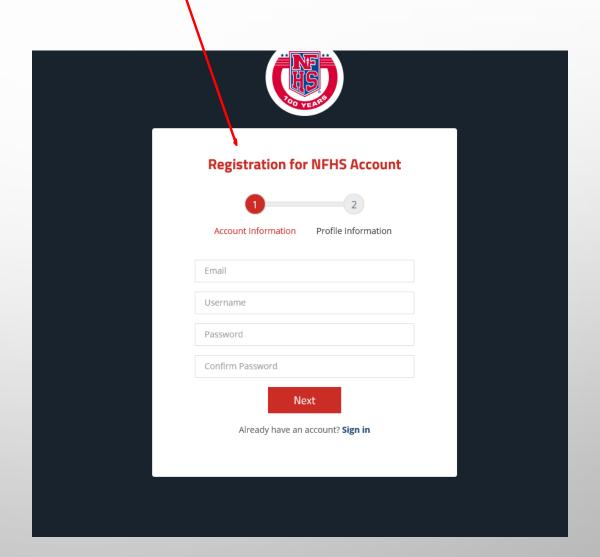
Click Sign In



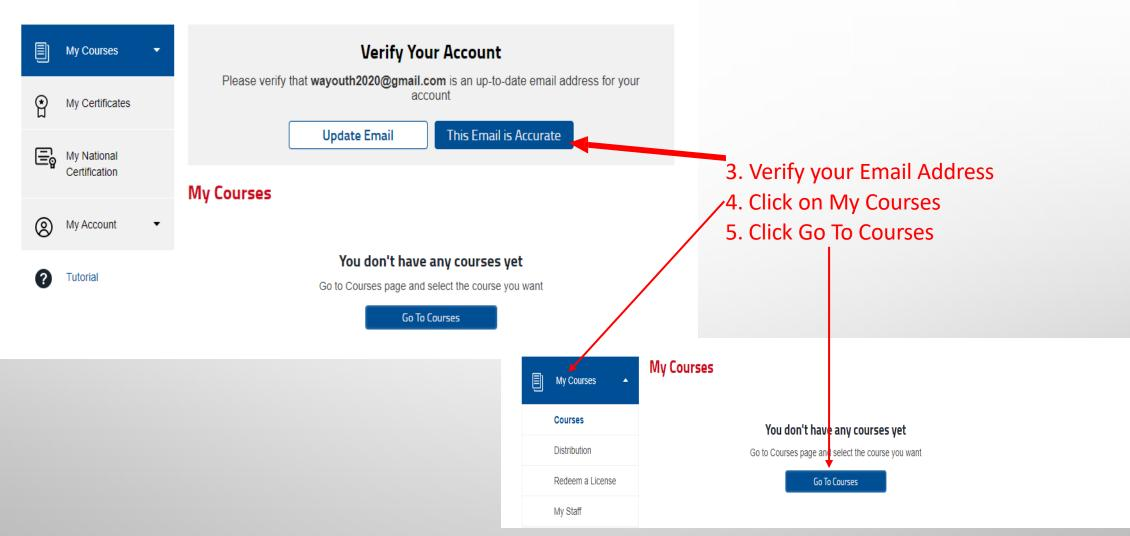
*If you recently took a USSF Coaching Education course. You are CC trained for 1 yr. - Your CC certificate can be loaded from the DLC to Affinity – your email address must match in the DLC and Affinity. If you have questions please contact Keli Bitow at kelib@washingtonyouthsoccer,org



1. Sign In or Click Register

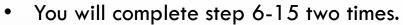


2. CLICK-NEXT ON THE POP UPS

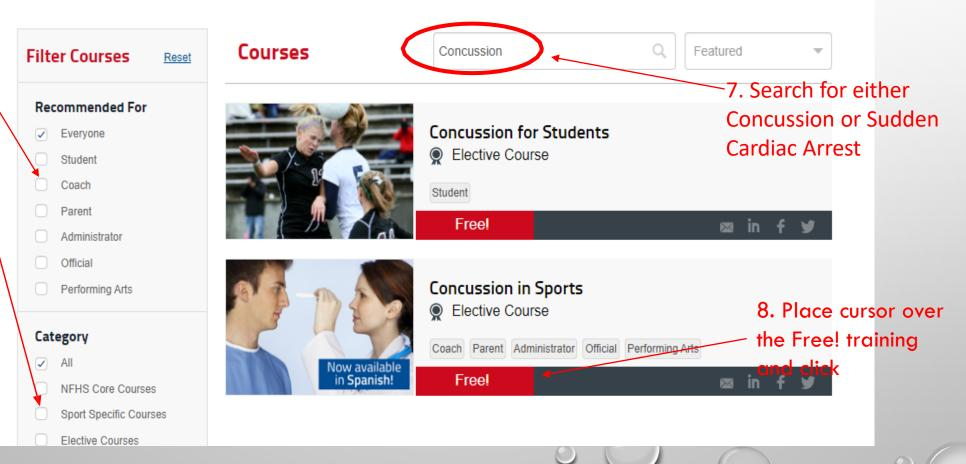




6. Set your search filters to Coach and Sport Specific Courses



- You need to search for Concussion and Sudden Cardiac Arrest training for Coaches and add each training to MY Courses.
- Once they are both in MY Courses you can watch each video.
- These videos will stay in your Dashboard if you return next year to coach/volunteer.



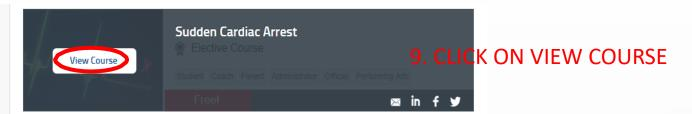


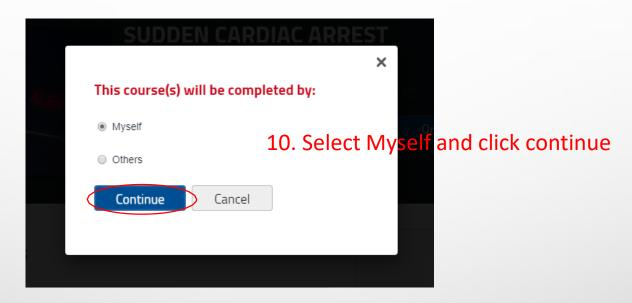
Student

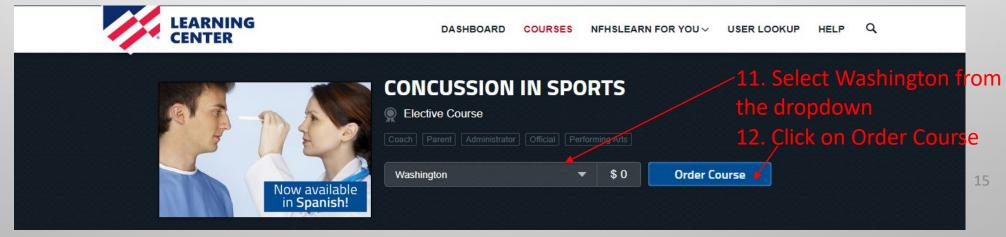
Coach

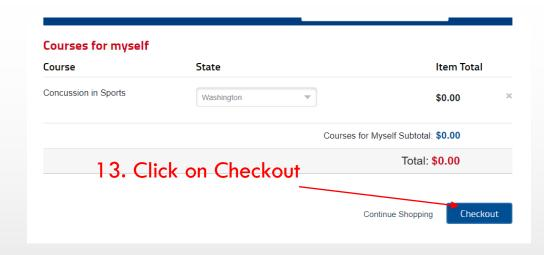
Parent

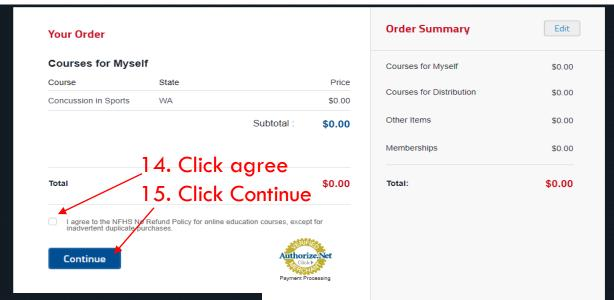
Administrator

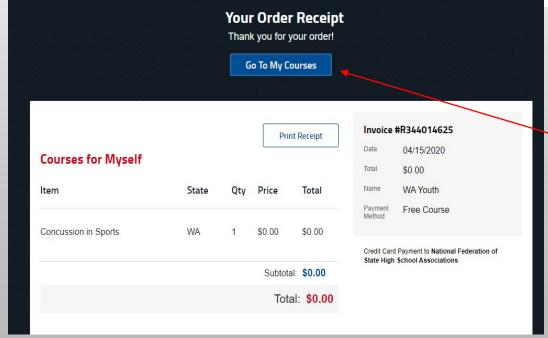




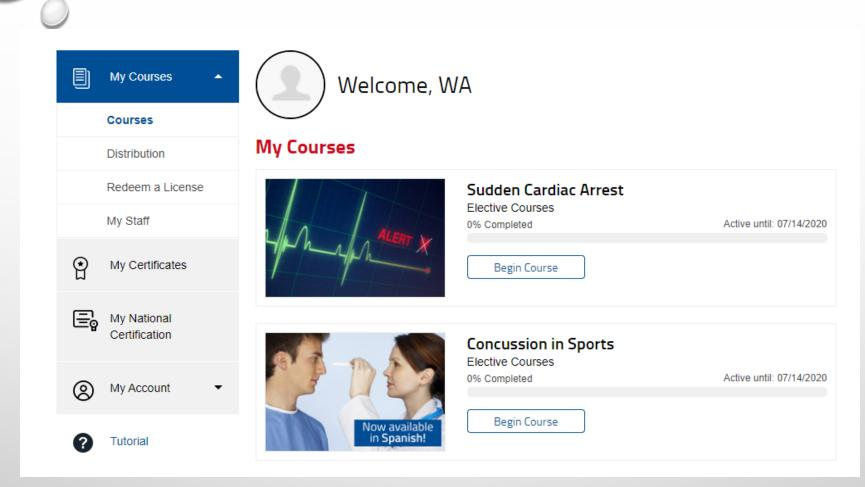









16. Once you have both courses save to My Courses, return to the Dashboard/My Courses



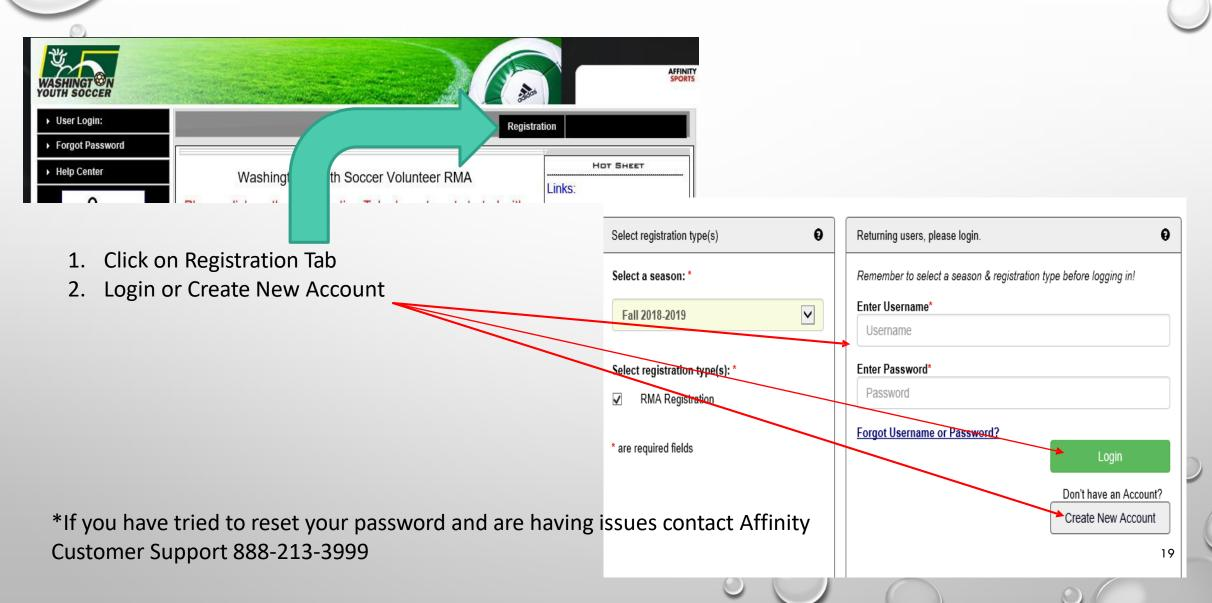


- Watch both videos and download the certificates to your computer, upon completion of each course.
- If you need to stop during either training, you can do so by clicking on return to Dashboard.

HOW TO UPLOAD CERTIFICATES AND SUBMIT MY RMA



Website: https://wys-_bgc.affinitysoccer.com/reg/index.asp?sessiong_uid=&domain=wys-_bgc%2Eaffinitysoccer%2Ecom



Account Primary Contact

Name: Rma Test

Address: 7100 Fort Dent Way Tukwila, WA 98188-7500 (253) 944-1608(h) (253) 944-1608(w) (206) 474-8613 (c) Phone:

noreply@washingtonyouthsoccer.org Email:

Please add all your missing family members who need to be registered now or later. All added Name, DOB, Emails cannot be altered during online registration. If parents have different contact info, click Edit to change the info. Once all members are added, then Click Continue and go to Create Registration page.

To switch the primary contact, please click Switch Primary.

Add All Your Family Members To Be Registered

If there is no family member to be added, please click continue.

Add New Player

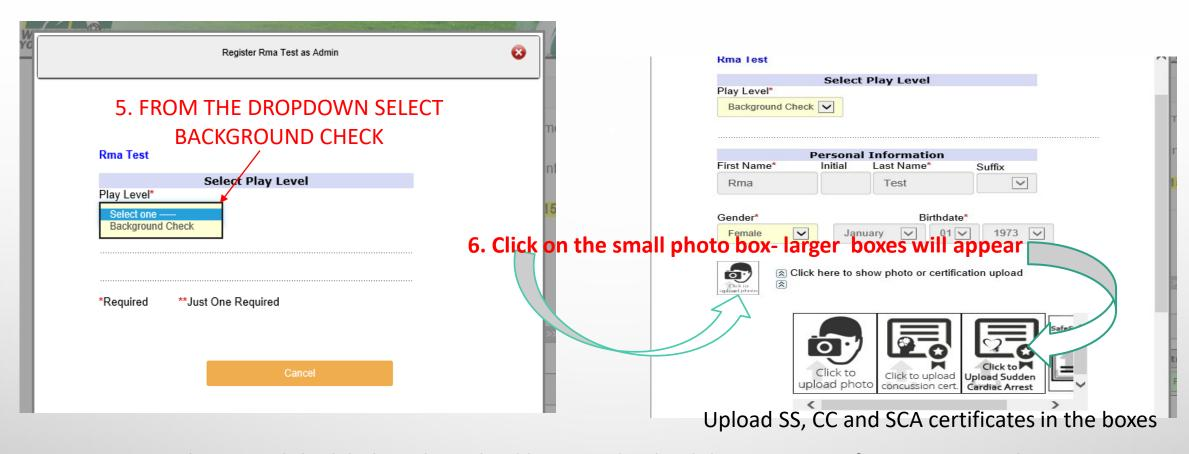
Add New Parent/Guardian

Continue >>

Name	IDNum	ров	Gender	Relationship	Edit
Rma Test	44761-735933	01/01/1973	F	No Relationship	<u>Edit</u>

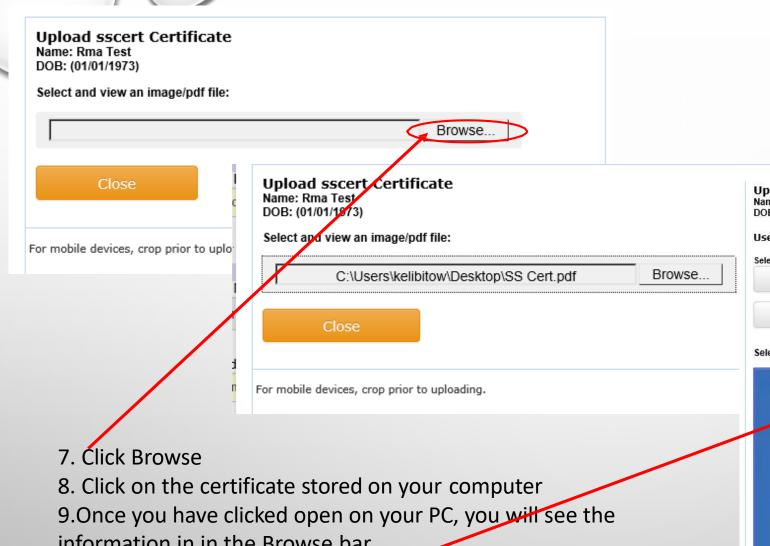
- 3. Click Continue
- 4. Click Registrar as Coach/Admin

Name	ID Num	DOB	Relationship	Re	gistration
Rma Test	44761-735933	01/01/1973	No Relationship		Register as Coach/Admin





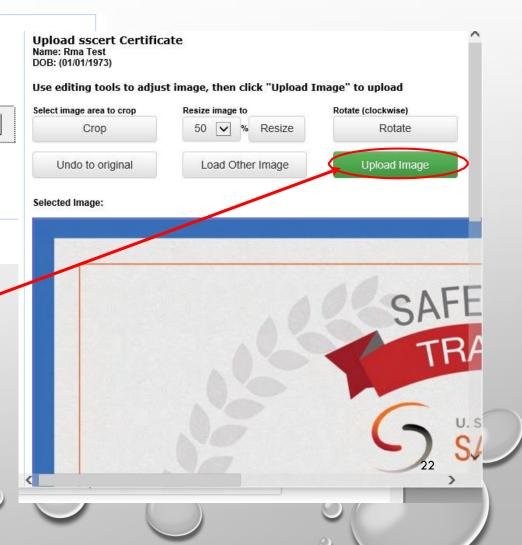
- Please read the labels in the upload boxes and upload the proper certificates in proper boxes.
 - Box 1- Photo
 - Box 2- SafeSport
 - Box 3-Concussion
 - Box 4-Sudden Cardiac Arrest
- If you completed SafeSport and waited 30 min. or more to submit your RMA, your might see a SafeSport Cert image in your profile already. If there is an image in the 2nd box you DO NOT need to upload the SS certificate.



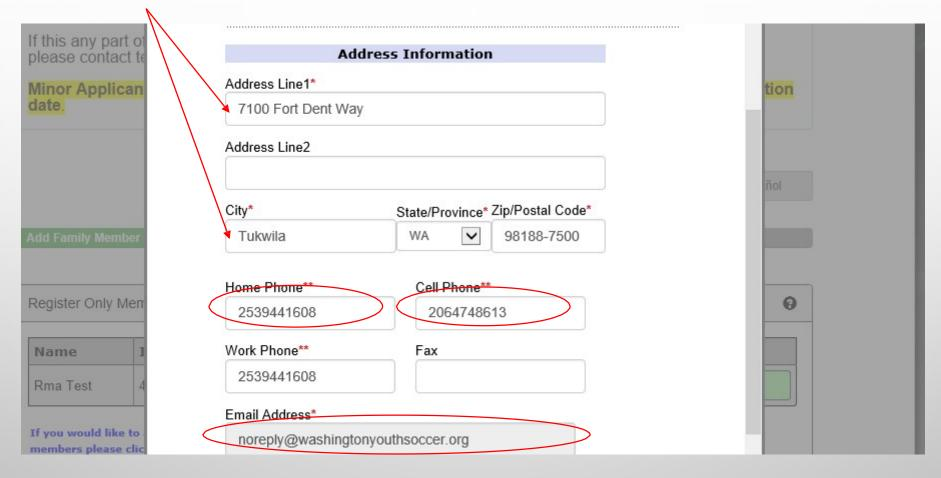
information in in the Browse bar

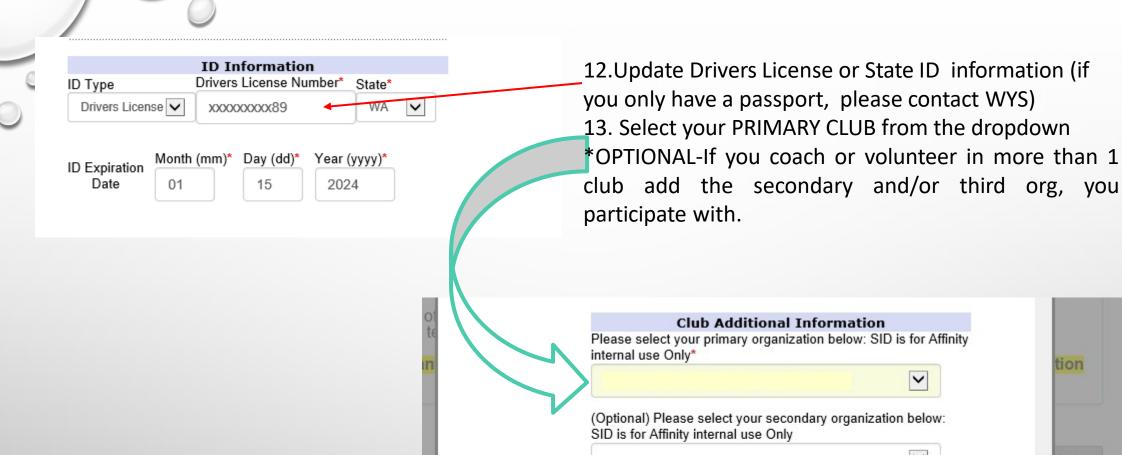
WAIT-it takes a few seconds for the image to load!!

10. Click Upload Image



11. Update your address and contact phone numbers and email address

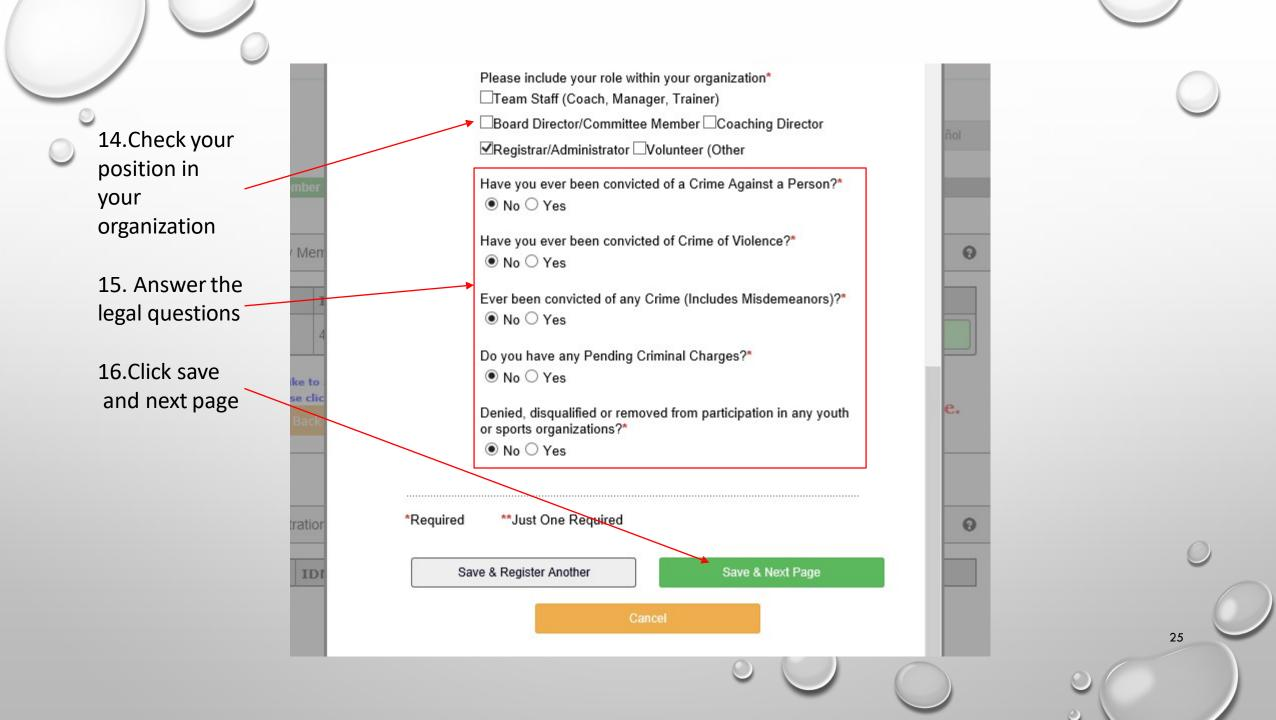




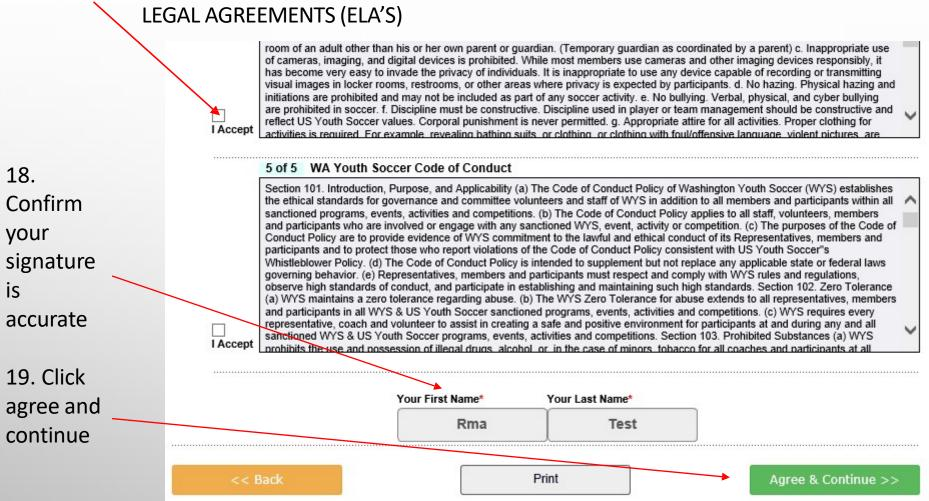
tion

(Optional) Please select your third organization below: SID is for

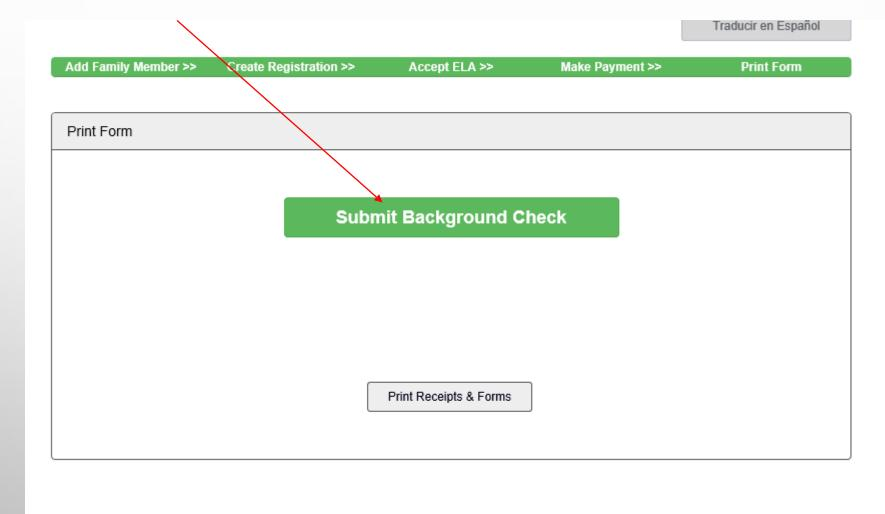
Affinity internal use Only

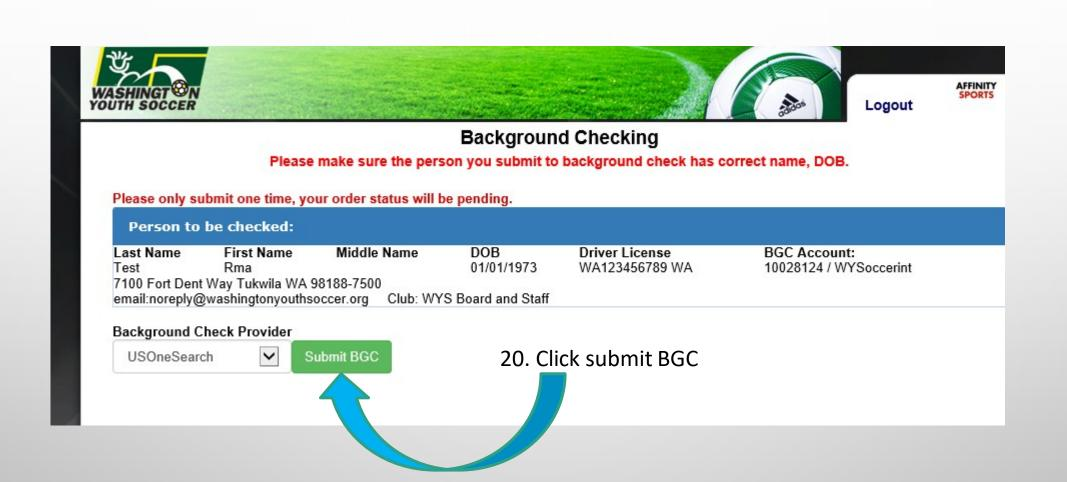


17. PLEASE READ AND ACCEPT ALL ELECTRONIC LEGAL AGREEMENTS (ELA'S)



19. Click Submit Back Ground Check





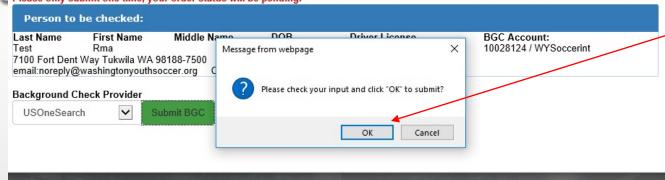


Logout

Please make sure the person you submit to background check has correct name, DOB.

Please only submit one time, your order status will be pending.

Affinity Sports Inc. Al Privacy Policy are ap



Background Checking is completed. Risk Status is also Updated.

21. Click "ok" to submit You should see at the bottom that your background check is complete, you can then close out of the screen.

