

Hybrid Camping Trailers



VIKING

Presenting the all new 2011 Viking Hybrid Camping Trailer. Rebuilt from the ground up in ways you can see - new aerodynamic styling for ease of towing, full width stone quard to protect your investment, and radial tires for the safety you need and desire. These are but a few of the new features you will enjoy with your new Viking!





Features You Can't Live Without









Optional Sony® AM/FM/CD Stereo with MP3 Hook Up



Exterior Utility Shelf

■ NEW One-Piece Entry Door The one-piece door features a friction lock door panel that allows finite adjustment for air and sunlight.





E-Z Swing Stepper Door





Optional Weber® Q® Grill





Optional Dometic® Refrigerator



Optional Modular Cassette Potti with Electric Flush





Dura Tuff Roof

- A. One Piece Seamless Skin
- B. Dura Tuff Wood Protective Layer

 No one else includes the extra wood layer
 between the top skin and internal foam
 that provides stiffness and reduces the
 probability of damage due to hail, road
 debris, etc.
- C. Foam Roof Structure
- D. Steel Reinforced Wood Frame The roof is framed with steel supports to accept A/C on all models without extra reinforcement.
- Roof vent is placed off to the side so the A/C can be center-mounted without having to remove the vent. This design allows you to have both the vent and A/C.



- Stronger axle beams than most competitors
- Steel frame with automotive E-coat finish.
 E-Coat is a 12 step cleaning and finishing process that applies multiple layers of protection to fully penetrate and coat INSIDE and OUT. Powder coating used by some competitors cannot cover inside surfaces.
- Others use U channel where wood and water can come in contact at the bottom of the channel.
- Channels are kept open to allow water to run out like a gutter.
- Others attempt to seal channels to keep water out; when the seal is compromised, water will collect and cannot escape.
- 1. Roof's Outside Skin
- 2. Body's Outside Skin
- 3. Water tight Seal
- **4.** Z-Rail channels water away from wood

1-1/4" Laminated Insulated Bunkend

- Double the industry standard thickness
- Solid wood, steel reinforced frame filled with 1" thick high density foam and laminated with wood panel on top and bottom
- Yields a more stable bedend vs. chipboard or spliced plywood used by other brands
- Insulation improves comfort and warmth




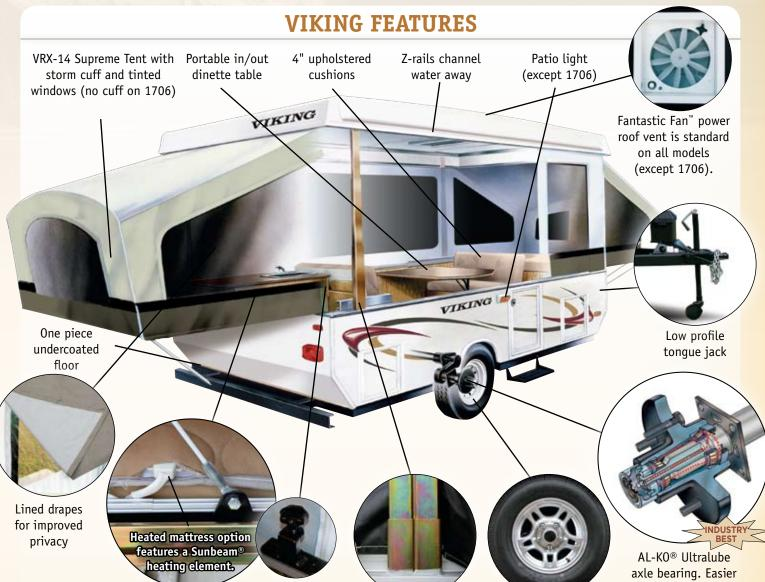
Optional 20M BTU Suburban* Furnace with forced air, electronic ignition and thermostat control. Largest heating capacity of any folding camper.

Viking Standard



Competition





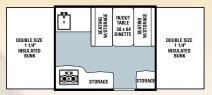
"Glide-N-Lock" bed system is the only cablesupported bed system in the industry. Simply pull out the beds until they lock into place. No more awkward poles to contend with!

Goshen Stamping doublewide lifter post with limited lifetime warranty

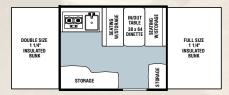
Aluminum wheels (option Epic/ standard Legend)

AL-KO® Ultralube axle bearing. Easier maintenance for improved safety.

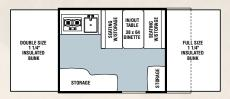
Epic



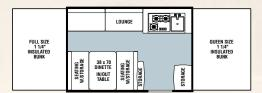
1706



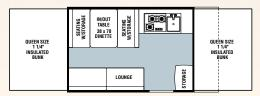
1906



1906 ST



2107




2108 ST



2385 ST

QUEEN SIZE 1 1/4" INSULATED BUNK

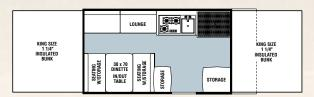


STORAGE SURDOT

STORAGE

KING SIZE 1 1/4" INSULATED BUNK

2406

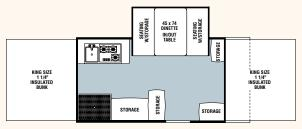


2407 ST

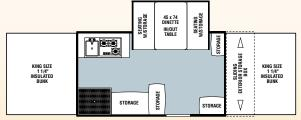


2308 ST

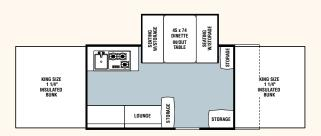
Legend




2465 ST



2465 SST



2485 ST



2865

Standard Features	E	L	٧
CHASSIS			
Powdercoated Tubular Steel Frame	-		-
Wide Trac AL-KO® Leaf Spring Axles			
Wide Trac AL-KO® Torsion Axles			
Radial Tires			
Electric Brakes	12'		
E-Z Crank Tongue Jack			
Heavy Duty Safety Chains	-		
Battery Rack	-	-	
Double Wide Goshen Lift System W/Limited Lifetime Warranty (N/A 1706)	-	-	-
4 Heavy Duty Easy Crank Scissor Jacks (2 on 1706)	-	•	-
EXTERIOR			
Laminated Aluminum Skin Walls			
Laminated Hi-Gloss Fiberglass Walls			
One Piece Undercoated Floor			
Diamond Plate Front Wall Protector (N/A 1706)			

4 Layer Laminated Seamless Fiberglass Roof (1706 3 Layer)	-	-	-
Fantastic Fan™ Power Roof Vent (N/A 1706)	=		
20 Cu. Ft. Lighted Front Storage Compartment (All ST Models)	-	-	
25 Cu. Ft. Patented Super Sliding Storage (2465SST)			
110v GFI Exterior Recept (N/A 1706)		-	
Exterior Utility Shelf (N/A 1706)	=	=	
E-Z Swing Stepper Door (N/A 1706)	=	=	
E-Z Set One Piece Entry Door (N/A 1706)	=	-	
Patio Light			
Glide-N-Lock Cable Supported Bed System (N/A 1706)	-	-	=
Laminated/Insulated Bed Platforms (N/A 1706)	-	-	-
VRX-14 Sectionalized Tent W/Storm Cuff and Sunbrella 302 Windows (Storm Cuff N/A 1706)	-	-	

E | L | V

INTERIOR			
Residential Grade Linoleum Flooring			
Cinnamon Pecan Cabinetry W/Hardwood Doors	-	-	-
Radiused High Pressure Laminated Countertops	-	-	
E-Z Swing Galley W/Drawer		-	
Indoor/Outdoor Dinette Table		=	
Lined Privacy Drapes and Bed End Curtains	-	-	
Quilted E-Z Rest Mattresses			
Extra Thick 4" Dinette Cushions		-	
On Demand Kitchen Faucet W/Extra Deep Sink	-	-	=
3 Burner Wedgewood Range W/Cover (2 Burner on 1706, 1906, 1906ST)	-	-	-
6 Gal. Water Heater W/Ext. Shower (2107, 2465SST,2485ST, V-Trec)	-	-	
Bed End Light W/Fan 1			
Retractable Clothes Hanging Bar			

E | L | V

Popular Options

3-Way Dometic® Refrigerator (1.9 Cu. Ft. Epic, 2.5 Cu. Ft. Legend)		-
20,000 BTU Furnace		
Awning		
Screenroom W/Privacy Flaps		
Modular Cassette Potti W/Electric Flush (N/A 1706 & 2308ST)	-	-
Hot Water Heater W/Ext. Shower (Epic ST Models)	-	

Electric Brakes			
Spare Tire, Carrier and Cover			
2nd LP Bottle W/Double Cover			
Single Bottle Cover			
Sony® AM/FM CD Player W/2 Interior & 2 Exterior Speakers	-	-	-
Hanging Storage Cabinet			
Hanging Wardrobe	-		=

	E L V			
Roof Mount Bike Rack				
Ultra Comfort Heated Mattress System	-	-	-	
Power Lift	-	=	=	
Entrance Door Caddy				
Weber® Q® Portable Gas Grill and Stand	-	-	-	
Cutting Board Sink Cover	-	-	-	
Aluminum Rims				
Water Filter				

E = Epic

L = Legend

V = V-Trec

■ = Available

= New Feature

= Standard Run Option

												7		
Specifications	1706	1906	1906 51	2101	2108 51	2109	2308 5	238551	2406	2407 57	2465551	2465 555	248551	2865
					Ej	pic						Leg	end	
Interior Box Size	8'	8.5'	8.5'	10'	10'	10'	12'	12'	12'	12'	12'	12'	12'	14'
Travel Length	12' 2"	12' 8"	14' 10"	14' 2"	16' 4"	14' 2"	18' 3"	18' 5"	16' 2"	18' 3"	18' 5"	18' 5"	18' 5"	TBD
Travel Width	85"	85"	85"	85"	85"	85"	85"	85"	85"	85"	85"	85"	85"	85"
Travel Height	54"	56"	56"	58"	58"	58"	58"	58"	58"	58"	55"	55"	55"	55"
Interior Open Length	16' 11"	17' 11"	17' 11"	20' 5"	20' 9"	20' 5"	23' 5"	24' 5"	TBD	24' 5"	24' 5"	24' 5"	24' 5"	TBD
Interior Open Height	6' 10"	6' 10"	6' 10"	6' 10"	6' 10"	6' 10"	6' 10"	6' 10"	6' 10"	6' 10"	6' 10"	6' 10"	6' 10"	6' 10"
Sleeping Capacity	6	6	6	7	7	6	8	6	7	7	7	6	6	TBD
Front Sleeping Area	48 X 80	54 X 80	54 X 80	58 X 80	58 X 80	58 X 80	70 X 80							
Rear Sleeping Area	48 X 80	48 X 80	48 X 80	54 X 80	58 X 80	54 X 80	58 X 80	58 X 80	70 X 80					
Dinette Area	38 X 64	38 X 64	38 X 64	38 X 70	38 X 70	38 X 70	38 X 64	TBD	38 X 70	38 X 70	45 X 73	45 X 73	45 X 73	TBD
"U" Dinette	N/A	N/A	N/A	N/A	N/A	N/A	42 X 80	N/A	42 X 80	N/A	N/A	N/A	N/A	TBD
Lounge Area	N/A	N/A	N/A	80"	N/A	N/A	N/A	N/A	80"	N/A	N/A	N/A	N/A	TBD
Sofa Bed	N/A	N/A	N/A	N/A	34 X 76	N/A	N/A	34 X 76	N/A	34 X 70	N/A	N/A	34 X 76	TBD
Radial Tire Size	4.80 X 12	4.80 X 12	4.80 X 12	5.30 X 12	ST175/80D13	5.30 X 12	ST175/80D13							
Tire Load Range	4 Bolt C	4 Bolt C	4 Bolt C	4 Bolt C	5 Bolt D	4 Bolt C	5 Bolt D							
Hitch Weight # (approx.), (lbs./Kg)	111 / 50	116 / 53	220 / 100	200 / 91	202 / 93	200/91	244 / 111	TBD	TBD	261 / 118	TBD	287 / 130	TBD	TBD
Axle Weight # (approx.), (lbs./Kg)	1138 / 517	1338 / 607	1381 / 627	1448 / 657	1667 / 756	1448 / 657	1859 / 843	TBD	TBD	1913 / 868	TBD	2408 / 1093	TBD	TBD
Dry Weight # (approx.), (lbs./Kg) **	1249 / 567	1454 / 660	1601 / 727	1648 / 748	1869 / 849	1648 / 748	2103 / 954	TBD	TBD	2174 / 986	TBD	2695 / 1223	TBD	TBD
Cargo Capacity # (approx.), (lbs./Kg)	849 / 385	642 / 291	599 / 272	752 / 341	833 / 378	752 / 341	1361 / 617	TBD	TBD	1307 / 593	TBD	812 / 368	TBD	TBD
GVWR (Ibs./Kg)	2098 / 952	2096 / 951	2200 / 999	2400 / 1089	2702 / 1227	2400 / 1089	3464 / 1571	TBD	TBD	3481 / 1579	TBD	3507 / 1591	TBD	TBD
Coupler Ball Size	2"	2"	2"	2"	2"	2"	2"	2"	2"	2"	2"	2"	2"	2"

 $^{^{\}star}$ Dry Weight is the total weight of the standard unit (hitch + axle) without optional equipment and empty tanks.

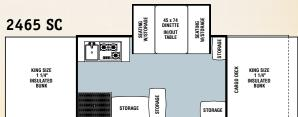
V-Trec Heavier Duty Than Other Toy Hauler Folding Campers!

Specs | Model 2465 SC

•	
Interior Box Size	12'
Travel Length	21' 4"
Travel Width	85"
Travel Height	65"
Interior Open Length	24' 5"
Interior Open Height	6' 10"
Sleeping Capacity	6
Front Sleeping Area	70 X 80
Rear Sleeping Area	70 X 80
Dinette Area	45 X 73
"U" Dinette	N/A
Lounge Area	N/A
Sofa Bed	N/A
Radial Tire Size	LT235/75R15
Tire Load Range	5 Bolt C
Hitch Weight # (approx.), (lbs./Kg)	410/186
Axle Weight # (approx.), (lbs./Kg)	2700/1225
Dry Weight # (approx.), (lbs./Kg) **	3115/1413
Cargo Capacity # (approx.), (lbs./Kg)	1265/574
GVWR (lbs./Kg)	4380/1987
Coupler Ball Size	2-5/16"



- 5" Tube Frame
- 4000 Lb. Torsion Axle for Heavy Cargo Capacity
- · Reinforced Diamond Plate Front Deck



See your Viking Dealer for a complete list of parts and accessories.

www.vikingrv.com

269.467.6321

Viking Recreational Vehicles A Forest River Company 580 West Burr Oak Street P.O. Box 549 Centreville, MI 49032

Limited Warranty

- Lift System Lifetime
- Vinyl Tent 5 years
- Roll Out System 5 years
- Frame 5 years
- Roof Assembly 5 years
- AL-KO® Ultralube Spring Axle 1 year
- AL-KO® Ultralube Rubber Suspension Axle - 5 years
- Refrigerator 3 years
- Plumbing System 10/25 years
- Electronic Converter- 2 years
- Roof Exterior 2 years



A Berkshire-Hathaway Company

All information contained in this brochure is believed to be accurate at the time of publication. However, during the model year, it may be necessary to make revisions and Viking reserves the right to make all such changes without notice, including changes in prices, colors, materials, equipment and specifications, as well as the addition of new models and the discontinuance of models shown in this brochure. Therefore, please consult with your Viking dealer and confirm the existence of any materials, design or specifications that are material to your purchase decision.

Your Dealer:

Viking RV

2010 Printed in II S A

F-66-301