

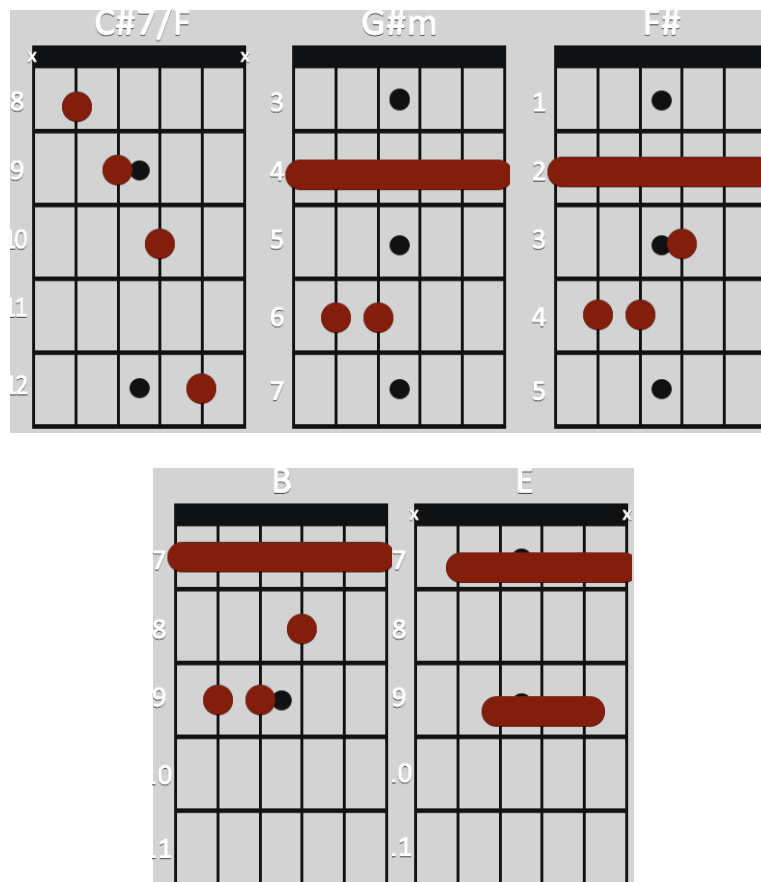
I'm Yours Guitar Chords and Strumming Pattern

Hi, hope you enjoyed the video, if you just watched it and practiced along, your forearm should be pretty sore now from all of the barre chords. Don't sweat it, you are actually strengthening your forearm, so it'll hurt less and less as you practice.

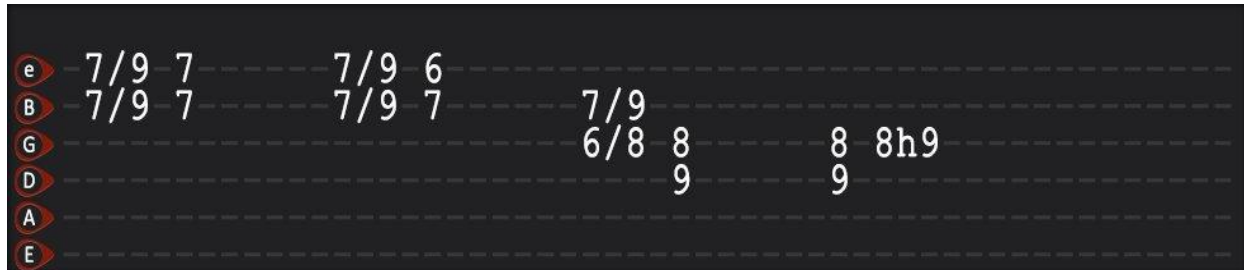
If you missed the video guitar lesson, make sure you watch it here:

<http://www.theguitarlesson.com/guitar-lessons/i-m-yours-guitar-lesson-jason-mraz/>

Chords




Intro

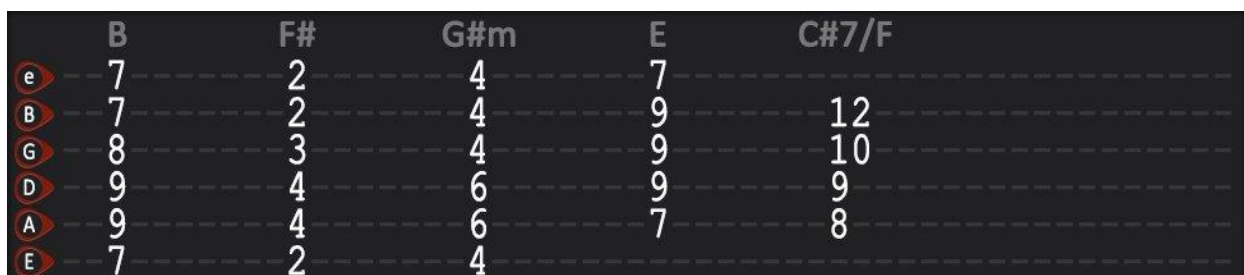


Verse & Chorus

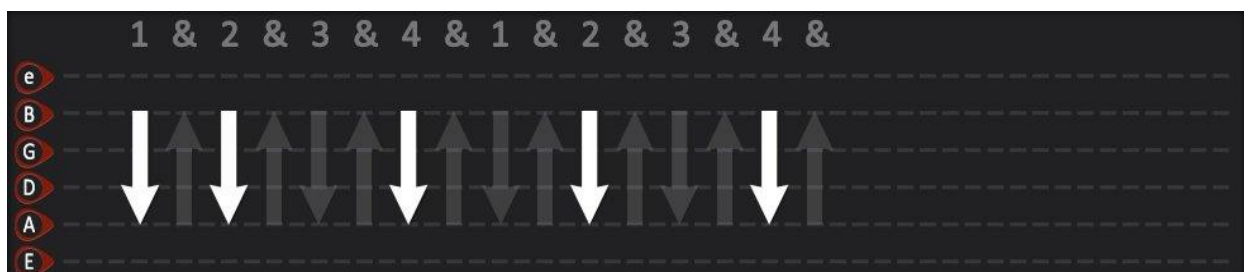
This chord progression is used as part of the verse, as well as the chorus.
 Play 5 x for verse. Play 2x for chorus.



Play on the 6th time around during verse.



Verse strumming



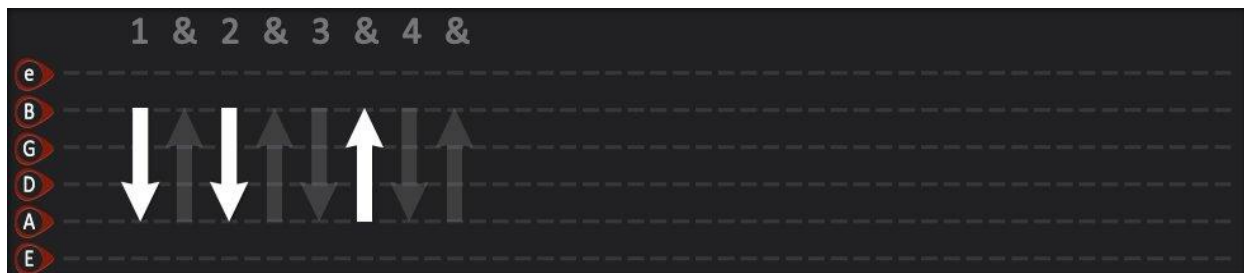
Bridge

	B	F#	G#m	E(x4)
e	7	7	2	4
B	7	7	2	4
G	8	8	3	4
D	9	9	4	6
A	9	9	4	6
E	7	6	2	4

	B	F#	G#m	E(x2)	C#7/F
e	7	7	2	4	7
B	7	7	2	4	9
G	8	8	3	4	9
D	9	9	4	6	9
A	9	9	4	6	7
E	7	6	2	4	

Bridge strumming

1 & 2 & 3 & 4 &



LYRICS

INTRO

|-----MAIN RIFF-----|
B---/F#---/G#m---/E---/

VERSE 1

B
Well you done done me, and you bet I felt it.
F#
I tried to be chill but you're so hot that I melted.
G#m **E**
I fell right through the cracks, now I'm tryin' to get back.
B
Before the cool done run out I'll be givin' it my bestest,
F#
and nothing's gonna stop me but divine intervention.
G#m **E**
I reckon it's again my turn to win some or learn some.

CHORUS

B **F#**
But I wont hesitate
G#m
no more, no more.
E **B**
It cannot wait. I'm Yours.

INTERLUDE

|-----MAIN RIFF-----|
B---/F#---/G#m---/E---/

VERSE 2

B **F#**
Well open up your mind and see like me.
G#m
Open up your plans and damn you're free.
E
Look into your heart and you'll find love, love, love, love.
B **F#**
Listen to the music of the moment people, dance and sing.
G#m
We're just one big family.
E **Fdim**
It's your God-forsaken right to be loved, loved, loved, loved, loved.

CHORUS

B **F#** **G#m**
So I won't hesitate no more, no more
E
It cannot wait. I'm sure.
B **F#***
There's no need to complicate
G#m*
Our time is short
E
This is our fate, I'm yours

*Use alternate chords in chord scheme - F# is 8th chord in list

BRIDGE

B--F#/A#--/G#m--F#--/E---/Fdim---/ (X2)

VERSE 3

|MAIN RIFF----->
B
I've been spending way too long checking my tongue in the mirror,
----->
F#
and bending over backwards just to try to see it clearer.
----->
G#m
But my breath fogged up the glass,
----->
E
and so I drew a new face and I laughed.
--|
B
I guess what I be saying is there ain't no better reason
F#
to rid yourself of vanities and just go with the seasons.
G#m **E**
It's what we aim to do, our name is our virtue.

BREAKDOWN CHORUS

B **F#**
But I wont hesitate
G#m
no more, no more.
E **B**
It cannot wait. I'm Yours.

CHORUS

F#
Open up your mind and see like me.
G#m
Open up your plans and damn you're free.
E
Look into your heart and you'll find that the sky is yours.
B
So please don't, **please don't, please don't.**
F#
There's no need to complicate
G#m
'cause our time is short.
E
This is, this is, this is our fate.
Fdim
I'm yours

Have fun, practice a lot and I'll see you in the next lesson!

Tom Fontana

And remember:

- Check out the rest of our [beginner guitar lessons](#) as well, all of our [guitar lessons on songs](#) were designed to improve your guitar skills through playing popular songs.
- When you feel like learning a bit more theory, have a look at the [guitar theory](#) section of the site.